

#### AUTHORS

R. Thomas Myers, Ph.D. Professor Emeritus of Chemistry Kent State University Kent, Ohio Keith B. Oldham, D.Sc. Professor Emeritus of Chemistry Trent University, Peterborough, Ontario, Canada

Salvatore Tocci Science Writer East Hampton, New York



### HOLT, RINEHART AND WINSTON

A Harcourt Education Company Orlando • Austin • New York • San Diego • Toronto • London

#### R. Thomas Myers, Ph.D.

Dr. Myers received his B.S. and Ph.D. in chemistry from West Virginia University in Morgantown, West Virginia. He was an assistant professor of chemistry and department head at Waynesburg College in Waynesburg, Pennsylvania, and an assistant professor at the Colorado School of Mines in Golden, Colorado. He then joined the chemistry faculty at Kent State University in Kent, Ohio, where he is currently a professor emeritus of chemistry.

#### Keith B. Oldham, D.Sc.

Dr. Oldham received his B.Sc. and Ph.D. in chemistry from the University of Manchester in Manchester, England and performed postdoctoral research at the Noyes Chemical Laboratory at the University of Illinois in Urbana, Illinois. He was awarded a D.Sc. from the University of Manchester for his novel research in the area of electrode processes. He was an assistant lecturer of chemistry at the Imperial College in London and a lecturer in chemistry at the University of Newcastle upon Tyne. Dr. Oldham worked as a scientist for the North American Rockwell Corporation where he performed research for NASA. After 24 years on the faculty, he is now a professor emeritus at Trent University in Peterborough, Canada.

#### **Salvatore Tocci**

Salvatore Tocci received his B.A from Cornell University in Ithaca, New York and a Master of Philosophy from the City University of New York in New York City. He was a science teacher and science department chairperson at East Hampton High School in East Hampton, New York, and an adjunct instructor at Syracuse University in Syracuse, New York. He was also an adjunct lecturer at the State University of New York at Stony Brook and a science teacher at Southold High School in Southold, New York. Mr. Tocci is currently a science writer and educational consultant.

#### Copyright © 2006 by Holt, Rinehart and Winston

All rights reserved. No part of this publication may be reproduced or transmitted in any form or by any means, electronic or mechanical, including photocopy, recording, or any information storage and retrieval system, without permission in writing from the publisher.

Requests for permission to make copies of any part of the work should be mailed to the following address: Permissions Department, Holt, Rinehart and Winston, 10801 N. MoPac Expressway, Building 3, Austin, Texas 78759.

CNN video footage copyright © 2000 by Cable News Network LP, LLLP, a Time Warner Company. All rights reserved.

CBL is a trademark of Texas Instruments.

CNN is a registered trademark of Cable News Network LP, LLLP, a Time Warner Company.

HOLT and the "Owl Design" are trademarks licensed to Holt, Rinehart and Winston, registered in the United States of America and/or other jurisdictions.

SCILINKS is a registered trademark owned and provided by the National Science Teachers Association. All rights reserved.

Printed in the United States of America

ISBN 0-03-039107-5 1 2 3 4 5 6 7 048 08 07 06 05 04

## A C K N O W L E D G E M E N T S

#### CONTRIBUTING WRITERS

#### **Inclusion Specialists**

Joan A. Solorio Special Education Director Austin Independent School District Austin, Texas

John A. Solorio Multiple Technologies Lab Facilitator Austin Independent School District Austin, Texas

#### Lab Safety Consultant

Allen B. Cobb Science Writer La Grange, Texas

#### **Lab Tester**

**Michelle Johnston** Trent University Peterborough, Ontario, Canada

#### **Teacher Edition Development**

**Ann Bekebrede** Science Writer Sherborn, Massachusetts

Elizabeth M. Dabrowski Science Department Chair Magnificat High School Cleveland, Ohio

**Frances Jenkins** *Science Writer* Sunburg, Ohio

Laura Prescott Science Writer Pearland, Texas

Matt Walker Science Writer Portland, Oregon

#### ACADEMIC REVIEWERS

**Eric Anslyn, Ph.D.** *Professor of Chemistry* Department of Chemistry and Biochemistry The University of Texas Austin, Texas

**Paul Asimow, Ph.D.** Assistant Professor of Geology and Geochemistry Division of Geological and Planetary Sciences California Institute of Technology Pasadena, California

Nigel Atkinson, Ph.D. Associate Professor of Neurobiology Institute for Cellular and Molecular Biology The University of Texas Austin, Texas

Scott W. Cowley, Ph.D. Associate Professor Department of Chemistry and Geochemistry Colorado School of Mines Golden, Colorado

**Gina Frey, Ph.D.** *Professor of Chemistry* Department of Chemistry Washington University St. Louis, Missouri

**William B. Guggino, Ph.D.** *Professor of Physiology* The Johns Hopkins University Baltimore, Maryland

Joan Hudson, Ph.D. Associate Professor of Botany Sam Houston State University Huntsville, Texas

Wendy L. Keeney-Kennicutt, Ph.D. Associate Professor of Chemistry Department of Chemistry Texas A&M University College Station, Texas

#### Samuel P. Kounaves

Associate Professor of Chemistry Department of Chemistry Tufts University Medford, Massachusetts

#### Phillip LaRoe

Instructor Department of Physics and Chemistry Central Community College Grande Isle, Nebraska

Jeanne L. McHale, Ph.D. Professor of Chemistry College of Science University of Idaho Moscow, Idaho

Gary Mueller, Ph.D. Associate Professor of Nuclear Engineering Department of Engineering University of Missouri Rolla, Missouri

Brian Pagenkopf, Ph.D. Professor of Chemistry Department of Chemistry and Biochemistry The University of Texas Austin, Texas

**Charles Scaife, Ph.D.** *Chemistry Professor* Department of Chemistry Union College Schenectady, New York

Fred Seaman, Ph.D. Research Scientist and Chemist Department of Pharmacological Chemistry The University of Texas Austin, Texas

Peter Sheridan, Ph.D. Associate Professor of Chemistry Department of Chemistry Colgate University Hamilton, New York

Spencer Steinberg, Ph.D. Associate Professor of Environmental Organic Chemistry Department of Chemistry University of Nevada Las Vegas, Nevada

# ACKNOWLEDGEMENTS CONTINUED

Aaron Timperman, Ph.D. Professor of Chemistry Department of Chemistry University of West Virginia Morgantown, West Virginia

**Richard S. Treptow, Ph.D.** *Professor of Chemistry* Department of Chemistry and Physics Chicago State University Chicago, Illinois

Martin VanDyke, Ph.D. Professor Emeritus of Chemistry Front Range Community College Westminister, Colorado

Charles Wynn, Ph.D. Chemistry Assistant Chair Department of Physical Sciences Eastern Connecticut State University Willimantic, Connecticut

#### **TEACHER REVIEWERS**

**David Blinn** Secondary Sciences Teacher Wrenshall High School Wrenshall, Minnesota

**Robert Chandler** Science Teacher Soddy-Daisy High School Soddy-Daisy, Tennessee

**Cindy Copolo, Ph.D.** Science Specialist Summit Solutions Bahama, North Carolina **Linda Culp** Science Teacher Thorndale High School Thorndale, Texas

Chris Diehl Science Teacher Belleville High School Belleville, Michigan

Alonda Droege Science Teacher Seattle, Washington

**Benjamen Ebersole** *Science Teacher* Donnegal High School Mount Joy, Pennsylvania

Jeffrey L. Engel Science Teacher Madison County High School Athens, Georgia

**Stacey Hagberg** Science Teacher Donnegal High School Mount Joy, Pennsylvania

**Gail Hermann** Science Teacher Quincy High School Quincy, Illinois

Donald R. Kanner Physics and Chemistry Instructor Lane Technical High School Chicago, Illinois

**Edward Keller** Science Teacher Morgantown High School Morgantown, West Virginia Stewart Lipsky Science Teacher Seward Park High School New York, New York

**Mike Lubich** Science Teacher Maple Town High School Greensboro, Pennsylvania

**Thomas Manerchia** *Environmental Science Teacher, Retired* Archmere Academy Claymont, Delaware

**Betsy McGrew** Science Teacher Star Charter School Austin, Texas

Jennifer Seelig-Fritz Science Teacher North Springs High School Atlanta, Georgia

**Dyanne Semerjibashian** *Science Teacher* Star Charter School Austin, Texas

Linnaea Smith Science Teacher Bastrop High School Bastrop, Texas

Gabriela Waschesky, Ph.D. Science and Mathematics Teacher Emery High School Emeryville, California

(Credits and Acknowledgments continued on p. 908)

# Contents

In Brief

### **Chapters**

1	The Science of Chemistry	2
2	Matter and Energy	36
3	Atoms and Moles	72
4	The Periodic Table	114
5	Ions and Ionic Compounds	156
6	Covalent Compounds	188
7	The Mole and Chemical Composition	222
8	Chemical Equations and Reactions	258
9	Stoichiometry	300
10	Causes of Change	336
11	States of Matter and Intermolecular Forces	376
12	Gases	414
13	Solutions	452
14	Chemical Equilibrium	494
15	Acids and Bases	528
16	Reaction Rates	574
17	Oxidation, Reduction, and Electrochemistry	602
18	Nuclear Chemistry	640
19	Carbon and Organic Compounds	676
20	Biological Chemistry	710
	boratory Experiments	746
	pendices	/40
	pendix A: Chemical Reference Handbook	979
	pendix B: Study Skills	
	pendix C: Graphing Calculator Technology	
	pendix D: Problem Bank	
	pendix E: Answers to Selected Problems	
	-	
	ossary	
	anish Glossary	
	lex	
Cre	edits	908

# Contents





СНАРТЕ R 🚺 The Science of Chemistry	
SECTION 1 What Is Chemistry?	
SECTION 2 Describing Matter	
SECTION 3 How Is Matter Classified?	
Consumer Focus Aspirin	
Element Spotlight Aluminum's Humble Beginnings	
Chapter Highlights	
Chapter Review	
Standardized Test Prep	

# с н а р т е **г 2**

Matter and En	ergy						
SECTION 1 End	ergy						38
SECTION 2 Stu	dying Mat	ter and	Energ	<b>y</b>			46
SECTION 3 Me	asuremen	ts and	Calcula	ations i	n Ch	emistry	/54
Element Sp	<mark>otlight</mark> De	ep Divin	g with I	Helium			64
Chapter High	lights						65
Chapter Revi	ew						66
Standardized	Test Prep						70

# СНАРТЕК 🚺

Atoms and	Moles
SECTION 1	Substances Are Made of Atoms74
<b>SECTION 2</b>	Structure of Atoms
SECTION 3	Electron Configuration90
<b>SECTION 4</b>	Counting Atoms
Elemen	t Spotlight Beryllium: An Uncommon Element 105
Chapter	Highlights
Chapter	Review
Standard	dized Test Prep112

# 

The Period	ic Table
SECTION 1	How are Elements Organized?
SECTION 2	Tour of the Periodic Table
SECTION 3	Trends in the Periodic Table
SECTION 4	Where Did the Elements Come From? 142
Consum	er Focus Good Health is Elementary
Science	and Technology Superconductors
Chapter	Highlights
Chapter	Review
Standard	dized Test Prep154

# с н а р т е г </u>

lons and lonic Compounds		
SECTION 1 Simple Ions		
SECTION 2 Ionic Bonding and Salts		
<b>SECTION 3</b> Names and Formulas of Ionic Compounds176		
Element Spotlight A Major Nutritional Mineral		
Chapter Highlights		
Chapter Review		
Standardized Test Prep 186		

# с н а р т е к 🜀

Covalent Co	mpounds	3
SECTION 1	Covalent Bonds	)
SECTION 2	Drawing and Naming Molecules	•
SECTION 3	Molecular Shapes	3
Elemen	t Spotlight Silicon and Semiconductors	ł
Chapter	Highlights	5
Chapter	Review	5
Standard	lized Test Prep	)









# С Н А Р Т Е R 🔽

The Mole a	nd Chemical Composition
SECTION 1	Avogadro's Number and Molar Conversions 224
SECTION 2	Relative Atomic Mass and Chemical Formulas 234
SECTION 3	Formulas and Percentage Composition
Elemen	t Spotlight Get the Lead Out
Chapter	Highlights
Chapter	Review
Standard	lized Test Prep

с н а р т е к 🚺

<b>Chemical Equation</b>	ns and Reactions
SECTION 1 Descril	oing Chemical Reactions
<b>SECTION 2</b> Balance	ing Chemical Equations
SECTION 3 Classif	ving Chemical Reactions 275
SECTION 4 Writing	Net Ionic Equations
<b>Consumer Focu</b>	S Fire Extinguishers
Chapter Highligh	ts
<b>Chapter Review</b>	
Standardized Tes	t Prep

# с н а р т е **г** 🧕

Stoichiometry			
SECTION 1	Calculating Quantities in Reactions		
SECTION 2	Limiting Reactants and Percentage Yield 312		
SECTION 3	Stoichiometry and Cars		
Chapter	Highlights		
Chapter	Review		
Standard	dized Test Prep		

# СНАРТЕК 🔟

Causes of Change
SECTION 1 Energy Transfer
<b>SECTION 2</b> Using Enthalpy
<b>SECTION 3</b> Changes in Enthalpy During Chemical Reactions 350
<b>SECTION 4</b> Order and Spontaneity
Science and Technology Hydrogen-Powered Cars
Chapter Highlights
Chapter Review
Standardized Test Prep


# СНАРТЕ В 🚺

States of Matter and Intermolecular Forces
SECTION 1 States and State Changes
SECTION 2 Intermolecular Forces
<b>SECTION 3</b> Energy of State Changes
SECTION 4 Phase Equilibrium
Science and Technology Supercritical Fluids
Chapter Highlights
Chapter Review
Standardized Test Prep

# СНАРТЕК []

Gases	
SECTION 1	Characteristics of Gases
SECTION 2	The Gas Laws
SECTION 3	Molecular Composition of Gases
Element	t Spotlight Nitrogen
Chapter	Highlights
Chapter	Review
Standard	lized Test Prep









# с н а р т е **г** </u> 🚺

Colutions	
SOLUTIONS	
SECTION 1	What is a Solution?
<b>SECTION 2</b>	Concentration and Molarity
SECTION 3	Solubility and the Dissolving Process
<b>SECTION 4</b>	Physical Properties of Solutions
Chapter	Highlights
Chapter	Review
Standard	lized Test Prep

# CHAPTER 🚺

Chemical <b>E</b>	quilibrium
SECTION 1	Reversible Reactions and Equilibrium
SECTION 2	Systems at Equilibrium
SECTION 3	Equilibrium Systems and Stress
Elemen	t Spotlight Chlorine Gives Us Clean Drinking Water 519
Chapter	Highlights
Chapter	Review
Standard	lized Test Prep

# СНАРТЕК 🚺

Acids and B	<b>ases</b>
SECTION 1	What are Acids and Bases?
SECTION 2	Acidity, Basicity, and pH539
SECTION 3	Neutralization and Titrations548
<b>SECTION 4</b>	Equilibria of Weak Acids and Bases
Consum	er Focus Antacids
Chapter	Highlights
Chapter	Review
Standard	lized Test Prep

# СНАРТЕ В 🔟

<b>Reaction R</b>	ates
SECTION 1	What Affects the Rate of a Reaction?
SECTION 2	How Can Reaction Rates be Explained? 586
Chapter	Highlights
Chapter	Review
Standar	dized Test Prep600

# СНАРТЕ В 🔟

Oxidation, Reduction, and Electrochemistry
<b>SECTION 1</b> Oxidation-Reduction Reactions
<b>SECTION 2</b> Introduction to Electrochemistry
<b>SECTION 3</b> Galvanic Cells
<b>SECTION 4</b> Electrolytic Cells
Science and Technology Fuel Cells
Chapter Highlights
Chapter Review
Standardized Test Prep

# СНАРТЕК 🚺

Nuclear Ch	emistry
SECTION 1	Atomic Nuclei and Nuclear Stability642
SECTION 2	Nuclear Change
SECTION 3	Uses of Nuclear Chemistry
Elemen	t Spotlight Hydrogen Is an Element unto Itself667
Chapter	Highlights
Chapter	Review
Standard	dized Test Prep674









# С Н А Р Т Е К 🔟

# 

SECTION 1	Compounds of Carbon
SECTION 2	Names and Structures of Organic Compounds 687
SECTION 3	Organic Reactions
Consum	er Focus Recycling Codes for Plastic Products 702
Chapter	Highlights
Chapter	Review
Standard	lized Test Prep

# СНАРТЕК 2

Biological	Chemistr	' <b>y</b>									 	710
SECTION 1	Carbohy	drates a	and Li	pids							 	712
SECTION 2	Proteins										 	717
SECTION 3	Nucleic A	Acids .									 	725
SECTION 4	Energy ir	n Living	s Syste	ems							 	734
Science	and Tech	nology	Prote	ase l	nhibi	tors	-				 	733
Elemen	t Spotligh	t Magn	esium	: An l	Jnlim	ited	Re	sou	rce	-	 	738
Chapter	Highlights										 	739
Chapter	Review .										 	740
Standard	lized Test I	Prep .									 	744

### **A P P E N D I C E S**

Appendix A: Chemical Reference Handbook
Appendix B: Study Skills843Succeeding in Your Chemistry
Class 844
Making Concept Maps 846
Making Power Notes
Making Two-Column Notes 850
Using the K/W/L Strategy
Using Sequencing/Pattern Puzzles . 852
Other Reading Strategies
Graphing Skills854

Appendix C: Graphing Calculator Technology 8	56
Appendix D: Problem Bank 8	58
Appendix E: Answers to Selected Problems8	76
Glossary8	83
Glosario (Spanish Glossary)8	90
Index	97
Credits	08

# LABORATORY EXPERIMENTS



CHAPTER 1	The Science of Chemistry QuickLab Thickness of Aluminum Foil	CHAPTER 11	States of Matter and Intermolecular Forces QuickLab Wetting a Surface 380
	QuickLab Separating a Mixture 27		QuickLab Supercritical Fluids 406
	Skills Practice Lab 1 Laboratory Techniques	CHAPTER 13	Solutions
	Inquiry Lab 1 Conservation of Mass– Percentage of Water in Popcorn 760		QuickLab The Colors of Candies 458 Skills Practice Lab 13 Paper Chromatography of Colored
CHAPTER 2	Matter and Energy QuickLab		Markers
	Using the Scientific Method 47	<b>CHAPTER 15</b>	Acids and Bases
	Skills Practice Lab 2		QuickLab Acids and Bases in
	Separation of Mixtures		the Home 535
	Inquiry Lab 2 Seperations of Mixtures–Mining Contract		Skills Practice Lab 15A Drip-Drop Acid-Base Experiment
	winderes winning conduct		Skills Practice Lab 15B Acid-Base
CHAPTER 3	Atoms and Moles		Titration of an Eggshell
	Skills Practice Lab 3 Flame Tests 772		Inquiry Lab 15 Acid Base Titration—
	Inquiry Lab 3 Spectroscopy and		Industrial Spill 812
	Flame Tests–Identifying Materials 776	CHADTED 16	Reaction Rates
CHAPTER 4	The Periodic Table	CHAPTER 16	QuickLab Concentration Affects
CITATIEN 4	Skills Practice Lab 4		Reaction Rate
	The Mendeleev Lab of 1869 778		QuickLab Modeling a Rate- Determining Step
<b>CHAPTER 7</b>	The Mole and Chemical		Skills Practice Lab 16
	Composition		Reaction Rates 814
	QuickLab Exploring the Mole 225		
	Skills Practice Lab 7 Percentage Composition of Hydrates	CHAPTER 17	Oxidation, Reduction, and Electrochemistry
	Inquiry Lab 7 Hydrates-Gypsum		QuickLab Listen Up 618
	and Plaster of Paris 784		Skills Practice Lab 17 Redox Titration
<b>CHAPTER 8</b>	Chemical Equations and Reactions		Inquiry Lab 17 Redox Titration-
	QuickLab Balancing Equations by		Mining Feasibility Study 822
	Using Models 282	CHAPTER 19	Carbon and Organic Compounds
<b>CHAPTER 9</b>	Stoichiometry	CHAITER 15	Skills Practice Lab 19
	Skills Practice Lab 9 Stoichiometry		Polymers and Toy Balls 824
	and Gravimetric Ananlysis 786		
	Inquiry Lab 9 Gravimetric Analysis-	<b>CHAPTER 20</b>	<b>o</b> ,
	Hard Water Testing 790		QuickLab Denaturing an Enzyme 721 QuickLab Isolation of Onion DNA 725
CHAPTER 10	Causes of Change		
	Skill Practice Lab 10 Calorimetry and Hess's Law		

### SAMPLE PROBLEMS

CHAPTER 1	The Science of Chemistry
	A Converting Units 14
CHAPTER 2	Matter and Energy
	A Determining the Number of Significant Figures
	B Calculating Specific Heat
CHAPTER 3	Atoms and Moles
	A Determining the Number of Particles in an Atom
	B Determining the Number of Particles of Isotopes
	C Writing Electron Configurations 98
	D Converting from Amount in Moles to Mass
	E Converting from Amount in
	Moles to Number of Atoms 103
CHAPTER 5	Ions and Ionic Compounds
	A Formula of a Compound with a
	Polyatomic Ion 179
<b>CHAPTER 6</b>	Covalent Compounds
	A Drawing Lewis Structures with
	Single Bonds
	B Drawing Lewis Structures for Polyatomic Ions
	C Drawing Lewis Structures with
	Multiple Bonds 205
	Predicting Molecular Shapes 211
CHAPTER 7	The Mole and Chemical
	Composition
	A Converting Amount in Moles to Number of Particles
	B Converting Number of Particles
	to Amount in Moles 229
	C Converting Number of Particles
	to Mass 231 D Converting Mass to Number of
	Atoms
	E Calculating Average Atomic Mass 235
	F Calculating Molar Mass of
	Compounds
	G Determining an Empirical Formula from Percentage Composition
	Data

Н	Determining a Molecular Formula
	from an Empirical Formula 245
τ.	Using a Chemical Formula to

#### **CHAPTER 8** Chemical Equations and Reactions

Α	Balancing	an	Equation	•	•	•	•	•	•	•	•	•	26	9
---	-----------	----	----------	---	---	---	---	---	---	---	---	---	----	---

- B The Odd-Even Technique ..... 271
- C Polyatomic lons as a Group ..... 273

#### **CHAPTER 9** Stoichiometry

Α	Using Mole Ratios 304
В	Problems Involving Mass 307
С	Problems Involving Volume 309
D	Problems Involving Particles 311
Е	Limiting Reactants and
	Theoretical Yield 314
F	Calculating Percentage Yield 317
G	Calculating Actual Yield
н	Air-Bag Stoichiometry and
	Density
I.	Air-Fuel Ratio 324
1.1	Calculating Violds: Pollution 727

J Calculating Yields: Pollution . . . . 327

#### **CHAPTER 10** Causes of Change

	-
Α	Calculating the Molar Heat
	Capacity of a Sample 342
В	Calculating the Molar Enthalpy
	Change for Heating 346
С	Calculating the Molar Enthalpy
	Change for Cooling 347
D	Calculating the Standard Enthalpy
	of Formation
Ε	Calculating a Reaction's Change
	in Enthalpy 356
F	Hess's Law and Entropy 361
G	Calculating a Change in Gibbs
	Energy from $\Delta H$ and $\Delta S \dots 364$
н	Calculating a Gibbs Energy
	Change Using $\Delta G_f^\circ$ Values 365

CHAPTER 11	States of Matter and
	Intermolecular Forces

A Calculating Melting and Boiling Points of a Substance 39	97
<b>B</b> How to Draw a Phase Diagram 40	24
Gases	
A Converting Pressure Units 42	20
B Solving Pressure-Volume	
Problems 42	25
C Solving Volume-Temperature	
Problems 42	28
D Solving Pressure-Temperature	
Problems	30

- **F** Comparing Molecular Speeds. . . . 438
- **G** Using the Ideal Gas Law to Solve Stoichiometry Problems ..... 441

#### **CHAPTER 13** Solutions

**CHAPTER 12** 

A	Calculating Parts per Million 461
В	Calculating Molarity 465
С	Solution Stoichiometry 466

#### **CHAPTER 14** Chemical Equilibrium

A	Calculating K <sub>eq</sub> from Concentrations	
	of Reactants and Products 5	04
B	Calculating Concentrations of	
	Products from Keg and	

- Concentrations of Reactants ..... 506
- C Calculating K<sub>sp</sub> from Solubility . . . 509
   D Calculating Ionic Concentrations Using K<sub>sp</sub> . . . . . . . . . . . . . . . . . . 510

#### **CHAPTER 15** Acids and Bases

	A Determining [OH <sup>-</sup> ] or [H <sub>3</sub> O <sup>+</sup> ] Using Kw
	B Calculating pH for an Acidic or Basic Solution
	C Calculating [H <sub>3</sub> O <sup>+</sup> ] and [OH <sup>-</sup> ] Concentrations from pH 545
	D Calculating Concentration from Titration Data555
	<b>E</b> Calculating $K_a$ of a Weak Acid 560
CHAPTER 16	Reaction Rates
	A Calculating a Reaction Rate 581
	<b>B</b> Determining a Rate Law 587
CHAPTER 17	Oxidation, Reduction, and
	Electrochemistry
	A Determining Oxidation
	Numbers 607
	<b>B</b> The Half-Reaction Method 610
	C Calculating Cell Voltage
CHAPTER 18	Nuclear Chemistry
	A Balancing a Nuclear Equation 651
	B Determining the Age of an
	Artifact or Sample 658
	C Determining the Original Mass
	of a Sample 660
CHAPTER 19	Carbon and Organic Compounds
	A Naming a Branched
	Hydrocarbon 688
	B Naming a Compound with
	a Functional Group
	C Drawing Structural and Skeletal Formulas
	10mmalu3

# SKILLS JOOL C

<b>CHAPTER 1</b>	The Science of Chemistry
	1 Using Conversion Factors 13
CHAPTER 2	Matter and Energy1 Rules for Determining Significant Figures
CHAPTER 3	<ul> <li>Atoms and Moles</li> <li>Determining the Mass from the Amount in Moles 101</li> <li>Determining the Number of Atoms from the Amount in Moles 103</li> </ul>
CHAPTER 5	<ul> <li>Ions and Ionic Compounds</li> <li>How to Identify an Ionic Compound</li></ul>
	1 Drawing Lewis Structures with Many Atoms
CHAPTER 7	<ul> <li>The Mole and Chemical Composition</li> <li>1 Converting Between Moles and Number of Particles</li></ul>
CHAPTER 8	<ul> <li>Chemical Equations and Reactions</li> <li>1 Balancing Chemical Equations 268</li> <li>2 Using the Activity Series 281</li> <li>3 Identifying Reactions and Predicting Products 284</li> <li>4 Writing Net Ionic Equations 288</li> </ul>

CHAPTER 9	Stoichiometry1The Mole Ratio3032Solving Stoichiometry Problems3053Solving Mass-Mass Problems3064Solving Volume-Volume Problems3085Solving Particle Problems310
CHAPTER 12	Gases <ol> <li>Finding Volume of Unknown 441</li> </ol>
CHAPTER 13	Solutions1 Preparing 1.000 L of a 0.5000 M Solution
CHAPTER 14	<ul> <li>Chemical Equilibrium</li> <li>1 Determining <i>K</i><sub>eq</sub> for Reactions at Chemical Equilibrium</li></ul>
CHAPTER 15	<ul> <li>Acids and Bases</li> <li>1 Using Logarithms in pH Calculations</li></ul>
CHAPTER 17	<ul> <li>Oxidation, Reduction, and Electrochemistry</li> <li>1 Assigning Oxidation Numbers 606</li> <li>2 Balancing Redox Equations Using the Half-Reaction Method . 609</li> </ul>
CHAPTER 18	Nuclear Chemistry <ol> <li>Balancing Nuclear Equations 650</li> </ol>
CHAPTER 20	<b>Biological Chemistry</b> 1 Interpreting the Genetic Code 727

# **FEATURES**



CHAPTER 4	The Periodic TableSuperconductors148
CHAPTER 10	Causes of Change Hydrogen Powered Cars
CHAPTER 11	States of Matter and Intermolecular Forces Supercritical Fluids
CHAPTER 17	Oxidation, Reduction, and Electrochemistry Fuel Cells

**CHAPTER 20** Biological Chemistry 



CHAPTER 1	The Science of ChemistryAspirin20
CHAPTER 4	The Periodic Table Good Health Is Elementary 123
CHAPTER 8	Chemical Equations and Reactions Fire Extinguishers
CHAPTER 15	Acids and Bases Antacids
CHAPTER 19	Carbon and Organic Compounds Recycling Codes for Plastic Products

# Science and Technology Element Spotlight

CHAPTER 1	The Science of Chemistry Aluminum's Humble Beginnings29
CHAPTER 2	Matter and Energy Deep Diving with Helium64
CHAPTER 3	Atoms and Moles Beryllium: An Uncommon Element
CHAPTER 5	Ions and Ionic Compounds A Major Nutritional Mineral 181
CHAPTER 6	<b>Covalent Compounds</b> Silicon and Semiconductors 214
CHAPTER 7	The Mole and Chemical CompositionGet the Lead Out249
CHAPTER 12	Gases Nitrogen
CHAPTER 14	Chemical Equilibrium Chlorine Gives Us Clean Drinking Water
CHAPTER 18	Nuclear Chemistry Hydrogen Is an Element unto Itself
CHAPTER 20	Biological Chemistry Magnesium: An Unlimited Resource

# HOW TO USE YOUR TEXTBOOK

# Your Roadmap for Success with Holt Chemistry

SECTIO	N			
2	Structure of Atoms			
Key Terms	OBJECTIVES			
electron	<ol> <li>Describe the evidence for the existence of electrons, protons, and</li> </ol>			
nucleus     proton	neutrons, and describe the properties of these subatomic particle:	L.		
neutron	2 Discuss atoms of different elements in terms of their numbers of electrons, protons, and neutrons, and define the terms atomic number and mass number.			
<ul> <li>atomic number</li> <li>mass number</li> </ul>	<ol> <li>Define isotope, and determine the number of particles in the</li> </ol>			
<ul> <li>isotope</li> </ul>	nucleus of an isotope.			
Subatomic	Particles			
to Dalton's aton into pieces after subatomic partie	several scientistis in the midd 180% led to the first change in thory Sestirist discovered that atom can be broker r all. These emailer parts that make up atoms see called de: Marry type of mahorine particles have since been three particles that are most important for chemisity are	<u>ן</u>		
Electrons The first e who were tists was tl pumped m two metal tube. One nal of the called a co negative to Thoms	Until recently, if you wanted to see an image of atoms, the best you could hope to see was an artist's drawing of atoms. Now, with the help of powerful microscopes, icentist's are able to obtain images of atoms. One such microscope is hown as the scanning humeling microscope, which took the image of the nickel atoms shown on the opposite page. As its canne implies, this microscope is ano a norface, and it can come as close as a billionth of a meter to a surface to get a nimage. The images that these microscopes provide help scientists understand atoms.			
struck the rays cathou	START-UPACTIVITY			
tube (CRT are used in	Forces of Attraction	CONTENTS <b>5</b>		
An Electr	PROCEDURE	SECTION 1		
Thomson I	1. Spread some salt and pepper on a piece of paper that lies on a flat			
because m Because t	surface. Mix the salt and pepper but make sure that the salt and pepper are not clumped together.			
Thomson :	2. Rub a plastic spoon with a wool cloth.	SECTION 2		
	<ol><li>Hold the spoon just above the salt and pepper.</li></ol>	Structure of Atoms		
	<ol><li>Clean off the spoon by using a towel. Rub the spoon with the wool cloth and bring the spoon slowly toward the salt and pepper from</li></ol>	SECTION 3		
	a distance. Electron Configure			
	ANALYSIS			
	What happened when you held your spoon right above the salt and pepper? What happened when you brought your spoon slowly toward he salt and pepper?     Counting Atoms			
	2. Why did the salt and pepper jump up to the spoon?			
	<ol><li>When the spoon is brought toward the paper from a distance, which is the first substance to jump to the spoon? Why?</li></ol>			
	Pre-Reading Questions			
	1) What is an atom?	www.scilinks.org		
	What particles make up an atom?	Topic: Atoms and Elements SciLinks code: HW4017		
	3 Where are the particles that make up an atom located?			
	Name two types of electromagnetic radiation.			
		73		

### **Get Organized**

Answer the **Pre-Reading Questions** at the beginning of each chapter to help prepare you to read the material in the chapter. Read the introductory paragraph about the photo at the beginning of each chapter to understand what you will learn in the chapter and how it applies to real situations

**STUDY TIP** Use the section titles in the **Contents** at the beginning of the chapter to organize your notes on the chapter content in a way that you understand.

### **Read for Meaning**

Read the **Objectives** at the beginning of each section because they will tell you what you'll need to learn. **Key Terms** are also listed for each section. Each key term is highlighted in the text and defined in the margin. After reading each chapter, turn to the Chapter Highlights page and review the Key Terms and the Key Ideas, which are brief summaries of the chapter's main concepts. You may want to do this even before you read the chapter.

Use the summary of Key Skills at the bottom of the Chapter Highlights page to review important chemistry and problem-solving skills introduced in the chapter.

**STUDY TIP** If you don't understand a definition, reread the page on which the term is introduced. The surrounding text should help make the definition easier to understand.

# **Be Resourceful, Use the Web**



**Internet Connect** boxes in your textbook INKS take you to resources that you can use for science projects, reports, and research papers. Go to scilinks.org and type in the SciLinks code to get information on a topic.



#### Visit go.hrw.com

Find resources and reference materials that go with your textbook at go.hrw.com. Enter the keyword **HW6 Home** to access the home page for your textbook.

### Work the Problems

**Sample Problems,** followed by associated **Practice** problems, build your reasoning and problem-solving skills by guiding you through explicit example problems. **Skills Toolkits** provide step-by-step instructions or graphic organizers to help you learn how to solve problems.


### **Prepare for Tests**

Section Reviews and Chapter Reviews test your knowledge of the main points of the chapter. Critical Thinking items challenge you to think about the material in different ways and in greater depth. The Standardized Test Prep that is located after each Chapter Review helps you sharpen your test-taking abilities.

**STUDY TIP** Reread the Objectives and the Chapter Highlights when studying for a test to be sure you know the material.

### **Use the Appendix**

Your **Appendix** contains a variety of resources designed to enhance your learning experience. These resources include **Study Skills**, which can help sharpen your note-taking, reading, and graphing skills. **Chemical Reference Handbook** provides data that is useful in solving chemistry problems. **Problem Bank** provides additional practice problems on key chemistry skills. **Answers to Selected Problems** is the place to check your final answers for some problems, allowing you to quickly catch and to correct mistakes you might be making.





#### **Visit Holt Online Learning**

If your teacher gives you a special password to log onto the **Holt Online Learning** site, you'll find your complete textbook on the Web. In addition, you'll find some great learning tools and practice quizzes. You'll be able to see how well you know the material from your textbook.

#### CHAPTER

# THE SCIENCE OF CHEMISTRY

or one weekend, an ice rink in Tacoma, Washington became a work of art. Thousands of people came to see the amazing collection of ice and lights on display. Huge blocks of ice, each having a mass of about 136 kg, were lit from the inside by lights. The glowing gas in each light made the solid ice shine with color. And as you can see, lights of many different colors were used in the display. In this chapter, you will learn about matter. You will learn about the properties used to describe matter. You will also learn about the changes matter can undergo. Finally, you will learn about classifying matter based on its properties.

# **START-UPACTIVITY**

### **Classifying Matter**



**SAFETY PRECAUTIONS** 

#### PROCEDURE

- 1. Examine the objects provided by your teacher.
- **2.** Record in a table observations about each object's individual characteristics.
- **3.** Divide the objects into at least three different categories based on your observations. Be sure that the objects in each category have something in common.

#### **ANALYSIS**

- **1.** Describe the basis of your classification for each category you created.
- **2.** Give an example that shows how using these categories makes describing the objects easier.
- **3.** Describe a system of categories that could be used to classify matter. Explain the basis of your categories.

# **Pre-Reading Questions**

- Do you think there are "good chemicals" and "bad chemicals"? If so, how do they differ?
  - What are some of the classifications of matter?
  - What is the difference between a chemical change and a physical change?



### SECTION 1 What Is Chemistry?

SECTION 2 Describing Matter

SECTION 3 How Is Matter Classified?

#### S E C T I O N

# What Is Chemistry?

#### **Key Terms**

- chemical
- chemical reaction
- states of matter
- reactant
- product

#### **OBJECTIVES**

- **Describe** ways in which chemistry is a part of your daily life.
- **Describe** the characteristics of three common states of matter.
- **Describe** physical and chemical changes, and give examples of each.
- Identify the reactants and products in a chemical reaction.
- **List** four observations that suggest a chemical change has occurred.

### Working with the Properties and Changes of Matter

Do you think of chemistry as just another subject to be studied in school? Or maybe you feel it is important only to people working in labs? The effects of chemistry reach far beyond schools and labs. It plays a vital role in your daily life and in the complex workings of your world.

Look at **Figure 1.** Everything you see, including the clothes the students are wearing and the food the students are eating, is made of chemicals. The students themselves are made of chemicals! Even things you cannot see, such as air, are made up of chemicals.

Chemistry is concerned with the properties of chemicals and with the changes chemicals can undergo. A **chemical** is any substance that has a definite composition—it's always made of the same stuff no matter where the chemical comes from. Some chemicals, such as water and carbon dioxide, exist naturally. Others, such as polyethylene, are manufactured. Still others, such as aluminum, are taken from natural materials.



#### chemical

any substance that has a defined composition

#### Figure 1

Chemicals make up everything you see every day.

#### You Depend on Chemicals Every Day

Many people think of chemicals in negative terms—as the cause of pollution, explosions, and cancer. Some even believe that chemicals and chemical additives should be banned. But just think what such a ban would mean—after all, everything around you is composed of chemicals. Imagine going to buy fruits and vegetables grown without the use of any chemicals at all. Because water is a chemical, the produce section would be completely empty! In fact, the entire supermarket would be empty because all foods are made of chemicals.

The next time you are getting ready for school, look at the list of ingredients in your shampoo or toothpaste. You'll see an impressive list of chemicals. Without chemicals, you would have nothing to wear. The fibers of your clothing are made of chemicals that are either natural, such as cotton or wool, or synthetic, such as polyester. The air you breathe, the food you eat, and the water you drink are made up of chemicals. The paper, inks, and glue used to make the book you are now reading are chemicals, too. You yourself are an incredibly complex mixture of chemicals.

#### **Chemical Reactions Happen All Around You**

You will learn in this course that changes in chemicals—or **chemical reactions**—are taking place around you and inside you. Chemical reactions are necessary for living things to grow and for dead things to decay. When you cook food, you are carrying out a chemical reaction. Taking a photograph, striking a match, switching on a flashlight, and starting a gasoline engine require chemical reactions.

Using reactions to manufacture chemicals is a big industry. **Table 1** lists the top eight chemicals made in the United States. Some of these chemicals may be familiar, and some you may have never heard of. By the end of this course, you will know a lot more about them. Chemicals produced on a small scale are important, too. Life-saving antibiotics, cancer-fighting drugs, and many other substances that affect the quality of your life are also products of the chemical industry.

#### chemical reaction

the process by which one or more substances change to produce one or more different substances



Table T Top Eight Chemicals Made in the United States (by Weight)			
Name	Formula	Uses	
sulfuric acid	$H_2SO_4$	production of fertilizer; metal processing; petroleum refining	
ethene	$C_2H_4$	production of plastics; ripening of fruits	
propylene	$C_3H_6$	production of plastics	
ammonia	NH <sub>3</sub>	production of fertilizer; refrigeration	
chlorine	Cl <sub>2</sub>	bleaching fabrics; purifying water; disinfectant	
phosphoric acid (anhydrous)	$P_2O_5$	production of fertilizer; flavoring agent; rustproofing metals	
sodium hydroxide	NaOH	petroleum refining; production of plastics	
1,2-dichloroethene	$C_2H_2Cl_2$	solvent, particularly for rubber	
	Namesulfuric acidethenepropyleneammoniachlorinephosphoric acid (anhydrous)sodium hydroxide	NameFormulasulfuric acidH2SO4etheneC2H4propyleneC3H6ammoniaNH3chlorineCl2phosphoric acid (anhydrous)P2O5sodium hydroxideNaOH	

#### Table 1 Top Eight Chemicals Made in the United States (by Weight)

#### Source: Chemical and Engineering News.

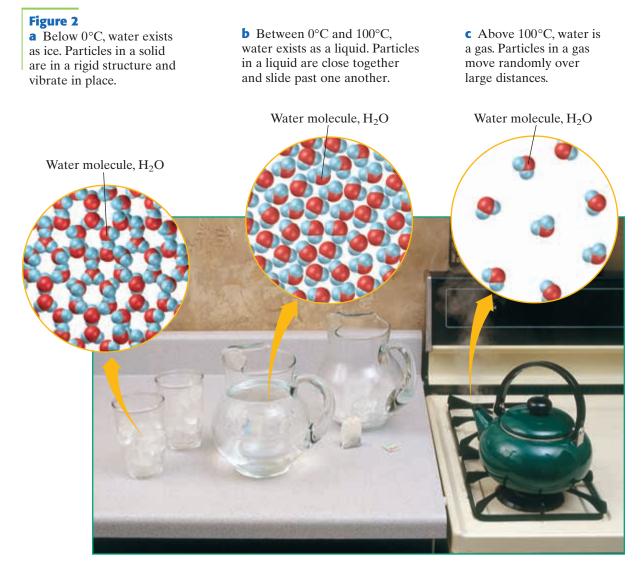
#### states of matter

the physical forms of matter, which are solid, liquid, gas, and plasma

### **Physical States of Matter**

All matter is made of particles. The type and arrangement of the particles in a sample of matter determine the properties of the matter. Most of the matter you encounter is in one of three **states of matter:** solid, liquid, or gas. **Figure 2** illustrates water in each of these three states at the macro-scopic and microscopic levels. *Macroscopic* refers to what you see with the unaided eye. In this text, *microscopic* refers to what you would see if you could see individual atoms.

The microscopic views in this book are models that are designed to show you the differences in the arrangement of particles in different states of matter. They also show you the differences in size, shape, and makeup of particles of chemicals. But don't take these models too literally. Think of them as cartoons. Atoms are not really different colors. And groups of connected atoms, or molecules, do not look lumpy. The microscopic views are also limited in that they often show only a single layer of particles whereas the particles are really arranged in three dimensions. Finally, the models cannot show you that particles are in constant motion.



#### **Properties of the Physical States**

*Solids* have fixed volume and shape that result from the way their particles are arranged. Particles that make up matter in the solid state are held tightly in a rigid structure. They vibrate only slightly.

*Liquids* have fixed volume but not a fixed shape. The particles in a liquid are not held together as strongly as those in a solid. Like grains of sand, the particles of a liquid slip past one another. Thus, a liquid can flow and take the shape of its container.

*Gases* have neither fixed volume nor fixed shape. Gas particles weakly attract one another and move independently at high speed. Gases will fill any container they occupy as their particles move apart.

There are other states that are beyond the scope of this book. For example, most visible matter in the universe is plasma—a gas whose particles have broken apart and are charged. Bose-Einstein condensates have been described at very low temperatures. A neutron star is also considered by some to be a state of matter.

### **Changes of Matter**

Many changes of matter happen. An ice cube melts. Your bicycle's spokes rust. A red shirt fades. Water fogs a mirror. Milk sours. Scientists who study these and many other events classify them by two broad categories: *physical changes* and *chemical changes*.

#### **Physical Changes**

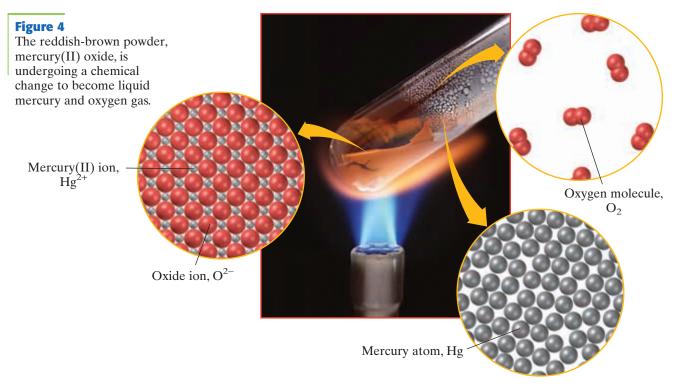
*Physical changes* are changes in which the identity of a substance doesn't change. However, the arrangement, location, and speed of the particles that make up the substance may change. Changes of state are physical changes. The models in **Figure 2** show that when water changes state, the arrangement of particles changes, but the particles stay water particles. As sugar dissolves in the tea in **Figure 3**, the sugar molecules mix with the tea, but they don't change what they are. The particles are still sugar. Crushing a rock is a physical change because particles separate but do not change identity.





### Figure 3

Dissolving sugar in tea is a physical change.



#### **Chemical Changes**

In a chemical change, the identities of substances change and new substances form. In **Figure 4**, mercury(II) oxide changes into mercury and oxygen as represented by the following word equation:

mercury(II) oxide  $\rightarrow mercury + oxygen$ 

In an equation, the substances on the left-hand side of the arrow are the **reactants.** They are used up in the reaction. Substances on the right-hand side of the arrow are the **products.** They are made by the reaction.

A chemical reaction is a rearrangement of the atoms that make up the reactant or reactants. After rearrangement, those same atoms are present in the product or products. Atoms are not destroyed or created, so mass does not change during a chemical reaction.

### **Evidence of Chemical Change**

Evidence that a chemical change may be happening generally falls into one of the categories described below and shown in **Figure 5.** The more of these signs you observe, the more likely a chemical change is taking place. But be careful! Some physical changes also have one or more of these signs.

- **a. The Evolution of a Gas** The production of a gas is often observed by bubbling, as shown in **Figure 5a**, or by a change in odor.
- **b.** The Formation of a Precipitate When two clear solutions are mixed and become cloudy, a precipitate has formed, as shown in Figure 5b.
- **c.** The Release or Absorption of Energy A change in temperature or the giving off of light energy, as shown in Figure 5c, are signs of an energy transfer.
- **d. A Color Change in the Reaction System** Look for a different color when two chemicals react, as shown in **Figure 5d**.

#### reactant

a substance or molecule that participates in a chemical reaction

#### product

a substance that forms in a chemical reaction

#### Figure 5



a When acetic acid, in vinegar, and sodium hydrogen carbonate, or baking soda, are mixed, the solution bubbles as carbon dioxide forms.



**b** When solutions of sodium sulfide and cadmium nitrate are mixed, cadmium sulfide, a solid precipitate, forms.



**c** When aluminum reacts with iron(III) oxide in the clay pot, energy is released as heat and light.



**d** When phenolphthalein is added to ammonia dissolved in water, a color change from colorless to pink occurs.



#### **UNDERSTANDING KEY IDEAS**

- **1.** Name three natural chemicals and three artificial chemicals that are part of your daily life.
- **2.** Describe how chemistry is a part of your morning routine.
- **3.** Classify the following materials as solid, liquid, or gas at room temperature: milk, helium, granite, oxygen, steel, and gasoline.
- **4.** Describe the motions of particles in the three common states of matter.
- **5.** How does a physical change differ from a chemical change?
- **6.** Give three examples of physical changes.
- 7. Give three examples of chemical changes.
- 8. Identify each substance in the following word equation as a reactant or a product.
   limestone <u>heat</u> lime + carbon dioxide
- **9.** Sodium salicylate is made from carbon dioxide and sodium phenoxide. Identify each of these substances as a reactant or a product.

**10.** List four observations that suggest a chemical change is occurring.

#### **CRITICAL THINKING**

- **11.** Explain why neither liquids nor gases have permanent shapes.
- **12.** Steam is sometimes used to melt ice. Is this change physical or chemical?
- **13.** Mass does not change during a chemical change. Is the same true for a physical change? Explain your answer, and give an example.
- 14. In beaker A, water is heated, bubbles of gas form throughout the water, and the water level in the beaker slowly decreases. In beaker B, electrical energy is added to water, bubbles of gas appear on the ends of the wires in the water, and the water level in the beaker slowly decreases.
  - **a.** What signs of a change are visible in each situation?
  - **b.** What type of change is happening in each beaker? Explain your answer.

#### S E C T I O N



# **Describing Matter**

#### **Key Terms**

- matter
- volume
- mass
- weight
- quantity
- unit
- conversion factor
- physical property
- density
- chemical property

#### matter

anything that has mass and takes up space

#### volume

a measure of the size of a body or region in threedimensional space

#### Figure 6

To read the liquid level in a graduated cylinder correctly, read the level at the bottom part of the *meniscus*, the curved upper surface of the liquid. The volume shown here is 73.0 mL.

#### **OBJECTIVES**

- **Distinguish** between different characteristics of matter, including mass, volume, and weight.
- Identify and use SI units in measurements and calculations.
- Set up conversion factors, and use them in calculations.
- Identify and describe physical properties, including density.
- 5) Identify chemical properties.

### **Matter Has Mass and Volume**

Matter, the stuff of which everything is made, exists in a dazzling variety of forms. However, matter has a fairly simple definition. **Matter** is anything that has mass and volume. Think about blowing up a balloon. The inflated balloon has more mass and more volume than before. The increase in mass and volume comes from the air that you blew into it. Both the balloon and air are examples of matter.

#### The Space an Object Occupies Is Its Volume

An object's **volume** is the space the object occupies. For example, this book has volume because it takes up space. Volume can be determined in several different ways. The method used to determine volume depends on the nature of the matter being examined. The book's volume can be found by multiplying the book's length, width, and height. Graduated cylinders are often used in laboratories to measure the volume of liquids, as shown in **Figure 6.** The volume of a gas is the same as that of the container it fills.





**Figure 7** A balance is an instrument that measures mass.

#### The Quantity of Matter Is the Mass

The **mass** of an object is the quantity of matter contained in that object. Even though a marble is smaller, it has more mass than a ping-pong ball does if the marble contains more matter.

Devices used for measuring mass in a laboratory are called *balances*. Balances can be electronic, as shown in **Figure 7**, or mechanical, such as a triple-beam balance.

Balances also differ based on the precision of the mass reading. The balance in **Figure 7** reports readings to the hundredth place. The balance often found in a school chemistry laboratory is the triple-beam balance. If the smallest scale on the triple-beam balance is marked off in 0.1 g increments, you can be certain of the reading to the tenths place, and you can estimate the reading to the hundredths place. The smaller the markings on the balance, the more decimal places you can have in your measurement.

#### **Mass Is Not Weight**

Mass is related to weight, but the two are not identical. Mass measures the quantity of matter in an object. As long as the object is not changed, it will have the same mass, no matter where it is in the universe. On the other hand, the weight of that object is affected by its location in the universe. The weight depends on gravity, while mass does not.

**Weight** is defined as the force produced by gravity acting on mass. Scientists express forces in *newtons*, but they express mass in *kilograms*. Because gravity can vary from one location to another, the weight of an object can vary. For example, an astronaut weighs about six times more on Earth than he weighs on the moon because the effect of gravity is less on the moon. The astronaut's mass, however, hasn't changed because he is still made up of the same amount of matter.

The force that gravity exerts on an object is proportional to the object's mass. If you keep the object in one place and double its mass, the weight of the object doubles, too. So, measuring weight can tell you about mass. In fact, when you read the word *weigh* in a laboratory procedure, you probably are determining the mass. Check with your teacher to be sure.

#### mass

a measure of the amount of matter in an object; a fundamental property of an object that is not affected by the forces that act on the object, such as the gravitational force

#### weight

a measure of the gravitational force exerted on an object; its value can change with the location of the object in the universe



#### **Figure 8**

This graduated cylinder measures a *quantity*, the volume of a liquid, in a *unit*, the milliliter.

#### quantity

something that has magnitude, size, or amount

#### unit

a quantity adopted as a standard of measurement

### **Units of Measurement**

Terms such as *heavy, light, rough,* and *smooth* describe matter qualitatively. Some properties of matter, such as color and texture, are usually described in this way. But whenever possible, scientists prefer to describe properties in quantitative terms, that is with numbers.

Mass and volume are properties that can be described in terms of numbers. But numbers alone are not enough because their meanings are unclear. For meaningful descriptions, units are needed with the numbers. For example, describing a quantity of sand as 15 kilograms rather than as 15 bucketfuls or just 15 gives clearer information.

When working with numbers, be careful to distinguish between a quantity and its unit. The graduated cylinder shown in **Figure 8**, for example, is used to measure the volume of a liquid in milliliters. *Volume* is the **quantity** being measured. *Milliliters* (abbreviated mL) is the **unit** in which the measured volume is reported.

#### **Scientists Express Measurements in SI Units**

**SI Base Units** 

Table 2

Since 1960, scientists worldwide have used a set of units called the *Système Internationale d'Unités* or *SI*. The system is built on the seven base units listed in **Table 2.** The last two find little use in chemistry, but the first five provide the foundation of all chemical measurements.

Base units can be too large or too small for some measurements, so the base units may be modified by attaching prefixes, such as those in **Table 3.** For example, the base unit *meter* is suitable for expressing a person's height. The distance beween cities is more conveniently expressed in kilometers (km), with 1 km being 1000 m. The lengths of many insects are better expressed in millimeters (mm), or one-thousandth of a meter, because of the insects' small size. Additional prefixes can be found in **Appendix A.** Atomic sizes are so small that picometers (pm) are used. A picometer is 0.000 000 000 001 m. The advantage of using prefixes is the ability to use more manageable numbers. So instead of reporting the diameter of a hydrogen atom as 0.000 000 000 120 m, you can report it as 120 pm.

Quantity	Symbol	Unit	Abbreviation
Length	l	meter	m
Mass	т	kilogram	kg
Time	t	second	S
Thermodynamic temperature	Т	kelvin	K
Amount of substance	п	mole	mol
Electric current	Ι	ampere	А
Luminous intensity	$I_{\nu}$	candela	cd



#### Table 3 SI Prefixes

Prefix	Abbreviation	Exponential multiplier	Meaning	Example using length
Kilo-	k	$10^{3}$	1000	1 kilometer (km) = 1000 m
Hecto-	h	$10^{2}$	100	1 hectometer (hm) = $100 \text{ m}$
Deka-	da	$10^{1}$	10	1 dekameter (dam) = 10 m
		$10^{0}$	1	1 meter (m)
Deci-	d	$10^{-1}$	1/10	1 decimeter $(dm) = 0.1 m$
Centi-	с	$10^{-2}$	1/100	1 centimeter (cm) = $0.01$ m
Milli-	m	10 <sup>-3</sup>	1/1000	1 millimeter (mm) = 0.001 m

Refer to Appendix A for more SI prefixes.

#### **Converting One Unit to Another**

In chemistry, you often need to convert a measurement from one unit to another. One way of doing this is to use a **conversion factor.** A conversion factor is a simple ratio that relates two units that express a measurement of the same quantity. Conversion factors are formed by setting up a fraction that has equivalent amounts on top and bottom. For example, you can construct conversion factors between kilograms and grams as follows:

1 kg = 1000 g can be written as 
$$\frac{1 \text{ kg}}{1000 \text{ g}}$$
 or  $\frac{1000 \text{ g}}{1 \text{ kg}}$   
0.001 kg = 1 g can be written as  $\frac{0.001 \text{ kg}}{1 \text{ g}}$  or  $\frac{1 \text{ g}}{0.001 \text{ kg}}$ 

#### conversion factor

a ratio that is derived from the equality of two different units and that can be used to convert from one unit to the other

### **Using Conversion Factors**

- **1.** Identify the quantity and unit given and the unit that you want to convert to.
- **2.** Using the equality that relates the two units, set up the conversion factor that cancels the given unit and leaves the unit that you want to convert to.
- **3.** Multiply the given quantity by the conversion factor. Cancel units to verify that the units left are the ones you want for your answer.



### SAMPLE PROBLEM A

### **Converting Units**

Convert 0.851 L to milliliters.

#### 1 Gather information.

• You are given 0.851 L, which you want to convert to milliliters. This problem can be expressed as this equation:

? mL = 0.851 L

• The equality that links the two units is 1000 mL = 1 L. (The prefix *milli*- represents 1/1000 of a base unit.)

#### 2 Plan your work.

The conversion factor needed must cancel liters and leave milliliters. Thus, liters must be on the bottom of the fraction and milliliters must be on the top. The correct conversion factor to use is

#### **3** Calculate.

$$2 \text{ mL} = 0.851 \text{ } \text{L} \times \frac{1000 \text{ mL}}{1 \text{ } \text{L}} = 851 \text{ mL}$$

#### **4** Verify your results.

The unit of liters cancels out. The answer has the unit of milliliters, which is the unit called for in the problem. Because a milliliter is smaller than a liter, the number of milliliters should be greater than the number of liters for the same volume of material. Thus, the answer makes sense because 851 is greater than 0.851.

### PRACTICE

- Convert each of the following masses to the units requested.
  - **a.** 0.765 g to kilograms
  - **b.** 1.34 g to milligrams
  - **c.** 34.2 mg to grams
  - d. 23 745 kg to milligrams (Hint: Use two conversion factors.)
- 2 Convert each of the following lengths to the units requested.
  - **a.** 17.3 m to centimeters
  - **b.** 2.56 m to kilometers
  - **c.** 567 dm to meters
  - **d.** 5.13 m to millimeters
- **3** Which of the following lengths is the shortest, and which is the longest: 1583 cm, 0.0128 km, 17 931 mm, and 14 m?



**PRACTICE HINT** 

Remember that you can cancel only those units

that appear in both the


top and the bottom of

the fractions you multiply together. Be sure to

set up your conversion

factors so that the unit vou want to cancel is in

the correct place.



#### Figure 9

The volume of water in the beaker is 1 L. The model shows the dimensions of a cube that is 10 cm on each side. Its volume is 1000 cm<sup>3</sup>, or 1 L.

#### **Derived Units**

Many quantities you can measure need units other than the seven basic SI units. These units are derived by multiplying or dividing the base units. For example, *speed* is distance divided by time. The derived unit of speed is meters per second (m/s). A rectangle's *area* is found by multiplying its length (in meters) by its width (also in meters), so its unit is square meters (m<sup>2</sup>).

The volume of this book can be found by multiplying its length, width, and height. So the unit of volume is the cubic meter  $(m^3)$ . But this unit is too large and inconvenient in most labs. Chemists usually use the liter (L), which is one-thousandth of a cubic meter. Figure 9 shows one liter of liquid and also a cube of one liter volume. Each side of the cube has been divided to show that one liter is exactly 1000 cubic centimeters, which can be expressed in the following equality:

 $1 L = 1000 mL = 1000 cm^3$ 

Therefore, a volume of one milliliter (1 mL) is identical to one cubic centimeter  $(1 \text{ cm}^3)$ .

### **Properties of Matter**

When examining a sample of matter, scientists describe its properties. In fact, when you describe an object, you are most likely describing it in terms of the properties of matter. Matter has many properties. The properties of a substance may be classified as physical or chemical.

#### **Physical Properties**

A **physical property** is a property that can be determined without changing the nature of the substance. Consider table sugar, or sucrose. You can see that it is a white solid at room temperature, so color and state are physical properties. It also has a gritty texture. Because changes of state are physical changes, melting point and boiling point are also physical properties. Even the lack of a physical property, such as air being colorless, can be used to describe a substance.

#### physical property

a characteristic of a substance that does not involve a chemical change, such as density, color, or hardness

#### density

the ratio of the mass of a substance to the volume of the substance; often expressed as grams per cubic centimeter for solids and liquids and as grams per liter for gases

#### Figure 10

The graph of mass versus volume shows a relationship of direct proportionality. Notice that the line has been extended to the origin.

Block number	Mass (g)	Volume (cm <sup>3</sup> )
1	1.20	0.44
2	3.69	1.39
3	5.72	2.10
4	12.80	4.68
5	15.30	5.71
6	18.80	6.90
7	22.70	8.45
8	26.50	9.64
9	34.00	12.8
10	36.40	13.5

#### **Density Is the Ratio of Mass to Volume**

The mass and volume of a sample are physical properties that can be determined without changing the substance. But each of these properties changes depending on how much of the substance you have. The **density** of an object is another physical property: the mass of that object divided by its volume. As a result, densities are expressed in derived units such as  $g/cm^3$  or g/mL. Density is calculated as follows:

$$density = \frac{mass}{volume}$$
 or  $D = \frac{m}{V}$ 

The density of a substance is the same no matter what the size of the sample is. For example, the masses and volumes of a set of 10 different aluminum blocks are listed in the table in **Figure 10.** The density of Block 10 is as follows:

$$D = \frac{m}{V} = \frac{36.40 \text{ g}}{13.5 \text{ cm}^3} = 2.70 \text{ g/cm}^3$$

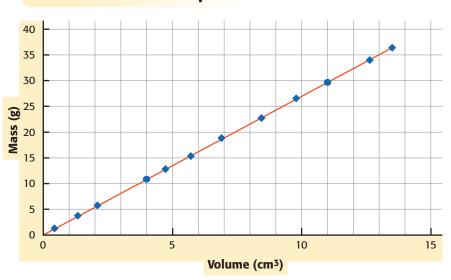
If you divide the mass of any block by the corresponding volume, you will always get an answer close to  $2.70 \text{ g/cm}^3$ .

The density of aluminum can also be determined by graphing the data, as shown in **Figure 10.** The straight line rising from left to right indicates that mass increases at a constant rate as volume increases. As the volume of aluminum doubles, its mass doubles; as its volume triples, its mass triples, and so on. In other words, the mass of aluminum is directly proportional to its volume.

The slope of the line equals the ratio of mass (from the vertical y-axis) divided by volume (from the horizontal x-axis). You may remember this as "rise over run" from math class. The slope between the two points shown is as follows:

slope = 
$$\frac{\text{rise}}{\text{run}} = \frac{29.7 \text{ g} - 10.8 \text{ g}}{11 \text{ cm}^3 - 4 \text{ cm}^3} = \frac{18.9 \text{ g}}{7 \text{ cm}^3} = 2.70 \text{ g/cm}^3$$

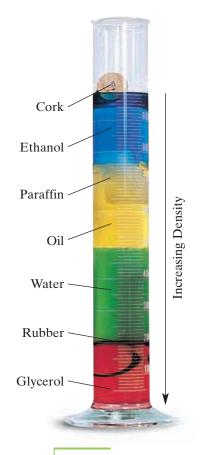
As you can see, the value of the slope is the density of aluminum.



#### Mass Vs. Volume for Samples of Aluminum

Table 4         Densities of Various Substance
--

Substance	Density (g/cm <sup>3</sup> ) at 25°C
Hydrogen gas, H <sub>2</sub> *	0.000 082 4
Carbon dioxide gas, CO <sub>2</sub> *	0.001 80
Ethanol (ethyl alcohol), C <sub>2</sub> H <sub>5</sub> OH	0.789
Water, H <sub>2</sub> O	0.997
Sucrose (table sugar), C <sub>12</sub> H <sub>22</sub> O <sub>11</sub>	1.587
Sodium chloride, NaCl	2.164
Aluminum, Al	2.699
Iron, Fe	7.86
Copper, Cu	8.94
Silver, Ag	10.5
Gold, Au	19.3
Osmium, Os	22.6



\*at 1 atm

#### **Density Can Be Used to Identify Substances**

Because the density of a substance is the same for all samples, you can use this property to help identify substances. For example, suppose you find a chain that appears to be silver on the ground. To find out if it is pure silver, you can take the chain into the lab and use a balance to measure its mass. One way to find the volume is to use the technique of water displacement. Partially fill a graduated cylinder with water, and note the volume. Place the chain in the water, and watch the water level rise. Note the new volume. The difference in water levels is the volume of the chain. If the mass is 199.0 g, and the volume is 20.5 cm<sup>3</sup>, you can calculate the chain's density as follows:

$$D = \frac{m}{V} = \frac{199.0 \text{ g}}{20.5 \text{ cm}^3} = 9.71 \text{ g/cm}^3$$

Comparing this density with the density of silver in Table 4, you can see that your find is not pure silver.

 
 Table 4 lists the densities of a variety of substances. Osmium, a bluish
 white metal, is the densest substance known. A piece of osmium the size of a football would be too heavy to lift. Whether a solid will float or sink in a liquid depends on the relative densities of the solid and the liquid. Figure 11 shows several things arranged according to densities, with the most dense on the bottom.

#### Figure 11

Substances float in layers, and the order of the layers is determined by their densities. Dyes have been added to make the liquid layers more visible.

#### chemical property

a property of matter that describes a substance's ability to participate in chemical reactions



#### **Chemical Properties**

You cannot fully describe matter by physical properties alone. You must also describe what happens when matter has the chance to react with other kinds of matter, or the *chemical properties* of matter.

Whereas physical properties can be determined without changing the identity of the substance, **chemical properties** can only be identified by trying to cause a chemical change. Afterward, the substance may have been changed into a new substance.

For example, many substances share the chemical property of reactivity with oxygen. If you have seen a rusty nail or a rusty car, you have seen the result of iron's property of reactivity with oxygen. But gold has a very different chemical property. It does not react with oxygen. This property prevents gold from tarnishing and keeps gold jewelry shiny. If something doesn't react with oxygen, that lack of reaction is also a chemical property.

Not all chemical reactions result from contact between two or more substances. For example, many silver compounds are sensitive to light and undergo a chemical reaction when exposed to light. Photographers rely on silver compounds on film to create photographs. Some sunglasses have silver compounds in their lenses. As a result of this property of the silver compounds, the lenses darken in response to light. Another reaction that involves a single reactant is the reaction you saw earlier in this chapter. The formation of mercury and oxygen when mercury(II) oxide is heated, happens when a single reactant breaks down. Recall that the reaction in this case is described by the following equation:

mercury(II) oxide  $\rightarrow$  mercury + oxygen

Despite similarities between the names of the products and the reactant, the two products have completely different properties from the starting material, as shown in **Figure 12**.



# **Thickness of Aluminum Foil**

#### PROCEDURE

- 1. Using scissors and a metric ruler, cut a rectangle of aluminum foil. Determine the area of the rectangle.
- **2.** Use a **balance** to determine the mass of the foil.
- **3.** Repeat steps **1** and **2** with each brand of aluminum

foil available.

#### ANALYSIS

 Use the density of aluminum (2.699 g/cm<sup>3</sup>) to calculate the volume and the thickness of each piece of foil. Report the thickness in centimeters (cm), meters (m), and

#### SAFETY PRECAUTIONS



micrometers ( $\mu$ m) for each brand of foil. (Hint: 1  $\mu$ m =  $10^{-6}$ m)

- **2.** Which brand is the thickest?
- **3.** Which unit is the most appropriate unit to use for expressing the thickness of the foil? Explain your reasoning.

#### Figure 12

The physical and chemical properties of the components of this reaction system are shown. Decomposition of mercury(II) oxide is a chemical change.

#### **MERCURY(II) OXIDE**

**Physical properties:** Bright red or orange-red, odorless crystalline solid; almost insoluble in water

**Chemical properties:** Decomposes when exposed to light or at 500°C to form mercury and oxygen gas



#### OXYGEN

**Physical properties:** Colorless, odorless gas; soluble in water

**Chemical properties:** Supports combustion

#### MERCURY

**Physical properties:** Silver-white, liquid metal; in the solid state, mercury is ductile and malleable and can be cut with a knife

**Chemical properties:** Combines readily with sulfur at normal temperatures; reacts with nitric acid and hot sulfuric acid; oxidizes to form mercury(II) oxide upon heating in air



#### **UNDERSTANDING KEY IDEAS**

- **1.** Name two physical properties that characterize matter.
- 2. How does mass differ from weight?
- **3.** What derived unit is usually used to express the density of liquids?
- **4.** What SI unit would best be used to express the height of your classroom ceiling?
- **5.** Distinguish between a physical property and a chemical property, and give an example of each.
- **6.** Why is density considered a physical property rather than a chemical property of matter?
- **7.** One inch equals 2.54 centimeters. What conversion factor is useful for converting from centimeters to inches?

#### **PRACTICE PROBLEMS**

- **8.** What is the mass, in kilograms, of a 22 000 g bag of fertilizer?
- 9. Convert each of the following measurements

to the units indicated. (Hint: Use two conversion factors if needed.)

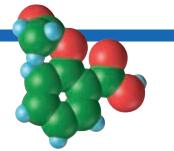
- **a.** 17.3 s to milliseconds
- **b.** 2.56 mm to kilometers
- **c.** 567 cg to grams
- **d.** 5.13 m to kilometers
- **10.** Convert  $17.3 \text{ cm}^3$  to liters.
- **11.** Five beans have a mass of 2.1 g. How many beans are in 0.454 kg of beans?

#### **CRITICAL THINKING**

- **12.** A block of lead, with dimensions 2.0 dm  $\times$  8.0 cm  $\times$  35 mm, has a mass of 6.356 kg. Calculate the density of lead in g/cm<sup>3</sup>.
- **13.** Demonstrate that kg/L and  $g/cm^3$  are equivalent units of density.
- 14. In the manufacture of steel, pure oxygen is blown through molten iron to remove some of the carbon impurity. If the combustion of carbon is efficient, carbon dioxide (density = 1.80 g/L) is produced. Incomplete combustion produces the poisonous gas carbon monoxide (density = 1.15 g/L) and should be avoided. If you measure a gas density of 1.77 g/L, what do you conclude?



# **CONSUMER FOCUS**



## Aspirin

For centuries, plant extracts have been used for treating ailments. The bark of the willow tree was found to relieve pain and reduce fever. Writing in 1760, Edward Stone, an English naturalist and clergyman, reported excellent results when he used "twenty grains of powdered bark dissolved in water and administered every four hours" to treat people suffering from an acute, shiver-provoking illness.

#### **The History of Aspirin**

Following up on Stone's research, German chemists isolated a tiny amount of the active ingredient of the willow-bark extract, which they called *salicin*, from *Salix*, the botanical name for the willow genus. Researchers in France further purified salicin and converted it to salicylic acid, which proved to be a potent painreliever. This product was later marketed as the salt sodium salicylate. Though an effective painkiller, sodium salicylate has the unfortunate side effect of causing nausea and, sometimes, stomach ulcers.

Then back in Germany in the late 1800s, the father of Felix Hoffmann, a skillful organic chemist, developed painful arthritis. Putting aside his research on dyes, the younger Hoffmann looked for a way to



prevent the nauseating effects of salicylic acid. He found that a similar compound, acetylsalicylic acid, was effective in treating pain and fever, while having fewer side effects. Under the name *aspirin*, it has been a mainstay in painkillers for over a century.

## The FDA and Product Warning Labels

The Federal Drug Administration requires that all over-the-counter drugs carry a warning label. In fact, when you purchase any product, it is your responsibility as a consumer to check the warning label about the hazards of any chemical it may contain. The label on aspirin bottles warns against giving aspirin to children and teenagers who have chickenpox or severe flu. Some reports suggest that aspirin may play a part in Reye's syndrome, a condition in which the brain swells and the liver malfunctions.

Though side effects and allergic responses are rare, the label warns that aspirin may cause nausea and vomiting and should be avoided late in pregnancy. Because aspirin can interfere with blood clotting, it should not be used by hemophiliacs or following surgery of the mouth.

#### Questions

- 1. For an adult, the recommended dosage of 325 mg aspirin tablets is "one or two tablets every four hours, up to 12 tablets per day." In grams, what is the maximum dosage of aspirin an adult should take in one day? Why should you not take 12 tablets at once?
- 2. Research several over-thecounter painkillers, and write a report of your findings. For each product, compare the active ingredient and the price for a day's treatment.
- **3.** Research Reye's syndrome, and write a report of your findings. Include the causes, symptoms, and risk factors.



#### S E C T I O N



# How Is Matter Classified?

Distinguish between elements and compounds.

**Distinguish** between pure substances and mixtures.

**Classify** mixtures as homogeneous or heterogeneous.

**Explain** the difference between mixtures and compounds.

**OBJECTIVES** 

#### **Key Terms**

- atom
- pure substance
- element
- molecule
- compound
- mixture
- homogeneous
- heterogeneous

#### **Classifying Matter**

Everything around you—water, air, plants, and your friends—is made of matter. Despite the many examples of matter, all matter is composed of about 110 different kinds of **atoms.** Even the biggest atoms are so small that it would take more than 3 million of them side by side to span just one millimeter. These atoms can be physically mixed or chemically joined together to make up all kinds of matter.

#### **Benefits of Classification**

olt, Rinehart and Winston. All rights res

Because matter exists in so many different forms, having a way to classify matter is important for studying it. In a store, such as the nursery in **Figure 13**, classification helps you to find what you want. In chemistry, it helps you to predict what characteristics a sample will have based on what you know about others like it.

# Row about others like it.

#### atom

the smallest unit of an element that maintains the properties of that element

Figure 13

Finding the plant you want without the classification scheme adopted by this nursery would be difficult.



#### **Pure Substances**

Each of the substances shown in **Figure 14** is a **pure substance**. Every pure substance has characteristic properties that can be used to identify it. Characteristic properties can be physical or chemical properties. For example, copper always melts at 1083°C, which is a physical property that is characteristic of copper. There are two types of pure substances: elements and compounds.

#### **Elements Are Pure Substances**

**Elements** are pure substances that contain only one kind of atom. Copper and bromine are elements. Each element has its own unique set of physical and chemical properties and is represented by a distinct chemical symbol. Table 5 shows several elements and their symbols and gives examples of how an element got its symbol.

#### Element Names, Symbols, and the Symbols' Origins Table 5

Element name	Chemical symbol	Origin of symbol
Hydrogen	Н	first letter of element name
Helium	He	first two letters of element name
Magnesium	Mg	first and third letters of element name
Tin	Sn	from stannum, the Latin word for "tin"
Gold	Au	from aurum, the Latin word meaning "gold"
Tungsten	W	from Wolfram, the German word for "tungsten"
Ununpentium	Uup	first letters of root words that describe the digits of the atomic number; used for elements that have not yet been synthesized or whose official names have not yet been chosen

Refer to Appendix A for an alphabetical listing of element names and symbols.


of particle.

pure substance

a sample of matter, either a single element or a single compound, that has definite chemical and physical properties

#### element

a substance that cannot be separated or broken down into simpler substances by chemical means: all atoms of an element have the same atomic number



#### **Elements as Single Atoms or as Molecules**

Some elements exist as single atoms. For example, the helium gas in a balloon consists of individual atoms, as shown by the model in **Figure 15a**. Because it exists as individual atoms, helium gas is known as a *monatomic* gas.

Other elements exist as molecules consisting of as few as two or as many as millions of atoms. A **molecule** usually consists of two or more atoms combined in a definite ratio. If an element consists of molecules, those molecules contain just one type of atom. For example, the element nitrogen, found in air, is an example of a molecular element because it exists as two nitrogen atoms joined together, as shown by the model in **Figure 15b.** Oxygen, another gas found in the air, exists as two oxygen atoms joined together. Nitrogen and oxygen are *diatomic* elements. Other diatomic elements are  $H_2$ ,  $F_2$ ,  $Cl_2$ ,  $Br_2$ , and  $I_2$ .

#### Some Elements Have More than One Form

Both oxygen gas and ozone gas are made up of oxygen atoms, and are forms of the element oxygen. However, the models in **Figure 16** show that a molecule of oxygen gas,  $O_2$ , is made up of two oxygen atoms, and a molecule of ozone,  $O_3$ , is made up of three oxygen atoms.

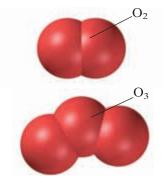
A few elements, including oxygen, phosphorus, sulfur, and carbon, are unusual because they exist as allotropes. An *allotrope* is one of a number of different molecular forms of an element. The properties of allotropes can vary widely. For example, ozone is a toxic, pale blue gas that has a sharp odor. You often smell ozone after a thunderstorm. But oxygen is a colorless, odorless gas essential to most forms of life.

#### molecule

the smallest unit of a substance that keeps all of the physical and chemical properties of that substance; it can consist of one atom or two or more atoms bonded together

#### Figure 16

Two forms of the element oxygen are oxygen gas and ozone gas.



#### compound

a substance made up of atoms of two or more different elements joined by chemical bonds

#### **Compounds Are Pure Substances**

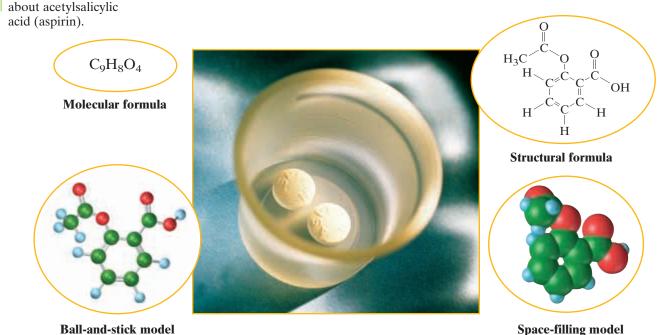
Pure substances that are not elements are **compounds**. Compounds are composed of more than one kind of atom. For example, the compound carbon dioxide is composed of molecules that consist of one atom of carbon and two atoms of oxygen.

There may be easier ways of preparing them, but compounds can be made from their elements. On the other hand, compounds can be broken down into their elements, though often with great difficulty. The reaction of mercury(II) oxide described earlier in this chapter is an example of the breaking down of a compound into its elements.

#### **Compounds Are Represented by Formulas**

Because every molecule of a compound is made up of the same kinds of atoms arranged the same way, a compound has characteristic properties and composition. For example, every molecule of hydrogen peroxide contains two atoms each of hydrogen and oxygen. To emphasize this ratio, the compound can be represented by an abbreviation or *formula*:  $H_2O_2$ . Subscripts are placed to the lower right of the element's symbol to show the number of atoms of the element in a molecule. If there is just one atom, no subscript is used. For example, the formula for water is  $H_2O_1$ , not  $H_2O_1$ .

Molecular formulas give information only about what makes up a compound. The molecular formula for aspirin is  $C_9H_8O_4$ . Additional information can be shown by using different models, such as the ones for aspirin shown in Figure 17. A structural formula shows how the atoms are connected, but the two-dimensional model does not show the molecule's true shape. The distances between atoms and the angles between them are more realistic in a three-dimensional ball-and-stick model. However, a space-filling model attempts to represent the actual sizes of the atoms and not just their relative positions. A hand-held model can provide even more information than models shown on the flat surface of the page.



**Ball-and-stick model** 

Figure 17

These models convey

different information

#### **Compounds Are Further Classified**

Such a wide variety of compounds exists that scientists classify the compounds to help make sense of them. In later chapters, you will learn that compounds can be classified by their properties, by the type of bond that holds them together, and by whether they are made of certain elements.

#### **Mixtures**

A sample of matter that contains two or more pure substances is a **mixture**. Most kinds of food are mixtures, sugar and salt being rare exceptions. Air is a mixture, mostly of nitrogen and oxygen. Water is *not* a mixture of hydrogen and oxygen for two reasons. First, the H and O atoms are chemically bonded together in H<sub>2</sub>O molecules, not just physically mixed. Second, the ratio of hydrogen atoms to oxygen atoms is always exactly two to one. In a mixture, such as air, the proportions of the ingredients can vary.

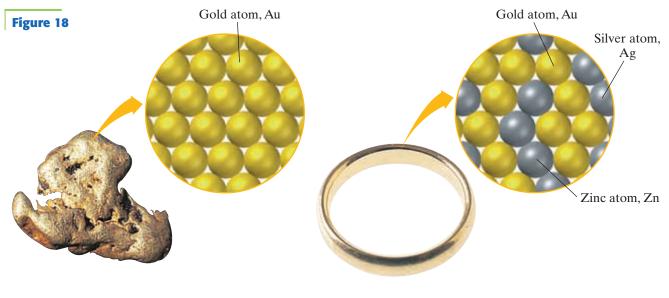
#### **Mixtures Can Vary in Composition and Properties**

A glass of sweetened tea is a mixture. If you have ever had a glass of tea that was too sweet or not sweet enough, you have experienced two important characteristics of mixtures. A mixture does not always have the same balance of ingredients. The proportion of the materials in a mixture can change. Because of this, the properties of the mixture may vary.

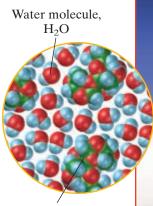
For example, pure gold, shown in **Figure 18a**, is often mixed with other metals, usually silver, copper, or nickel, in various proportions to change its density, color, and strength. This solid mixture, or *alloy*, is stronger than pure gold. A lot of jewelry is 18-karat gold, meaning that it contains 18 grams of gold per 24 grams of alloy, or 75% gold by mass. A less expensive, and stronger, alloy is 14-karat gold, shown in **Figure 18b**.

#### mixture

a combination of two or more substances that are not chemically combined



**a** The gold nugget is a pure substance—gold. Pure gold, also called 24-karat gold, is usually considered too soft for jewelry. **b** This ring is 14-karat gold, which is 14/24, or 58.3%, gold. This homogeneous mixture is stronger than pure gold and is often used for jewelry.



Sugar molecule, C<sub>12</sub>H<sub>22</sub>O<sub>11</sub>

#### Figure 19

The mixture of sugar and water on the left is a homogeneous mixture, in which there is a uniform distribution of the two components. Sand and water, on the right, do not mix uniformly, so they form a heterogeneous mixture.

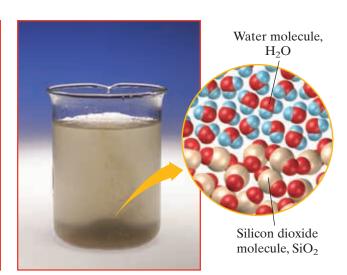
#### homogeneous

describes something that has a uniform structure or composition throughout

#### heterogeneous

composed of dissimilar components





#### **Homogeneous Mixtures**

Sweetened tea and 14-karat gold are examples of **homogeneous** mixtures. In a homogeneous mixture, the pure substances are distributed uniformly throughout the mixture. Gasoline, syrup, and air are homogeneous mixtures. Their different components cannot be seen—not even using a microscope.

Because of how evenly the ingredients are spread throughout a homogeneous mixture, any two samples taken from the mixture will have the same proprtions of ingredients. As a result, the properties of a homogeneous mixture are the same throughout. Look at the homogeneous mixture in **Figure 19a.** You cannot see the different materials that make up the mixture because the sugar is mixed evenly throughout the water.

#### **Heterogeneous Mixtures**

In **Figure 19b** you can clearly see the water and the sand, so the mixture is not homogeneous. It is a **heterogenous** mixture because it contains substances that are not evenly mixed. Different regions of a heterogeneous mixture have different properties. Additional examples of the two types of mixtures are shown in **Table 6**.

Table 6   Examples of Mixtures		
Homogeneous	Iced tea—uniform distribution of components; components cannot be filtered out and will not settle out upon standing Stainless steel—uniform distribution of components	
	Maple syrup—uniform distribution of components; components cannot be filtered out and will not settle out upon standing	
Heterogeneous	Orange juice or tomato juice—uneven distribution of components; settles out upon standing	
Chocolate chip pecan cookie—uneven distribution of components		
	Granite—uneven distribution of components	
	Salad—uneven distribution of components; can be easily separated by physical means	

#### **Distinguishing Mixtures from Compounds**

A compound is composed of two or more elements chemically joined together. A mixture is composed of two or more substances physically mixed together but not chemically joined. As a result, there are two major differences between mixtures and compounds.

First, the properties of a mixture reflect the properties of the substances it contains, but the properties of a compound often are very different from the properties of the elements that make it up. The oxygen gas that is a component of the mixture air can still support a candle flame. However, the properties of the compound water, including its physical state, do not reflect the properties of hydrogen and oxygen.

Second, a mixture's components can be present in varying proportions, but a compound has a definite composition in terms of the masses of its elements. The composition of milk, for example, will differ from one cow to the next and from day to day. However, the compound sucrose is always exactly 42.107% carbon, 6.478% hydrogen, and 51.415% oxygen no matter what its source is.

#### **Separating Mixtures**

One task a chemist often handles is the separation of the components of a mixture based on one or more physical properties. This task is similar to sorting recyclable materials. You can separate glass bottles based on their color and metal cans based on their attraction to a magnet. Techniques used by chemists include filtration, which relies on particle size, and distillation and evaporation, which rely on differences in boiling point.



#### **Separating a Mixture**

#### PROCEDURE

- Place the mixture of iron, sulfur, and salt on a watchglass. Remove the iron from the mixture with the aid of a magnet. Transfer the iron to a 50 mL beaker.
- 2. Transfer the sulfur-salt mixture that remains to a second 50 mL beaker. Add 25 mL of water, and stir with a glass stirring rod to dissolve the salt.
- **3.** Place **filter paper** in a **funnel.** Place the end of the funnel into a third 50 mL **beaker.** Filter the mixture and collect the filtrate—the liquid that passes through the filter.
- **4.** Wash the residue in the filter with 15 mL of water, and collect the rinse water with the filtrate.
- **5.** Set up a **ring stand** and a **Bunsen burner.** Evaporate the water from the filtrate.



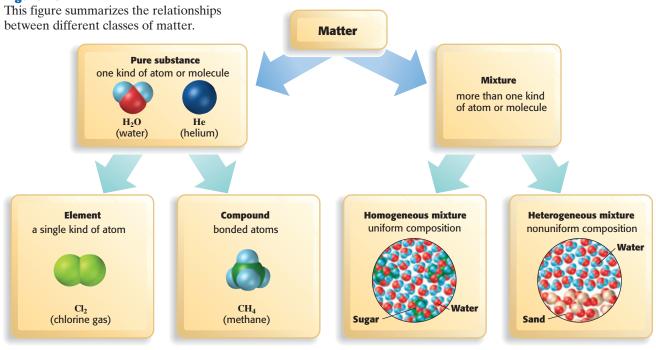


Stop heating just before the liquid completely disappears.

#### ANALYSIS

- 1. What properties did you observe in each of the components of the mixture?
- **2.** How did these properties help you to separate the components of the mixture?
- **3.** Did any of the components share similar properties?

#### Figure 20



# **Section Review**

#### **UNDERSTANDING KEY IDEAS**

- **1.** What are the two types of pure substances?
- **2.** Define the term *compound*.
- **3.** How does an element differ from a compound?
- 4. How are atoms and molecules related?
- **5.** What is the smallest number of elements needed to make a compound?
- **6.** What are two differences between compounds and mixtures?
- **7.** Identify each of the following as an element, a compound, a homogeneous mixture, or a heterogeneous mixture.
  - **a.**  $CH_4$  **d.** salt water
  - **b.** S<sub>8</sub> **e.** CH<sub>2</sub>O
  - **c.** distilled water **f.** concrete
- **8.** How is a homogeneous mixture different from a heterogeneous mixture?

#### **CRITICAL THINKING**

- **9.** Why is a *monatomic compound* nonsense?
- **10.** Compare the composition of sucrose purified from sugar cane with the composition of sucrose purified from sugar beets. Explain your answer.
- 11. After a mixture of iron and sulfur are heated and then cooled, a magnet no longer attracts the iron. How would you classify the resulting material? Explain your answer.
- 12. How could you decide whether a ring was 24-karat gold or 14-karat gold without damaging the ring?
- 13. Imagine dissolving a spoonful of sugar in a glass of water. Is the sugar-water combination classified as a compound or a mixture? Explain your answer.
- 14. Four different containers are labeled C + O<sub>2</sub>, CO, CO<sub>2</sub>, and Co. Based on the labels, classify each as an element, a compound, a homogeneous mixture, or a heterogeneous mixture. Explain your reasoning.

ALUMINUM

Where Is Al? Earth's Crust: 8% by mass

Sea Water: less than 0.1%



## Aluminum 26.981 538 [Ne]3s<sup>2</sup>3p<sup>1</sup>

#### **Aluminum's Humble Beginnings**

In 1881, Charles Martin Hall was a 22-year-old student at Oberlin College, in Ohio. One day, Hall's chemistry professor mentioned in a lecture that anyone who could discover an inexpensive method for making aluminum metal would become rich. Working in a wooden shed and using a cast-iron frying pan, a blacksmith's forge, and homemade batteries, Hall discovered a practical technique for producing aluminum. Hall's process is the basis for the industrial production of aluminum today.

#### **Industrial Uses**

- Aluminum is the most abundant metal in Earth's crust. However, it is found in nature only in compounds and never as the pure metal.
- The most important source of aluminum is the mineral bauxite. Bauxite consists mostly of hydrated aluminum oxide.
- Recycling aluminum by melting and reusing it is considerably cheaper than producing new aluminum.
- Aluminum is light, weather-resistant, and easily worked. These properties make aluminum ideal for use in aircraft, cars, cans, window frames, screens, gutters, wire, food packaging, hardware, and tools.

**Real-World Connection** Recycling just one aluminum can saves enough electricity to run a TV for about four hours.



Aluminum's resistance to corrosion makes it suitable for use outdoors in this statue.

electricity to run a TV for about four hours.

**1827:** F. Wöhler describes some

of the properties of aluminum.

**1886:** Charles Martin Hall, of the United States, and Paul-Louis Héroult, of France, independently discover the process for extracting aluminum from aluminum oxide.

1900

#### 1800

**A Brief History** 

**1824:** F. Wöhler, of Germany, isolates aluminum from aluminum chloride.

**1854:** Henri Saint-Claire Deville, of France, and R. Bunsen, of Germany, independently accomplish the electrolysis of aluminum from sodium aluminum chloride.

#### Questions

- **1.** Research and identify at least five items that you encounter on a regular basis that are made with aluminum.
- **2.** Research the changes that have occurred in the design and construction of aluminum soft-drink cans and the reasons for the changes. Record a list of items that help illustrate why aluminum is a good choice for this product.



# CHAPTER HIGHLIGHTS

#### KEY IDEAS

#### **SECTION ONE** What Is Chemistry?

- Chemistry is the study of chemicals, their properties, and the reactions in which they are involved.
- Three of the states of matter are solid, liquid, and gas.
- Matter undergoes both physical changes and chemical changes. Evidence can help to identify the type of change.

#### SECTION TWO Describing Matter

- Matter has both mass and volume; matter thus has density, which is the ratio of mass to volume.
- Mass and weight are not the same thing. Mass is a measure of the amount of matter in an object. Weight is a measure of the gravitational force exerted on an object.
- SI units are used in science to express quantities. Derived units are combinations of the basic SI units.
- Conversion factors are used to change a given quantity from one unit to another unit.
- Properties of matter may be either physical or chemical.

#### **SECTION THREE** How Is Matter Classified?

- All matter is made from atoms.
- All atoms of an element are alike.
- Elements may exist as single atoms or as molecules.
- A molecule usually consists of two or more atoms combined in a definite ratio.
- Matter can be classified as a pure substance or a mixture.
- Elements and compounds are pure substances. Mixtures may be homogeneous or heterogeneous.

#### **KEY SKILLS**

**Using Conversion Factors** Skills Toolkit 1 p. 13 Sample Problem A p. 14

#### **KEY TERMS**

chemical chemical reaction states of matter reactant product

matter volume mass weight quantity unit conversion factor physical property density chemical property

atom pure substance element molecule compound mixture homogeneous heterogeneous

# CHAPTER REVIEW

#### **USING KEY TERMS**

- 1. What is chemistry?
- **2.** What are the common physical states of matter, and how do they differ from one another?
- **3.** Explain the difference between a physical change and a chemical change.
- **4.** What units are used to express mass and weight?
- **5.** How does a quantity differ from a unit? Give examples of each in your answer.
- **6.** What is a conversion factor?
- **7.** Explain what derived units are. Give an example of one.
- **8.** Define *density*, and explain why it is considered a physical property rather than a chemical property of matter.
- **9.** Write a brief paragraph that shows that you understand the following terms and the relationships between them: *atom*, *molecule*, *compound*, and *element*.



**10.** What do the terms *homogeneous* and *heterogeneous* mean?

#### **UNDERSTANDING KEY IDEAS**

#### What Is Chemistry?

**11.** Your friend mentions that she eats only natural foods because she wants her food to be free of chemicals. What is wrong with this reasoning?

- **12.** Determine whether each of the following substances would be a gas, a liquid, or a solid if found in your classroom.
  - a. neon
  - **b.** mercury
  - **c.** sodium bicarbonate (baking soda)
  - **d.** carbon dioxide
  - e. rubbing alcohol
- **13.** Is toasting bread an example of a chemical change? Why or why not?
- **14.** Classify each of the following as a physical change or a chemical change, and describe the evidence that suggests a change is taking place.
  - a. cracking an egg
  - **b.** using bleach to remove a stain from a shirt
  - **c.** burning a candle
  - **d.** melting butter in the sun

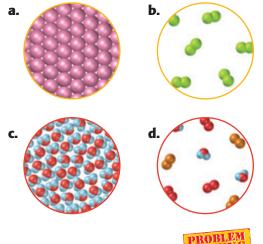
#### **Describing Matter**

- **15.** Name the five most common SI base units used in chemistry. What quantity is each unit used to express?
- 16. What derived unit is appropriate for expressing each of the following?a. rate of water flow
  - **b.** speed
  - **c.** volume of a room
- **17.** Compare the physical and chemical properties of salt and sugar. What properties do they share? Which properties could you use to distinguish between salt and sugar?
- **18.** What do you need to know to determine the density of a sample of matter?

19. Substances A and B are colorless, odorless liquids that are nonconductors and flammable. The density of substance A is 0.97 g/mL; the density of substance B is 0.89 g/mL. Are A and B the same substance? Explain your answer.

#### **How Is Matter Classified?**

- **20.** Is a compound a pure substance or a mixture? Explain your answer.
- **21.** Determine if each material represented below is an element, compound, or mixture, and whether the model illustrates a solid, liquid, or gas.



#### **PRACTICE PROBLEMS**

#### Sample Problem A Converting Units

- 22. Which quantity of each pair is larger?a. 2400 cm or 2 mb. 3 L or 3 mL
- **23.** Using **Appendix A**, convert the following measurements to the units specified.

<b>a.</b> 357 mL = ? L	<b>d.</b> 2.46 L = ? cm <sup>3</sup>
<b>b.</b> 25 kg = ? mg	<b>e.</b> 250 µg = ? g
<b>c.</b> 35 000 cm <sup>3</sup> = ? L	<b>f.</b> 250 $\mu$ g = ? kg

#### **MIXED REVIEW**

- **24.** Use particle models to explain why liquids and gases take the shape of their containers.
- **25.** You are given a sample of colorless liquid in a beaker. What type of information could you gather to determine if the liquid is water?

- **26.** Calculate the density of a piece of metal if its mass is 201.0 g and its volume is 18.9 cm<sup>3</sup>.
- 27. The density of CCl<sub>4</sub> (carbon tetrachloride) is 1.58 g/mL. What is the mass of 95.7 mL of CCl<sub>4</sub>?
- **28** What is the volume of 227 g of olive oil if its density is 0.92 g/mL?

#### **CRITICAL THINKING**

- **29.** A white, crystalline material that looks like table salt releases gas when heated under certain conditions. There is no change in the appearance of the solid, but the reactivity of the material changes.
  - **a.** Did a chemical or physical change occur? How do you know?
  - **b.** Was the original material an element or a compound? Explain your answer.
- **30.** A student leaves an uncapped watercolor marker on an open notebook. Later, the student discovers the leaking marker has produced a rainbow of colors on the top page.
  - **a.** Is this an example of a physical change or a chemical change? Explain your answer.
  - **b.** Should the ink be classified as an element, a compound, or a mixture? Explain your answer.

#### **ALTERNATIVE ASSESSMENT**

- **31.** Your teacher will provide you with a sample of a metallic element. Determine its density. Check references that list the density of metals to identify the sample that you analyzed.
- **32.** Make a poster showing the types of product warning labels that are found on products in your home.

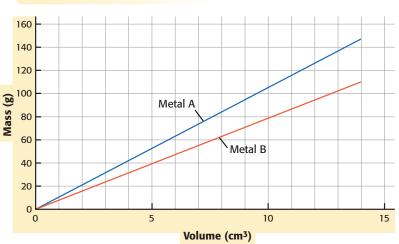
#### **CONCEPT MAPPING**



**33.** Use the following terms to create a concept map: *volume, density, matter, physical property,* and *mass.* 



*Study the graph below, and answer the questions that follow. For help in interpreting graphs, see Appendix B, "Study Skills for Chemistry."* 



Mass Versus Volume for Two Metals

- **34.** What does the straight line on the graph indicate about the relationship between volume and mass?
- **35.** What does the slope of each line indicate?

#### **36.** What is the density of metal A? of metal B?

37. Based on the density values in Table 4, what do you think is the identity of metal A? of metal B? Explain your reasoning.

# TECHNOLOGY AND LEARNING

#### **38. Graphing Calculator**

#### Graphing Tabular Data

The graphing calculator can run a program that graphs ordered pairs of data, such as temperature versus time. In this problem, you will answer questions based on a graph of temperature versus time that the calculator will create.

**Go to Appendix C.** If you are using a TI-83 Plus, you can download the program and data sets and run the application as directed. Press the APPS key on your calculator, and then choose the application CHEMAPPS. Press 1, then highlight ALL on the screen, press 1, then highlight LOAD, and press 2 to load the data into your calculator. Quit the application, and then run the program **GRAPH.** A set of data points representing degrees Celsius versus time in minutes will be graphed.

If you are using another calculator, your teacher will provide you with keystrokes and data sets to use.

- **a.** Approximately what would the temperature be at the 16-minute interval?
- **b.** Between which two intervals did the temperature increase the most: between 3 and 5 minutes, between 5 and 8 minutes, or between 8 and 10 minutes?
- **c.** If the graph extended to 20 minutes, what would you expect the temperature to be?

# STANDARDIZED TEST PREP



#### **UNDERSTANDING CONCEPTS**

*Directions (1–3):* For *each* question, write on a separate sheet of paper the letter of the correct answer.

- Which of the following is **best** classified as a homogeneous mixture?
  - A. blood
- **C.** pizza
- **B.** copper wire **D.** hot tea
- 2 Which of the following statements about compounds is true?
  - **F.** A compound contains only one element.
  - **G.** A compound can be classified as either heterogeneous or homogeneous.
  - **H.** A compound has a defined ratio by mass of the elements that it contains.
  - **I.** A compound varies in chemical composition depending on the sample size.

Which of the following is an element?

 A. BaCl<sub>2</sub>
 C. He

 B. CO
 D. NaOH

## *Directions (4–6):* For *each* question, write a short response.

4 Is photosynthesis, in which light energy is captured by plants to make sugar from carbon dioxide and water, a physical change or a chemical change? Explain your answer.

5 A student checks the volume, melting point, and shape of two unlabeled samples of matter and finds that the measurements are identical. He concludes that the samples have the same chemical composition. Is this a valid conclusion? What additional information might be collected to test this conclusion?

6 Describe the physical and chemical changes that occur when a pot of water is boiled over a campfire.

#### **READING SKILLS**

*Directions (7–8):* Read the passage below. Then answer the questions.

Willow bark has been a remedy for pain and fever for hundreds of years. In the late eighteenth century, scientists isolated the compound in willow bark that is responsible for its effects. They then converted it to a similar compound, salicylic acid, which is even more effective. In the late nineteenth century, a German chemist, Felix Hoffmann, did research to find a pain reliever that would help his father's arthritis, but not cause the nausea that is a side effect of salicylic acid. Because the technologies used to synthesize chemicals had improved, he had a number of more effective ways to work with chemical compounds than the earlier chemists. The compound that he made, acetylsalicylic acid, is known as aspirin. It is still one of the most common pain relievers more than 100 years later.

The main reason willow bark has been used as a painkiller and fever treatment is because

- **F.** chemists can use it to make painkilling compounds
- **G.** it contains elements that have painkilling effects
- **H.** it contains compounds that have painkilling effects
- I. no other painkillers were available

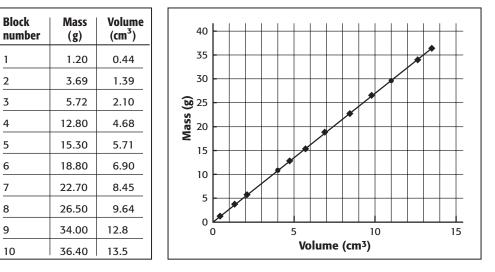
8 Why is aspirin normally used as a painkiller instead of salicylic acid?

- **A.** Aspirin tends to cause less nausea.
- **B.** Aspirin is cheaper to make.
- **C.** Only aspirin can be isolated from willow bark.
- **D.** Salicylic acid is less effective as a painkiller.

#### **INTERPRETING GRAPHICS**

## *Directions (9–12):* For *each* question below, record the correct answer on a separate sheet of paper.

The table and graph below show a relationship of direct proportionality between mass (grams) versus volume (cubic centimeters). Use it to answer questions 9 through 12.



#### Mass Vs. Volume for Samples of Aluminum

9 Based on information in the table and the graph, what is the relationship between mass and volume of a sample of aluminum?

- F. no relationship
- **G.** a linear relationship
- **H.** an inverse relationship
- **I.** an exponential relationship

10 From the data provided, what is the density of aluminum?

- **A.**  $0.37 \text{ g/cm}^3$
- **B.**  $1.0 \text{ g/cm}^3$
- **C.**  $2.0 \text{ g/cm}^3$
- **D.**  $2.7 \text{ g/cm}^3$

Someone gives you a metal cube that measures 2.0 centimeters on each side and has a mass of 27.5 grams. What can be deduced about the metal from this information and the table?

- **F.** It is not pure aluminum.
- **G.** It has more than one element.
- **H.** It does not contain any aluminum.
- **I.** It is a compound, not an element.

The density of nickel is 8.90 g/cm<sup>3</sup>. How could this information be applied, along with information from the graph, to determine which of two pieces of metal is aluminum, and which is nickel?

#### Test TIP

Slow, deep breathing may help you relax. If you suffer from test anxiety, focus on your breathing in order to calm down.







# MATTER AND ENERGY

he photo of the active volcano and the scientists who are investigating it is a dramatic display of matter and energy. Most people who view the photo would consider the volcano and the scientists to be completely different. The scientists seem to be unchanging, while the volcano is explosive and changing rapidly. However, the scientists and the volcano are similar in that they are made of matter and are affected by energy. This chapter will show you the relationship between matter and energy and some of the rules that govern them.

## **START-UPACTIVITY**

#### **Chemical Changes and Energy**

#### **PROCEDURE**

- 1. Place a small thermometer completely inside a jar, and close the lid. Wait 5 min, and record the temperature.
- **2.** While you are waiting to record the temperature, soak one-half of a **steel wool pad** in **vinegar** for 2 min.
- **3.** Squeeze the excess vinegar from the steel wool. Remove the thermometer from the jar, and wrap the steel wool around the bulb of the thermometer. Secure the steel wool to the thermometer with a **rubber band.**
- **4.** Place the thermometer and the steel wool inside the jar, and close the lid. Wait 5 min, and record the temperature.

#### **ANALYSIS**

- **1.** How did the temperature change?
- 2. What do you think caused the temperature to change?
- **3.** Do you think vinegar is a reactant or product? Why?

## **Pre-Reading Questions**

- 1) When ice melts, what happens to its chemical composition?
- 2) Name a source of energy for your body.
- 3 Name some temperature scales.
- What is a chemical property? What is a physical property?

# CONTENTS 🥑

#### **SECTION 1**

Energy

SAFETY PRECAUTIONS

#### **SECTION 2**

Studying Matter and Energy

#### **SECTION 3**

Measurements and Calculations in Chemistry



#### S E C T I O N

## Energy

#### **Key Terms**

- energy
- physical change
- chemical change
- evaporation
- endothermic
- exothermic
- law of conservation of energy
- heat
- kinetic energy
- temperature
- specific heat

#### energy

the capacity to do work

#### Figure 1

Energy is released in the explosive reaction that occurs between hydrogen and oxygen to form water.

#### **O**BJECTIVES

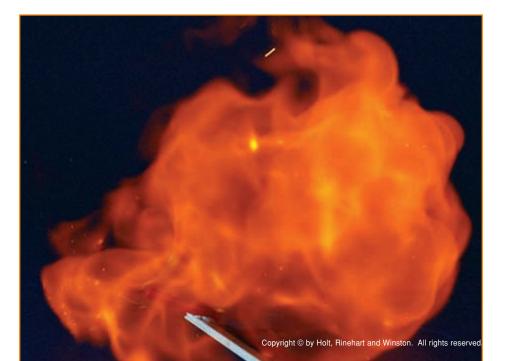
- **Explain** that physical and chemical changes in matter involve transfers of energy.
- Apply the law of conservation of energy to analyze changes in matter.
- **Distinguish** between heat and temperature.
- **Convert** between the Celsius and Kelvin temperature scales.

#### **Energy and Change**

If you ask 10 people what comes to mind when they hear the word *energy*, you will probably get 10 different responses. Some people think of energy in terms of exercising or playing sports. Others may picture energy in terms of a fuel or a certain food.

If you ask 10 scientists what comes to mind when they hear the word *energy*, you may also get 10 different responses. A geologist may think of energy in terms of a volcanic eruption. A biologist may visualize cells using oxygen and sugar in reactions to obtain the energy they need. A chemist may think of a reaction in a lab, such as the one shown in **Figure 1**.

The word *energy* represents a broad concept. One definition of **energy** is the capacity to do some kind of work, such as moving an object, forming a new compound, or generating light. No matter how energy is defined, it is always involved when there is a change in matter.



#### **Changes in Matter Can Be Physical or Chemical**

Ice melting and water boiling are examples of **physical changes.** A physical change affects only the physical properties of matter. For example, when ice melts and turns into liquid water, you still have the same substance represented by the formula H<sub>2</sub>O. When water boils and turns into a vapor, the vapor is still H<sub>2</sub>O. Notice that in these examples the chemical nature of the substance does not change; only the physical state of the substance changes to a solid, liquid, or gas.

In contrast, the reaction of hydrogen and oxygen to produce water is an example of a **chemical change**. A chemical change occurs whenever a new substance is made. In other words, a chemical reaction has taken place. You know water is different from hydrogen and oxygen because water has different properties. For example, the boiling points of hydrogen and oxygen at atmospheric pressure are -252.8°C and -182.962°C, respectively. The boiling point of water at atmospheric pressure is 100°C. Hydrogen and oxygen are also much more reactive than water.

#### Every Change in Matter Involves a Change in Energy

All physical and chemical changes involve a change in energy. Sometimes energy must be supplied for the change in matter to occur. For example, consider a block of ice, such as the one shown in Figure 2. As long as the ice remains cold enough, the particles in the solid ice stay in place.

However, if the ice gets warm, the particles will begin to move and vibrate more and more. For the ice to melt, energy must be supplied so that the particles can move past one another. If more energy is supplied and the boiling point of water is reached, the particles of the liquid will leave the liquid's surface through **evaporation** and form a gas. These physical changes require an input of energy. Many chemical changes also require an input of energy.

Sometimes energy is released when a change in matter occurs. For example, energy is released when a vapor turns into a liquid or when a liquid turns into a solid. Some chemical changes also release energy. The explosion that occurs when hydrogen and oxygen react to form water is a release of energy.

#### physical change

a change of matter from one form to another without a change in chemical properties

#### chemical change

a change that occurs when one or more substances change into entirely new substances with different properties

#### evaporation

the change of a substance from a liquid to a gas



Figure 2

Energy is involved when a

#### endothermic

describes a process in which heat is absorbed from the environment

#### exothermic

describes a process in which a system releases heat into the environment

### law of conservation of energy

the law that states that energy cannot be created or destroyed but can be changed from one form to another

#### **Endothermic and Exothermic Processes**

Any change in matter in which energy is absorbed is known as an **endothermic** process. The melting of ice and the boiling of water are two examples of physical changes that are endothermic processes.

Some chemical changes are also endothermic processes. **Figure 3** shows a chemical reaction that occurs when barium hydroxide and ammonium nitrate are mixed. Notice in **Figure 3** that these two solids form a liquid, slushlike product. Also, notice the ice crystals that form on the surface of the beaker. As barium hydroxide and ammonium nitrate react, energy is absorbed from the beaker's surroundings. As a result, the beaker feels colder because the reaction absorbs energy as heat from your hand. Water vapor in the air freezes on the surface of the beaker, providing evidence that the reaction is endothermic.

Any change in matter in which energy is released is an **exothermic** process. The freezing of water and the condensation of water vapor are two examples of physical changes that are exothermic processes.

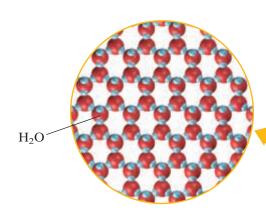
Recall that when hydrogen and oxygen gases are mixed to form water, an explosive reaction occurs. The vessel in which the reaction takes place becomes warmer after the reaction, giving evidence that energy has been released.

Endothermic processes, in which energy is absorbed, may make it seem as if energy is being destroyed. Similarly, exothermic processes, in which energy is released, may make it seem as if energy is being created. However, the **law of conservation of energy** states that during any physical or chemical change, the total quantity of energy remains constant. In other words, energy cannot be destroyed or created.

Accounting for all the different types of energy present before and after a physical or chemical change is a difficult process. But measurements of energy during both physical and chemical changes have shown that when energy seems to be destroyed or created, energy is actually being transferred. The difference between exothermic and endothermic processes is whether energy is absorbed or released by the substances involved.

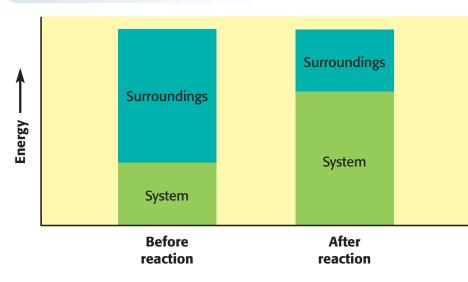
#### Figure 3

The reaction between barium hydroxide and ammonium nitrate absorbs energy and causes ice crystals to form on the beaker.





#### **Conservation of Energy in a Chemical Reaction**



#### Figure 4

Notice that the energy of the reactants and products increases, while the energy of the surroundings decreases. However, the total energy does not change.

#### **Energy Is Often Transferred**

**Figure 4** shows the energy changes that take place when barium hydroxide and ammonium nitrate react. To keep track of energy changes, chemists use the terms *system* and *surroundings*. A system consists of all the components that are being studied at any given time. In **Figure 4**, the system consists of the mixture inside the beaker. The surroundings include everything outside the system. In **Figure 4**, the surroundings consist of everything else including the air both inside and outside the beaker and the beaker itself. Keep in mind that the air is made of various gases.

Energy is often transferred back and forth between a system and its surroundings. An exothermic process involves a transfer of energy from a system to its surroundings. An endothermic process involves a transfer of energy from the surroundings to the system. However, in every case, the total energy of the systems and their surroundings remains the same, as shown in **Figure 4**.

#### **Energy Can Be Transferred in Different Forms**


Energy exists in different forms, including chemical, mechanical, light, heat, electrical, and sound. The transfer of energy between a system and its surroundings can involve any one of these forms of energy. Consider the process of *photosynthesis*. Light energy is transferred from the sun to green plants. Chlorophyll inside the plant's cells (the system) absorbs energy—the light energy from the sun (the surroundings). This light energy is converted to chemical energy when the plant synthesizes chemical nutrients that serve as the basis for sustaining all life on Earth.

Next, consider what happens when you activate a light stick. Chemicals inside the stick react to release energy in the form of light. This light energy is transferred from the system inside the light stick to the surroundings, generating the light that you see. A variety of animals depend on chemical reactions that generate light, including fish, worms, and fireflies.



#### heat

the energy transferred between objects that are at different temperatures; energy is always transferred from higher-temperature objects to lower-temperature objects until thermal equilibrium is reached



#### Figure 5

Billowing black smoke filled the sky over Texas City in the aftermath of the *Grandcamp* explosion, shown in this aerial photograph.

#### kinetic energy

the energy of an object that is due to the object's motion

#### Heat

**Heat** is the energy transferred between objects that are at different temperatures. This energy is always transferred from a warmer object to a cooler object. For example, consider what happens when ice cubes are placed in water. Energy is transferred from the liquid water to the solid ice. The transfer of energy as heat during this physical change will continue until all the ice cubes have melted. But on a warm day, we know that the ice cubes will not release energy that causes the water to boil, because energy cannot be transferred from the cooler objects to the warmer one. Energy is also transferred as heat during chemical changes. In fact, the most common transfers of energy in chemistry are those that involve heat.

#### **Energy Can Be Released As Heat**

The worst industrial disaster in U.S. history occurred in April 1947. A cargo ship named the *Grandcamp* had been loaded with fertilizer in Texas City, a Texas port city of 50 000 people. The fertilizer consisted of tons of a compound called *ammonium nitrate*. Soon after the last bags of fertilizer had been loaded, a small fire occurred, and smoke was noticed coming from the ship's cargo hold. About an hour later, the ship exploded.

The explosion was heard 240 km away. An anchor from the ship flew through the air and created a 3 m wide hole in the ground where it landed. Every building in the city was either destroyed or damaged. The catastrophe on the *Grandcamp* was caused by an exothermic chemical reaction that released a tremendous amount of energy as heat.

All of this energy that was released came from the energy that was stored within the ammonium nitrate. Energy can be stored within a chemical substance as chemical energy. When the ammonium nitrate ignited, an exothermic chemical reaction took place and released energy as heat. In addition, the ammonium nitrate explosion generated **kinetic energy**, as shown by the anchor that flew through the air.

#### **Energy Can Be Absorbed As Heat**

In an endothermic reaction, energy is absorbed by the chemicals that are reacting. If you have ever baked a cake or a loaf of bread, you have seen an example of such a reaction. Recipes for both products require either baking soda or baking powder. Both baking powder and baking soda contain a chemical that causes dough to rise when heated in an oven.

The chemical found in both baking powder and baking soda is sodium bicarbonate. Energy from the oven is absorbed by the sodium bicarbonate. The sodium bicarbonate breaks down into three different chemical substances, sodium carbonate, water vapor, and carbon dioxide gas, in the following endothermic reaction:

$$2NaHCO_3 \rightarrow Na_2CO_3 + H_2O + CO_2$$

The carbon dioxide gas causes the batter to rise while baking, as you can see in **Figure 6**.



**Figure 6** 

Baking a cake or bread is an example of an endothermic reaction, in which energy is absorbed as heat.

#### **Heat Is Different from Temperature**

You have learned that energy can be transferred as heat because of a temperature difference. So, the transfer of energy as heat can be measured by calculating changes in temperature. Temperature indicates how hot or cold something is. **Temperature** is actually a measurement of the average kinetic energy of the random motion of particles in a substance.

For example, imagine that you are heating water on a stove to make tea. The water molecules have kinetic energy as they move freely in the liquid. Energy transferred as heat from the stove causes these water molecules to move faster. The more rapidly the water molecules move, the greater their average kinetic energy. As the average kinetic energy of the water molecules increases, the temperature of the water increases. Think of heat as the energy that is transferred from the stove to the water because of a difference in the temperatures of the stove and the water. The temperature change of the water is a measure of the energy transferred as heat.

#### **Temperature Is Expressed Using Different Scales**

Thermometers are usually marked with the Fahrenheit or Celsius temperature scales. However, the Fahrenheit scale is not used in chemistry. Recall that the SI unit for temperature is the *Kelvin*, K. The zero point on the Celsius scale is designated as the freezing point of water. The zero point on the Kelvin scale is designated as *absolute zero*, the temperature at which the minimum average kinetic energies of all particles occur.

In chemistry, you will have to use both the Celsius and Kelvin scales. At times, you will have to convert temperature values between these two scales. Conversion between these two scales simply requires an adjustment to account for their different zero points.

 $t(^{\circ}C) = T(K) - 273.15 \text{ K}$   $T(K) = t(^{\circ}C) + 273.15 ^{\circ}C$ 

The symbols t and T represent temperatures in degrees Celsius and in kelvins, respectively. Also, notice that a temperature change is the same in kelvins and in Celsius degrees.

#### temperature

a measure of how hot (or cold) something is; specifically, a measure of the average kinetic energy of the particles in an object



#### Transfer of Heat May Not Affect the Temperature

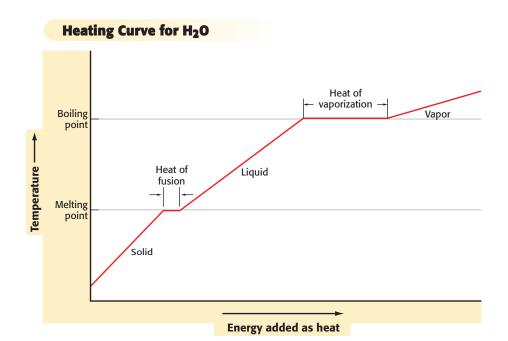
The transfer of energy as heat does not always result in a change of temperature. For example, consider what happens when energy is transferred to a solid such as ice. Imagine that you have a mixture of ice cubes and water in a sealed, insulated container. A thermometer is inserted into the container to measure temperature changes as energy is added to the icewater mixture.

As energy is transferred as heat to the ice-water mixture, the ice cubes will start to melt. However, the temperature of the mixture remains at 0°C. Even though energy is continuously being transferred as heat, the temperature of the ice-water mixture does not increase.

Once all the ice has melted, the temperature of the water will start to increase. When the temperature reaches 100°C, the water will begin to boil. As the water turns into a gas, the temperature remains at 100°C, even though energy is still being transferred to the system as heat. Once all the water has vaporized, the temperature will again start to rise.

Notice that the temperature remains constant during the physical changes that occur as ice melts and water vaporizes. What happens to the energy being transferred as heat if the energy does not cause an increase in temperature? The energy that is transferred as heat is actually being used to move molecules past one another or away from one another. This energy causes the molecules in the solid ice to move more freely so that they form a liquid. This energy also causes the water molecules to move farther apart so that they form a gas.

**Figure 7** shows the temperature changes that occur as energy is transferred as heat to change a solid into a liquid and then into a gas. Notice that the temperature increases only when the substance is in the solid, liquid, or gaseous states. The temperature does not increase when the solid is changing to a liquid or when the liquid is changing to a gas.



#### **Figure 7**

This graph illustrates how temperature is affected as energy is transferred to ice as heat. Notice that much more energy must be transferred as heat to vaporize water than to melt ice.

#### **Transfer of Heat Affects Substances Differently**

Have you ever wondered why a heavy iron pot gets hot fast but the water in the pot takes a long time to warm up? If you transfer the same quantity of heat to similar masses of different substances, they do not show the same increase in temperature. This relationship between energy transferred as heat to a substance and the substance's temperature change is called the **specific heat**.

The specific heat of a substance is the quantity of energy as heat that must be transferred to raise the temperature of 1 g of a substance 1 K. The SI unit for energy is the *joule* (J). Specific heat is expressed in joules per gram kelvin  $(J/g \cdot K)$ .

Metals tend to have low specific heats, which indicates that relatively little energy must be transferred as heat to raise their temperatures. In contrast, water has an extremely high specific heat. In fact, it is the highest of most common substances.

During a hot summer day, water can absorb a large quantity of energy from the hot air and the sun and can cool the air without a large increase in the water's temperature. During the night, the water continues to absorb energy from the air. This energy that is removed from the air causes the temperature of the air to drop quickly, while the water's temperature changes very little. This behavior is explained by the fact that air has a low specific heat and water has a high specific heat.

#### specific heat

the quantity of heat required to raise a unit mass of homogeneous material 1 K or 1°C in a specified way given constant pressure and volume

# Section Review

#### **UNDERSTANDING KEY IDEAS**

- **1.** What is energy?
- **2.** State the law of conservation of energy.
- 3. How does heat differ from temperature?
- 4. What is a system?
- **5.** Explain how an endothermic process differs from an exothermic process.
- **6.** What two temperature scales are used in chemistry?

#### **PRACTICE PROBLEMS**

- **7.** Convert the following Celsius temperatures to Kelvin temperatures.
  - **a.** 100°C **c.** 0°C
  - **b.** 785°C **d.** –37°C

**8.** Convert the following Kelvin temperatures to Celsius temperatures.

<b>a.</b> 273 K	<b>c.</b> 0 K
<b>b.</b> 1200 K	<b>d.</b> 100 K

#### **CRITICAL THINKING**

- **9.** Is breaking an egg an example of a physical or chemical change? Explain your answer.
- **10.** Is cooking an egg an example of a physical or chemical change? Explain your answer.
- **11.** What happens in terms of the transfer of energy as heat when you hold a snowball in your hands?
- **12.** Why is it impossible to have a temperature value below 0 K?
- **13.** If energy is transferred to a substance as heat, will the temperature of the substance always increase? Explain why or why not.

#### S E C T I O N

# **Studying Matter and Energy**

#### **Key Terms**

- scientific method
- hypothesis
- theory
- law
- law of conservation of mass

#### scientific method

a series of steps followed to solve problems, including collecting data, formulating a hypothesis, testing the hypothesis, and stating conclusions

#### Figure 8

Each stage of the scientific method represents a number of different activities. Scientists choose the activities to use depending on the nature of their investigation.

#### **O**BJECTIVES

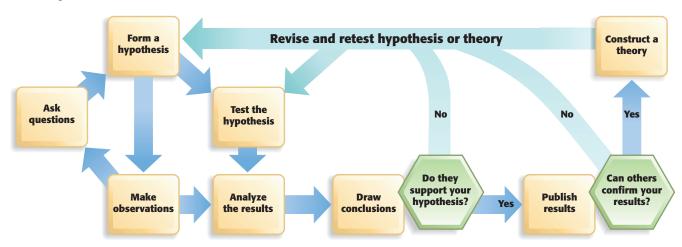
- **Describe** how chemists use the scientific method.
- **Explain** the purpose of controlling the conditions of an experiment.
- **Explain** the difference between a hypothesis, a theory, and a law.

#### **The Scientific Method**

Science is unlike other fields of study in that it includes specific procedures for conducting research. These procedures make up the **scientific method**, which is shown in **Figure 8**. The scientific method is not a series of exact steps, but rather a strategy for drawing sound conclusions.

A scientist chooses the procedures to use depending on the nature of the investigation. For example, a chemist who has an idea for developing a better method to recycle plastics may research scientific articles about plastics, collect information, propose a method to separate the materials, and then test the method. In contrast, another chemist investigating the pollution caused by a trash incinerator would select different procedures. These procedures might include collecting and analyzing samples, interviewing people, predicting the role the incinerator plays in producing the pollution, and conducting field studies to test that prediction.

No matter which approach they use, both chemists are employing the scientific method. Ultimately, the success of the scientific method depends on publishing the results so that others can repeat the procedures and verify the results.





#### **Using the Scientific Method**

#### PROCEDURE

- Have someone prepare five sealed paper bags, each containing an item commonly found in a home.
- **2.** Without opening the bags, try to determine the identity of each item.
- **3.** Test each of your conclusions whenever possible. For example, if you concluded that one of the items is a refrigerator magnet, test it to see if it attracts small metal objects, such as paper clips.

#### SAFETY PRECAUTIONS



#### ANALYSIS

- 1. How many processes that are part of the scientific method shown in **Figure 8** did you use?
- **2.** How many items did you correctly identify?

#### **Experiments Are Part of the Scientific Method**

The first scientists depended on rational thought and logic. They rarely felt it was necessary to test their ideas or conclusions, and they did not feel the need to experiment. Gradually, experiments became the crucial test for the acceptance of scientific knowledge. Today, experiments are an important part of the scientific method.

An experiment is the process by which scientific ideas are tested. For example, consider what happens when manganese dioxide is added to a solution of hydrogen peroxide. Tiny bubbles of gas soon rise to the surface of the solution, indicating that a chemical reaction has taken place. Now, consider what happens when a small piece of beef liver is added to a solution of hydrogen peroxide. Tiny gas bubbles are produced. So, you might conclude that the liver contains manganese dioxide. To support your conclusion, you would have to test for the presence of manganese dioxide in the piece of liver.

#### **Experiments May Not Turn Out As Expected**

Your tests would reveal that liver does not contain any manganese dioxide. In this case, the results of the experiment did not turn out as you might have expected. Scientists are often confronted by situations in which their results do not turn out as expected. Scientists do not view these results as a failure. Rather, they analyze these results and continue with the scientific method. Unexpected results often give scientists as much information as expected results do. So, unexpected results are as important as expected results.

In this case, the liver might contain a different chemical that acts like manganese dioxide when added to hydrogen peroxide. Additional experiments would reveal that the liver does in fact contain such a chemical. Experimental results can also lead to more experiments. Perhaps the chemical that acts like manganese dioxide can be found in other parts of the body.



#### Scientific Discoveries Can Come from Unexpected Observations

Not all discoveries and findings are the results of a carefully worked-out plan based on the scientific method. In fact, some important discoveries and developments have been made simply by accident. An example in chemistry is the discovery of a compound commonly known as Teflon<sup>®</sup>. You are probably familiar with Teflon as the nonstick coating used on pots and pans, but it has many more applications.

Teflon is used as thermal insulation in clothing, as a component in wall coverings, and as a protective coating on metals, glass, and plastics. Teflon's properties of very low chemical reactivity and very low friction make it valuable in the construction of artificial joints for human limbs. As you can see in **Figure 9**, Teflon is also used as a roofing material.

Teflon was not discovered as a result of a planned series of experiments designed to produce this chemical compound. Rather, it was discovered when a scientist made a simple but puzzling observation.

#### **Teflon Was Discovered by Chance**

In 1938, Dr. Roy Plunkett, a chemist employed by DuPont, was trying to produce a new coolant gas to use as a refrigerant. He was hoping to develop a less expensive coolant than the one that was being widely used at that time. His plan was to allow a gas called *tetrafluoroethene* (TFE) to react with hydrochloric acid. To begin his experiment, Plunkett placed a cylinder of liquefied TFE on a balance to record its mass.

He then opened the cylinder to let the TFE gas flow into a container filled with hydrochloric acid. But no TFE came out of the cylinder. Because the cylinder had the same mass as it did when it was filled with TFE, Plunkett knew that none of the TFE had leaked out. He removed the valve and shook the cylinder upside down. Only a few white flakes fell out.

Curious about what had happened, Plunkett decided to analyze the white flakes. He discovered that he had accidentally created the proper conditions for TFE molecules to join together to form a long chain. These long-chained molecules were very slippery. After 10 years of additional research, large-scale manufacturing of these long-chained molecules, known as Teflon or polytetrafluoroethene (PTFE), became practical.



#### Figure 9

#### Synthetic Dyes Were Also Discovered by Chance

If you have on an article of clothing that is colored, you are wearing something whose history can be traced to another unexpected chemistry discovery. This discovery was made in 1856 by an 18-year-old student named William Perkin, who was in his junior year at London's Royal College of Chemistry.

At that time, England was the world's leading producer of textiles, including those used for making clothing. The dyes used to color the textiles were natural products, extracted from both plants and animals. Only a few colors were available. In addition, the process to get dyes from raw materials was costly. As a result, only the wealthy could afford to wear brightly colored clothes for everyday use.

Mauve, a deep purple, was the color most people wanted for their clothing. In ancient times, only royalty could afford to own clothes dyed a mauve color. In Perkin's time, only the wealthy people could afford mauve.

#### **Making an Unexpected Discovery**

At first, Perkin had no interest in brightly colored clothes. Rather, his interest was in finding a way to make quinine, a drug used to treat malaria. At the time, quinine could only be made from the bark of a particular kind of tree. Great Britain needed huge quantities of the drug to treat its soldiers who got malaria in the tropical countries that were part of the British Empire. There was not enough of the drug to keep up with demand.

The only way to get enough quinine was to develop a synthetic version of the drug. During a vacation from college, Perkin was at home experimenting with ways of making synthetic quinine. One of his experiments resulted in a product that was a thick, sticky, black substance. He immediately realized that this attempt to synthesize quinine did not work. Curious about the substance, Perkin washed his reaction vessel with water. But the sticky product would not wash away. Perkin next decided to try cleaning the vessel with an alcohol. What he saw next was an unexpected discovery.

#### **Analyzing an Unexpected Discovery**

When Perkin poured an alcohol on the black product, it turned a mauve color. He found a way to extract the purple substance from the black product and determined that his newly discovered substance was perfect for dyeing clothes. He named his accidental discovery "aniline purple," but the fashionable people of Paris soon renamed it mauve.

Perkin became obsessed with his discovery. He left the Royal College of Chemistry and decided to open a factory that could make large amounts of the dye. Within two years, his factory had produced enough dye to ship to the largest maker of silk clothing in London. The color mauve quickly became the most popular color in the fashion industry throughout Europe. Perkin expanded his company and soon started producing other dyes, including magenta and a deep red. As a result of his unexpected discovery, Perkin became a very wealthy man and retired at the age of 36 to devote his time to chemical research. His unexpected discovery also marked the start of the synthetic dye industry.



#### **LEARNING TERMINOLOGY**

Important terms and their definitions are listed in the margins of this book. Knowing the definitions of these terms is crucial to understanding chemistry. Ask your teacher about any definition that does not make sense.

To determine your understanding of the terms in this chapter, explain their definitions to another classmate.




Figure 10

Through his accidental discovery of aniline purple, William Perkin found an inexpensive way to make the color mauve. His discovery brought on the beginning of the synthetic dye industry.



#### **Scientific Explanations**

Questions that scientists seek to answer and problems that they hope to solve often come after they observe something. These observations can be made of the natural world or in a laboratory. A scientist must always make careful observations, not knowing if some totally unexpected result might lead to an interesting finding or important discovery. Consider what would have happened if Plunkett had ignored the white flakes or if Perkin had overlooked the mauve substance.

Once observations have been made, they must be analyzed. Scientists start by looking at all the relevant information or data they have gathered. They look for patterns that might suggest an explanation for the observations. This proposed explanation is called a **hypothesis**. A hypothesis is a reasonable and testable explanation for observations.

#### **Chemists Use Experiments to Test a Hypothesis**

Once a scientist has developed a hypothesis, the next step is to test the validity of the hypothesis. This testing is often done by carrying out experiments, as shown in **Figure 11.** Even though the results of their experiments were totally unexpected, Plunkett and Perkin developed hypotheses to account for their observations. Both scientists hypothesized that their accidental discoveries might have some practical application. Their next step was to design experiments to test their hypotheses.

To understand what is involved in designing an experiment, consider this example. Imagine that you have observed that your family car has recently been getting better mileage. Perhaps you suggest to your family that their decision to use a new brand of gasoline is the factor responsible for the improved mileage. In effect, you have proposed a hypothesis to explain an observation.



#### hypothesis

a theory or explanation that is based on observations and that can be tested

Figure 11

Students conduct experiments to test the validity of their hypotheses.



#### Figure 12

Any number of variables may be responsible for the improved mileage that a driver notices. A controlled experiment can identify the variable responsible.

#### **Scientists Must Identify the Possible Variables**

To test the validity of your hypothesis, your next step is to plan your experiments. You must begin by identifying as many factors as possible that could account for your observations. A factor that could affect the results of an experiment is called a *variable*. A scientist changes variables one at a time to see which variable affects the outcome of an experiment.

Several variables might account for the improved mileage you noticed with your family car. The use of a new brand of gasoline is one variable. Driving more on highways, making fewer short trips, having the car's engine serviced, and avoiding quick accelerations are other variables that might have resulted in the improved mileage. To know if your hypothesis is right, the experiment must be designed so that each variable is tested separately. Ideally, the experiments will eliminate all but one variable so that the exact cause of the observed results can be identified.

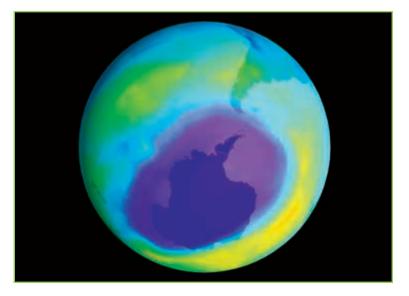
#### **Each Variable Must Be Tested Individually**

Scientists reduce the number of possible variables by keeping all the variables constant except one. When a variable is kept constant from one experiment to the next, the variable is called a *control* and the procedure is called a *controlled experiment*. Consider how a controlled experiment would be designed to identify the variable responsible for the improved mileage.

You would fill the car with the new brand of gasoline and keep an accurate record of how many miles you get per gallon. When the gas tank is almost empty, you would do the same after filling the car with the brand of gasoline your family had been using before. In both trials, you should drive the car under the same conditions. For example, the car should be driven the same number of miles on highways and local streets and at the same speeds in both trials. You then have designed the experiment so that only one variable—the brand of gasoline—is being tested.

#### Figure 13

In 1974, scientists proposed a theory to explain the observation of a hole in the ozone layer over Antarctica, which is shown in purple. This hole is about the size of North America.



#### Data from Experiments Can Lead to a Theory

As early as 1969, scientists observed that the ozone layer was breaking down. Ozone,  $O_3$ , is a gas that forms a thin layer high above Earth's surface. This layer shields all living things from most of the sun's damaging ultraviolet light. In 1970, Paul Crutzen, working at the Max Planck Institute for Chemistry, showed the connection between nitrogen oxides and the reduction of ozone in air. In 1974, F. Sherwood Rowland and Mario Molina, two chemists working at the University of California, Irvine, proposed the hypothesis that the release of chlorofluorocarbons (CFCs) into the atmosphere harms the ozone layer. CFCs were being used in refrigerators, air conditioners, aerosol spray containers, and many other consumer products.

Repeated testing has supported the hypothesis proposed by Rowland and Molina. Any hypothesis that withstands repeated testing may become part of a **theory.** In science, a theory is a well-tested explanation of observations. (This is different from common use of the term, which means "a guess.") Because theories are explanations, not facts, they can be disproved but can never be completely proven. In 1995, Crutzen, Rowland, and Molina were awarded the Nobel Prize in chemistry in recognition of their theory of the formation and decomposition of the ozone layer.

#### **Theories and Laws Have Different Purposes**

Some facts in science hold true consistently. Such facts are known as laws. A **law** is a statement or mathematical expression that reliably describes a behavior of the natural world. While a theory is an attempt to explain the cause of certain events in the natural world, a scientific law describes the events.

For example, the **law of conservation of mass** states that the products of a chemical reaction have the same mass as the reactants have. This law does not explain why matter in chemical reactions behaves this way; the law simply describes this behavior. In some cases, scientific laws may be reinterpreted as new information is obtained. Keep in mind that a hypothesis *predicts* an event, a theory *explains* it, and a law *describes* it.

#### theory


an explanation for some phenomenon that is based on observation, experimentation, and reasoning

#### law

a summary of many experimental results and observations; a law tells how things work

#### law of conservation of mass

the law that states that mass cannot be created or destroyed in ordinary chemical and physical changes



#### **Figure 14** Models can be used to show what happens during a reaction between a hydrogen molecule and an oxygen atom.

#### **Models Can Illustrate the Microscopic World of Chemistry**

Models play a major role in science. A *model* represents an object, a system, a process, or an idea. A model is also simpler than the actual thing that is modeled. In chemistry, models can be most useful in understanding what is happening at the microscopic level. In this book, you will see numerous illustrations showing models of chemical substances. These models, such as the ones shown in **Figure 14**, are intended to help you understand what happens during physical and chemical changes.

Keep in mind that models are simplified representations. For example, the models of chemical substances that you will examine in this book include various shapes, sizes, and colors. The actual particles of these chemical substances do not have the shapes, sizes, or brilliant colors that are shown in these models. However, these models do show the geometric arrangement of the units, their relative sizes, and how they interact.

One tool that is extremely useful in the construction of models is the computer. Computer-generated models enable scientists to design chemical substances and explore how they interact in virtual reality. A chemical model that looks promising for some practical application, such as treating a disease, might be the basis for the synthesis of the actual chemical.

# 8. Explain the statement "No theory is written in stone."

**9.** Can a hypothesis that has been rejected be of any value to scientists? Why or why not?

**CRITICAL THINKING** 

- **10.** How does the phrase "cause and effect" relate to the formation of a good hypothesis?
- **11.** How would a control group be set up to test the effectiveness of a new drug in treating a disease?
- **12.** Suppose you had to test how well two types of soap work. Describe your experiment by using the terms *control* and *variable*.
- **13.** Why is a model made to be simpler than the thing that it represents?

# 2 Section Review

#### **UNDERSTANDING KEY IDEAS**

- **1.** How does a hypothesis differ from a theory?
- **2.** What is the scientific method?
- **3.** Do experiments always turn out as expected? Why or why not?
- **4.** What is a scientific law, and how does it differ from a theory?
- **5.** Why does a scientist include a control in the design of an experiment?
- **6.** Why is there no single set of steps in the scientific method?
- **7.** Describe what is needed for a hypothesis to develop into a theory.

#### S E C T I O N



## Measurements and Calculations in Chemistry

#### **Key Terms**

- accuracy
- precision
- significant figure

#### **O**BJECTIVES

- Distinguish between accuracy and precision in measurements.
- **Determine** the number of significant figures in a measurement, and apply rules for significant figures in calculations.
- **Calculate** changes in energy using the equation for specific heat, and round the results to the correct number of significant figures.
- Write very large and very small numbers in scientific notation.

#### **Accuracy and Precision**

When you determine some property of matter, such as density, you are making calculations that are often not the exact values. No value that is obtained from an experiment is exact because all measurements are subject to limits and errors. Human errors, method errors, and the limits of the instrument are a few examples. To reduce the impact of error on their work, scientists always repeat their measurements and calculations a number of times. If their results are not consistent, they will try to identify and eliminate the source of error. What scientists want in their results are *accuracy* and *precision*.

#### **Measurements Must Involve the Right Equipment**

Selecting the right piece of equipment to make your measurements is the first step to cutting down on errors in experimental results. For example, the beaker, the buret, and the graduated cylinder shown in **Figure 15** can be used to measure the volume of liquids. If an experimental procedure calls for measuring 8.6 mL of a liquid, which piece of glassware would you use? Obtaining a volume of liquid that is as close to 8.6 mL as possible is best done with the buret. In fact, the buret in **Figure 15** is calibrated to the nearest 0.1 mL.

Even though the buret can measure small intervals, it should not be used for all volume measurements. For example, an experimental procedure may call for using 98 mL of a liquid. In this case, a 100 mL graduated cylinder would be a better choice. An even larger graduated cylinder should be used if the procedure calls for 725 mL of a liquid.

The right equipment must also be selected when making measurements of other values. For example, if the experimental procedure calls for 0.5 g of a substance, using a balance that only measures to the nearest 1 g would introduce significant error.



#### Figure 15

All these pieces of equipment measure volume of liquids, but each is calibrated for different capacities.



**Figure 16 a** Darts within the bull's-eye mean high accuracy and high precision.



**b** Darts clustered within a small area but far from the bull's-eye mean low accuracy and high precision.



**c** Darts scattered around the target and far from the bull's-eye mean low accuracy and low precision.

#### Accuracy Is How Close a Measurement Is to the True Value

When scientists make and report measurements, one factor they consider is accuracy. The **accuracy** of a measurement is how close the measurement is to the true or actual value. To understand what accuracy is, imagine that you throw four darts separately at a dartboard.

The bull's-eye of the dartboard represents the true value. The closer a dart comes to the bull's-eye, the more accurately it was thrown. **Figure 16a** shows one possible way the darts might land on the dartboard. Notice that all four darts have landed within the bull's-eye. This outcome represents high accuracy.

Accuracy should be considered whenever an experiment is done. Suppose the procedure for a chemical reaction calls for adding 36 mL of a solution. The experiment is done twice. The first time 35.8 mL is added, and the second time 37.2 mL is added. The first measurement was more accurate because 35.8 mL is closer to the true value of 36 mL.

#### **Precision Is How Closely Several Measurements Agree**

Another factor that scientists consider when making measurements is precision. **Precision** is the exactness of a measurement. It refers to how closely several measurements of the same quantity made in the same way agree with one another. Again, to understand how precision differs from accuracy, consider how darts might land on a dartboard.

**Figure 16b** shows another way the four darts might land on the dartboard. Notice that all four darts have hit the target far from the bull's-eye. Because these darts are far from what is considered the true value, this outcome represents low accuracy. However, notice in **Figure 16b** that all four darts have landed very close to one another. The closer the darts land to one another, the more precisely they were thrown. Therefore, **Figure 16b** represents low accuracy but high precision. In **Figure 16c**, the four darts have landed far from the bull's-eye and each in a different spot. This outcome represents low accuracy and low precision.

#### accuracy

a description of how close a measurement is to the true value of the quantity measured

#### precision

the exactness of a measurement

#### **Significant Figures**

When you make measurements or perform calculations, the way you report a value tells about how you got it. For example, if you report the mass of a sample as 10 g, the mass of the sample may be between 8 g and 12 g or may be between 9.999 g and 10.001 g. However, if you report the mass of a sample as 10.0 g, you are indicating that you used a measuring tool that is precise to the nearest 0.1 g. The mass of the sample can only be between 9.95 g and 10.05 g.

Scientists always report values using significant figures. The **significant figures** of a measurement or a calculation consist of all the digits known with certainty as well as one estimated, or uncertain, digit. Notice that the term *significant* does not mean "certain." The last digit or significant figure reported after a measurement is uncertain or estimated.

#### **Significant Figures Are Essential to Reporting Results**

Reporting all measurements in an experiment to the correct number of significant figures is necessary to be sure the results are true. Consider an experiment involving the transfer of energy as heat. Imagine that you conduct the experiment by using a thermometer calibrated in one-degree increments. Suppose you report a temperature as  $37^{\circ}$ C. The two digits in your reported value are all significant figures. The first one is known with certainty, but the last digit is estimated. You know the temperature is between  $36^{\circ}$ C and  $38^{\circ}$ C, and you estimate the temperature to be  $37^{\circ}$ C.

Now assume that you use the thermometer calibrated in one-tenth degree increments. If you report a reading of  $36.5^{\circ}$ C, the three digits in your reported value are all significant figures. The first two digits are known with certainty, while the last digit is estimated. Using this thermometer, you know the temperature is certainly between  $36.0^{\circ}$ C and  $37^{\circ}$ C, and estimate it to be  $36.5^{\circ}$ C.

**Figure 17** shows two different thermometers. Notice that the thermometer on the left is calibrated in one-degree increments, while the one on the right is calibrated in one-tenth degree increments.



#### significant figure

a prescribed decimal place that determines the amount of rounding off to be done based on the precision of the measurement

#### Figure 17

If the thermometer on the left is used, a reported value can contain only three significant figures, whereas the thermometer on the right can measure temperature to two significant figures.

### SKILLS

#### **Rules for Determining** Significant Figures

#### 1. Nonzero digits are always significant.

- For example, 46.3 m has three significant figures.
- For example, 6.295 g has four significant figures.

### 2. Zeros between nonzero digits are significant.

- For example, 40.7 L has three significant figures.
- For example, 87 009 km has five significant figures.
- 3. Zeros in front of nonzero digits are not significant.
  - For example, 0.0095 87 m has four significant figures.
  - For example, 0.0009 kg has one significant figure.

#### 4. Zeros both at the end of a number and to the right of a decimal point are significant.

- For example, 85.00 g has four significant figures.
- For example, 9.070 000 000 cm has 10 significant figures.
- 5. Zeros both at the end of a number but to the left of a decimal point may not be significant. If a zero has not been measured or estimated, it is not significant. A decimal point placed after zeros indicates that the zeros are significant.
  - For example, 2000 m may contain from one to four significant figures, depending on how many zeros are placeholders. For values given in this book, assume that 2000 m has one significant figure.

#### **Calculators Do Not Identify Significant Figures**

When you use a calculator to find a result, you must pay special attention to significant figures to make sure that your result is meaningful. The calculator in **Figure 18** was used to determine the density of isopropyl alcohol, commonly known as rubbing alcohol. The mass of a sample that has a volume of 32.4 mL was measured to be 25.42 g. Remember that the mass and volume of a sample can be used to calulate its density, as shown below.

$$D = \frac{m}{V}$$

The student in **Figure 18** is using a calculator to determine the density of the alcohol by dividing the mass (25.42 g) by the volume (32.4 mL). Notice that the calculator displays the density of the isopropyl alcohol as 0.7845679012 g/mL; the calculator was programmed so that all numbers are significant.

However, the volume was measured to only three significant figures, while the mass was measured to four significant figures. Based on the rules for determining significant figures in calculations described in **Skills Toolkit 1**, the density of the alcohol should be rounded to 0.785 g/mL, or three significant figures.

#### Figure 18

A calculator does not round the result to the correct number of significant figures.



### SKILLS **100**

#### **Rules for Using Significant Figures in Calculations**

1. In multiplication and division problems, the answer cannot have more significant figures than there are in the measurement with the smallest number of significant figures. If a sequence of calculations is involved, do not round until the end.

 $\begin{array}{c} 12.257 \text{ m} \\ \times 1.162 \text{ m} \longleftarrow \text{ four significant figures} \\ \hline 14.2426234 \text{ m}^2 \xrightarrow{\text{round off}} 14.24 \text{ m}^2 \end{array}$ 

number of digits to the right of the decimal. When adding and subtracting you should not be concerned with the total number of significant figures in the values. You should be concerned only with the number of significant figures present to the right of the decimal point.

$$3.95 g$$
2.879 g  
+ 213.6 g  
220.429 g round off > 220.4 g

 $\begin{array}{c} 0.36000944 \text{ g/mL} \xrightarrow{\text{round off}} 0.360 \text{ g/mL} \\ 8.472 \text{ mL} \end{array}$ 

2. In addition and subtraction of numbers, the result can be no more certain than the least certain number in the calculation. So, an answer cannot have more digits to the right of the decimal point than there are in the measurement with the smallest Notice that the answer 220.4 g has four significant figures, whereas one of the values, 3.95 g, has only three significant figures.

3. If a calculation has both addition (or subtraction) and multiplication (or division), round after each operation.

#### **Exact Values Have Unlimited Significant Figures**

Some values that you will use in your calculations have no uncertainty. In other words, these values have an unlimited number of significant figures. One example of an exact value is known as a *count value*. As its name implies, a count value is determined by counting, not by measuring. For example, a water molecule contains exactly two hydrogen atoms and exactly one oxygen atom. Therefore, two water molecules contain exactly four hydrogen atoms and two oxygen atoms. There is no uncertainty in these values.

Another value that can have an unlimited number of significant figures is a *conversion factor*. There is no uncertainty in the values that make up this conversion factor, such as 1 m = 1000 mm, because a millimeter is defined as exactly one-thousandth of a meter.

You should ignore both count values and conversion factors when determining the number of significant figures in your calculated results.

#### SAMPLE PROBLEM A

#### **Determining the Number of Significant Figures**

A student heats 23.62 g of a solid and observes that its temperature increases from 21.6°C to 36.79°C. Calculate the temperature increase per gram of solid.

#### **1** Gather information.

- The mass of the solid is 23.62 g.
- The initial temperature is 21.6°C.
- The final temperature is 36.79°C.

#### 2 Plan your work.

• Calculate the increase in temperature by subtracting the initial temperature (21.6°C) from the final temperature (36.79°C).

temperature increase = final temperature – initial temperature

• Calculate the temperature increase per gram of solid by dividing the temperature increase by the mass of the solid (23.62 g).

 $\frac{\text{temperature increase}}{\text{gram}} = \frac{\text{temperature increase}}{\text{sample mass}}$ 

#### 3 Calculate.

 $36.79^{\circ}\text{C} - 21.6^{\circ}\text{C} = 15.19^{\circ}\text{C} = 15.2^{\circ}\text{C}$  $\frac{15.2^{\circ}\text{C}}{23.62 \text{ g}} = 0.643 \frac{^{\circ}\text{C}}{^{\text{g}}}$  rounded to three significant figures

#### Verify your results.

• Multiplying the calculated answer by the total number of grams in the solid equals the calculated temperature increase.

 $0.643 \frac{^{\circ}C}{g} \times 23.62 \text{ g} = 15.2^{\circ}C$ rounded to three significant figures

#### PRACTICE

- Perform the following calculations, and express the answers with the correct number of significant figures.
  - **a.** 0.1273 mL 0.000008 mL
  - **b.**  $(12.4 \text{ cm} \times 7.943 \text{ cm}) + 0.0064 \text{ cm}^2$
  - **C.** (246.83 g/26) 1.349 g
- 2 A student measures the mass of a beaker filled with corn oil to be 215.6 g. The mass of the beaker is 110.4 g. Calculate the density of the corn oil if its volume is 114 cm<sup>3</sup>.
- 3 A chemical reaction produces 653 550 kJ of energy as heat in 142.3 min. Calculate the rate of energy transfer in kilojoules per minute.

#### **PRACTICE HINT**

Remember that the rules for determining the number of significant figures in multiplication and division problems are different from the rules for determining the number of significant figures in addition and subtraction problems.



#### **Specific Heat Depends on Various Factors**

Recall that the specific heat is the quantity of energy that must be transferred as heat to raise the temperature of 1 g of a substance by 1 K. The quantity of energy transferred as heat during a temperature change depends on the nature of the material that is changing temperature, the mass of the material, and the size of the temperature change.

For example, consider how the nature of the material changing temperature affects the transfer of energy as heat. One gram of iron that is at 100.0°C is cooled to 50.0°C and transfers 22.5 J of energy to its surroundings. In contrast, 1 g of silver transfers only 11.8 J of energy as heat under the same conditions. Iron has a larger specific heat than silver. Therefore, more energy as heat can be transferred to the iron than to the silver.

#### **Calculating the Specific Heat of a Substance**

Table 1

Specific heats can be used to compare how different materials absorb energy as heat under the same conditions. For example, the specific heat of iron, which is listed in **Table 1**, is 0.449 J/g·K, while that of silver is 0.235 J/g·K. This difference indicates that a sample of iron absorbs and releases twice as much energy as heat as a comparable mass of silver during the same temperature change does.

Specific heat is usually measured under constant pressure conditions, as indicated by the subscript p in the symbol for specific heat,  $c_p$ . The specific heat of a substance at a given pressure is calculated by the following formula:

$$c_p = \frac{q}{m \times \Delta T}$$

In the above equation,  $c_p$  is the specific heat at a given pressure, q is the energy transferred as heat, m is the mass of the substance, and  $\Delta T$  represents the difference between the initial and final temperatures.

Some Specific Heats at Room Temperature

Table I Some Specific Heats at Room Temperature						
Element	Specific heat (J/g∙K)	Element	Specific heat (J/g∙K)			
Aluminum	0.897	Lead	0.129			
Cadmium	0.232	Neon	1.030			
Calcium	0.647	Nickel	0.444			
Carbon (graphite)	0.709	Platinum	0.133			
Chromium	0.449	Silicon	0.705			
Copper	0.385	Silver	0.235			
Gold	0.129	Water	4.18			
Iron	0.449	Zinc	0.388			



#### SAMPLE PROBLEM B

#### **Calculating Specific Heat**

A 4.0 g sample of glass was heated from 274 K to 314 K and was found to absorb 32 J of energy as heat. Calculate the specific heat of this glass.

#### **1** Gather information.

- sample mass (m) = 4.0 g
- initial temperature = 274 K
- final temperature = 314 K
- quantity of energy absorbed (q) = 32 J

#### 2 Plan your work.

- Determine  $\Delta T$  by calculating the difference between the initial and final temperatures.
- Insert the values into the equation for calculating specific heat.

$$c_p = \frac{32 \text{ J}}{4.0 \text{ g} \times (314 \text{ K} - 274 \text{ K})}$$

**3** Calculate.

$$c_p = \frac{32 \text{ J}}{4.0 \text{ g} \times (40 \text{ K})} = 0.20 \text{ J/g} \cdot \text{K}$$

#### Verify your results.

The units combine correctly to give the specific heat in  $J/g \cdot K$ . The answer is correctly given to two significant figures.

#### PRACTICE

- Calculate the specific heat of a substance if a 35 g sample absorbs 48 J as the temperature is raised from 293 K to 313 K.
- 2 The temperature of a piece of copper with a mass of 95.4 g increases from 298.0 K to 321.1 K when the metal absorbs 849 J of energy as heat. What is the specific heat of copper?
- 3 If 980 kJ of energy as heat are transferred to 6.2 L of water at 291 K, what will the final temperature of the water be? The specific heat of water is 4.18 J/g⋅K. Assume that 1.0 mL of water equals 1.0 g of water.
- How much energy as heat must be transferred to raise the temperature of a 55 g sample of aluminum from 22.4°C to 94.6°C? The specific heat of aluminum is 0.897 J/g·K. Note that a temperature change of 1°C is the same as a temperature change of 1 K because the sizes of the degree divisions on both scales are equal.

#### **PRACTICE HINT**

The equation for specific heat can be rearranged to solve for one of the quantities, if the others are known. For example, to calculate the quantity of energy absorbed or released, rearrange the equation to get  $q = c_p \times m \times \Delta T$ .



#### **Scientific Notation**

Chemists often make measurements and perform calculations using very large or very small numbers. Very large and very small numbers are often written in *scientific notation*. To write a number in scientific notation, first know that every number expressed in scientific notation has two parts. The first part is a number that is between 1 and 10 but that has any number of digits after the decimal point. The second part consists of a power of 10. To write the first part of the number, move the decimal to the right or the left so that only one nonzero digit is to the left of the decimal. Write the second part of the value as an exponent. This part is determined by counting the number of decimal places the decimal point is moved. If the decimal is moved to the right, the exponent is negative. If the decimal is moved to the left, the exponent is positive. For example, 299 800 000 m/s is expressed as  $2.998 \times 10^8$  m/s in scientific notation. When writing very large and very small numbers in scientific notation, use the correct number of significant figures.

### SKILLS

- 1. In scientific notation, exponents are count values.
- 2. In addition and subtraction problems, all values must have the same exponent before they can be added or subtracted. The result is the sum of the difference of the first factors multiplied by the same exponent of 10.

• 
$$6.2 \times 10^4 + 7.2 \times 10^3 = 62 \times 10^3 + 7.2 \times 10^3 = 69.2 \times 10^3 = 69 \times 10^3 = 69 \times 10^3 = 6.9 \times 10^4$$

• 
$$4.5 \times 10^6 - 2.3 \times 10^5 = 45 \times 10^5 - 2.3 \times 10^5 = 42.7 \times 10^5 = 43 \times 10^5 = 4.3 \times 10^6$$

**3.** In multiplication problems, the first factors of the numbers are multiplied and the exponents of 10 are added.

• 
$$(3.1 \times 10^3)(5.01 \times 10^4) = (3.1 \times 5.01) \times 10^{4+3} =$$

 $16 \times 10^7 = 1.6 \times 10^8$ 

4. In division problems, the first factors of the numbers are divided and the exponent of 10 in the denominator is subtracted from the exponent of 10 in the numerator.

• 
$$7.63 \times 10^3 / 8.6203 \times 10^4 = 7.63 / 8.6203 \times 10^{3-4} =$$

 $0.885 \times 10^{-1} = 8.85 \times 10^{-2}$ 

### SKILLS 100 11 - 4

#### **Scientific Notation with Significant Figures**

- 1. Use scientific notation to eliminate all placeholding zeros.
  - $2400 \rightarrow 2.4 \times 10^3$  (both zeros are not significant)
  - 750 000.  $\longrightarrow$  7.50000 × 10<sup>5</sup> (all zeros are significant)
- 2. Move the decimal in an answer so that only one digit is to the left, and change the exponent accordingly. The final value must contain the correct number of significant figures.
  - $5.44 \times 10^{7}/8.1 \times 10^{4} = 5.44/8.1 \times 10^{7-4} = 0.6716049383 \times 10^{3} = 6.7 \times 10^{2}$  (adjusted to two significant figures)

## **3** Section Review

#### **UNDERSTANDING KEY IDEAS**

- 1. How does accuracy differ from precision?
- **2.** Explain the advantage of using scientific notation.
- **3.** When are zeros significant in a value?
- **4.** Why are significant figures important when reporting measurements?
- **5.** Explain how a series of measurements can be precise without being accurate.

#### **PRACTICE PROBLEMS**

- **6.** Perform the following calculations, and express the answers using the correct number of significant figures.
  - **a.**  $0.8102 \text{ m} \times 3.44 \text{ m}$  **c.** 32.89 g + 14.21 g**b.**  $\frac{94.20 \text{ g}}{3.167 22 \text{ mL}}$  **d.** 34.09 L - 1.230 L
- **7.** Calculate the specific heat of a substance when 63 J of energy are transferred as heat

to an 8.0 g sample to raise its temperature from 314 K to 340 K.

- **8.** Express the following calculations in the proper number of significant figures. Use scientific notation where appropriate.
  - **a.** 129 g/29.2 mL
  - **b.** (1.551 mm)(3.260 mm)(4.9001 mm)
  - **c.** 35 000 kJ/0.250 s
- **9.** A clock gains 0.020 s/min. How many seconds will the clock gain in exactly six months, assuming 30 days are in each month? Express your answer in scientific notation.

#### **CRITICAL THINKING**

- **10.** There are 12 eggs in a carton. How many significant figures does the value 12 have in this case?
- 11. If you measure the mass of a liquid as 11.50 g and its volume as 9.03 mL, how many significant figures should its density value have? Explain the reason for your answer.

HELIUM



# Element <mark>Spotlight</mark>

Where Is He? Universe: about 23% by mass

Earth's crust: 0.000001% by mass

Air: 0.0005% by mass



In Florida, divers on the Wakulla Springs project team breathed heliox at depths greater than 90 m.



**A Brief History** 

1600

#### **Deep-sea diving with Helium**

Divers who breathe air while at great undersea depths run the risk of suffering from a condition known as nitrogen narcosis. Nitrogen narcosis can cause a diver to become disoriented and to exercise poor judgment, which leads to dangerous behavior. To avoid nitrogen narcosis, professional divers who work at depths of more than 60 m breathe heliox, a mixture of helium and oxygen, instead of air.

The greatest advantage of heliox is that it does not cause nitrogen narcosis. A disadvantage of heliox is that it removes body heat faster than air does. This effect makes a diver breathing heliox feel chilled sooner than a diver breathing air.

Breathing heliox also affects the voice. Helium is much less dense than nitrogen, so vocal cords vibrate faster in a heliox atmosphere. This raises the pitch of the diver's voice, and makes the diver's voice sound funny. Fortunately, this effect disappears when the diver surfaces and begins breathing air again.

#### **Industrial Uses**

- Helium is used as a lifting gas in balloons and dirigibles.
- Helium is used as an inert atmosphere for welding and for growing high-purity silicon crystals for semiconducting devices.
- Liquid helium is used as a coolant in superconductor research.

**Real-World Connection** Helium was discovered in the sun before it was found on Earth.

**1888:** William Hillebrand discovers that an inert gas is produced when a uranium mineral is dissolved in sulfuric acid.

1800

**1908:** Ernest Rutherford and Thomas Royds prove that alpha particles emitted during radioactive decay are helium nuclei.

/ **1868:** Pierre Janssen, studies the spectra of a solar eclipse and finds evidence of a new element. Edward Frankland, an English chemist, and Joseph Lockyer, an English astronomer, suggest the name helium.

1700

**1894:** Sir William Ramsay and Lord Rayleigh discover argon. They suspect that the gas Hillebrand found in 1888 was argon. They repeat his experiment and find that the gas is helium.

1900

#### Questions

- 1. Research the industrial, chemical, and commercial uses of helium.
- **2.** Research properties of neon, argon, krypton, and xenon. How are these gases similar to helium? Are they used in a manner similar to helium?

# CHAPTER HIGHLIGHTS

#### **KEY TERMS**

#### energy

physical change chemical change evaporation endothermic exothermic law of conservation of energy heat kinetic energy temperature specific heat

scientific method hypothesis theory law law of conservation of mass

accuracy precision significant figure

#### KEY IDEAS

#### **SECTION ONE** Energy

- Energy is the capacity to do work.
- Changes in matter can be chemical or physical. However, only chemical changes produce new substances.
- Every change in matter involves a change in energy.
- Endothermic processes absorb energy. Exothermic processes release energy.
- Energy is always conserved.
- Heat is the energy transferred between objects that are at different temperatures. Temperature is a measure of the average random kinetic energy of the particles in an object.
- Specific heat is the relationship between energy transferred as heat to a substance and a substance's temperature change.

#### SECTION TWO Studying Matter and Energy

- The scientific method is a strategy for conducting research.
- A hypothesis is an explanation that is based on observations and that can be tested.
- A variable is a factor that can affect an experiment.
- A controlled experiment is an experiment in which variables are kept constant.
- A theory is a well-tested explanation of observations. A law is a statement or mathematical expression that describes the behavior of the world.

#### SECTION THREE Measurements and Calculations in Chemistry

• Accuracy is the extent to which a measurement approaches the true value of a quantity.

### • Precision refers to how closely several measurements that are of the same quantity and that are made in the same way agree with one another.

- Significant figures are digits known with certainty as well as one estimated, or uncertain, digit.
- Numbers should be written in scientific notation.

#### **KEY SKILLS**

**Rules for Determining Significant Figures** Skills Toolkit 1 p. 57 Rules for Using Significant Figures in Calculations Skills Toolkit 2 p. 58 Sample Problem A p. 59 **Calculating Specific Heat** Sample Problem B p. 61

Scientific Notation in Calculations Skills Toolkit 3 p. 62 Scientific Notation with Significant Figures Skills Toolkit 4 p. 63



#### **USING KEY TERMS**

- **1.** Name two types of energy.
- **2.** State the law of conservation of energy.
- **3.** What is the difference between heat and temperature?
- **4.** What is the difference between a theory and a law?
- 5. What is accuracy? What is precision?
- 6. What are significant figures?

#### **UNDERSTANDING KEY IDEAS**

#### Energy

- Water evaporates from a puddle on a hot, sunny day faster than on a cold, cloudy day. Explain this phenomenon in terms of interactions between matter and energy.
- **8.** Beaker A contains water at a temperature of 15°C. Beaker B contains water at a temperature of 37°C. Which beaker contains water molecules that have greater average kinetic energy? Explain your answer.
- **9.** What is the difference between a physical change and a chemical change?

#### **Studying Matter and Energy**

- **10.** What does a good hypothesis require?
- **11.** Classify the following statements as observation, hypothesis, theory, or law:
  - **a.** A system containing many particles will not go spontaneously from a disordered state to an ordered state.
  - **b.** The substance is silvery white, is fairly hard, and is a good conductor of electricity.

- **c.** Bases feel slippery in water.
- **d.** If I pay attention in class, I will succeed in this course.
- **12.** What is a control? What is a variable?
- **13.** Explain the relationship between models and theories.
- **14.** Why is the conservation of energy considered a law, not a theory?

#### **Measurements and Calculations in Chemistry**

- **15.** Why is it important to keep track of significant figures?
- **16. a.** If you add several numbers, how many significant figures can the sum have?
  - **b.** If you multiply several numbers, how many significant figures can the product have?
- **17.** Perform the following calculations, and express the answers with the correct number of significant figures.
  - **a.** 2.145 + 0.002
  - **b.**  $(9.8 \times 8.934) + 0.0048$
  - **c.** (172.56/43.8) 1.825
- **18.** Which of the following statements contain exact numbers?
  - **a.** There are 12 eggs in a dozen.
  - **b.** Some Major League Baseball pitchers can throw a ball over 140 km/h.
  - **c.** The accident injured 21 people.
  - **d.** The circumference of the Earth at the equator is 40 000 km.
- **19.** Express 743 000 000 in scientific notation to the following number of significant figures:
  - **a.** one significant figure
  - **b.** two significant figures
  - **c.** four significant figures

#### PRACTICE PROBLEMS



#### **Sample Problem A Determining the Number** of Significant Figures

- 20. How many significant figures are there in each of the following measurements?
  a. 0.4004 mL
  b. 6000 g
  c. 1.000 30 km
  d. 400 mm
- **21.** Calculate the sum of 6.078 g and 0.3329 g.
- **22.** Subtract 7.11 cm from 8.2 cm.
- **23.** What is the product of 0.8102 m and 3.44 m?
- **24.** Divide 94.20 g by 3.167 22 mL.
- **25.** How many grams are in 882 µg?
- **26.** The density of gold is  $19.3 \text{ g/cm}^3$ .
  - **a.** What is the volume, in cubic centimeters, of a sample of gold with mass 0.715 kg?
  - **b.** If this sample of gold is a cube, how long is each edge in centimeters?

#### Sample Problem B Calculating Specific Heat

- **27.** Determine the specific heat of a material if a 35 g sample of the material absorbs 48 J as it is heated from 298 K to 313 K.
- **28.** How much energy is needed to raise the temperature of a 75 g sample of aluminum from 22.4°C to 94.6°C? Refer to **Table 1.**
- **29.** Energy in the amount of 420 J is added to a 35 g sample of water at a temperature of 10.0°C. What is the final temperature of the water? Refer to **Table 1.**

### Skills Toolkit 3 Scientific Notation in Calculations

- 30. Write the following numbers in scientific notation.a. 0.000 673 0
  - **b.** 50 000.0
- 31. The following numbers are written in scientific notation. Write them in ordinary notation.
  a. 7.050 × 10<sup>-3</sup> g
  b. 4.000 05 × 10<sup>7</sup> mg

**32.** Perform the following operation. Express the answer in scientific notation and with the correct number of significant figures.

### $\frac{(6.124\ 33\times10^{6}\text{m}^{3})}{(7.15\times10^{-3}\text{m})}$

### Skills Toolkit 4 Scientific Notation with Significant Figures

- 33. Use scientific notation to eliminate all placeholding zeros.a. 7500b. 92 002 000
- **34.** How many significant figures does the answer to  $(1.36 \times 10^{-5}) \times (5.02 \times 10^{-2})$  have?

#### **MIXED REVIEW**

- 35. A piece of copper alloy with a mass of 85.0 g is heated from 30.0°C to 45.0°C. During this process, it absorbs 523 J of energy as heat.
  - **a.** What is the specific heat of this copper alloy?
  - **b.** How much energy will the same sample lose if it is cooled to 25°C?
- **36.** A large office building is  $1.07 \times 10^2$  m long, 31 m wide, and  $4.25 \times 10^2$  m high. What is its volume?
- **37.** An object has a mass of 57.6 g. Find the object's density, given that its volume is  $40.25 \text{ cm}^3$ .
- **38.** A student measures the mass of some sucrose as 0.947 mg. Convert that quantity to grams and to kilograms.
- 39. Write the following measurements in long form.
  4.5 × 10<sup>3</sup> c
  - **a.**  $4.5 \times 10^3$  g **b.**  $6.05 \times 10^{-3}$  m **c.**  $3.115 \times 10^6$  km
- 40. Write the following measurements in scientific notation.
  a. 800 000 000 m
  b. 0.000 95 m
  c. 60 200 L
  - **d.** 0.0015 kg

- **41.** Do the following calculations, and write the answers in scientific notation.
  - **a.** 37 000 000 × 7 100 000 **b.** 0.000 312/486
  - **c.**  $4.6 \times 10^4 \text{ cm} \times 7.5 \times 10^3 \text{ cm}$
- 42. Do the following calculations, and write the answers with the correct number of significant figures.a. 15.75 m × 8.45 m
  - **b.** 5650 L/ 27 min
  - **c.** 6271 m/ 59.7 s
- **43.** Explain why the observation that the sun sets in the west could be called a *scientific law*.
- **44.** You have decided to test the effects of five garden fertilizers by applying some of each to five separate rows of radishes. What is the variable you are testing? What factors should you control? How will you measure the results?

#### **CRITICAL THINKING**

**45.** Suppose a graduated cylinder was not correctly calibrated. How would this affect the results of a measurement? How would it affect the results of a calculation using this measurement? Use the terms *accuracy* and *precision* in your answer.

Volume (cm <sup>3</sup> )	Pressure (kPa)	Volume $\times$ pressure (cm <sup>3</sup> $\times$ kPa)
100.0	33.3	3330
50.0	66.7	3340
25.0	133.2	3330
12.5	266.4	3330

#### The Results of Compressing an Air Sample

**46. a.** The table above contains data from an experiment in which an air sample is subjected to different pressures. Based on this set of observations, propose a hypothesis that could be tested.

- **b.** What theories can be stated from the data in the table above?
- **c.** Are the data sufficient for the establishment of a scientific law. Why or why not?
- **47.** What components are necessary for an experiment to be valid?
- **48.** Around 1150, King David I of Scotland defined the inch as the width of a man's thumb at the base of the nail. Discuss the practical limitations of this early unit of measurement.

#### **ALTERNATIVE ASSESSMENT**

- **49.** Design an experimental procedure for determining the specific heat of a metal.
- **50.** For one week, practice your observation skills by listing chemistry-related events that happen around you. After your list is compiled, choose three events that are especially interesting or curious to you. Label three pocket portfolios, one for each event. As you read the chapters in this textbook, gather information that helps explain these events. Put pertinent notes, questions, figures, and charts in the folders. When you have enough information to explain each phenomenon, write a report and present it in class.
- 51. Energy can be transformed from one form to another. For example, light (solar) energy is transformed into chemical energy during photosynthesis. Prepare a list of several different forms of energy. Describe transformations of energy that you encounter on a daily basis. Try to include examples that involve more than one transformation, e.g., light → chemical → mechanical. Select one example, and demonstrate the actual transformation to the class.

#### **CONCEPT MAPPING**

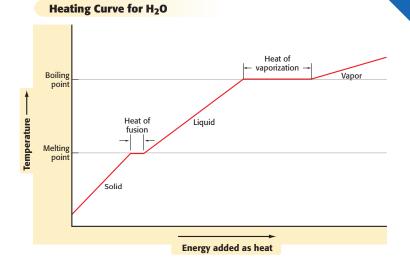


**52.** Use the following terms to create a concept map: *energy, endothermic, physical change, law of conservation of energy,* and *exothermic.* 



Study the graph below, and answer the questions that follow. For help in interpreting graphs, see Appendix B, "Study Skills for Chemistry."

- **53.** What is the value for the slope of the curve during the period in which the temperature is equal to the melting point temperature?
- **54.** Is there another period in the graph where the slope equals the value in question 53?
- **55.** Draw the cooling curve for water. Label the axes and the graph.
- **56.** Suppose water could exist in four states of matter at some pressure. Draw what the heating curve for water would look like. Label the axes and the graph.



# **TECHNOLOGY AND LEARNING**

#### **57. Graphing Calculator**

#### Graphing Celsius and Fahrenheit *Temperatures*

The graphing calculator can run a program that makes a graph of a given Fahrenheit temperature (on the x-axis) and the corresponding Celsius temperature (on the *y*-axis). You can use the **TRACE** button on the calculator to explore this graph and learn more about how the two temperature scales are related.

Go to Appendix C. If you are using a TI-83 Plus, you can download the program **CELSIUS** and run the application as directed. If you are using another calculator, your teacher will provide you with keystrokes and data sets to use. After the graph is displayed, press TRACE. An X-shaped cursor on the graph line indicates a specific point. At the

bottom of the screen the values are shown for that point. The one labeled X= is the Fahrenheit temperature and the one labeled Y= is the Celsius temperature. Use the right and left arrow keys to move the cursor along the graph line to find the answers to these questions.

- **a.** What is the Fahrenheit temperature when the Celsius temperature is zero? (This is where the graph line crosses the horizontal x-axis.) What is the significance of this temperature?
- **b.** Human internal body temperature averages 98.6°F. What is the corresponding value on the Celsius scale?
- **c.** Determine the Fahrenheit temperature in your classroom or outside, as given in a weather report. What is the corresponding Celsius temperature?
- **d.** At what temperature are the Celsius and Fahrenheit temperatures the same?

## **STANDARDIZED TEST PREP**



#### UNDERSTANDING CONCEPTS

Directions (1-4): For each question, write on a separate sheet of paper the letter of the correct answer.



Which of the following determines the temperature of a substance?

- A. charge on ions
- **B.** color
- **C.** motion of particles
- **D.** total mass of material
- 2 Which of these processes is an endothermic physical change?
  - **F.** an explosion
  - **G.** melting of butter
  - **H.** condensation of a gas
  - **I.** formation of a solid when two liquids are mixed

3 Which of the following definitely indicates an error in an experiment?

**A.** hypothesis not supported

- **B.** results contradict a theory
- **C.** unexpected results
- **D.** violation of a scientific law
- 4 Every chemical change involves
  - **F.** the formation of a different substance
  - **G.** the vaporization of a liquid
  - **H.** separation of states of matter
  - **I.** the release of energy

#### Directions (5-6): For each question, write a short response.

**5** Use the concept of specific heat to analyze the following observation: two pieces of metal with exactly the same mass are placed on a surface in bright sunlight. The temperature of the first block increases by 3°C while the temperature of the second increases by 8°C.

Describe the scientific method.

#### **READING SKILLS**

Directions (7–8): Read the passage below. Then answer the questions.

Several tests are needed before a new drug is approved. First, laboratory tests show the drug may be effective, but it is not given to humans. Next, human subjects receive the drug to determine if it is effective and if it has harmful side effects. Later "double-blind" tests are performed, where some patients receive the drug and others receive something that looks the same without the drug. Neither patient nor researcher knows who receives the drug. The double-blind test avoids introducing bias into the results based on expectations of the drug's effectiveness. After testing, results are published to allow other researchers to evaluate the process and review the conclusions. These reviewers are important because they can provide independent analysis of the conclusions.

Which of the following is a reason that it is important that scientific results be confirmed by independent researchers?

- **A.** to introduce bias into expected results
- **B.** to obtain additional research funding
- **C.** to verify results are reproducible when conditions are duplicated
- **D.** to introduce changes into the experiment and determine whether the result changes

8 Why is it necessary for the investigator to accurately report experimental conditions?

- **F.** to guarantee that the right person receives credit for the discovery
- **G.** to show that researchers knew how to follow the scientific process
- **H.** to prove that the experiment was actually performed and not made up
- **I.** to allow other scientists to reproduce the experiment and confirm the observations

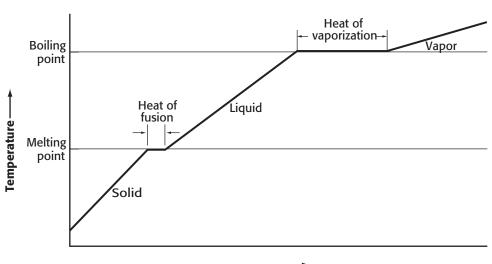


#### **INTERPRETING GRAPHICS**

### *Directions (9–12):* For *each* question below, record the correct answer on a separate sheet of paper.

11 12 1 9 3 8 7 6 5 4

Use the graph below to answer questions 9 through 12.



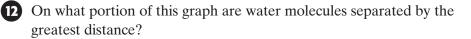
#### Heating Curve for H<sub>2</sub>0

Energy added as heat

- 9 What is happening during the two portions of the graph in which temperature does not change?
  - **A.** No energy is added to the water.
  - **B.** Added energy causes water molecules to move closer together.
  - **C.** Added energy causes water molecules to move farther apart.
  - **D.** Added energy causes water molecules to change from the solid state to the gas state.
- **10** For a given mass of water, which of these processes requires the greatest addition of energy for a 1°C temperature change?
  - **F.** heating a gas
  - **G**. heating a solid
  - **H.** heating a liquid
  - I. changing a solid to a liquid

How does the temperature change between the beginning of vaporization and the end of vaporization of water?

- **A.** temperature decreases slowly
- **B.** temperature does not change
- **C.** temperature increases slowly
- D. temperature increases rapidly





If you are unsure of an answer, eliminate the answers that you know are wrong before choosing your response.

#### CHAPTER

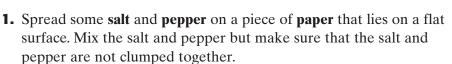


Intil recently, if you wanted to see an image of atoms, the best you could hope to see was an artists's drawing of atoms. Now, with the help of powerful microscopes, scientists are able to obtain images of atoms. One such microscope is known as the scanning tunneling microscope, which took the image of the nickel atoms shown on the opposite page. As its name implies, this microscope scans a surface, and it can come as close as a billionth of a meter to a surface to get an image. The images that these microscopes provide help scientists understand atoms.

### **START-UPACTIVITY**

#### **Forces of Attraction**

#### PROCEDURE



- 2. Rub a plastic spoon with a wool cloth.
- **3.** Hold the spoon just above the salt and pepper.
- **4.** Clean off the spoon by using a **towel.** Rub the spoon with the wool cloth and bring the spoon slowly toward the salt and pepper from a distance.

#### **ANALYSIS**

- 1. What happened when you held your spoon right above the salt and pepper? What happened when you brought your spoon slowly toward the salt and pepper?
- 2. Why did the salt and pepper jump up to the spoon?
- **3.** When the spoon is brought toward the paper from a distance, which is the first substance to jump to the spoon? Why?

### **Pre-Reading Questions**

- 1) What is an atom?
- 2) What particles make up an atom?
- 3) Where are the particles that make up an atom located?
- 4) Name two types of electromagnetic radiation.

## CONTENTS



#### **SECTION 1**

SAFETY PRECAUTIONS

Substances Are Made of Atoms

SECTION 2

**Structure of Atoms** 

SECTION 3 Electron Configuration

SECTION 4 Counting Atoms



#### S E C T I O N

## Substances Are Made of Atoms

#### **Key Terms**

- law of definite proportions
- law of conservation of mass
- law of multiple proportions

internet connect

www.scilinks.org Topic: Development of Atomic Theory SciLinks code: HW4148

INKS. Teachers Associat



(1


- State the three laws that support the existence of atoms.
- List the five principles of John Dalton's atomic theory.

#### **Atomic Theory**

As early as 400 BCE, a few people believed in an *atomic theory*, which states that atoms are the building blocks of all matter. Yet until recently, even scientists had never seen evidence of atoms. Experimental results supporting the existence of atoms did not appear until more than 2000 years after the first ideas about atoms emerged. The first of these experimental results indicated that all chemical compounds share certain characteristics.

What do you think an atom looks like? Many people think that an atom looks like the diagram in **Figure 1a.** However, after reading this chapter, you will find that the diagram in **Figure 1b** is a better model of an atom.

Recall that a compound is a pure substance composed of atoms of two or more elements that are chemically combined. These observations about compounds and the way that compounds react led to the development of the law of definite proportions, the law of conservation of mass, and the law of multiple proportions. Experimental observations show that these laws also support the current atomic theory.



**Figure 1 a** Many people believe that an atom looks like this diagram.



**b** This diagram is a better model of the atom.

INKS N

internet connect

www.scilinks.org Topic : Current Atomic Theory SciLinks code: HW4038

ed by the

#### **The Law of Definite Proportions**

The **law of definite proportions** states that two samples of a given compound are made of the same elements in exactly the same proportions by mass regardless of the sizes or sources of the samples. Notice the composition of ethylene glycol, as shown in **Figure 2.** Every sample of ethylene glycol is composed of three elements in the following proportions by mass:

51.56% oxygen, 38.70% carbon, and 9.74% hydrogen

The law of definite proportions also states that every molecule of ethylene glycol is made of the same number and types of atoms. A molecule of ethylene glycol has the formula  $C_2H_6O_2$ , so the law of definite proportions tells you that all other molecules of ethylene glycol have the same formula.

Table salt (sodium chloride) is another example that shows the law of definite proportions. Any sample of table salt consists of two elements in the following proportions by mass:

60.66% chlorine and 39.34% sodium

Every sample of table salt also has the same proportions of ions. As a result, every sample of table salt has the same formula, NaCl.

As chemists of the 18th century began to gather data during their studies of matter, they first began to recognize the law of definite proportions. Their conclusions led to changes in the atomic theory.

#### law of definite proportions

the law that states that a chemical compound always contains the same elements in exactly the same proportions by weight or mass




#### USING THE ILLUSTRATIONS

The illustrations in the text will help you make the connection between what you can see, such as a beaker of chemicals, and what you cannot see, such as the atoms that make up those chemicals. Notice that the model in **Figure 2** shows how the atoms of a molecule of ethylene glycol are arranged. •To practice thinking at the particle level, draw pictures of water

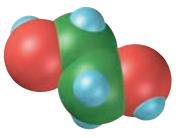
molecules and copper atoms.

Figure 2

**a** Ethylene glycol is the main component of automotive antifreeze.

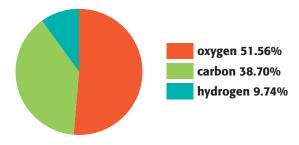


**b** Ethylene glycol is composed of carbon, oxygen, and hydrogen.



**c** Ethylene glycol is made of exact proportions of these elements regardless of the size of the sample or its source.

#### **Ethylene Glycol Composition by Mass**



### law of conservation of mass

the law that states that mass cannot be created or destroyed in ordinary chemical and physical changes

#### Figure 3

The total mass of a system remains the same whether atoms are combined, separated, or rearranged. Here, mass is expressed in kilograms (kg).

#### **The Law of Conservation of Mass**

As early chemists studied more chemical reactions, they noticed another pattern. Careful measurements showed that the mass of a reacting system does not change. The **law of conservation of mass** states that the mass of the reactants in a reaction equals the mass of the products. **Figure 3** shows several reactions that show the law of conservation of mass. For example, notice the combined mass of the sulfur atom and the oxygen molecule equals the mass of the sulfur dioxide molecule.

Also notice that **Figure 3** shows that the sum of the mass of the chlorine molecule and the mass of the phosphorus trichloride molecule is slightly smaller than the mass of the phosphorus pentachloride molecule. This difference is the result of rounding off and of correctly using significant figures.

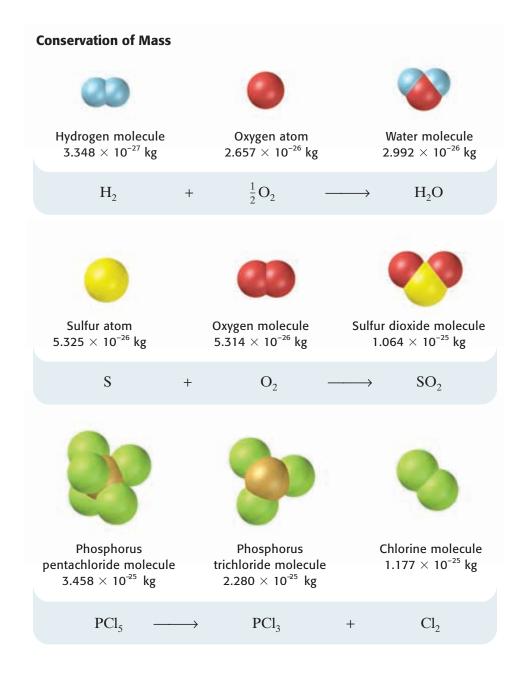


Table 1         Compounds of Nitrogen and Oxygen and the Law of Multiple Proportions						
Name of compound	Description	As shown in figures	Formula	Mass 0 (g)	Mass N (g)	Mass O(g) Mass N(g)
Nitrogen monoxide	colorless gas that reacts readily with oxygen	8	NO	16.00	14.01	$\frac{16.00 \text{ g O}}{14.01 \text{ g N}} = \frac{1.14 \text{ g O}}{1 \text{ g N}}$
Nitrogen dioxide	poisonous brown gas in smog	ø	NO <sub>2</sub>	32.00	14.01	$\frac{32.00 \mathrm{g}\mathrm{O}}{14.01 \mathrm{g}\mathrm{N}} = \frac{2.28 \mathrm{g}\mathrm{O}}{1 \mathrm{g}\mathrm{N}}$

#### **The Law of Multiple Proportions**

**Table 1** lists information about the compounds nitrogen monoxide and nitrogen dioxide. For each compound, the table also lists the ratio of the mass of oxygen to the mass of nitrogen. So, 1.14 g of oxygen combine with 1 g of nitrogen when nitrogen monoxide forms. In addition, 2.28 g of oxygen combine with 1 g of nitrogen when nitrogen dioxide forms. The ratio of the masses of oxygen in these two compounds is exactly 1.14 to 2.28 or 1 to 2. This example illustrates **the law of multiple proportions:** If two or more different compounds are composed of the same two elements, the ratio of the masses of the second element (which combines with a given mass of the first element) is always a ratio of small whole numbers.

The law of multiple proportions may seem like an obvious conclusion given the molecules' diagrams and formulas shown. But remember that the early chemists did not know the formulas for compounds. In fact, chemists still have not actually seen these molecules. Scientists think that molecules have these formulas because of these mass data.

#### **Dalton's Atomic Theory**

In 1808, John Dalton, an English school teacher, used the Greek concept of the atom and the law of definite proportions, the law of conservation of mass, and the law of multiple proportions to develop an atomic theory. Dalton believed that a few kinds of atoms made up all matter.

According to Dalton, elements are composed of only one kind of atom and compounds are made from two or more kinds of atoms. For example, the element copper consists of only one kind of atom, as shown in **Figure 4.** Notice that the compound iodine monochloride consists of two kinds of atoms joined together. Dalton also reasoned that only whole numbers of atoms could combine to form compounds, such as iodine monochloride. In this way, Dalton revised the early Greek idea of atoms into a scientific theory that could be tested by experiments.



#### **Figure 4**

An element, such as copper, is made of only one kind of atom. In contrast, a compound, such as iodine monochloride, can be made of two or more kinds of atoms.

#### law of multiple proportions

the law that states that when two elements combine to form two or more compounds, the mass of one element that combines with a given mass of the other is in the ratio of small whole numbers

#### **Dalton's Theory Contains Five Principles**

Dalton's atomic theory can be summarized by the following statements:

- **1.** All matter is composed of extremely small particles called *atoms*, which cannot be subdivided, created, or destroyed.
- **2.** Atoms of a given element are identical in their physical and chemical properties.
- **3.** Atoms of different elements differ in their physical and chemical properties.
- **4.** Atoms of different elements combine in simple, whole-number ratios to form compounds.
- **5.** In chemical reactions, atoms are combined, separated, or rearranged but never created, destroyed, or changed.

Dalton's theory explained most of the chemical data that existed during his time. As you will learn later in this chapter, data gathered since Dalton's time shows that the first two principles are not true in all cases.

Today, scientists can divide an atom into even smaller particles. Technology has also enabled scientists to destroy and create atoms. Another feature of atoms that Dalton could not detect is that many atoms will combine with like atoms. Oxygen, for example, is generally found as  $O_2$ , a molecule made of two oxygen atoms. Sulfur is found as  $S_8$ . Because some parts of Dalton's theory have been shown to be incorrect, his theory has been modified and expanded as scientists learn more about atoms.



#### UNDERSTANDING KEY IDEAS

- **1.** What is the atomic theory?
- **2.** What is a compound?
- **3.** State the laws of definite proportions, conservation of mass, and multiple proportions.
- **4.** According to Dalton, what is the difference between an element and a compound?
- **5.** What are the five principles of Dalton's atomic theory?
- **6.** Which of Dalton's five principles still apply to the structure of an atom?

#### **CRITICAL THINKING**

- **7.** What law is described by the fact that carbon dioxide consists of 27.3% carbon and 72.7% oxygen by mass?
- **8.** What law is described by the fact that the ratio of the mass of oxygen in carbon dioxide to the mass of oxygen in carbon monoxide is 2:1?
- **9.** Three compounds contain the elements sulfur, S, and fluorine, F. How do the following data support the law of multiple proportions? compound A: 1.188 g F for every 1.000 g S compound B: 2.375 g F for every 1.000 g S compound C: 3.563 g F for every 1.000 g S

#### S E C T I O N



## Structure of Atoms

#### **Key Terms**

- electron
- nucleus
- proton
- neutron
- atomic number
- mass number
- isotope

#### **OBJECTIVES**

- **Describe** the evidence for the existence of electrons, protons, and neutrons, and describe the properties of these subatomic particles.
- **Discuss** atoms of different elements in terms of their numbers of electrons, protons, and neutrons, and define the terms *atomic number* and *mass number*.
- **Define** *isotope,* and determine the number of particles in the nucleus of an isotope.

#### **Subatomic Particles**

Experiments by several scientists in the mid-1800s led to the first change to Dalton's atomic theory. Scientists discovered that atoms can be broken into pieces after all. These smaller parts that make up atoms are called *subatomic particles*. Many types of subatomic particles have since been discovered. The three particles that are most important for chemistry are the electron, the proton, and the neutron.

#### **Electrons Were Discovered by Using Cathode Rays**

The first evidence that atoms had smaller parts was found by researchers who were studying electricity, not atomic structure. One of these scientists was the English physicist J. J. Thomson. To study current, Thomson pumped most of the air out of a glass tube. He then applied a voltage to two metal plates, called *electrodes*, which were placed at either end of the tube. One electrode, called the *anode*, was attached to the positive terminal of the voltage source, so it had a positive charge. The other electrode, called a *cathode*, had a negative charge because it was attached to the negative terminal of the voltage source.

Thomson observed a glowing beam that came out of the cathode and struck the anode and the nearby glass walls of the tube. So, he called these rays *cathode rays*. The glass tube Thomson used is known as a *cathode-ray tube* (CRT). CRTs have become an important part of everyday life. They are used in television sets, computer monitors, and radar displays.

#### **An Electron Has a Negative Charge**

Thomson knew the rays must have come from the atoms of the cathode because most of the atoms in the air had been pumped out of the tube. Because the cathode ray came from the negatively charged cathode, Thomson reasoned that the ray was negatively charged.






#### **Figure 5**

The image on a television screen or a computer monitor is produced when cathode rays strike the special coating on the inside of the screen.

#### Figure 6

A magnet near the cathode-ray tube causes the beam to be deflected. The deflection indicates that the particles in the beam have a negative charge.





#### electron

a subatomic particle that has a negative electric charge He confirmed this prediction by seeing how electric and magnetic fields affected the cathode ray. **Figure 6** shows what Thomson saw when he placed a magnet near the tube. Notice that the beam is deflected by the magnet. Other researchers had shown that moving negative charges are deflected this way.

Thomson also observed that when a small paddle wheel was placed in the path of the rays, the wheel would turn. This observation suggested that the cathode rays consisted of tiny particles that were hitting the paddles of the wheel.

Thomson's experiments showed that a cathode ray consists of particles that have mass and a negative charge. These particles are called **electrons.** Table 2 lists the properties of an electron. Later experiments, which used different metals for cathodes, confirmed that electrons are a part of atoms of all elements.

Electrons are negatively charged, but atoms have no charge. Therefore, atoms must contain some positive charges that balance the negative charges of the electrons. Scientists realized that positive charges must exist in atoms and began to look for more subatomic particles. Scientists also recognized that atoms must have other particles because an electron was found to have much less mass than an atom does.

Table 2         Properties of an Electron							
Symbol	As shown in figures	Charge	Common charge notation	Mass (kg)			
$e, e^{-}, $ or $_{-1}^{0}e$		$-1.602 \times 10^{-19} \text{ C}$	-1	$9.109 \times 10^{-31} \text{ kg}$			
	Symbol	Symbol As shown in figures	Symbol As shown Charge in figures	Symbol As shown Charge Common charge notation			

#### **Rutherford Discovered the Nucleus**


Thomson proposed that the electrons of an atom were embedded in a positively charged ball of matter. His picture of an atom, which is shown in **Figure 7**, was named the *plum-pudding model* because it resembled plum pudding, a dessert consisting of a ball of cake with pieces of fruit in it. Ernest Rutherford, one of Thomson's former students, performed experiments in 1909 that disproved the plum-pudding model of the atom.

Rutherford's team of researchers carried out the experiment shown in **Figure 8.** A beam of small, positively charged particles, called *alpha particles*, was directed at a thin gold foil. The team measured the angles at which the particles were deflected from their former straight-line paths as they came out of the foil.

Rutherford found that most of the alpha particles shot at the foil passed straight through the foil. But a very small number of particles were deflected, in some cases backward, as shown in **Figure 8**. This result greatly surprised the researchers—it was very different from what Thomson's model predicted. As Rutherford said, "It was almost as if you fired a 15-inch shell into a piece of tissue paper and it came back and hit you." After thinking about the startling result for two years, Rutherford finally came up with an explanation. He went on to reason that only a very concentrated positive charge in a tiny space within the gold atom could possibly repel the fast-moving, positively charged alpha particles enough to reverse the alpha particles' direction of travel.

Rutherford also hypothesized that the mass of this positive-charge containing region, called the *nucleus*, must be larger than the mass of the alpha particle. If not, the incoming particle would have knocked the positive charge out of the way. The reason that most of the alpha particles were undeflected, Rutherford argued, was that most parts of the atoms in the gold foil were empty space.

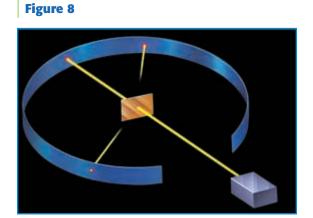
This part of the model of the atom is still considered true today. The **nucleus** is the dense, central portion of the atom. The nucleus has all of the positive charge, nearly all of the mass, but only a very small fraction of the volume of the atom.



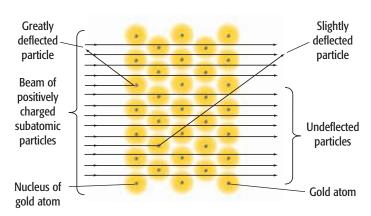
**Figure 7** Thomson's model of an atom had negatively charged electrons embedded in a ball of positive charge.

#### nucleus

an atom's central region, which is made up of protons and neutrons



**a** In the gold foil experiment, small positively charged particles were directed at a thin foil of gold atoms.




**b** The pattern of deflected alpha particles supported Rutherford's hypothesis that gold atoms were mostly empty space.

#### Figure 9

If the nucleus of an atom were the size of a marble, then the whole atom would be about the size of a football stadium.





#### **Protons and Neutrons Compose the Nucleus**

By measuring the numbers of alpha particles that were deflected and the angles of deflection, scientists calculated the radius of the nucleus to be less than  $\frac{1}{10\,000}$  of the radius of the whole atom. Figure 9 gives you a better idea of these sizes. Even though the radius of an entire atom is more than 10 000 times larger than the radius of its nucleus, an atom is still extremely small. The unit used to express atomic radius is the picometer (pm). One picometer equals  $10^{-12}$  m.

The positively charged particles that repelled the alpha particles in the gold foil experiments and that compose the nucleus of an atom are called **protons.** The charge of a proton was calculated to be exactly equal in magnitude but opposite in sign to the charge of an electron. Later experiments showed that the proton's mass is almost 2000 times the mass of an electron.

Because protons and electrons have equal but opposite charges, a neutral atom must contain equal numbers of protons and electrons. But solving this mystery led to another: the mass of an atom (except hydrogen atoms) is known to be greater than the combined masses of the atom's protons and electrons. What could account for the rest of the mass? Hoping to find an answer, scientists began to search for a third subatomic particle.

About 30 years after the discovery of the electron, Irene Joliot-Curie (the daughter of the famous scientists Marie and Pierre Curie) discovered that when alpha particles hit a sample of beryllium, a beam that could go through almost anything was produced.

The British scientist James Chadwick found that this beam was not deflected by electric or magnetic fields. He concluded that the particles carried no electric charge. Further investigation showed that these neutral particles, which were named **neutrons**, are part of all atomic nuclei (except the nuclei of most hydrogen atoms).

#### proton

a subatomic particle that has a positive charge and that is found in the nucleus of an atom; the number of protons of the nucleus is the atomic number, which determines the identity of an element

#### neutron

a subatomic particle that has no charge and that is found in the nucleus of an atom

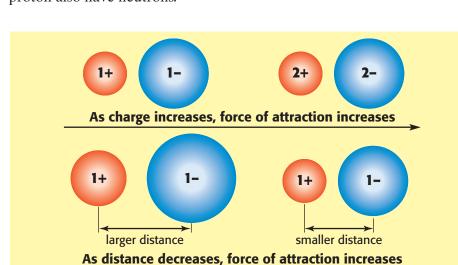
Table 3	Table 3         Properties of a Proton and a Neutron							
Name	Symbol	As shown in figures	Charge	Common charge notation	Mass (kg)			
Proton	$p, p^+, \text{ or } {}^1_{+1}p$		$+1.602 \times 10^{-19} \text{ C}$	+1	$1.673 \times 10^{-27} \text{ kg}$			
Neutron	$n \text{ or } {}_0^1 n$	٢	0 C	0	$1.675 \times 10^{-27} \text{ kg}$			

#### **Protons and Neutrons Can Form a Stable Nucleus**

**Table 3** lists the properties of a neutron and a proton. Notice that the charge of a neutron is commonly assigned the value 0 while that of a proton is +1. How do protons that are positively charged come together to form a nucleus? In fact, the formation of a nucleus with protons seems impossible if you just consider *Coulomb's law*. Coulomb's law states that the closer two charges are, the greater the force between them. In fact, the force increases by a factor of 4 as the distance is halved. In addition, the larger the two charges are the greater the force between them. If the charges are opposite, they attract one another. If both charges have the same sign, they repel one another.

If you keep Coulomb's law in mind, it is easy to understand why with the exception of some hydrogen atoms—no atoms have nuclei that are composed of only protons. All protons have a +1 charge. So, the repulsive force between two protons is large when two protons are close together, such as within a nucleus.

Protons, however, do form stable nuclei despite the repulsive force between them. A strong attractive force between these protons overcomes the repulsive force at small distances. Because neutrons also add attractive forces without being subject to repulsive charge-based forces, some neutrons can help stabilize a nucleus. Thus, all atoms that have more than one proton also have neutrons.





#### Figure 10

This figure shows that the larger two charges are, the greater the force between the charges. In addition, the figure shows the smaller the distance between two charges, the greater the force between the charges.

#### Atomic Number and Mass Number

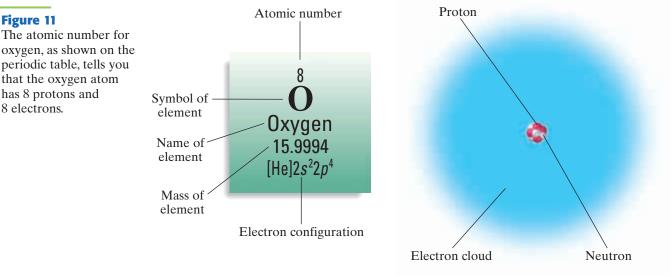
All atoms consist of protons and electrons. Most atoms also have neutrons. Protons and neutrons make up the small, dense nuclei of atoms. The electrons occupy the space surrounding the nucleus. For example, an oxygen atom has protons and neutrons surrounded by electrons. But that description fits all other atoms, such as atoms of carbon, nitrogen, silver, and gold. How, then, do the atoms of one element differ from those of another element? Elements differ from each other in the number of protons their atoms contain.

#### Atomic Number Is the Number of Protons of the Nucleus

The number of protons that an atom has is known as the atom's atomic number. For example, the atomic number of hydrogen is 1 because the nucleus of each hydrogen atom has one proton. The atomic number of oxygen is 8 because all oxygen atoms have eight protons. Because each element has a unique number of protons in its atoms, no two elements have the same atomic number. So an atom whose atomic number is 8 must be an oxygen atom.

To date, scientists have identified 113 elements, whose atomic numbers range from 1 to 114. The element whose atomic number is 113 has yet to be discovered. Note that atomic numbers are always whole numbers. For example, an atom cannot have 2.5 protons.

The atomic number also reveals the number of electrons in an atom of an element. For atoms to be neutral, the number of negatively charged electrons must equal the number of positively charged protons. Therefore, if you know the atomic number of an atom, you immediately know the number of protons and the number of electrons found in that atom. Figure 11 shows a model of an oxygen atom, whose atomic number is 8 and which has 8 electrons surrounding a nucleus that has 8 protons. The atomic number of gold is 79, so an atom of gold must have 79 electrons surrounding a nucleus of 79 protons. The next step in describing an atom's structure is to find out how many neutrons the atom has.



#### atomic number

the number of protons in the nucleus of an atom; the atomic number is the same for all atoms of an element

Figure 11

8 electrons.

#### **Mass Number Is the Number of Particles of the Nucleus**

Every atomic nucleus can be described not only by its atomic number but also by its mass number. The **mass number** is equal to the total number of particles of the nucleus—that is, the total number of protons and neutrons. For example, a particular atom of neon has a mass number of 20, as shown in **Figure 12.** Therefore, the nucleus of this atom has a total of 20 protons and neutrons. Because the atomic number for an atom of neon is 10, neon has 10 protons. You can calculate the number of neutrons in a neon atom by subtracting neon's atomic number (the number of protons) from neon's mass number (the number of protons and neutrons).

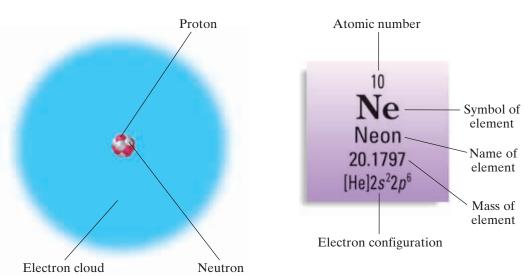
*mass number – atomic number = number of neutrons* 

In this example, the neon atom has 10 neutrons.

number of protons and neutrons (mass number) = 20 - number of protons (atomic number) = 10 number of neutrons = 10

Unlike the atomic number, which is the same for all atoms of an element, mass number can vary among atoms of a single element. In other words, all atoms of an element have the same number of protons, but they can have different numbers of neutrons. The atomic number of every hydrogen atom is 1, but hydrogen atoms can have mass numbers of 1, 2, or 3. These atoms differ from one another in having 0, 1, and 2 neutrons, respectively. Another example is oxygen. The atomic number of every oxygen atom is 8, but oxygen atoms can have mass numbers of 16, 17, or 18. These atoms differ from one another in having 8, 9, and 10 neutrons, respectively.

**Figure 12** The neon atom has 10 protons, 10 neutrons, and 10 electrons. This atom's mass number is 20, or the sum of the numbers of protons and neutrons in the atom.



#### mass number

the sum of the numbers of protons and neutrons of the nucleus of an atom

#### SAMPLE PROBLEM A

#### **Determining the Number of Particles in an Atom**

How many protons, electrons, and neutrons are present in an atom of copper whose atomic number is 29 and whose mass number is 64?

#### 1 Gather information.

- The atomic number of copper is 29.
- The mass number of copper is 64.

#### 2 Plan your work.

- The atomic number indicates the number of protons in the nucleus of a copper atom.
- A copper atom must be electrically neutral, so the number of electrons equals the number of protons.
- The mass number indicates the total number of protons and neutrons in the nucleus of a copper atom.

#### **3** Calculate.

- *atomic number* (29) = *number of protons* = 29
- *number of protons = number of electrons = 29*
- mass number (64) atomic number (29) = number of neutrons = 35

#### **4** Verify your results.

• *number of protons* (29) + *number of neutrons* (35) = *mass number* (64)

#### PRACTICE

- How many protons and electrons are in an atom of sodium whose atomic number is 11?
- 2 An atom has 13 protons and 14 neutrons. What is its mass number?
- 3 Calculate the mass number for an atom that has 45 neutrons and 35 electrons.
- An atom of an element has 54 protons. Some of the element's atoms have 77 neutrons, while other atoms have 79 neutrons. What are the atomic numbers and mass numbers of the two types of atoms of this element?

#### **Different Elements Can Have the Same Mass Number**

The atomic number identifies an element. For example, copper has the atomic number 29. All copper atoms have nuclei that have 29 protons. Each of these atoms also has 29 electrons. Any atom that has 29 protons must be a copper atom.

In contrast, knowing just the mass number does not help you identify the element. For example, some copper atom nuclei have 36 neutrons. These copper atoms have a mass number of 65. But zinc atoms that have 30 protons and 35 neutrons also have mass numbers of 65.

#### PRACTICE HINT

Check that the atomic number and the number of protons are the same. Also check that adding the numbers of protons and neutrons equals the mass number.

#### **Atomic Structures Can Be Represented by Symbols**

Each element has a name, and the same name is given to all atoms of an element. For example, sulfur is composed of sulfur atoms. Recall that each element also has a symbol, and the same symbol is used to represent one of the element's atoms. Thus, S represents a single atom of sulfur, 2S represents two sulfur atoms, and 8S represents eight sulfur atoms. However, chemists write  $S_8$  to indicate that the eight sulfur atoms are joined together and form a molecule of sulfur, as shown in the model in **Figure 13**.

Atomic number and mass number are sometimes written with an element's symbol. The atomic number always appears on the lower left side of the symbol. For example, the symbols for the first five elements are written with atomic numbers as follows:

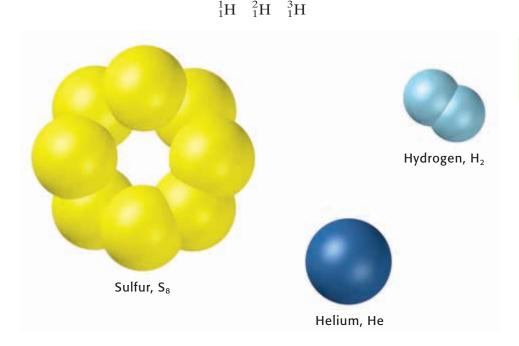
Note that these subscript numbers give no new information. They simply indicate the atomic number of a particular element. On the other hand, mass numbers provide information that specifies particular atoms of an element. Mass numbers are written on the upper left side of the symbol. The following are the symbols of stable atoms of the first five elements written with mass numbers:

$$^{1}\text{H}$$
  $^{2}\text{H}$   $^{3}\text{He}$   $^{4}\text{He}$   $^{6}\text{Li}$   $^{7}\text{Li}$   $^{9}\text{Be}$   $^{10}\text{B}$   $^{11}\text{B}$ 

Both numbers may be written with the symbol. For example, the most abundant kind of each of the first five elements can be represented by the following symbols:

$$^{1}_{1}\text{H}$$
  $^{4}_{2}\text{He}$   $^{7}_{3}\text{Li}$   $^{9}_{4}\text{Be}$   $^{11}_{5}\text{B}$ 

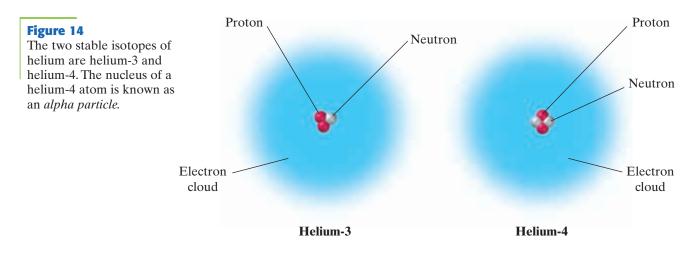
An element may be represented by more than one notation. For example, the following notations represent the different atoms of hydrogen:







In nature, elemental sulfur exists as eight sulfur atoms joined in a ring, elemental hydrogen exists as a molecule of two hydrogen atoms, and elemental helium exists as single helium atoms.



#### **Isotopes of an Element Have the Same Atomic Number**

All atoms of an element have the same atomic number and the same number of protons. However, atoms do not necessarily have the same number of neutrons. Atoms of the same element that have different numbers of neutrons are called **isotopes.** The two atoms modeled in **Figure 14** are stable isotopes of helium.

There are two standard methods of identifying isotopes. One method is to write the mass number with a hyphen after the name of an element. For example, the helium isotope shown on the left in **Figure 14** is written helium-3, while the isotope shown on the right is written as helium-4. The second method shows the composition of a nucleus as the isotope's nuclear symbol. Using this method, the notations for the two helium isotopes shown in **Figure 14** are written below.

#### $^{3}_{2}$ He $^{4}_{2}$ He

Notice that all isotopes of an element have the same atomic number. However, their atomic masses are not the same because the number of neutrons of the atomic nucleus of each isotope varies. In the case of helium, both isotopes have two protons in their nuclei. However, helium-3 has one neutron, while helium-4 has two neutrons.

**Table 4** lists the four stable isotopes of lead. The least abundant of these isotopes is lead-204, while the most common is lead-208. Why do all lead atoms have 82 protons and 82 electrons?

Table 4 The Stable Isotopes of Lead							
Name of atom	Symbol	Number of neutrons	Mass number	Mass (kg)	Abundance (%)		
Lead-204	<sup>204</sup> <sub>82</sub> Pb	122	204	203.973	1.4		
Lead-206	<sup>206</sup> <sub>82</sub> Pb	124	206	205.974	24.1		
Lead-207	<sup>207</sup> <sub>82</sub> Pb	125	207	206.976	22.1		
Lead-208	<sup>208</sup> <sub>82</sub> Pb	126	208	207.977	52.4		

- Ctable Isotones of Load

#### isotope

an atom that has the same number of protons (atomic number) as other atoms of the same element but has a different number of neutrons (atomic mass)



#### SAMPLE PROBLEM B

#### **Determining the Number of Particles in Isotopes**

Calculate the numbers of protons, electrons, and neutrons in oxygen-17 and in oxygen-18.

#### 1 Gather information.

• The mass numbers for the two isotopes are 17 and 18.

#### **2** Plan your work.

• An oxygen atom must be electrically neutral.

#### **3** Calculate.

- *atomic number = number of protons = number of electrons = 8*
- mass number atomic number = number of neutrons
- For oxygen-17, 17 8 = 9 neutrons
- For oxygen-18, 18 8 = 10 neutrons

#### Verify your results.

• The two isotopes have the same numbers of protons and electrons and differ only in their numbers of neutrons.

#### PRACTICE

- Chlorine has two stable isotopes, chlorine-35 and chlorine-37. The atomic number of chlorine is 17. Calculate the numbers of protons, electrons, and neutrons each isotope has.
- 2 Calculate the numbers of protons, electrons, and neutrons for each of the following isotopes of calcium:  ${}^{42}_{20}$ Ca and  ${}^{44}_{20}$ Ca.

#### **PRACTICE HINT**

The only difference between the isotopes of an element is the number of neutrons in the atoms of each isotope.



# 2 Section Review

#### UNDERSTANDING KEY IDEAS

- **1.** Describe the differences between electrons, protons, and neutrons.
- **2.** How are isotopes of the same element alike?
- 3. What subatomic particle was discovered with the use of a cathode-ray tube?

#### **PRACTICE PROBLEMS**

4. Write the symbol for element X, which has 22 electrons and 22 neutrons.

- 5. Determine the numbers of electrons, protons, and neutrons for each of the following: **c.**  $^{133}_{55}$ Cs
  - **b.** <sup>106</sup><sub>46</sub>Pd **a.**  ${}^{80}_{35}Br$
- 6. Calculate the atomic number and mass number of an isotope that has 56 electrons and 82 neutrons.

#### **CRITICAL THINKING**

- 7. Why must there be an attractive force to explain the existence of stable nuclei?
- 8. Are hydrogen-3 and helium-3 isotopes of the same element? Explain your answer.

#### S E C T I O N



## **Electron Configuration**

#### **Key Terms**

- orbital
- electromagnetic spectrum
- ground state
- excited state
- quantum number
- Pauli exclusion principle
- electron configuration
- aufbau principle
- Hund's rule

#### **OBJECTIVES**

1


2

- Compare the Rutherford, Bohr, and quantum models of an atom.
- **Explain** how the wavelengths of light emitted by an atom provide information about electron energy levels.
- List the four quantum numbers, and describe their significance.
- Write the electron configuration of an atom by using the Pauli exclusion principle and the aufbau principle.

#### **Atomic Models**

Soon after the atomic theory was widely accepted by scientists, they began constructing models of atoms. Scientists used the information that they had about atoms to build these models. They knew, for example, that an atom has a densely packed nucleus that is positively charged. This conclusion was the only way to explain the data from Rutherford's gold foil experiments.

Building a model helps scientists imagine what may be happening at the microscopic level. For this very same reason, the illustrations in this book provide pictures that are models of chemical compounds to help you understand the relationship between the macroscopic and microscopic worlds. Scientists knew that any model they make may have limitations. A model may even have to be modified or discarded as new information is found. This is exactly what happened to scientists' models of the atom.



#### Figure 15

According to Rutherford's model of the atom, electrons orbit the nucleus just as planets orbit the sun.

#### **Rutherford's Model Proposed Electron Orbits**

The experiments of Rutherford's team led to the replacement of the plumpudding model of the atom with a nuclear model of the atom. Rutherford suggested that electrons, like planets orbiting the sun, revolve around the nucleus in circular or elliptical orbits. **Figure 15** shows Rutherford's model. Because opposite charges attract, the negatively charged electrons should be pulled into the positively charged nucleus. Because Rutherford's model could not explain why electrons did not crash into the nucleus, his model had to be modified.

The Rutherford model of the atom, in turn, was replaced only two years later by a model developed by Niels Bohr, a Danish physicist. The Bohr model, which is shown in **Figure 16**, describes electrons in terms of their energy levels.

# **Bohr's Model Confines Electrons to Energy Levels**

According to Bohr's model, electrons can be only certain distances from the nucleus. Each distance corresponds to a certain quantity of energy that an electron can have. An electron that is as close to the nucleus as it can be is in its lowest energy level. The farther an electron is from the nucleus, the higher the energy level that the electron occupies. The difference in energy between two energy levels is known as a *quantum* of energy.

The energy levels in Bohr's model can be compared to the rungs of a ladder. A person can go up and down the ladder only by stepping on the rungs. When standing on the first rung, the person has the lowest potential energy. By climbing to the second rung, the person increases his or her potential energy by a fixed, definite quantity. Because the person cannot stand between the rungs on the ladder, the person's potential energy cannot have a continuous range of values. Instead, the values can be only certain, definite ones. In the same way, Bohr's model states that an electron can be in only one energy level or another, not between energy levels. Bohr also concluded that an electron did not give off energy while in a given energy level.

# **Electrons Act Like Both Particles and Waves**


Thomson's experiments demonstrated that electrons act like particles that have mass. Although the mass of an electron is extremely small, electrons in a cathode ray still have enough mass to turn a paddle wheel.

In 1924, Louis de Broglie pointed out that the behavior of electrons according to Bohr's model was similar to the behavior of waves. For example, scientists knew that any wave confined in space can have only certain frequencies. The frequency of a wave is the number of waves that pass through a given point in one second. De Broglie suggested that electrons could be considered waves confined to the space around a nucleus. As waves, electrons could have only certain frequencies. These frequencies could correspond to the specific energy levels in which electrons are found.

Other experiments also supported the wave nature of electrons. Like light waves, electrons can change direction through diffraction. Diffraction refers to the bending of a wave as the wave passes by the edge of an object, such as a crystal. Experiments also showed that electron beams, like waves, can interfere with each other.

**Figure 17** shows the present-day model of the atom, which takes into account both the particle and wave properties of electrons. According to this model, electrons are located in **orbitals**, regions around a nucleus that correspond to specific energy levels. Orbitals are regions where electrons are likely to be found. Orbitals are sometimes called *electron clouds* because they do not have sharp boundaries. When an orbital is drawn, it shows where electrons are most likely to be. Because electrons can be in other places, the orbital has a fuzzy boundary like a cloud.

As an analogy to an electron cloud, imagine the spinning blades of a fan. You know that each blade can be found within the spinning image that you see. However, you cannot tell exactly where any one blade is at a particular moment.



### Figure 16

According to Bohr's model of the atom, electrons travel around the nucleus in specific energy levels.

### orbital

a region in an atom where there is a high probability of finding electrons



# **Figure 17** According to t

According to the current model of the atom, electrons are found in orbitals.



#### electromagnetic spectrum

all of the frequencies or wavelengths of electromagnetic radiation

# Figure 18

The electromagnetic spectrum is composed of light that has a broad range of wavelengths. Our eyes can detect only the visible spectrum.

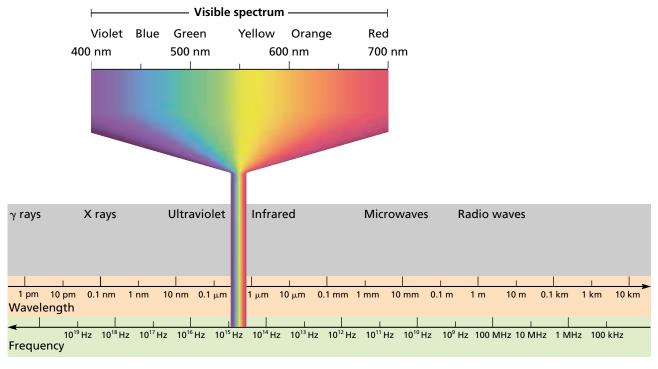
# **Electrons and Light**

By 1900, scientists knew that light could be thought of as moving waves that have given frequencies, speeds, and wavelengths.

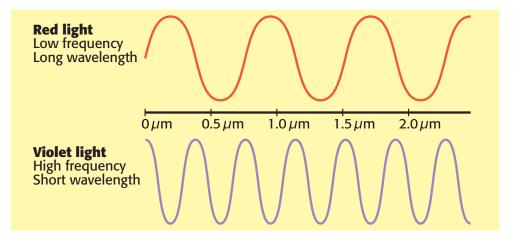
In empty space, light waves travel at  $2.998 \times 10^8$  m/s. At this speed, light waves take only 500 s to travel the 150 million kilometers between the sun and Earth. The *wavelength* is the distance between two consecutive peaks or troughs of a wave. The distance of a wavelength is usually measured in meters. The wavelength of light can vary from  $10^5$  m to less than  $10^{-13}$  m. This broad range of wavelengths makes up the **electromagnetic spectrum**, which is shown in **Figure 18**. Notice in **Figure 18** that our eyes are sensitive to only a small portion of the electromagnetic spectrum. This sensitivity ranges from 700 nm, which is about the value of wavelengths of violet light.

In 1905, Albert Einstein proposed that light also has some properties of particles. His theory would explain a phenomenon known as the *photoelectric effect*. This effect happens when light strikes a metal and electrons are released. What confused scientists was the observation that for a given metal, no electrons were emitted if the light's frequency was below a certain value, no matter how long the light was on. Yet if light were just a wave, then any frequency eventually should supply enough energy to remove an electron from the metal.

Einstein proposed that light has the properties of both waves and particles. According to Einstein, light can be described as a stream of particles, the energy of which is determined by the light's frequency. To remove an electron, a particle of light has to have at least a minimum energy and therefore a minimum frequency.



- Electromagnetic spectrum



### Figure 19

The frequency and wavelength of a wave are inversely related. As frequency increases, wavelength decreases.

# Light Is an Electromagnetic Wave

When passed through a glass prism, sunlight produces the visible spectrum—all of the colors of light that the human eye can see. You can see from **Figure 18** on the previous page that the visible spectrum is only a tiny portion of the electromagnetic spectrum. The electromagnetic spectrum also includes X rays, ultraviolet and infrared light, microwaves, and radio waves. Each of these electromagnetic waves is referred to as *light*, although we cannot see these wavelengths.

**Figure 19** shows the frequency and wavelength of two regions of the spectrum that we see: red and violet lights. If you compare red and violet lights, you will notice that red light has a low frequency and a long wavelength. But violet light has a high frequency and a short wavelength. The frequency and wavelength of a wave are inversely related.

# **Light Emission**

When a high-voltage current is passed through a tube of hydrogen gas at low pressure, lavender-colored light is seen. When this light passes through a prism, you can see that the light is made of only a few colors. This spectrum of a few colors is called a *line-emission spectrum*. Experiments with other gaseous elements show that each element has a line-emission spectrum that is made of a different pattern of colors.

In 1913, Bohr showed that hydrogen's line-emission spectrum could be explained by assuming that the hydrogen atom's electron can be in any one of a number of distinct energy levels. The electron can move from a low energy level to a high energy level by absorbing energy. Electrons at a higher energy level are unstable and can move to a lower energy level by releasing energy. This energy is released as light that has a specific wavelength. Each different move from a particular energy level to a lower energy level will release light of a different wavelength.

Bohr developed an equation to calculate all of the possible energies of the electron in a hydrogen atom. His values agreed with those calculated from the wavelengths observed in hydrogen's line-emission spectrum. In fact, his values matched with the experimental values so well that his atomic model that is described earlier was quickly accepted.



## ground state

the lowest energy state of a quantized system

### excited state

a state in which an atom has more energy than it does at its ground state



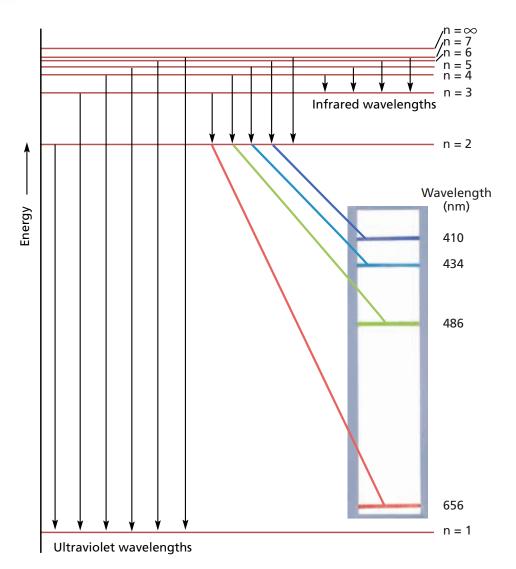
# Figure 20

An electron in a hydrogen atom can move between only certain energy states, shown as n = 1 to n = 7. In dropping from a higher energy state to a lower energy state, an electron emits a characteristic wavelength of light.

# **Light Provides Information About Electrons**

Normally, if an electron is in a state of lowest possible energy, it is in a **ground state.** If an electron gains energy, it moves to an **excited state.** An electron in an excited state will release a specific quantity of energy as it quickly "falls" back to its ground state. This energy is emitted as certain wavelengths of light, which give each element a unique line-emission spectrum.

**Figure 20** shows the wavelengths of light in a line-emission spectrum for hydrogen, through which a high-voltage current was passed. The highvoltage current may supply enough energy to move an electron from its ground state, which is represented by n = 1 in **Figure 20**, to a higher excited state for an electron in a hydrogen atom, represented by n > 1. Eventually, the electron will lose energy and return to a lower energy level. For example, the electron may fall from the n = 7 energy level to the n = 3 energy level. Notice in **Figure 20** that when this drop happens, the electron emits a wavelength of infrared light. An electron in the n = 6 energy level can also fall to the n = 2 energy level. In this case, the electron emits a violet light, which has a shorter wavelength than infrared light does.



Tabl	le 5 Qu	antum Numbers of	the First 30 A	tomic Orbitals
n	1	m	Orbital name	Number of orbitals
1	0	0	1 <i>s</i>	1
2	0	0	2 <i>s</i>	1
2	1	-1, 0, 1	2 <i>p</i>	3
3	0	0	35	1
3	1	-1, 0, 1	3р	3
3	2	-2, -1, 0, 1, 2	3 <i>d</i>	5
4	0	0	4 <i>s</i>	1
4	1	-1, 0, 1	4 <i>p</i>	3
4	2	-2, -1, 0, 1, 2	4 <i>d</i>	5
4	3	-3, -2, -1, 0, 1, 2, 3	4 <i>f</i>	7

# **Quantum Numbers**

The present-day model of the atom, in which electrons are located in orbitals, is also known as the *quantum model*. According to this model, electrons within an energy level are located in orbitals, regions of high probability for finding a particular electron. However, the model does not explain how the electrons move about the nucleus to create these regions.

To define the region in which electrons can be found, scientists have assigned four **quantum numbers** to each electron. **Table 5** lists the quantum numbers for the first 30 atomic orbitals. The *principal quantum number*, symbolized by n, indicates the main energy level occupied by the electron. Values of n are positive integers, such as 1, 2, 3, and 4. As n increases, the electron's distance from the nucleus and the electron's energy increases.

The main energy levels can be divided into sublevels. These sublevels are represented by the *angular momentum quantum number*, *l*. This quantum number indicates the shape or type of orbital that corresponds to a particular sublevel. Chemists use a letter code for this quantum number. A quantum number l = 0 corresponds to an *s* orbital, l = 1 to a *p* orbital, l = 2 to a *d* orbital, and l = 3 to an *f* orbital. For example, an orbital with n = 3 and l = 1 is called a 3*p* orbital, and an electron occupying that orbital is called a 3*p* electron.

The magnetic quantum number, symbolized by m, is a subset of the l quantum number. It also indicates the numbers and orientations of orbitals around the nucleus. The value of m takes whole-number values, depending on the value of l. The number of orbitals includes one s orbital, three p orbitals, five d orbitals, and seven f orbitals.

The *spin quantum number*, symbolized by  $+\frac{1}{2}$  or  $-\frac{1}{2}$  ( $\uparrow$  or  $\downarrow$ ), indicates the orientation of an electron's magnetic field relative to an outside magnetic field. A single orbital can hold a maximum of two electrons, which must have opposite spins.

#### quantum number

a number that specifies the properties of electrons

## Pauli exclusion principle

the principle that states that two particles of a certain class cannot be in the exact same energy state

### electron configuration

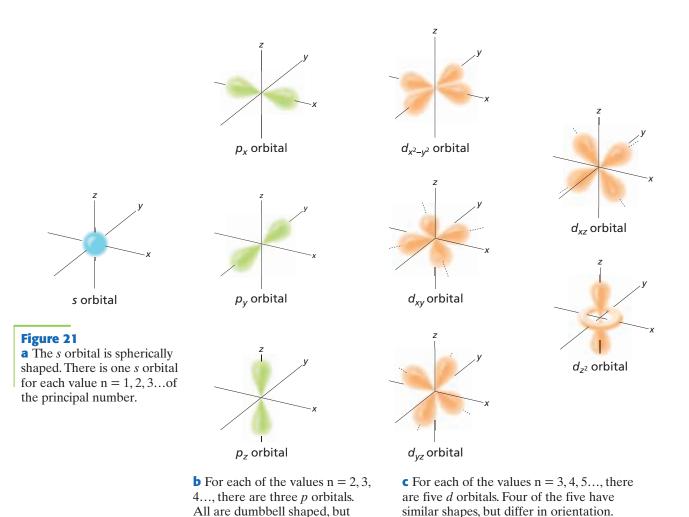
the arrangement of electrons in an atom

# **Electron Configurations**

Figure 21 shows the shapes and orientations of the *s*, *p*, and *d* orbitals. Each orbital that is shown can hold a maximum of two electrons. The discovery that two, but no more than two, electrons can occupy a single orbital was made in 1925 by the German chemist Wolfgang Pauli. This rule is known as the **Pauli exclusion principle.** 

Another way of stating the Pauli exclusion principle is that no two electrons in the same atom can have the same four quantum numbers. The two electrons can have the same value of n by being in the same main energy level. These two electrons can also have the same value of l by being in orbitals that have the same shape. And, these two electrons may have the same value of m by being in the same orbital. But these two electrons cannot have the same spin quantum number. If one electron has the value of  $+\frac{1}{2}$ , then the other electron must have the value of  $-\frac{1}{2}$ .

The arrangement of electrons in an atom is usually shown by writing an **electron configuration.** Like all systems in nature, electrons in atoms tend to assume arrangements that have the lowest possible energies. An electron configuration of an atom shows the lowest-energy arrangement of the electrons for the element.



they differ in orientation.

# An Electron Occupies the Lowest Energy Level Available

The Pauli exclusion principle is one rule to help you write an electron configuration for an atom. Another rule is the aufbau principle. *Aufbau* is the German word for "building up." The **aufbau principle** states that electrons fill orbitals that have the lowest energy first.

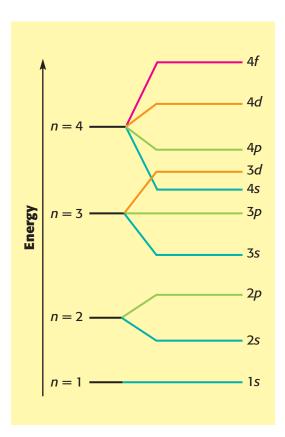
Recall that the smaller the principal quantum number, the lower the energy. But within an energy level, the smaller the l quantum number, the lower the energy. Recall that chemists use letters to represent the l quantum number. So, the order in which the orbitals are filled matches the order of energies, which starts out as follows:

$$1s < 2s < 2p < 3s < 3p$$

After this point, the order is less obvious. Figure 22 shows that the energy of the 3d orbitals is slightly higher than the energy of the 4s orbitals. As a result, the order in which the orbitals are filled is as follows:

Additional irregularities occur at higher energy levels.

Can you determine which orbitals electrons of a carbon atom occupy? Two electrons occupy the 1s orbital, two electrons occupy the 2s orbital, and two electrons occupy the 2p orbitals. Now try the same exercise for titanium. Two electrons occupy the 1s orbital, two electrons occupy the 2s orbital, six electrons occupy the 2p orbitals, two electrons occupy the 3s orbital, six electrons occupy the 3p orbitals, two electrons occupy the 3d orbital, and two electrons occupy the 4s orbitals.



#### Figure 22

This diagram illustrates how the energy of orbitals can overlap such that 4*s* fills before 3*d*.

## aufbau principle

the principle that states that the structure of each successive element is obtained by adding one proton to the nucleus of the atom and one electron to the lowest-energy orbital that is available

# **An Electron Configuration Is a Shorthand Notation**

Based on the quantum model of the atom, the arrangement of the electrons around the nucleus can be shown by the nucleus's electron configuration. For example, sulfur has sixteen electrons. Its electron configuration is written as  $1s^22s^22p^63s^23p^4$ . This line of symbols tells us about these sixteen electrons. Two electrons are in the 1s orbital, two electrons are in the 2s orbital, six electrons are in the 2p orbitals, two electrons are in the 3s orbital, and four electrons are in the 3p orbitals.

Each element's configuration builds on the previous elements' configurations. To save space, one can write this configuration by using a configuration of a noble gas. The noble gas electron configurations that are often used are the configurations of neon, argon, krypton, and xenon. The neon atom's configuration is  $1s^22s^22p^6$ , so the electron configuration of sulfur is written as shown below.

[Ne] 
$$3s^2 3p^2$$

Does an electron enter the first 3p orbital to pair with a single electron that is already there? Or does the electron fill another 3p orbital? According to Hund's rule, the second answer is correct. **Hund's rule** states that orbitals of the same n and l quantum numbers are each occupied by one electron before any pairing occurs. For example, sulfur's configuration is shown by the *orbital diagram* below. Electrons are represented by arrows. Note that an electron fills another orbital before the electron occupies an orbital that occupied.

$$\underbrace{\uparrow\downarrow}_{1s} \underbrace{\uparrow\downarrow}_{2s} \underbrace{\uparrow\downarrow}_{2p} \underbrace{\uparrow\downarrow}_{2p} \underbrace{\uparrow\downarrow}_{3s} \underbrace{\uparrow\downarrow}_{3p} \underbrace{\uparrow\downarrow}_{3p} \underbrace{\uparrow\downarrow}_{3p}$$

# Hund's rule

the rule that states that for an atom in the ground state, the number of unpaired electrons is the maximum possible and these unpaired electrons have the same spin

# SAMPLE PROBLEM C

# Writing Electron Configurations

Write the electron configuration for an atom whose atomic number is 20.

# 1 Gather information.

• The atomic number of the element is 20.

# **2** Plan your work.

- The atomic number represents the number of protons in an atom.
- The number of protons must equal the number of electrons in an atom.
- Write the electron configuration for that number of electrons by following the Pauli exclusion principle and the aufbau principle.
- A noble gas configuration can be used to write this configuration.

# **PRACTICE HINT**

Remember that an *s* orbital holds 2 electrons, three *p* orbitals hold 6 electrons, and five *d* orbitals hold 10 electrons.

# **3** Calculate.

- *atomic number = number of protons = number of electrons = 20*
- According to the aufbau principle, the order of orbital filling is 1*s*, 2*s*, 2*p*, 3*s*, 3*p*, 4*s*, 3*d*, 4*p*, and so on.
- The electron configuration for an atom of this element is written as follows:

$$1s^2 2s^2 2p^6 3s^2 3p^6 4s^2$$

• This electron configuration can be abbreviated as follows:

 $[Ar]4s^2$ 

# **4** Verify your results.

• The sum of the superscripts is (2 + 2 + 6 + 2 + 6 + 2) = 20. Therefore, all 20 electrons are included in the electron configuration.

# PRACTICE

Write the electron configuration for an atom of an element whose atomic number is 8.

**2** Write the electron configuration for an atom that has 17 electrons.



# **3** Section Review

# **UNDERSTANDING KEY IDEAS**

- **1.** How does Bohr's model of the atom differ from Rutherford's?
- **2.** What happens when an electron returns to its ground state from its excited state?
- **3.** What does *n* represent in the quantum model of electrons in atoms?

# **PRACTICE PROBLEMS**

- **4.** What is the atomic number of an element whose atom has the following electron configuration:  $1s^22s^22p^63s^23p^63d^24s^2$ ?
- **5.** Write the electron configuration for an atom that has 13 electrons.
- **6.** Write the electron configuration for an atom that has 33 electrons.

**7.** How many orbitals are completely filled in an atom whose electron configuration is  $1s^22s^22p^63s^1$ ?

# **CRITICAL THINKING**

- **8.** Use the Pauli exclusion principle or the aufbau principle to explain why the following electron configurations are incorrect:
  - **a.**  $1s^2 2s^3 2p^6 3s^1$
  - **b.**  $1s^2 2s^2 2p^5 3s^1$
- **9.** Why is a shorter wavelength of light emitted when an electron "falls" from n = 4 to n = 1 than when an electron "falls" from n = 2 to n = 1?
- **10.** Calculate the maximum number of electrons that can occupy the third principal energy level.
- **11.** Why do electrons fill the 4*s* orbital before they start to occupy the 3*d* orbital?

# S E C T I O N



# **Counting Atoms**

# **Key Terms**

- atomic mass
- mole
- molar mass
- Avogadro's number

# **O**BJECTIVES

- **Compare** the quantities and units for atomic mass with those for molar mass.
- **Define** *mole,* and explain why this unit is used to count atoms.

**Calculate** either mass with molar mass or number with Avogadro's number given an amount in moles.

# **Atomic Mass**

You would not expect something as small as an atom to have much mass. For example, copper atoms have an average mass of only  $1.0552 \times 10^{-25}$  kg.

Each penny in **Figure 23** has an average mass of  $3.13 \times 10^{-3}$  kg and contains copper. How many copper atoms are there in one penny? Assuming that a penny is pure copper, you can find the number of copper atoms by dividing the mass of the penny by the average mass of a single copper atom or by using the following conversion factor:

1 atom Cu/1.0552 × 10<sup>-25</sup> kg 3.13 × 10<sup>-3</sup> kg ×  $\frac{1 \text{ atom Cu}}{1.0552 \times 10^{-25} \text{ kg}}$  = 2.97 × 10<sup>22</sup> Cu atoms

# **Masses of Atoms Are Expressed in Atomic Mass Units**

Obviously, atoms are so small that the gram is not a very convenient unit for expressing their masses. Even the picogram  $(10^{-12} \text{ g})$  is not very useful. A special mass unit is used to express **atomic mass**. This unit has two names—the atomic mass unit (amu) and the Dalton (Da). In this book, *atomic mass unit* will be used.

But how can you tell what the atomic mass of a specific atom is? When the atomic mass unit was first set up, an atom's mass number was supposed to be the same as the atom's mass in atomic mass units. Mass number and atomic mass units would be the same because a proton and a neutron each have a mass of about 1.0 amu.

For example, a copper-63 atom has an atomic mass of 62.940. A copper-65 atom has an atomic mass of 64.928. (The slight differences from exact values will be discussed in later chapters.)

Another way to determine atomic mass is to check a periodic table, such as the one on the inside cover of this book. The mass shown is an average of the atomic masses of the naturally occurring isotopes. For this reason, copper is listed as 63.546 instead of 62.940 or 64.928.

# atomic mass

the mass of an atom expressed in atomic mass units

# Figure 23

These pennies are made mostly of copper atoms. Each copper atom has an average mass of  $1.0552 \times 10^{-25}$  kg.



# Introduction to the Mole

Most samples of elements have great numbers of atoms. To make working with these numbers easier, chemists created a new unit called the *mole* (mol). A **mole** is defined as the number of atoms in exactly 12 grams of carbon-12. The mole is the SI unit for the amount of a substance.

Chemists use the mole as a counting unit, just as you use the dozen as a counting unit. Instead of asking for 12 eggs, you ask for 1 dozen eggs. Similarly, chemists refer to 1 mol of carbon or 2 mol of iron.

To convert between moles and grams, chemists use the molar mass of a substance. The **molar mass** of an element is the mass in grams of one mole of the element. Molar mass has the unit grams per mol (g/mol). The mass in grams of 1 mol of an element is numerically equal to the element's atomic mass from the periodic table in atomic mass units. For example, the atomic mass of copper to two decimal places is 63.55 amu. Therefore, the molar mass of copper is 63.55 g/mol. **Skills Toolkit 1** shows how to convert between moles and mass in grams using molar mass.

Scientists have also determined the number of particles present in 1 mol of a substance, called **Avogadro's number.** One mole of pure substance contains  $6.022 \ 1367 \times 10^{23}$  particles. To get some idea of how large Avogadro's number is, imagine that every living person on Earth (about 6 billion people) started counting the number of atoms of 1 mol C. If each person counted nonstop at a rate of one atom per second, it would take over 3 million years to count every atom.

Avogadro's number may be used to count any kind of particle, including atoms and molecules. For calculations in this book, Avogadro's number will be rounded to  $6.022 \times 10^{23}$  particles per mole. **Skills Toolkit 2** shows how to use Avogadro's number to convert between amount in moles and the number of particles.

### mole

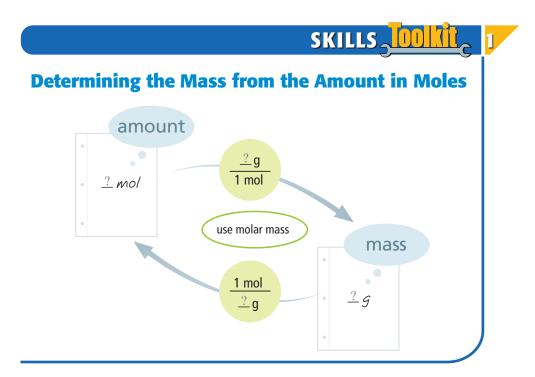
the SI base unit used to measure the amount of a substance whose number of particles is the same as the number of atoms in 12 g of carbon-12

#### molar mass

the mass in grams of 1 mol of a substance

#### Avogadro's number

 $6.022 \times 10^{23}$ , the number of atoms or molecules in 1 mol



# SAMPLE PROBLEM D

# **Converting from Amount in Moles to Mass**

Determine the mass in grams of 3.50 mol of copper.

# Gather information.

- amount of Cu = 3.50 mol
- mass of Cu = ? g Cu
- molar mass of Cu = 63.55 g

# 2 Plan your work.

• First, make a set-up that shows what is given and what is desired.

$$3.50 \text{ mol Cu} \times ? = ? g \text{ Cu}$$

• Use a conversion factor that has g Cu in the numerator and mol Cu in the denominator.

$$3.50 \text{ mol } \text{Cu} \times \frac{? \text{ g Cu}}{1 \text{ mol } \text{Cu}} = ? \text{ g Cu}$$

# **3** Calculate.

• The correct conversion factor is the molar mass of Cu, 63.55 g/mol. Place the molar mass in the equation, and calculate the answer. Use the periodic table in this book to find mass numbers of elements.

$$3.50 \text{ mol } \text{Cu} \times \frac{63.55 \text{ g } \text{Cu}}{1 \text{ mol } \text{Cu}} = 222 \text{ g } \text{Cu}$$

# **4** Verify your results.

• To verify that the answer of 222 g is correct, find the number of moles of 222 g of copper.

$$222 \text{ g of } \text{Cu} \times \frac{1 \text{ mol } \text{Cu}}{63.55 \text{ g } \text{Cu}} = 3.49 \text{ mol } \text{Cu}$$

The amount of 3.49 mol is close to the 3.50 mol, so the answer of 222 g is reasonable.

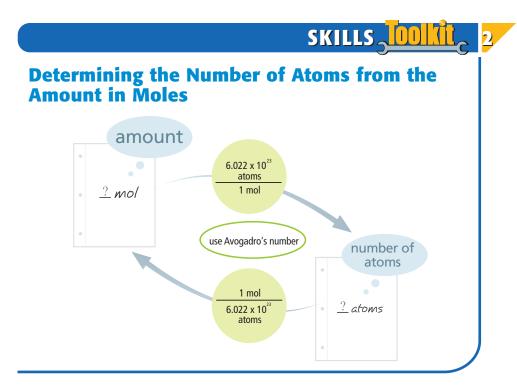
# PRACTICE



- 1) What is the mass in grams of 1.00 mol of uranium?
- **2** What is the mass in grams of 0.0050 mol of uranium?
- 3 Calculate the number of moles of 0.850 g of hydrogen atoms. What is the mass in grams of 0.850 mol of hydrogen atoms?
- Calculate the mass in grams of 2.3456 mol of lead. Calculate the number of moles of 2.3456 g of lead.

# **PRACTICE HINT**

For elements and compounds, the mass will always be a number that is greater than the number of moles.



# SAMPLE PROBLEM E

# **Converting from Amount in Moles to Number of Atoms**

Determine the number of atoms in 0.30 mol of fluorine atoms.

# **1** Gather information.

• amount of F = 0.30 mol

• number of atoms of F = ?

# 2 Plan your work.

• To determine the number of atoms, select the conversion factor that will take you from the amount in moles to the number of atoms. amount (mol)  $\times 6.022 \times 10^{23}$  atoms/mol = number of atoms

# **3** Calculate.

 $0.30 \text{ mot } F \times \frac{6.022 \times 10^{23} \text{ F atoms}}{1 \text{ mot } F} = 1.8 \times 10^{23} \text{ F atoms}$ 

# **4** Verify your results.

• The answer has units that are requested in the problem. The answer is also less than  $6.022 \times 10^{23}$  atoms, which makes sense because you started with less than 1 mol.

2 How many moles of silver are represented by 2.888 × 10<sup>23</sup> atoms?
3 How many moles of osmium are represented by 3.5 × 10<sup>23</sup> atoms?

# PRACTICE

PROBLEM SOLVENG STOLE

**PRACTICE HINT** 

Make sure to select the correct conversion factor

so that units cancel to

the answer.

give the unit required in

1 How many atoms are in 0.70 mol of iron?



# Figure 24

Carbon, which composes diamond, is the basis for the atomic mass scale that is used today.

# **Chemists and Physicists Agree on a Standard**

The atomic mass unit has been defined in a number of different ways over the years. Originally, atomic masses expressed the ratio of the mass of an atom to the mass of a hydrogen atom. Using hydrogen as the standard turned out to be inconvenient because hydrogen does not react with many elements. Early chemists determined atomic masses by comparing how much of one element reacted with another element.

Because oxygen combines with almost all other elements, oxygen became the standard of comparison. The atomic mass of oxygen was defined as exactly 16, and the atomic masses of the other elements were based on this standard. But this choice also led to difficulties. Oxygen exists as three isotopes. Physicists based their atomic masses on the assignment of 16.0000 as the mass of the most common oxygen isotope. Chemists, on the other hand, decided that 16.0000 should be the average mass of all oxygen isotopes, weighted according to the abundance of each isotope. So, to a physicist, the atomic mass of fluorine was 19.0044, but to a chemist, it was 18.9991.

Finally, in 1962, a conference of chemists and physicists agreed on a scale based on an isotope of carbon. Carbon is shown in **Figure 24**. Used by all scientists today, this scale defines the atomic mass unit as exactly one-twelfth of the mass of one carbon-12 atom. As a result, one atomic mass unit is equal to  $1.6005402 \times 10^{-27}$  kg. The mass of an atom is indeed quite small.

# Output Section Review

# **UNDERSTANDING KEY IDEAS**

- **1.** What is atomic mass?
- **2.** What is the SI unit for the amount of a substance that contains as many particles as there are atoms in exactly 12 grams of carbon-12?
- **3.** Which atom is used today as the standard for the atomic mass scale?
- 4. What unit is used for molar mass?
- **5.** How many particles are present in 1 mol of a pure substance?

# **PRACTICE PROBLEMS**

6. Convert  $3.01 \times 10^{23}$  atoms of silicon to moles of silicon.

- **7.** How many atoms are present in 4.0 mol of sodium?
- **8.** How many moles are represented by 118 g of cobalt? Cobalt has an atomic mass of 58.93 amu.
- **9.** How many moles are represented by 250 g of platinum?
- **10.** Convert 0.20 mol of boron into grams of boron. How many atoms are present?

# **CRITICAL THINKING**

- **11.** What is the molar mass of an element?
- **12.** How is the mass in grams of an element converted to amount in moles?
- **13.** How is the mass in grams of an element converted to number of atoms?

BERYLLIUM

Where Is Be? Earth's crust: 0.005% by mass



# Beryllium 9.012 182 [He]2s<sup>2</sup>

# **Beryllium: An Uncommon Element**

Although it is an uncommon element, beryllium has a number of properties that make it very useful. Beryllium has a relatively high melting point (1278°C) and is an excellent conductor of energy as heat and electrical energy. Beryllium transmits X rays extremely well and is therefore used to make "windows" for X-ray devices. All compounds of beryllium are toxic to humans. People who experience prolonged exposure to beryllium dust may contract berylliosis, a disease that can lead to severe lung damage and even death.

# **Industrial Uses**

- The addition of 2% beryllium to copper forms an alloy that is six times stronger than copper is. This alloy is used for nonsparking tools, critical moving parts in jet engines, and components in precision equipment.
- Beryllium is used in nuclear reactors as a neutron reflector and as an alloy with the fuel elements.

**Real-World Connection** Emerald and aquamarine are precious forms of the mineral beryl,  $Be_3Al_2(SiO_3)_6$ .





Crystals of pure beryllium look very different from the combined form of beryllium in an emerald.

**1828:** F. Wöhler of Germany gives beryllium its name after he and W. Bussy of France simultaneously isolate the pure metal.

# **1926:** M. G. Corson of the United States discovers that beryllium can be used to age-harden copper-nickel alloys.

# 1800

**A Brief History** 

**1798:** R. J. Haüy, a French mineralogist, observes that emeralds and beryl have the same optical properties and therefore the same chemical composition.

**1898:** P. Lebeau discovers a method of extracting high-purity beryllium by using an electrolytic process.

1900

**1942:** A Ra-Be source provides the neutrons for Fermi's studies. These studies lead to the construction of a nuclear reactor.

# Questions

- **1.** Research how the beryllium and copper alloy is made and what types of equipment are made of this alloy.
- 2. Research how beryllium is used in nuclear reactors.
- **3.** Research berylliosis and use the information to make a medical information brochure. Be sure to include symptoms, causes, and risk factors in your report.



Atoms and Moles

# CHAPTER HIGHLIGHTS

# **KEY IDEAS**

# SECTION ONE Substances Are Made of Atoms

- Three laws support the existence of atoms: the law of definite proportions, the law of conservation of mass, and the law of multiple proportions.
- Dalton's atomic theory contains five basic principles, some of which have been modified.

# SECTION TWO Structure of Atoms

- Protons, particles that have a positive charge, and neutrons, particles that have a neutral charge, make up the nuclei of most atoms.
- Electrons, particles that have a negative charge and very little mass, occupy the region around the nucleus.
- The atomic number of an atom is the number of protons the atom has. The mass number of an atom is the number of protons plus the number of neutrons.
- Isotopes are atoms that have the same number of protons but different numbers of neutrons.

# **SECTION THREE** Electron Configuration

- The quantum model describes the probability of locating an electron at any place.
- Each electron is assigned four quantum numbers that describe it. No two electrons of an atom can have the same four quantum numbers.
- The electron configuration of an atom reveals the number of electrons an atom has.

# **SECTION FOUR** Counting Atoms

- The masses of atoms are expressed in atomic mass units (amu). The mass of an atom of the carbon-12 isotope is defined as exactly 12 atomic mass units.
- The mole is the SI unit for the amount of a substance that contains as many particles as there are atoms in exactly 12 grams of carbon-12.
- Avogadro's number,  $6.022 \times 10^{23}$  particles per mole, is the number of particles in a mole.

# KEY TERMS

law of definite proportions law of conservation of mass law of multiple proportions

electron nucleus proton neutron atomic number mass number isotope

orbital electromagnetic spectrum ground state excited state quantum number Pauli exclusion principle electron configuration aufbau principle Hund's rule

atomic mass mole molar mass Avogadro's number

### **KEY SKILLS**

**Determining the Number of Particles in an Atom** Sample Problem A p. 86 **Determining the Number of Particles in Isotopes** Sample Problem B p. 89

**Writing Electron Configurations** Sample Problem C p. 98 **Converting Amount in Moles to Mass** Skills Toolkit 1 p. 101 Sample Problem D p. 102

**Converting Amount in Moles to Number of Atoms** Skills Toolkit 2 p. 103 Sample Problem E p. 103

# CHAPTER REVIEW

# **USING KEY TERMS**

- **1.** Define *isotope*.
- **2.** What are neutrons?
- **3.** State the Pauli exclusion principle.
- 4. What is a cathode?
- 5. Define mass number.
- **6.** What is a line-emission spectrum?
- 7. Define ground state.
- 8. Define mole.
- 9. State the law of definite proportions.
- **10.** What is an orbital?
- **11.** What is an electron configuration?

# **UNDERSTANDING KEY IDEAS**

# **Substances Are Made of Atoms**

- **12.** What law is illustrated by the fact that ice, water, and steam consist of 88.8% oxygen and 11.2% hydrogen by mass?
- **13.** What law is shown by the fact that the mass of carbon dioxide, which forms as a product of a reaction between oxygen and carbon, equals the combined masses of the carbon and oxygen that reacted?
- **14.** Of the five parts of Dalton's atomic theory, which one(s) have been modified?

# **Structure of Atoms**

- **15.** How were atomic models developed given that no one had seen an atom?
- **16.** Why are atomic numbers always whole numbers?

**17.** If all protons have positive charges, how can any atomic nucleus be stable?

3

**18.** What observation did Thomson make to suggest that an electron has a negative electric charge?

# **Electron Configuration**

- **19.** How do you use the aufbau principle when you create an electron configuration?
- **20.** Explain what is required to move an electron from the ground state to an excited state.
- **21.** Why can a *p* sublevel hold six electrons while the *s* sublevel can hold no more than two electrons?
- **22.** What do electrons and light have in common?
- **23.** How are the frequency and wavelength of light related?
- **24.** Why does an electron occupy the 4*s* orbital before the 3*d* orbital?
- **25.** The element sulfur has an electron configuration of  $1s^22s^22p^63s^23p^4$ . **a.** What does the superscript 6 refer to?
  - **b.** What does the letter *s* refer to?
  - **c.** What does the coefficient 3 refer to?

# **Counting Atoms**

- **26**. What is a mole? How is a mole related to Avogadro's number?
- **27.** What significance does carbon-12 have in terms of atomic mass?
- **28.** If the mass of a gold atom is 196.97 amu, what is the atom's molar mass?
- **29.** What advantage is gained by using the mole as a unit when working with atoms?

# **PRACTICE PROBLEMS**

#### PROBLEM SOLVING SKILL

# **Sample Problem A** Determining the Number of Particles in an Atom

- **30.** Calculate the number of neutrons of the atom whose atomic number is 42 and whose mass number is 96.
- **31.** How many electrons are present in an atom of mercury whose atomic number is 80 and whose mass number is 201?
- **32.** Calculate the number of protons of the atom whose mass number is 19 and whose number of neutrons is 10.
- **33.** Calculate the number of electrons of the atom whose mass number is 75 and whose number of neutrons is 42.

# **Sample Problem B** Determining the Number of Particles in Isotopes

- **34.** Write nuclear symbols for isotopes of uranium that have the following numbers of neutrons. The atomic number of uranium is 92.
  - **a.** 142 neutrons
  - **b.** 143 neutrons
  - **c.** 146 neutrons
- **35.** Copy and complete the following table concerning the three isotopes of silicon, whose atomic number is 14.

lsotope	Number of protons	Number of electrons	Number of neutrons
Si-28			
Si-29			
Si-30			

- **36.** Write the symbol for two isotopes of carbon. Both isotopes have six protons. One isotope has six neutrons, while the other has seven neutrons.
- **37.** All barium atoms have 56 protons. One isotope of barium has 74 neutrons, and another isotope has 81 neutrons. Write the symbols for these two isotopes of barium.

# Sample Problem C Writing Electron Configurations

- **38.** Write the electron configuration for nickel, whose atomic number is 28. Remember that the 4s orbital has lower energy than the 3d orbital does and that the *d* sublevel can hold a maximum of 10 electrons.
- **39.** Write the electron configuration of germanium whose atomic number is 32.
- **40.** How many orbitals are completely filled in an atom that has 12 electrons? The electron configuration is  $1s^2 2s^2 2p^6 3s^2$ .
- **41.** How many orbitals are completely filled in an atom of an element whose atomic number is 18?

# Sample Problem D Converting Amount in Moles to Mass

- **42.** How many moles are represented by each of the following.
  - **a.** 11.5 g Na which has an atomic mass of 22.99 amu
  - **b.** 150 g S which has an atomic mass of 32.07 amu
  - **c.** 5.87 g Ni which has an atomic mass of 58.69 amu
- **43.** Determine the mass in grams represented by 2.50 mol tellurium.
- **44.** What is the mass in grams of 0.0050 mol of hydrogen atoms?


# Sample Problem E Converting Amount in Moles to Number of Atoms

- **45.** Calculate the number of atoms in 2.0 g of hydrogen atoms. The atomic mass of hydrogen is 1.01 amu.
- **46.** Calculate the number of atoms present in each of the following:
  - **a.** 2 mol Fe
  - **b.** 40.1 g Ca, which has an atomic mass of 40.08 amu
  - **c.** 4.5 mol of boron-11

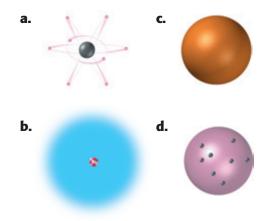
**47.** How many mol of potassium are represented by  $7.85 \times 10^{23}$  potassium atoms?

# **MIXED REVIEW**

**48.** In the diagram below, indicate which subatomic particles would be found in areas *a* and *b*.



- **49.** What mass of silver, Ag, which has an atomic mass of 107.87 amu, contains the same number of atoms contained in 10.0 g of boron, B, which has an atomic mass of 10.81 amu?
- 50. Hydrogen's only electron occupies the 1s orbital but can be excited to a 4p orbital. List all of the orbitals that this electron can occupy as it "falls."
- **51.** What is the electron configuration of zinc?
- **52.** Identify the scientists who proposed each of the models illustrated below.



**53.** How many atoms are in 0.75 moles of neptunium?

- **54.** How did the results of the gold foil experiment lead Rutherford to recognize the existence of atomic nuclei?
- **55.** Explain why atoms are neutral.
- 56. Explain Coulomb's law.
- **57.** Determine the mass in kilograms of 5.50 mol of iron, Fe.
- 58. What is Avogadro's number?
- **59.** How many moles are present in 11 g of silicon? how many atoms?
- **60.** Suppose an atom has a mass of 11 amu and has five electrons. What is this atom's atomic number?
- **61.** Explain why different atoms of the same element always have the same atomic number but can have different mass numbers.
- **62.** What does an element's molar mass tell you about the element?
- **63.** A pure gold bar is made of 19.55 mol of gold. What is the mass of the bar in grams?
- **64.** Write the electron configuration of phosphorus.
- **65.** What are the charges of an electron, a proton, and a neutron?
- **66.** An advertising sign gives off red and green light.

a. Which light has higher energy?

- **b.** One of the colors has a wavelength of 680 nm and the other has a wavelength of 500. Which color has which wavelength?
- **67.** Can a stable atom have an orbital which has three electrons? Explain your answer.

# **CRITICAL THINKING**

**68.** Predict what Rutherford might have observed if he had bombarded copper metal instead of gold metal with alpha particles. The atomic numbers of copper and gold are 29 and 79, respectively.

- **69.** Identify the law that explains why a water molecule in a raindrop falling on Phoenix, Arizona, and a water molecule in the Nile River in Egypt are both made of two hydrogen atoms for every oxygen atom.
- **70.** Which of Dalton's principles is contradicted by a doctor using radioisotopes to trace chemicals in the body?
- **71.** For hundreds of years, alchemists searched for ways to turn various metals into gold. How would the structure of an atom of  ${}^{202}_{80}$ Hg (mercury) have to be changed for the atom to become an atom of  ${}^{197}_{79}$ Au (gold)?
- **72.** How are quantum numbers like an address? How are they different from an address?
- **73.** Which has more atoms: 3.0 g of iron, Fe, or 2.0 grams of sulfur, S?
- **74.** Predict which isotope of nitrogen is more commonly found, nitrogen-14 or nitrogen-15.
- **75.** Suppose you have only 1.9 g of sulfur for an experiment and you must do three trials using 0.030 mol of S each time. Do you have enough sulfur?
- **76.** How many orbitals in an atom can have the following designation?
  - **a.** 4p
  - **b.** 7*s*
  - **c.** 5d
- **77.** Explain why that if n = 2, l cannot be 2.
- **78.** Write the electron configuration of tin.
- **79.** Many elements exist as polyatomic molecules. Use atomic masses to calculate the molecular masses of the following:
  - **a.** O<sub>2</sub>
  - **b.** P<sub>4</sub>
  - c.  $S_8$
- **80.** What do the electron configurations of neon, argon, krypton, xenon, and radon have in common?

- 81. The magnetic properties of an element depend on the number of unpaired electrons it has. Explain why iron, Fe, is highly magnetic but neon, Ne, is not.
- **82.** Answer the following regarding electron configurations of atoms in the fourth period of the periodic table.
  - **a.** Which orbitals are filled by transition metals?
  - **b.** Which orbitals are filled by nonmetals?

# **ALTERNATIVE ASSESSMENT**

- **83.** So-called neon signs actually contain a variety of gases. Research the different substances used for these signs. Design your own sign on paper, and identify which gases you would use to achieve the desired color scheme.
- **84.** Research several elements whose symbols are inconsistent with their English names. Some examples include silver, Ag; gold, Au; and mercury, Hg. Compare the origin of these names with the origin of the symbols.
- **85.** Research the development of the scanning tunneling microscope, which can be used to make images of atoms. Find out what information about the structure of atoms these microscopes have provided.
- **86.** Select one of the essential elements. Check your school library or the Internet for details about the role of each element in the human body and for any guidelines and recommendations about the element.

# **CONCEPT MAPPING**

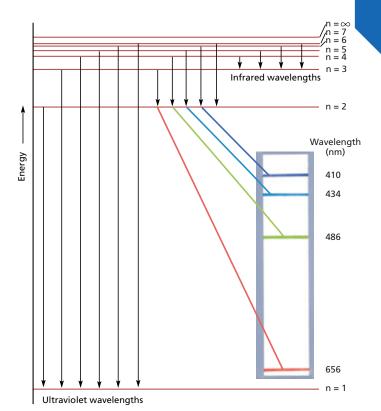


**87.** Use the following terms to create a concept map: *proton, atomic number, atomic theory, orbital,* and *electron.* 

# FOCUS ON GRAPHING

Study the graph below, and answer the questions that follow. For help in interpreting graphs, see Appendix B, "Study Skills for Chemistry."

- **88.** What represents the ground state in this diagram?
- **89.** Which energy-level changes can be detected by the unaided eye?
- **90.** Does infrared light have more energy than ultraviolet light? Why or why not?
- **91.** Which energy levels represent a hydrogen electron in an excited state?
- **92.** What does the energy level labeled " $n = \infty$ " represent?
- **93.** If an electron is beyond the  $n = \infty$  level, is the electron a part of the hydrogen atom?





# 94. Graphing Calculator

Calculate Numbers of Protons, Electrons, and Neutrons.

A graphing calculator can run a program that calculates the numbers of protons, electrons, and neutrons given the atomic mass and numbers for an atom. For example, given a calcium-40 atom, you will calculate the numbers of protons, electrons, and neutrons in the atom.

**Go to Appendix C.** If you are using a TI-83 Plus, you can download the program

NUMBER and data and can run the application as directed. If you are using another calculator, your teacher will provide you with keystrokes and data sets to use. After you have run the program, answer the questions below.

- **a.** Which element has the most protons?
- **b.** How many neutrons does mercury-201 have?
- **c.** Carbon-12 and carbon-14 have the same atomic number. Do they have the same number of neutrons? Why or why not?

# **STANDARDIZED TEST PREP**



# UNDERSTANDING CONCEPTS

Directions (1-3): For each question, write on a separate sheet of paper the letter of the correct answer.



Which of the following represents an electron configuration of a calcium atom, whose atomic number is 20?

**A.**  $1s^2 2s^2 2p^6 3s^2 3p^6 4s^2$ 

- **B.**  $1s^2 2s^2 2p^6 3s^2 3p^6 4s^3$
- **C.**  $1s^2 2s^2 2p^6 3s^1 3p^6 4s^2 3d^1$
- **D.**  $1s^22s^22p^63s^23d^8$
- 2 Which of these is always equal to the number of protons in an atom?
  - **F.** the mass number
  - **G.** the number of isotopes
  - **H.** the number of neutrons
  - **I.** the number of electrons
- 3 Which of these events occurs when an electron in an excited state returns to its ground state?
  - **A.** Light energy is emitted.
  - **B.** Energy is absorbed by the atom.
  - **C.** The atom undergoes spontaneous decay.
  - **D.** The charge increases because an electron is added.

# Directions (4–6): For each question, write a short response.

What is the electron configuration of bromine, whose atomic number is 35?

- 5 Electrons do not always act like particles. What electron behavior did de Broglie observe, and what evidence did he use to support his ideas?
- 6 Only materials with unpaired electrons can exhibit magnetic properties. Can the element xenon be highly magnetic? Explain.

# **READING SKILLS**

Directions (7–9): Read the passage below. Then answer the questions.

Although there is no detector that allows us to see the inside of an atom, scientists infer its structure from the properties of its components. Rutherford's model shows electrons orbiting the nucleus like planets around the sun. In Bohr's model the electrons travel around the nucleus in specific energy levels. According to the current model, electron orbitals do not have sharp boundaries and the electrons are portrayed as a cloud.

7 The model of the atom has changed over time because

- **F.** earlier models were proven to be wrong
- G. electrons do not revolve around the nucleus
- H. as new properties of atoms were discovered, models had to be revised to account for those properties
- I. new particles were discovered, so the model had to be changed to explain how they could exist
- 8 Why do scientists need models as opposed to directly observing electrons?
  - **A.** Models can be changed.
  - **B.** There is no technology that allows direct observation of electrons.
  - **C.** The charges on the electrons and protons interfere with direct observation of the atom.
  - **D.** Scientists cannot measure the speed of electrons with sufficient accuracy to determine which model is correct.
- What would cause scientists to change the 9 current model of the atom?

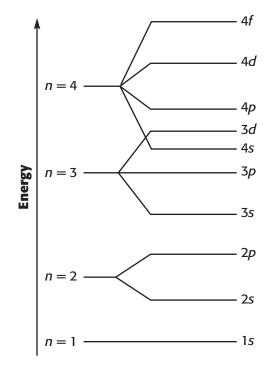
# **INTERPRETING GRAPHICS**

Directions (10-13): For each question below, record the correct answer on a separate sheet of paper.



Use the diagram below to answer questions 10 through 13.

# **Energy of Orbitals**



10 Potassium has 19 protons. According to this diagram of energy levels, what is the energy level of the most energetic electrons in a potassium atom at its ground state?

**F.** 1s **H.** 3*p* 

**G.** 3d **4***s* 



Which of these electron transitions emits the largest amount of energy?

- **A.** 2s to 3d
- **B.** 2*s* to 4*s*
- **C.** 3*d* to 2*s*
- **D.** 4s to 2s

12 Why is the 4s level below the 3d level on this chart?

- **F.** There are ten 3d electrons but only two 4s electrons.
- **G.** The 4s electrons have lower energy than the 3d electrons.
- **H.** It is just a convention to save space when drawing the chart.
- **I.** There is a smaller transition between 4s and 3p than between 4s and 3d.
- 13 The element, titanium, has two electrons in the 3*d* orbital. What is the atomic number of titanium?



To develop a shortresponse or extendedresponse answer, jot down your key ideas on a piece of scratch paper first (if allowed), then expand on these ideas to build your answer.

# CHAPTER

1

STATESTATES

# HE PERIODIC TABLE

he United States established its first mint to make silver and gold coins in Philadelphia in 1792. Some of these old gold and silver coins have become guite valuable as collector's items. An 1804 silver dollar recently sold for more than \$4 million. A silver dollar is actually 90% silver and 10% copper. Because the pure elements gold and silver are too soft to be used alone in coins, other metals are mixed with them to add strength and durability. These metals include platinum, copper, zinc, and nickel. Metals make up the majority of the elements in the periodic table.

# START-UPACTIVITY

# **SAFETY PRECAUTIONS**

# What Is a Periodic Table?

# **PROCEDURE**

- **1.** Sit in your assigned desk according to the seating chart your teacher provides.
- 2. On the blank chart your teacher gives you, jot down information about yourself-such as name, date of birth, hair color, and height—in the space that represents where you are seated.
- **3.** Find out the same information from as many people sitting around you as possible, and write that information in the corresponding spaces on the seating chart.

# **ANALYSIS**

- **1.** Looking at the information you gathered, try to identify patterns that could explain the order of people in the seating chart. If you cannot yet identify a pattern, collect more information and look again for a pattern.
- **2.** Test your pattern by gathering information from a person you did not talk to before.
- **3.** If the new information does not fit in with your pattern, reevaluate your data to come up with a new hypothesis that explains the patterns in the seating chart.

# **Pre-Reading Questions**

- Define element.
- What is the relationship between the number of protons and the number of electrons in a neutral atom?
- As electrons fill orbitals, what patterns do you notice?

# CONTENTS

# **SECTION 1**

How Are Elements **Organized?** 

# **SECTION 2**

Tour of the Periodic Table

# **SECTION 3**

Trends in the Periodic Table

# **SECTION 4**

Where Did the Elements Come From?



# S E C T I O N

# How Are Elements Organized?

# **Key Terms**

- periodic law
- valence electron
- group
- period



Refer to the chapter "The Science of Chemistry" for a definition and discussion of elements.

# **OBJECTIVES**

- **Describe** the historical development of the periodic table.
- Des
  - **Describe** the organization of the modern periodic table according to the periodic law.

# **Patterns in Element Properties**

Pure elements at room temperature and atmospheric pressure can be solids, liquids, or gases. Some elements are colorless. Others, like the ones shown in **Figure 1**, are colored. Despite the differences between elements, groups of elements share certain properties. For example, the elements lithium, sodium, potassium, rubidium, and cesium can combine with chlorine in a 1:1 ratio to form LiCl, NaCl, KCl, RbCl, and CsCl. All of these compounds are white solids that dissolve in water to form solutions that conduct electricity.

Similarly, the elements fluorine, chlorine, bromine, and iodine can combine with sodium in a 1:1 ratio to form NaF, NaCl, NaBr, and NaI. These compounds are also white solids that can dissolve in water to form solutions that conduct electricity. These examples show that even though each element is different, groups of them have much in common.



# Figure 1

The elements chlorine, bromine, and iodine, pictured from left to right, look very different from each other. But each forms a similar-looking white solid when it reacts with sodium.

# John Newlands Noticed a Periodic Pattern

Elements vary widely in their properties, but in an orderly way. In 1865, the English chemist John Newlands arranged the known elements according to their properties and in order of increasing atomic mass. He placed the elements in a table.

As he studied his arrangement, Newlands noticed that all of the elements in a given row had similar chemical and physical properties. Because these properties seemed to repeat every eight elements, Newlands called this pattern the *law of octaves*.

This proposed law met with some skepticism when it was first presented, partly because chemists at the time did not know enough about atoms to be able to suggest a physical basis for any such law.

# **Dmitri Mendeleev Invented the First Periodic Table**

In 1869, the Russian chemist Dmitri Mendeleev used Newlands's observation and other information to produce the first orderly arrangement, or periodic table, of all 63 elements known at the time. Mendeleev wrote the symbol for each element, along with the physical and chemical properties and the relative atomic mass of the element, on a card. Like Newlands, Mendeleev arranged the elements in order of increasing atomic mass. Mendeleev started a new row each time he noticed that the chemical properties of the elements repeated. He placed elements in the new row directly below elements of similar chemical properties in the preceding row. He arrived at the pattern shown in **Figure 2**.

Two interesting observations can be made about Mendeleev's table. First, Mendeleev's table contains gaps that elements with particular properties should fill. He predicted the properties of the missing elements.

-	ΠΕ	риод	ИЧЕС	КАЯ	СИС	TEMA	1 31	IEME	нтов	14 T
PER				уппы		EME			-	
	I	п	ш	IV	V	VI	VII		VIII	-
I	H									
Π	Li 7	Be 9,4	B 11	C 12	N 14	0	F 19			
ш	Na 23	Mg 24	Al 27,4	Si 28	P 31	8 32	Cl 35,5			
v	K 39	Ca 40	? 45	Ti 50	V 51	Cr 52	Mn 55	Fe 56	Co 59	Ni 59
V	Cu 63,4	Zn 65,2	? 68	70	As 75	Se 79,4	Br			
VI	Rb 85,4	Sr 87,6	Yt ? 88	Zr 90	Nb 94	Mo 96	? 100	Ru 104,4	Rh 104,4	Pd 106,6
VII	As 108	Cd 112	In. 113	Sn 118	Sb 122	Te 128?	J 127			
ZIII	C5 133	Ba 137	Di? 198	Ce ? 140						
IX										
x			Er? 178	La? 180	Ta 182	W 196		Pt 197,4	Ir 198	0s 199
T	Au 1979	Hg 200	T1 204	Pb 207	Bi 210					
SIL				Th 251		U 240				

#### Figure 2

Mendeleev's table grouped elements with similar properties into vertical columns. For example, he placed the elements highlighted in red in the table—fluorine, chlorine, bromine, and iodine—into the column that he labeled "VII."

Properties	<b>Ekaaluminum</b> (gallium, discovered 1875)		<b>Ekab</b> (scandium, dis		<b>Ekasilicon</b> (germanium, discovered 1886)		
	Predicted	Observed	Predicted	Observed	Predicted	Observed	
Density	6.0 g/cm <sup>3</sup>	5.96 g/cm <sup>3</sup>	3.5 g/cm <sup>3</sup>	$3.5 \text{ g/cm}^3$	5.5 g/cm <sup>3</sup>	5.47 g/cm <sup>3</sup>	
Melting point	low	30°C	*	*	high	900°C	
Formula of oxide	Ea <sub>2</sub> O <sub>3</sub>	Ga <sub>2</sub> O <sub>3</sub>	Eb <sub>2</sub> O <sub>3</sub>	Sc <sub>2</sub> O <sub>3</sub>	EsO <sub>2</sub>	GeO <sub>2</sub>	
Solubility of oxide	*	*	dissolves in acid	dissolves in acid	*	*	
Density of oxide	*	*	*	*	4.7 g/cm <sup>3</sup>	4.70 g/cm <sup>3</sup>	
Formula of chloride	*	*	*	*	$\mathrm{EsCl}_4$	GeCl <sub>4</sub>	
Color of metal	*	*	*	*	dark gray	grayish white	

# Table 1 Predicted Versus Actual Properties for Three Elements

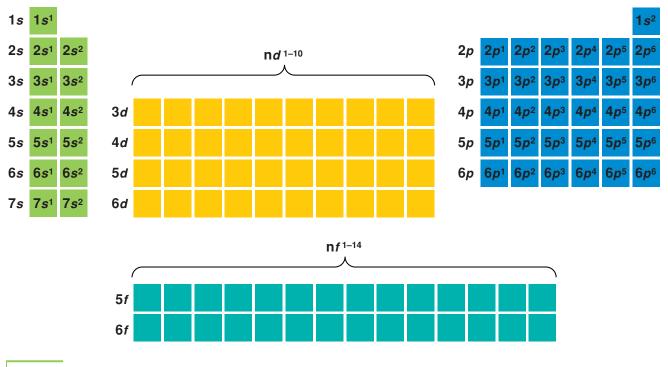
He also gave these elements provisional names, such as "Ekaaluminum" (the prefix *eka*- means "one beyond") for the element that would come below aluminum. These elements were eventually discovered. As **Table 1** illustrates, their properties were close to Mendeleev's predictions. Although other chemists, such as Newlands, had created tables of the elements, Mendeleev was the first to use the table to predict the existence of undiscovered elements. Because Mendeleev's predictions proved true, most chemists accepted his periodic table of the elements.

Second, the elements do not always fit neatly in order of atomic mass. For example, Mendeleev had to switch the order of tellurium, Te, and iodine, I, to keep similar elements in the same column. At first, he thought that their atomic masses were wrong. However, careful research by others showed that they were correct. Mendeleev could not explain why his order was not always the same.

# The Physical Basis of the Periodic Table

About 40 years after Mendeleev published his periodic table, an English chemist named Henry Moseley found a different physical basis for the arrangement of elements. When Moseley studied the lines in the X-ray spectra of 38 different elements, he found that the wavelengths of the lines in the spectra decreased in a regular manner as atomic mass increased. With further work, Moseley realized that the spectral lines correlated to atomic number, not to atomic mass.

When the elements were arranged by increasing atomic number, the discrepancies in Mendeleev's table disappeared. Moseley's work led to both the modern definition of atomic number, and showed that atomic number, not atomic mass, is the basis for the organization of the periodic table.



# Figure 3

The shape of the periodic table is determined by how electrons fill orbitals. Only the s and p electrons are shown individually because unlike the d and f electrons, they fill orbitals sequentially.

# The Periodic Law

According to Moseley, tellurium, whose atomic number is 52, belongs before iodine, whose atomic number is 53. Mendeleev had placed these elements in the same order based on their properties. Today, Mendeleev's principle of chemical periodicity is known as the **periodic law**, which states that when the elements are arranged according to their atomic numbers, elements with similar properties appear at regular intervals.

# **Organization of the Periodic Table**

To understand why elements with similar properties appear at regular intervals in the periodic table, you need to examine the electron configurations of the elements. As shown in **Figure 3**, elements in each column of the table have the same number of electrons in their outer energy level. These electrons are called **valence electrons**. It is the valence electrons of an atom that participate in chemical reactions with other atoms, so elements with the same number of valence electrons tend to react in similar ways. Because *s* and *p* electrons fill sequentially, the number of valence electron. Atoms of elements in the column on the far left have one valence electron. Atoms of elements in the column on the periodic table is called a **group**. A complete version of the modern periodic table is shown in **Figure 4** on the next two pages.

#### periodic law

the law that states that the repeating physical and chemical properties of elements change periodically with their atomic number

### valence electron

an electron that is found in the outermost shell of an atom and that determines the atom's chemical properties

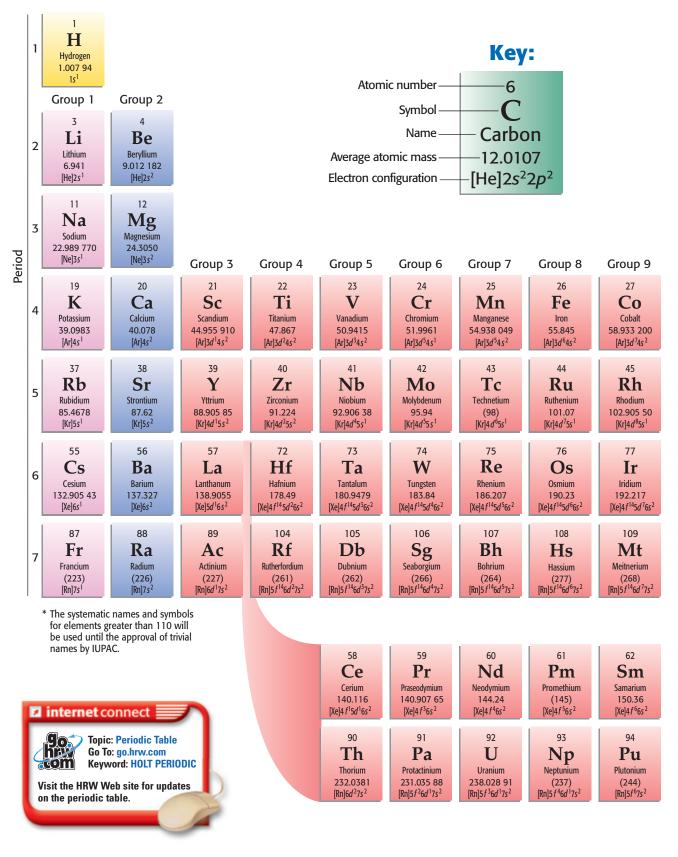
# group

a vertical column of elements in the periodic table; elements in a group share chemical properties



Refer to the chapter "Atoms and Moles" for a discussion of electron configuration.

# Periodic Table of the Elements



# Figure 4



Semiconductors

Alkali metals         Alkaline-earth metals         Transition metals	,	Group 13	Group 14	Group 15	Group 16	Group 17	Group 18 2 Hee Helium 4.002 602 Is <sup>2</sup>
<ul> <li>Other metals</li> <li>Nonmetals</li> <li>Halogens</li> <li>Noble gases</li> <li>Other nonmetals</li> </ul>	5 <b>B</b> Boron 10.811 [He]2s <sup>2</sup> 2p <sup>1</sup>	6 C Carbon 12.0107 [He]2s <sup>2</sup> 2p <sup>2</sup>	7 <b>N</b> Nitrogen 14.0067 [He]2s <sup>2</sup> 2p <sup>3</sup>	8 O 0xygen 15.9994 [He]2s <sup>2</sup> 2p <sup>4</sup>	9 F Fluorine 18.998 4032 [He]2s <sup>2</sup> 2p <sup>5</sup>	10 <b>Ne</b> 20.1797 [He]25 <sup>2</sup> 2p <sup>6</sup>	
Group 10 Group	11 Group 12	13 <b>Al</b> Aluminum 26.981 538 [Ne]3s <sup>2</sup> 3p <sup>1</sup>	14 <b>Si</b> licon 28.0855 [Ne]3s <sup>2</sup> 3p <sup>2</sup>	15 <b>P</b> Phosphorus 30.973 761 [Ne]3s <sup>2</sup> 3p <sup>3</sup>	16 <b>S</b> Sulfur 32.065 [Ne]3s <sup>2</sup> 3p <sup>4</sup>	17 <b>C1</b> Chlorine 35.453 [Ne]3s <sup>2</sup> 3p <sup>5</sup>	18 Argon 39.948 [Ne]3s <sup>2</sup> 3p <sup>6</sup>
28 29 Ni Nickel Coppe 58.6934 63.54 [Ar]3d <sup>8</sup> 4s <sup>2</sup> [Ar]3d <sup>10</sup> 4	er Zinc 6 65.409	31 Galium 69.723 [Ar]3d <sup>10</sup> 4s <sup>2</sup> 4p <sup>1</sup>	32 <b>Ge</b> Germanium 72.64 [Ar]3d <sup>10</sup> 4s <sup>2</sup> 4p <sup>2</sup>	33 Arsenic 74.921 60 [Ar]3d <sup>10</sup> 4s <sup>2</sup> 4p <sup>3</sup>	34 <b>Se</b> Selenium 78.96 [Ar]3d <sup>10</sup> 4s <sup>2</sup> 4p <sup>4</sup>	35 <b>Br</b> Bromine 79.904 [Ar]3 <i>d</i> <sup>10</sup> 4s <sup>2</sup> 4p <sup>5</sup>	36 <b>Kry</b> 83.798 [Ar]3 <i>d</i> <sup>10</sup> 4s <sup>2</sup> 4p <sup>6</sup>
46 47 <b>Pd</b> Ag Palladium Silver 106.42 107.86 [Kr]4d <sup>10</sup> 55 <sup>0</sup> [Kr]4d <sup>10</sup> 5	Cadmium 82 112.411	49 <b>In</b> 114.818 [Kr]4d <sup>10</sup> 5s <sup>2</sup> 5p <sup>1</sup>	50 <b>Sn</b> 118.710 [Kr]4d <sup>10</sup> 5s <sup>2</sup> 5p <sup>2</sup>	51 <b>Sb</b> Antimony 121.760 [Kr]4d <sup>10</sup> 5s <sup>2</sup> 5p <sup>3</sup>	52 <b>Te</b> Tellurium 127.60 [Kr]4d <sup>10</sup> 5s <sup>2</sup> 5p <sup>4</sup>	53 <b>I</b> 126.904 47 [Kr]4d <sup>10</sup> 5s <sup>2</sup> 5p <sup>5</sup>	54 <b>Xee</b> Xenon 131.293 [Kr]4d <sup>10</sup> 5s <sup>2</sup> 5p <sup>6</sup>
78         79           Pt         Au           Platinum         Gold           195.078         196.966           [Xe]44 <sup>14</sup> 5d <sup>3</sup> 6s <sup>1</sup> [Xe]44 <sup>14</sup> 5d	Mercury 555 200.59	81 <b>T1</b> Thallium 204.3833 [Xe]4f <sup>14</sup> 5d <sup>10</sup> 6s <sup>2</sup> 6p <sup>1</sup>	82 Pb Lead 207.2 [Xe]4f <sup>14</sup> 5d <sup>10</sup> 6s <sup>2</sup> 6p <sup>2</sup>	83 <b>Bi</b> Bismuth 208.980 38 [Xe]4f <sup>14</sup> 5d <sup>10</sup> 6s <sup>2</sup> 6p <sup>3</sup>	84 Polonium (209) [Xe]4f <sup>14</sup> 5d <sup>10</sup> 6s <sup>2</sup> 6p <sup>4</sup>	85 At Astatine (210) [Xe]4f <sup>14</sup> 5d <sup>10</sup> 6s <sup>2</sup> 6p <sup>5</sup>	86 <b>Rn</b> (222) [Xe]4f <sup>14</sup> 5d <sup>10</sup> 6s <sup>2</sup> 6p <sup>6</sup>
110         111           Ds         Uuu           Darmstadtium         Unununi           (281)         (272)           [Rn]5f <sup>14</sup> 6d <sup>8</sup> 7s <sup>1</sup> [Rn]5f <sup>14</sup> 6d	um Ununbium ) (285)	113 <b>Uut*</b> Ununtrium (284) [Rn]5f <sup>14</sup> 6d <sup>10</sup> 7s <sup>2</sup> 7p <sup>1</sup>	114 <b>Uuq*</b> Ununquadium (289) [Rn]5f <sup>14</sup> 6d <sup>10</sup> 7s <sup>2</sup> 7p <sup>2</sup>	115 <b>Uup*</b> Ununpentium (288) [Rn]5f <sup>14</sup> 6d <sup>10</sup> 7s <sup>2</sup> 7p <sup>3</sup>			

A team at Lawrence Berkeley National Laboratories reported the discovery of elements 116 and 118 in June 1999. The same team retracted the discovery in July 2001. The discovery of elements 113, 114, and 115 has been reported but not confirmed.

63 Eu Europium 151.964 [Xe]4f <sup>7</sup> 6s <sup>2</sup>	64 Gd Gadolinium 157.25 [Xe]4f <sup>7</sup> 5d <sup>3</sup> 6s <sup>2</sup>	65 <b>Tb</b> Terbium 158.925 34 [Xē]4 <sup>9</sup> 6s <sup>2</sup>	66 <b>Dy</b> Dysprosium 162.500 [Xe]4f <sup>10</sup> 6s <sup>2</sup>	67 Ho Holmium 164.930 32 [Xe]4f <sup>11</sup> 6s <sup>2</sup>	68 Erbium 167.259 [Xe]4/ <sup>12</sup> 6s <sup>2</sup>	69 <b>Tm</b> Thulium 168.934 21 [Xe]4f <sup>13</sup> 6s <sup>2</sup>	70 Yb Ytterbium 173.04 [Xe]4f <sup>14</sup> 6s <sup>2</sup>	71 Lutetium 174.967 [Xe]4f <sup>14</sup> 5d <sup>1</sup> 6s <sup>2</sup>
95 <b>Am</b> Americium (243) [Rn]5f <sup>7</sup> 7s <sup>2</sup>	96 <b>Cm</b> Curium (247) [Rn]5f <sup>7</sup> 6d <sup>1</sup> 75 <sup>2</sup>	97 <b>Bk</b> Berkelium (247) [Rn]5f <sup>3</sup> 75 <sup>2</sup>	98 <b>Cf</b> Californium (251) [Rn]5f <sup>10</sup> 75 <sup>2</sup>	99 Es Einsteinium (252) [Rn]5f <sup>11</sup> 7s <sup>2</sup>	100 <b>Fm</b> Fermium (257) [Rn]5f <sup>12</sup> 7s <sup>2</sup>	101 Mendelevium (258) [Rn]5f <sup>113</sup> 7s <sup>2</sup>	102 <b>No</b> Nobelium (259) [Rn]5f <sup>14</sup> 7s <sup>2</sup>	103 <b>Lt</b> Lawrencium (262) [Rn]5f <sup>14</sup> 6d <sup>1</sup> 7s <sup>2</sup>

The atomic masses listed in this table reflect the precision of current measurements. (Values listed in parentheses are the mass numbers of those radioactive elements' most stable or most common isotopes.)

# period

a horizontal row of elements in the periodic table

A horizontal row on the periodic table is called a **period.** Elements in the same period have the same number of occupied energy levels. For example, all elements in Period 2 have atoms whose electrons occupy two principal energy levels, including the 2s and 2p orbitals. Elements in Period 5 have outer electrons that fill the 5s, 5d, and 5p orbitals.

This correlation between period number and the number of occupied energy levels holds for all seven periods. So a periodic table is not needed to tell to which period an element belongs. All you need to know is the element's electron configuration. For example, germanium has the electron configuration  $[Ar]3d^{10}4s^24p^2$ . The largest principal quantum number it has is 4, which means germanium has four occupied energy levels. This places it in Period 4.

The periodic table provides information about each element, as shown in the key for **Figure 4.** This periodic table lists the atomic number, symbol, name, average atomic mass, and electron configuration in shorthand form for each element.

In addition, some of the categories of elements are designated through a color code. You may notice that many of the color-coded categories shown in **Figure 4** are associated with a certain group or groups. This shows how categories of elements are grouped by common properties which result from their common number of valence electrons. The next section discusses the different kinds of elements on the periodic table and explains how their electron configurations give them their characteristic properties.

# Section Review

# **UNDERSTANDING KEY IDEAS**

- **1.** How can one show that elements that have different appearances have similar chemical properties?
- **2.** Why was the pattern that Newlands developed called the *law of octaves*?
- **3.** What led Mendeleev to predict that some elements had not yet been discovered?
- **4.** What contribution did Moseley make to the development of the modern periodic table?
- **5.** State the periodic law.
- **6.** What do elements in the same period have in common?
- **7.** What do elements in the same group have in common?

# **CRITICAL THINKING**

- **8.** Why can Period 1 contain a maximum of two elements?
- **9.** In which period and group is the element whose electron configuration is  $[Kr]5s^{1}$ ?
- **10.** Write the outer electron configuration for the Group 2 element in Period 6.
- **11.** What determines the number of elements found in each period in the periodic table?
- 12. Are elements with similar chemical properties more likely to be found in the same period or in the same group? Explain your answer.
- **13.** How many valence electrons does phosphorus have?
- **14.** What would you expect the electron configuration of element 113 to be?



# **Essential Elements**

Four elements—hydrogen, oxygen, carbon, and nitrogen—account for more than 99% of all atoms in the human body.

# **Good Health Is Elementary**

Hydrogen, oxygen, carbon, and nitrogen are the major components of the many different molecules that our bodies need. Likewise, these elements are the major elements in the molecules of the food that we eat.

Another seven elements, listed in **Table 2**, are used by our bodies in substantial quantities, more than 0.1 g per day. These elements are known as *macronu*-*trients* or, more commonly, as *minerals*.

Some elements, known as *trace elements* or *micronutrients,* are necessary for healthy human

**CONSUMER FOCUS** 



# Table 2 Macronutrients

Element	Symbol	Role in human body chemistry							
Calcium	Са	bones, teeth; essential for blood clotting and muscle contraction							
Phosphorus	Р	bones, teeth; component of nucleic acids, including DNA							
Potassium	K	present as $K^{\scriptscriptstyle +}$ in all body fluids; essential for nerve action							
Sulfur	S	component of many proteins; essential for blood clotting							
Chlorine	Cl	present as Cl <sup>-</sup> in all body fluids; important to maintaining salt balance							
Sodium	Na	present as $Na^+$ in all body fluids; essential for nerve and muscle action							
Magnesium	Mg	in bones and teeth; essential for muscle action							

life, but only in very small amounts. In many cases, humans need less than 15 nanograms, or  $15 \times 10^{-9}$  g, of a particular trace element per day to maintain good health. This means that you need less than 0.0004 g of such trace elements during your entire lifetime!

# Questions

- **1.** What do the two macronutrients involved in nerve action have in common?
- You may recognize elements such as arsenic as toxic. Explain how these elements can be nutrients even though they are toxic.

1 H Group 1	Group 2					ments i cronut		nic ma	atter			Group 13	Group 14	Group 1	Group 16	Group 1	Group 1
Li	Be				Tra	ce elem	nents					B	ĉ	7 N	° O	9 F	<sup>10</sup> Ne
11 Na	<sup>12</sup> Mg	Group 3	Group 4	Group 5	Group 6	Group 7	Group 8	Group 9	Group 10	Group 11	IGroup 12	13 Al	14 Si	15 P	16 S	17 Cl	18 Ar
19 K	<sup>20</sup> Ca	21 Sc	22 Ti	23 V	24 Cr	25 Mn	26 Fe	27 Co	28 Ni	29 Cu	30 Zn	31 Ga	32 Ge	33 As	34 Se	35 Br	36 Kr
37 Rb	38 Sr	39 Y	40 Zr	41 Nb	42 Mo	43 Tc	44 Ru	45 Rh	<sup>46</sup> Pd	47 Ag	48 Cd	<sup>49</sup> In	50 Sn	51 Sb	52 Te	53 	54 Xe
55 Cs	56 Ba	57 La	72 Hf	73 Ta	74 W	75 Re	76 Os	77 Ir	78 Pt	79 Au	80 Hg	81 TI	82 Pb	83 Bi	84 Po	85 At	86 Rn
87 Fr	88 Ra	89 Ac															

# S E C T I O N



# **Tour of the Periodic Table**

# **Key Terms**

- main-group element
- alkali metal
- alkaline-earth metal
- halogen
- noble gas
- transition metal
- lanthanide
- actinide
- alloy

### main-group elements

an element in the *s*-block or *p*-block of the periodic table

# **O**BJECTIVES

**Locate** the different families of main-group elements on the periodic table, describe their characteristic properties, and relate their properties to their electron configurations.

**Locate** metals on the periodic table, describe their characteristic properties, and relate their properties to their electron configurations.

# **The Main-Group Elements**

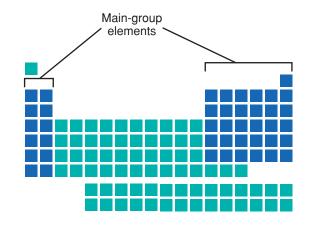
Elements in groups 1, 2, and 13–18 are known as the **main-group elements.** As shown in **Figure 5**, main-group elements are in the *s*- and *p*-blocks of the periodic table. The electron configurations of the elements in each main group are regular and consistent: the elements in each group have the same number of valence electrons. For example, Group 2 elements have two valence electrons. The configuration of their valence electrons can be written as  $ns^2$ , where *n* is the period number. Group 16 elements have a total of six valence electrons in their outermost *s* and *p* orbitals. Their valence electron configuration can be written as  $ns^2np^4$ .

The main-group elements are sometimes called the *representative elements* because they have a wide range of properties. At room temperature and atmospheric pressure, many are solids, while others are liquids or gases. About half of the main-group elements are metals. Many are extremely reactive, while several are nonreactive. The main-group elements silicon and oxygen account for four of every five atoms found on or near Earth's surface.

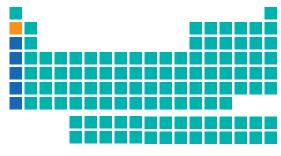
Four groups within the main-group elements have special names. These groups are the *alkali metals* (Group 1), the *alkaline-earth metals* (Group 2), the *halogens* (Group 17), and the *noble gases* (Group 18).

### Figure 5

Main-group elements have diverse properties and uses. They are highlighted in the groups on the left and right sides of the periodic table.







### **Figure 6**

The alkali metals make up the first group of the periodic table. Lithium, pictured here, is an example of an alkali metal.

# The Alkali Metals Make Up Group 1

Elements in Group 1, which is highlighted in **Figure 6**, are called **alkali metals.** Alkali metals are so named because they are metals that react with water to make alkaline solutions. For example, potassium reacts vigorously with cold water to form hydrogen gas and the compound potassium hydroxide, KOH. Because the alkali metals have a single valence electron, they are very reactive. In losing its one valence electron, potassium achieves a stable electron configuration.

Alkali metals are usually stored in oil to keep them from reacting with the oxygen and water in the air. Because of their high reactivity, alkali metals are never found in nature as pure elements but are found combined with other elements as compounds. For instance, the salt sodium chloride, NaCl, is abundant in sea water.

Some of the physical properties of the alkali metals are listed in **Table 3.** All these elements are so soft that they can be easily cut with a knife. The freshly cut surface of an alkali metal is shiny, but it dulls quickly as the metal reacts with oxygen and water in the air. Like other metals, the alkali metals are good conductors of electricity.

. . ...

#### alkali metal

one of the elements of Group 1 of the periodic table (lithium, sodium, potassium, rubidium, cesium, and francium)



Table 3	Table 3         Physical Properties of Alkali Metals												
Element	Flame test	Hardness (Mohs' scale)	Melting Point (°C)	Boiling Point (°C)	Density (g/cm <sup>3</sup> )	Atomic radius (pm)							
Lithium	red	0.6	180.5	1342	0.53	134							
Sodium	yellow	0.4	97.7	883	0.97	154							
Potassium	violet	0.5	63.3	759	0.86	196							
Rubidium	yellowish violet	0.3	39.3	688	1.53	(216)							
Cesium	reddish violet	0.2	28.4	671	1.87	(233)							

....

Refer to Appendix A for more information about the properties of elements, including alkali metals.

# Figure 7

The alkaline-earth metals make up the second group of the periodic table. Magnesium, pictured here, is an example of an alkaline-earth metal.



# The Alkaline-Earth Metals Make Up Group 2

Group 2 elements, which are highlighted in **Figure 7**, are called **alkaline-earth metals.** Like the alkali metals, the alkaline-earth metals are highly reactive, so they are usually found as compounds rather than as pure elements. For example, if the surface of an object made from magnesium is exposed to the air, the magnesium will react with the oxygen in the air to form the compound magnesium oxide, MgO, which eventually coats the surface of the magnesium metal.

The alkaline-earth metals are slightly less reactive than the alkali metals. The alkaline-earth metals have two valence electrons and must lose both their valence electrons to get to a stable electron configuration. It takes more energy to lose two electrons than it takes to lose just the one electron that the alkali metals must give up to become stable. Although the alkaline-earth metals are not as reactive, they are harder and have higher melting points than the alkali metals.

Beryllium is found in emeralds, which are a variety of the mineral beryl. Perhaps the best-known alkaline-earth metal is calcium, an important mineral nutrient found in the human body. Calcium is essential for muscle contraction. Bones are made up of calcium phosphate. Calcium compounds, such as limestone and marble, are common in the Earth's crust. Marble is made almost entirely of pure calcium carbonate. Because marble is hard and durable, it is used in sculptures.

# The Halogens, Group 17, Are Highly Reactive

Elements in Group 17 of the periodic table, which are highlighted in **Figure 8** on the next page, are called the **halogens.** The halogens are the most reactive group of nonmetal elements because of their electron configuration. Halogens have seven valence electrons—just one short of a stable configuration. When halogens react, they often gain the one electron needed to have eight valence electrons, a filled outer energy level. Because the alkali metals have one valence electron, they are ideally suited to react with the halogens. For example, the alkali metal sodium easily loses its one valence electron to the halogen chlorine to form the compound sodium chloride, NaCl, which is table salt. The halogens react with most metals to produce salts. In fact, the word *halogen* comes from Greek and means "salt maker."

# alkaline-earth metal

one of the elements of Group 2 of the periodic table (beryllium, magnesium, calcium, strontium, barium, and radium)



# halogen

one of the elements of Group 17 of the periodic table (fluorine, chlorine, bromine, iodine, and astatine); halogens combine with most metals to form salts







The halogens make up Group 17 of the periodic table. Bromine, one of only two elements that are liquids at room temperature, is an example of a halogen.

The halogens have a wide range of physical properties. Fluorine and chlorine are gases at room temperature, but bromine, depicted in **Figure 8**, is a liquid, and iodine and astatine are solids. The halogens are found in sea water and in compounds found in the rocks of Earth's crust. Astatine is one of the rarest of the naturally occurring elements.

# The Noble Gases, Group 18, Are Unreactive

Group 18 elements, which are highlighted in **Figure 9**, are called the **noble gases.** The noble gas atoms have a full set of electrons in their outermost energy level. Except for helium  $(1s^2)$ , noble gases have an outer-shell configuration of  $ns^2np^6$ . From the low chemical reactivity of these elements, chemists infer that this full shell of electrons makes these elements very stable. The low reactivity of noble gases leads to some special uses. Helium, a noble gas, is used to fill blimps because it has a low density and is not flammable.

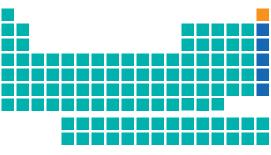
The noble gases were once called *inert gases* because they were thought to be completely unreactive. But in 1962, chemists were able to get xenon to react, making the compound  $XePtF_6$ . In 1979, chemists were able to form the first xenon-carbon bonds.



## noble gas

an unreactive element of Group 18 of the periodic table (helium, neon, argon, krypton, xenon, or radon) that has eight electrons in its outer level (except for helium, which has two electrons)





## Figure 9

The noble gases make up Group 18 of the periodic table. Helium, whose low density makes it ideal for use in blimps, is an example of a noble gas.

Hydrogen sits apart from all other elements in the periodic table. Hydrogen is extremely flammable and is used as fuel for space shuttle launches.





# Hydrogen Is in a Class by Itself

Hydrogen is the most common element in the universe. It is estimated that about three out of every four atoms in the universe are hydrogen. Because it consists of just one proton and one electron, hydrogen behaves unlike any other element. As shown in Figure 10, hydrogen is in a class by itself in the periodic table.

With its one electron, hydrogen can react with many other elements, including oxygen. Hydrogen gas and oxygen gas react explosively to form water. Hydrogen is a component of the organic molecules found in all living things. The main industrial use of hydrogen is in the production of ammonia, NH<sub>3</sub>. Large quantities of ammonia are used to make fertilizers.

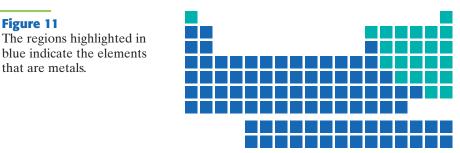
# Most Elements Are Metals

Figure 11

that are metals.

Figure 11 shows that the majority of elements, including many main-group ones, are metals. But what exactly is a metal? You can often recognize a metal by its shiny appearance, but some nonmetal elements, plastics, and minerals are also shiny. For example, a diamond usually has a brilliant luster. However, diamond is a mineral made entirely of the nonmetal element carbon.

Conversely, some metals appear black and dull. An example is iron, which is a very strong and durable metal. Iron is a member of Group 8 and is therefore not a main-group element. Iron belongs to a class of elements called *transition metals*. However, wherever metals are found on the periodic table, they tend to share certain properties.





# **Metals Share Many Properties**

All metals are excellent conductors of electricity. Electrical conductivity is the one property that distinguishes metals from the nonmetal elements. Even the least conductive metal conducts electricity 100 000 times better than the best nonmetallic conductor does.

Metals also exhibit other properties, some of which can also be found in certain nonmetal elements. For example, metals are excellent conductors of heat. Some metals, such as manganese and bismuth, are very brittle. Other metals, such as gold and copper, are ductile and malleable. *Ductile* means that the metal can be squeezed out into a wire. *Malleable* means that the metal can be hammered or rolled into sheets. Gold, for example, can be hammered into very thin sheets, called "gold leaf," and applied to objects for decoration.

# Transition Metals Occupy the Center of the Periodic Table

The **transition metals** constitute Groups 3 through 12 and are sometimes called the *d*-block elements because of their position in the periodic table, shown in **Figure 12.** Unlike the main-group elements, the transition metals in each group do not have identical outer electron configurations. For example, nickel, Ni, palladium, Pd, and platinum, Pt, are Group 10 metals. However, Ni has the electron configuration  $[Ar]3d^84s^2$ , Pd has the configuration  $[Kr]4d^{10}$ , and Pt has the configuration  $[Xe]4f^{14}5d^96s^1$ . Notice, however, that in each case the sum of the outer *d* and *s* electrons is equal to the group number, 10.

A transition metal may lose different numbers of valence electrons depending on the element with which it reacts. Generally, the transition metals are less reactive than the alkali metals and the alkaline-earth metals are. In fact, some transition metals are so unreactive that they seldom form compounds with other elements. Palladium, platinum, and gold are among the least reactive of all the elements other than the noble gases. These three transition metals can be found in nature as pure elements.

Transition metals, like other metals, are good conductors of heat and electricity. They are also ductile and malleable, as shown in **Figure 12**.

### transition metal

one of the metals that can use the inner shell before using the outer shell to bond







### Figure 12

Copper, a transition metal, is used in wiring because it conducts electricity well. Because of its ductility and malleability, it can be formed into wires that bend easily.





The lanthanides and actinides are placed at the bottom of the periodic table. Uranium, an actinide, is used in nuclear reactors. The collection of uranium-238 kernels is shown here.

# Lanthanides and Actinides Fill f-orbitals

Part of the last two periods of transition metals are placed toward the bottom of the periodic table to keep the table conveniently narrow, as shown in **Figure 13**. The elements in the first of these rows are called the **lanthanides** because their atomic numbers follow the element lanthanum. Likewise, elements in the row below the lanthanides are called **actinides** because they follow actinium. As one moves left to right along these rows, electrons are added to the 4f orbitals in the lanthanides and to the 5f orbitals in the actinides. For this reason, the lanthanides and actinides are sometimes called the f-block of the periodic table.

The lanthanides are shiny metals similar in reactivity to the alkalineearth metals. Some lanthanides have practical uses. Compounds of some lanthanide metals are used to produce color television screens.

The actinides are unique in that their nuclear structures are more important than their electron configurations. Because the nuclei of actinides are unstable and spontaneously break apart, all actinides are radioactive. The best-known actinide is uranium.

# **Other Properties of Metals**

The melting points of metals vary widely. Tungsten has the highest melting point,  $4322^{\circ}$ C, of any element. In contrast, mercury melts at  $-39^{\circ}$ C, so it is a liquid at room temperature. This low melting point, along with its high density, makes mercury useful for barometers.

Metals can be mixed with one or more other elements, usually other metals, to make an **alloy**. The mixture of elements in an alloy gives the alloy properties that are different from the properties of the individual elements. Often these properties eliminate some disadvantages of the pure metal. A common alloy is brass, a mixture of copper and zinc, which is harder than copper and more resistant to corrosion. Brass has a wide range of uses, from inexpensive jewelry to plumbing hardware. Another alloy made from copper is sterling silver. A small amount of copper is mixed with silver to produce sterling silver, which is used for both jewelry and flatware.

## lanthanide

a member of the rare-earth series of elements, whose atomic numbers range from 58 (cerium) to 71 (lutetium)

### actinide

any of the elements of the actinide series, which have atomic numbers from 89 (actinium, Ac) through 103 (lawrencium, Lr)

## alloy

a solid or liquid mixture of two or more metals



Steel is an alloy made of iron and carbon. When heated, steel can be worked into many useful shapes.

Many iron alloys, such as the steel shown in **Figure 14**, are harder, stronger, and more resistant to corrosion than pure iron. Steel contains between 0.2% and 1.5% carbon atoms and often has tiny amounts of other elements such as manganese and nickel. Stainless steel also incorporates chromium. Because of its hardness and resistance to corrosion, stainless steel is an ideal alloy for making knives and other tools.

# **2** Section Review

# **UNDERSTANDING KEY IDEAS**

- **1.** Which group of elements is the most unreactive? Why?
- **2.** Why do groups among the main-group elements display similar chemical behavior?
- **3.** What properties do the halogens have in common?
- 4. Why is hydrogen set apart by itself?
- **5.** How do the valence electron configurations of the alkali metals compare with each other?
- **6.** Why are the alkaline-earth metals less reactive than the alkali metals?
- **7.** In which groups of the periodic table do the transition metals belong?

- **8.** Why are the nuclear structures of the actinides more important than the electron configurations of the actinides?
- **9.** What is an alloy?

# **CRITICAL THINKING**

- **10.** Noble gases used to be called *inert gases*. What discovery changed that term, and why?
- **11.** If you find an element in nature in its pure elemental state, what can you infer about the element's chemical reactivity?
- **12.** Explain why the transition metals are sometimes referred to as the *d*-block elements.
- **13.** Can an element that conducts heat, is malleable, and has a high melting point be classified as a metal? Explain your reasoning.

# S E C T I O N



# **Trends in the Periodic Table**

# **Key Terms**

- ionization energy
- electron shielding
- bond radius
- electronegativity

# **OBJECTIVES**

- **Describe** periodic trends in ionization energy, and relate them to the atomic structures of the elements.
- **Describe** periodic trends in atomic radius, and relate them to the atomic structures of the elements.
- **Describe** periodic trends in electronegativity, and relate them to the atomic structures of the elements.
- **Describe** periodic trends in ionic size, electron affinity, and melting and boiling points, and relate them to the atomic structures of the elements.


# **Periodic Trends**

The arrangement of the periodic table reveals trends in the properties of the elements. A *trend* is a predictable change in a particular direction. For example, there is a trend in the reactivity of the alkali metals as you move down Group 1. As **Figure 15** illustrates, each of the alkali metals reacts with water. However, the reactivity of the alkali metals varies. At the top of Group 1, lithium is the least reactive, sodium is more reactive, and potassium is still more reactive. In other words, there is a trend toward greater reactivity as you move down the alkali metals in Group 1.

Understanding a trend among the elements enables you to make predictions about the chemical behavior of the elements. These trends in properties of the elements in a group or period can be explained in terms of electron configurations.



Chemical reactivity with water increases from top to bottom for Group 1 elements. Reactions of lithium, sodium, and potassium with water are shown.



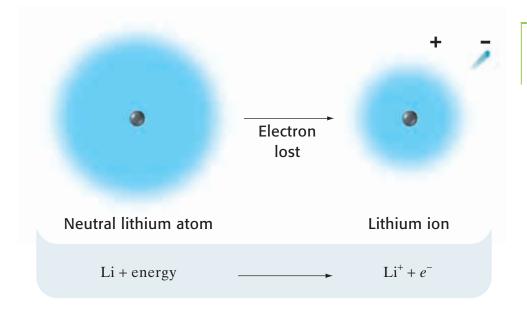
Lithium







Potassium



When enough energy is supplied, a lithium atom loses an electron and becomes a positive ion. The ion is positive because its number of protons now exceeds its number of electrons by one.

# **Ionization Energy**

When atoms have equal numbers of protons and electrons, they are electrically neutral. But when enough energy is added, the attractive force between the protons and electrons can be overcome. When this happens, an electron is removed from an atom. The neutral atom then becomes a positively charged ion.

**Figure 16** illustrates the removal of an electron from an atom. The energy that is supplied to remove an electron is the **ionization energy** of the atom. This process can be described as shown below.

A + ionization energy  $\rightarrow$  A<sup>+</sup> + e<sup>-</sup> neutral atom ion electron

# **Ionization Energy Decreases as You Move Down a Group**

Ionization energy tends to decrease down a group, as **Figure 17** on the next page shows. Each element has more occupied energy levels than the one above it has. Therefore, the outermost electrons are farthest from the nucleus in elements near the bottom of a group.

Similarly, as you move down a group, each successive element contains more electrons in the energy levels between the nucleus and the outermost electrons. These inner electrons shield the outermost electrons from the full attractive force of the nucleus. This **electron shielding** causes the outermost electrons to be held less tightly to the nucleus.

Notice in **Figure 18** on the next page that the ionization energy of potassium is less than that of lithium. The outermost electrons of a potassium atom are farther from its nucleus than the outermost electrons of a lithium atom are from their nucleus. So, the outermost electrons of a lithium atom are held more tightly to its nucleus. As a result, removing an electron from a potassium atom takes less energy than removing one from a lithium atom.

### ionization energy

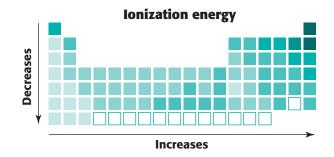
the energy required to remove an electron from an atom or ion

## electron shielding

the reduction of the attractive force between a positively charged nucleus and its outermost electrons due to the cancellation of some of the positive charge by the negative charges of the inner electrons



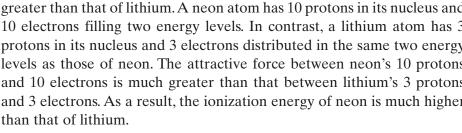
Ionization energy generally decreases down a group and increases across a period, as shown in this diagram. Darker shading indicates higher ionization energy.

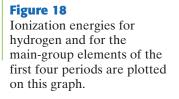


# **Ionization Energy Increases as You Move Across a Period**

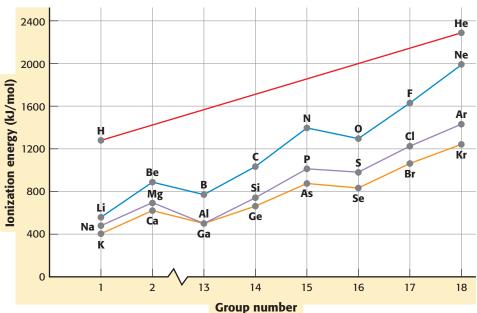
Ionization energy tends to increase as you move from left to right across a period, as Figure 17 shows. From one element to the next in a period, the number of protons and the number of electrons increase by one each. The additional proton increases the nuclear charge. The additional electron is added to the same outer energy level in each of the elements in the period. A higher nuclear charge more strongly attracts the outer electrons in the same energy level, but the electron-shielding effect from inner-level electrons remains the same. Thus, more energy is required to remove an electron because the attractive force on them is higher.

Figure 18 shows that the ionization energy of neon is almost four times greater than that of lithium. A neon atom has 10 protons in its nucleus and 10 electrons filling two energy levels. In contrast, a lithium atom has 3 protons in its nucleus and 3 electrons distributed in the same two energy levels as those of neon. The attractive force between neon's 10 protons and 10 electrons is much greater than that between lithium's 3 protons and 3 electrons. As a result, the ionization energy of neon is much higher

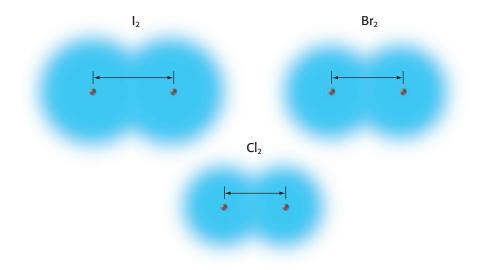




# **Ionization Energies of Main-Block Elements**



134 Chapter 4



In each molecule, half the distance of the line represents the bond radius of the atom.

# **Atomic Radius**

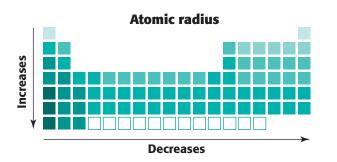
The exact size of an atom is hard to determine. An atom's size depends on the volume occupied by the electrons around the nucleus, and the electrons do not move in well-defined paths. Rather, the volume the electrons occupy is thought of as an electron cloud, with no clear-cut edge. In addition, the physical and chemical state of an atom can change the size of an electron cloud.

**Figure 19** shows one way to measure the size of an atom. This method involves calculating the **bond radius**, the length that is half the distance between the nuclei of two bonded atoms. The bond radius can change slightly depending on what atoms are involved.

# **Atomic Radius Increases as You Move Down a Group**

Atomic radius increases as you move down a group, as **Figure 20** shows. As you proceed from one element down to the next in a group, another principal energy level is filled. The addition of another level of electrons increases the size, or atomic radius, of an atom.

Electron shielding also plays a role in determining atomic radius. Because of electron shielding, the effective nuclear charge acting on the outer electrons is almost constant as you move down a group, regardless of the energy level in which the outer electrons are located. As a result, the outermost electrons are not pulled closer to the nucleus. For example, the effective nuclear charge acting on the outermost electron in a cesium atom is about the same as it is in a sodium atom.



## Figure 20

Atomic radius generally increases down a group and decreases across a period, as shown in this diagram. Darker shading indicates higher atomic radius.

## bond radius

half the distance from center to center of two like atoms that are bonded together As a member of Period 6, cesium has six occupied energy levels. As a member of Period 3, sodium has only three occupied energy levels. Although cesium has more protons and electrons, the effective nuclear charge acting on the outermost electrons is about the same as it is in sodium because of electron shielding. Because cesium has more occupied energy levels than sodium does, cesium has a larger atomic radius than sodium has. **Figure 21** shows that the atomic radius of cesium is about 230 pm, while the atomic radius of sodium is about 150 pm.

# **Atomic Radius Decreases as You Move Across a Period**



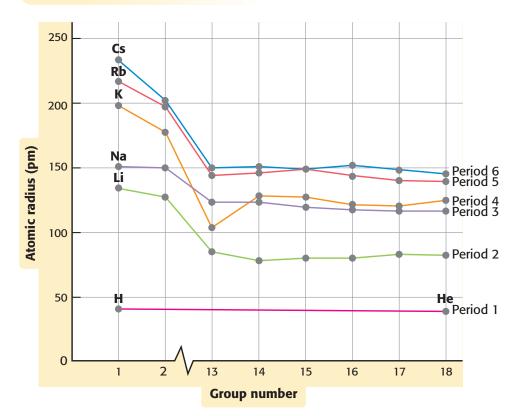
Refer to Appendix A for a chart of relative atomic radii of the elements.

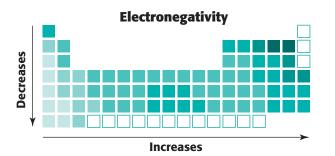
### Figure 21

Atomic radii for hydrogen and the main-group elements in Periods 1 through 6 are plotted on this graph. As you move from left to right across a period, each atom has one more proton and one more electron than the atom before it has. All additional electrons go into the same principal energy level—no electrons are being added to the inner levels. As a result, electron shielding does not play a role as you move across a period. Therefore, as the nuclear charge increases across a period, the effective nuclear charge acting on the outer electrons also increases. This increasing nuclear charge pulls the outermost electrons closer and closer to the nucleus and thus reduces the size of the atom.

**Figure 21** shows how atomic radii decrease as you move across a period. Notice that the decrease in size is significant as you proceed across groups going from Group 1 to Group 14. The decrease in size then tends to level off from Group 14 to Group 18. As the outermost electrons are pulled closer to the nucleus, they also get closer to one another.

# **Atomic Radii of Main-Block Elements**





Electronegativity tends to decrease down a group and increase across a period, as shown in this diagram. Darker shading indicates higher electronegativity.

Repulsions between these electrons get stronger. Finally, a point is reached where the electrons will not come closer to the nucleus because the electrons would have to be too close to each other. Therefore, the sizes of the atomic radii level off as you approach the end of each period.

# **Electronegativity**

Atoms often bond to one another to form a compound. These bonds can involve the sharing of valence electrons. Not all atoms in a compound share electrons equally. Knowing how strongly each atom attracts bonding electrons can help explain the physical and chemical properties of the compound.

Linus Pauling, one of America's most famous chemists, made a scale of numerical values that reflect how much an atom in a molecule attracts electrons, called **electronegativity** values. Chemical bonding that comes from a sharing of electrons can be thought of as a tug of war. The atom with the higher electronegativity will pull on the electrons more strongly than the other atom will.

Fluorine is the element whose atoms most strongly attract shared electrons in a compound. Pauling arbitrarily gave fluorine an electronegativity value of 4.0. Values for the other elements were calculated in relation to this value.

# **Electronegativity Decreases as You Move Down a Group**

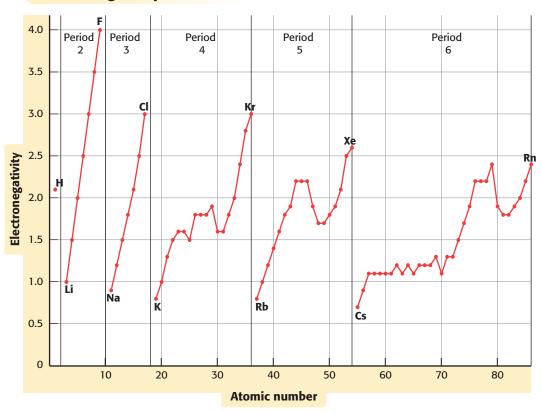
Electronegativity values generally decrease as you move down a group, as **Figure 22** shows. Recall that from one element to the next one in a group, the principal quantum number increases by one, so another principal energy level is occupied. The more protons an atom has, the more strongly it should attract an electron. Therefore, you might expect that electronegativity increases as you move down a group.

However, electron shielding plays a role again. Even though cesium has many more protons than lithium does, the effective nuclear charge acting on the outermost electron is almost the same in both atoms. But the distance between cesium's sixth principal energy level and its nucleus is greater than the distance between lithium's third principal energy level and its nucleus. This greater distance means that the nucleus of a cesium atom cannot attract a valence electron as easily as a lithium nucleus can. Because cesium does not attract an outer electron as strongly as lithium, it has a smaller electronegativity value.

## electronegativity

a measure of the ability of an atom in a chemical compound to attract electrons

## **Electronegativity Versus Atomic Number**



### Figure 23

This graph shows electronegativity compared to atomic number for Periods 1 through 6. Electronegativity tends to increase across a period because the effective nuclear charge becomes greater as protons are added.

## **Electronegativity Increases as You Move Across a Period**

As **Figure 23** shows, electronegativity usually increases as you move left to right across a period. As you proceed across a period, each atom has one more proton and one more electron—in the same principal energy level—than the atom before it has. Recall that electron shielding does not change as you move across a period because no electrons are being added to the inner levels. Therefore, the effective nuclear charge increases across a period. As this increases, electrons are attracted much more strongly, resulting in an increase in electronegativity.

Notice in **Figure 23** that the increase in electronegativity across a period is much more dramatic than the decrease in electronegativity down a group. For example, if you go across Period 3, the electronegativity more than triples, increasing from 0.9 for sodium, Na, to 3.2 for chlorine, Cl. In contrast, if you go down Group 1 the electronegativity decreases only slightly, dropping from 0.9 for sodium to 0.8 for cesium, Cs.

This difference can be explained if you look at the changes in atomic structure as you move across a period and down a group. Without the addition of any electrons to inner energy levels, elements from left to right in a period experience a significant increase in effective nuclear charge. As you move down a group, the addition of electrons to inner energy levels causes the effective nuclear charge to remain about the same. The electronegativity drops slightly because of the increasing distance between the nucleus and the outermost energy level.

# **Other Periodic Trends**

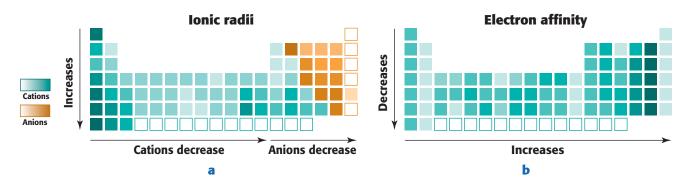
You may have noticed that effective nuclear charge and electron shielding are often used in explaining the reasons for periodic trends. Effective nuclear charge and electron shielding also account for two other periodic trends that are related to the ones already discussed: ionic size and electron affinity. Still other trends are seen by examining how melting point and boiling point change as you move across a period or down a group. The trends in melting and boiling points are determined by how electrons form pairs as d orbitals fill.

# **Periodic Trends in Ionic Size and Electron Affinity**

Recall that atoms form ions by either losing or gaining electrons. Like atomic size, ionic size has periodic trends. As you proceed down a group, the outermost electrons in ions are in higher energy levels. Therefore, just as atomic radius increases as you move down a group, usually the ionic radius increases as well, as shown in **Figure 24a**. These trends hold for both positive and negative ions.

Metals tend to lose one or more electrons and form a positive ion. As you move across a period, the ionic radii of metal cations tend to decrease because of the increasing nuclear charge. As you come to the nonmetal elements in a period, their atoms tend to gain electrons and form negative ions. **Figure 24a** shows that as you proceed through the anions on the right of a period, ionic radii still tend to decrease because of the anions' increasing nuclear charge.

Neutral atoms can also gain electrons. The energy change that occurs when a neutral atom gains an electron is called the atom's *electron affinity*. This property of an atom is different from electronegativity, which is a measure of an atom's attraction for an electron when the atom is bonded to another atom. **Figure 24b** shows that electron affinity tends to decrease as you move down a group. This trend is due to the increasing effect of electron shielding. In contrast, electron affinity tends to increase as you move across a period because of the increasing nuclear charge.



### Figure 24

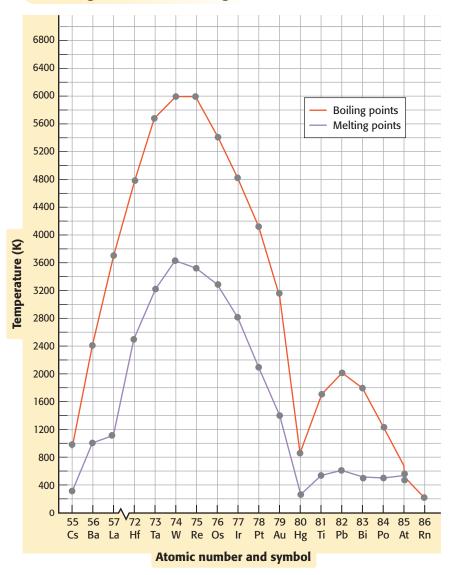
Ionic size tends to increase down groups and decrease across periods. Electron affinity generally decreases down groups and increases across periods.

# **Periodic Trends in Melting and Boiling Points**

The melting and boiling points for the elements in Period 6 are shown in **Figure 25.** Notice that instead of a generally increasing or decreasing trend, melting and boiling points reach two different peaks as *d* and *p* orbitals fill.

Cesium, Cs, has low melting and boiling points because it has only one valence electron to use for bonding. From left to right across the period, the melting and boiling points at first increase. As the number of electrons in each element increases, stronger bonds between atoms can form. As a result, more energy is needed for melting and boiling to occur.

Near the middle of the *d*-block, the melting and boiling points reach a peak. This first peak corresponds to the elements whose *d* orbitals are almost half filled. The atoms of these elements can form the strongest bonds, so these elements have the highest melting and boiling points in this period. For Period 6, the elements with the highest melting and boiling points are tungsten, W, and rhenium, Re.



## Melting Points and Boiling Points of Period 6 Elements

Figure 25

As you move across Period 6, the periodic trend for melting and boiling points

goes through two cycles of first increasing, reaching a

peak, and then decreasing.

As more electrons are added, they begin to form pairs within the d orbitals. Because of the decrease in unpaired electrons, the bonds that the atoms can form with each other become weaker. As a result, these elements have lower melting and boiling points. The lowest melting and boiling points are reached at mercury, whose d orbitals are completely filled. Mercury, Hg, has the second-lowest melting and boiling points in this period. The noble gas radon, Rn, is the only element in Period 6 with a lower boiling point than that of mercury.

As you proceed past mercury, the melting and boiling points again begin to rise as electrons are now added to the p orbital. The melting and boiling points continue to rise until they peak at the elements whose porbitals are almost half filled. Another decrease is seen as electrons pair up to fill p orbitals. When the noble gas radon, Rn, is reached, the porbitals are completely filled. The noble gases are monatomic and have no bonding forces between atoms. Therefore, their melting and boiling points are unusually low.

# **3** Section Review

# **UNDERSTANDING KEY IDEAS**

- **1.** What is ionization energy?
- 2. Why is measuring the size of an atom difficult?
- **3.** What can you tell about an atom that has high electronegativity?
- **4.** How does electron shielding affect atomic size as you move down a group?
- **5.** What periodic trends exist for ionization energy?
- **6.** Describe one way in which *atomic radius* is defined.
- **7.** Explain how the trends in melting and boiling points differ from the other periodic trends.
- **8.** Why do both atomic size and ionic size increase as you move down a group?
- **9.** How is electron affinity different from electronegativity?
- **10.** What periodic trends exist for electronegativity?
- **11.** Why is electron shielding not a factor when you examine a trend across a period?

# **CRITICAL THINKING**

- **12.** Explain why the noble gases have high ionization energies.
- 13. What do you think happens to the size of an atom when the atom loses an electron? Explain.
- **14.** With the exception of the noble gases, why is an element with a high ionization energy likely to have high electron affinity?
- **15.** Explain why atomic radius remains almost unchanged as you move through Period 2 from Group 14 to Group 18.
- 16. Helium and hydrogen have almost the same atomic size, yet the ionization energy of helium is almost twice that of hydrogen. Explain why hydrogen has a much higher ionization energy than any element in Group 1 does.
- 17. Why does mercury, Hg, have such a low melting point? How would you expect mercury's melting point to be different if the *d*-block contained more groups than it does?
- **18.** What exceptions are there in the increase of ionization energies across a period?

# S E C T I O N

# Where Did the Elements Come From?

**Key Terms** 

- nuclear reaction
- superheavy element

# **O**BJECTIVES

- **Describe** how the naturally occurring elements form.
- **Explain** how a transmutation changes one element into another.

**Describe** how particle accelerators are used to create synthetic elements.

# **Natural Elements**

Of all the elements listed in the periodic table, 93 are found in nature. Three of these elements, technetium, Tc, promethium, Pm, and neptunium, Np, are not found on Earth but have been detected in the spectra of stars. The nebula shown in **Figure 26** is one of the regions in the galaxy where new stars are formed and where elements are made.

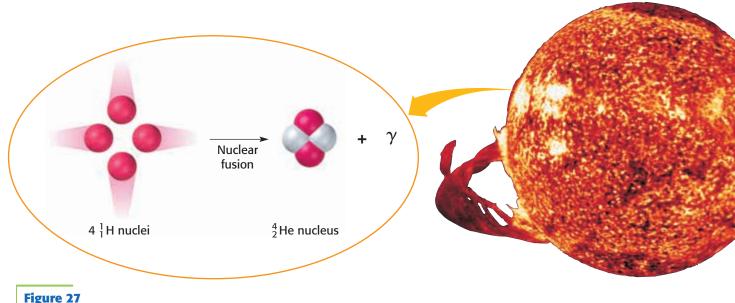
Most of the atoms in living things come from just six elements. These elements are carbon, hydrogen, oxygen, nitrogen, phosphorus, and sulfur. Scientists theorize that these elements, along with all 93 natural elements, were created in the centers of stars billions of years ago, shortly after the universe formed in a violent explosion.



Figure 26

Three natural elements technetium, promethium, and neptunium—have been detected only in the spectra of stars.





Nuclear reactions like those in the sun can fuse four hydrogen nuclei into one helium nucleus, releasing gamma radiation,  $\gamma$ .

# Hydrogen and Helium Formed After the Big Bang

Much of the evidence about the universe's origin points toward a single event: an explosion of unbelievable violence, before which all matter in the universe could fit on a pinhead. This event is known as the *big bang*. Most scientists currently accept this model about the universe's beginnings. Right after the big bang, temperatures were so high that matter could not exist; only energy could. As the universe expanded, it cooled and some of the energy was converted into matter in the form of electrons, protons, and neutrons. As the universe continued to cool, these particles started to join and formed hydrogen and helium atoms.

Over time, huge clouds of hydrogen accumulated. Gravity pulled these clouds of hydrogen closer and closer. As the clouds grew more dense, pressures and temperatures at the centers of the hydrogen clouds increased, and stars were born. In the centers of stars, **nuclear reactions** took place. The simplest nuclear reaction, as shown in **Figure 27**, involves fusing hydrogen nuclei to form helium. Even now, these same nuclear reactions are the source of the energy that we see as the stars' light and feel as the sun's warmth.

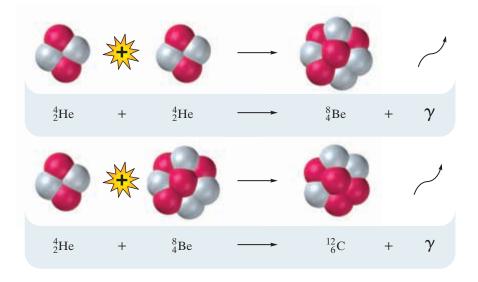
# **Other Elements Form by Nuclear Reactions in Stars**

The mass of a helium nucleus is less than the total mass of the four hydrogen nuclei that fuse to form it. The mass is not really "lost" in this nuclear reaction. Rather, the missing mass is converted into energy. Einstein's equation  $E = mc^2$  describes this mass-energy relationship quantitatively. The mass that is converted to energy is represented by *m* in this equation. The constant *c* is the speed of light. Einstein's equation shows that fusion reactions release very large amounts of energy. The energy released by a fusion reaction is so great it keeps the centers of the stars at very high temperatures.

## nuclear reaction

a reaction that affects the nucleus of an atom

Nuclear reactions can form a beryllium nucleus by fusing helium nuclei. The beryllium nucleus can then fuse with another helium nucleus to form a carbon nucleus.



The temperatures in stars get high enough to fuse helium nuclei with one another. As helium nuclei fuse, elements of still higher atomic numbers form. **Figure 28** illustrates such a process: two helium nuclei fuse to form a beryllium nucleus, and gamma radiation is released. The beryllium nucleus can then fuse with another helium nucleus to form a carbon nucleus. Such repeated fusion reactions can form atoms as massive as iron and nickel.

Very massive stars (stars whose masses are more than 100 times the mass of our sun) are the source of heavier elements. When such a star has converted almost all of its core hydrogen and helium into the heavier elements up to iron, the star collapses and then blows apart in an explosion called a *supernova*. All of the elements heavier than iron on the periodic table are formed in this explosion. The star's contents shoot out into space, where they can become part of newly forming star systems.

# **Transmutations**

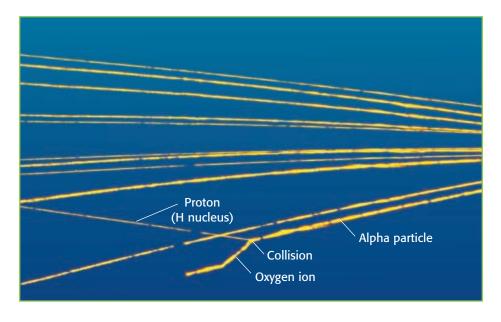
In the Middle Ages, many early chemists tried to change, or transmute, ordinary metals into gold. Although they made many discoveries that contributed to the development of modern chemistry, their attempts to transmute metals were doomed from the start. These early chemists did not realize that a *transmutation*, whereby one element changes into another, is a nuclear reaction. It changes the nucleus of an atom and therefore cannot be achieved by ordinary chemical means.

# **Transmutations Are a Type of Nuclear Reaction**

Although nuclei do not change into different elements in ordinary chemical reactions, transmutations can happen. Early chemists such as John Dalton had insisted that atoms never change into other elements, so when scientists first encountered transmutations in the 1910s, their results were not always believed.

While studying the passage of high-speed alpha particles (helium nuclei) through water vapor in a cloud chamber, Ernest Rutherford observed some long, thin particle tracks. These tracks matched the ones caused by protons in experiments performed earlier by other scientists.





Observe the spot in this cloud-chamber photo where an alpha particle collided with the nucleus of a nitrogen atom. The left track was made by an oxygen atom; the right track, by a proton.

Rutherford reasoned correctly that the atomic nuclei in air were disintegrating upon being struck by alpha particles. He believed that the nuclei in air had disintegrated into the nuclei of hydrogen (protons) plus the nuclei of some other atom.

Two chemists, an American named W. D. Harkins and an Englishman named P.M.S. Blackett, studied this strange phenomenon further. Blackett took photos of 400 000 alpha particle tracks that formed in cloud chambers. He found that 8 of these tracks forked to form a Y, as shown in **Figure 29.** Harkins and Blackett concluded that the Y formed when an alpha particle collided with a nitrogen atom in air to produce an oxygen atom and a proton, and that a transmutation had thereby occurred.

# **Synthetic Elements**

The discovery that a transmutation had happened started a flood of research. Soon after Harkins and Blackett had observed a nitrogen atom forming oxygen, other transmutation reactions were discovered by bombarding various elements with alpha particles. As a result, chemists have synthesized, or created, more elements than the 93 that occur naturally. These are *synthetic elements*. All of the transuranium elements, or those with more than 92 protons in their nuclei, are synthetic elements. To make them, one must use special equipment, called *particle accelerators*, described below.

# **The Cyclotron Accelerates Charged Particles**

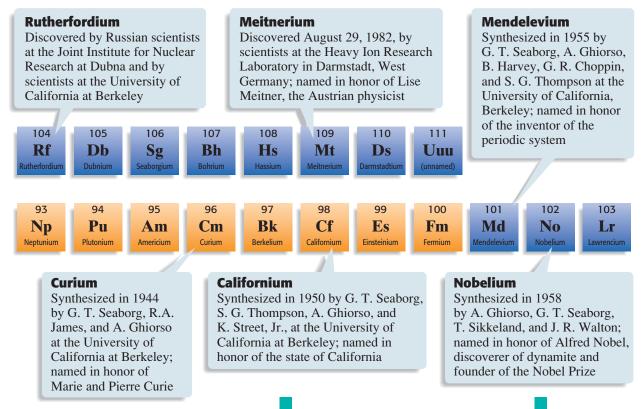
Many of the first synthetic elements were made with the help of a cyclotron, a particle accelerator invented in 1930 by the American scientist E.O. Lawrence. In a cyclotron, charged particles are given one pulse of energy after another, speeding them to very high energies. The particles then collide and fuse with atomic nuclei to produce synthetic elements that have much higher atomic numbers than naturally occurring elements do. However, there is a limit to the energies that can be reached with a cyclotron and therefore a limit to the synthetic elements that it can make.

# The Synchrotron Is Used to Create Superheavy Elements

As a particle reaches a speed of about one-tenth the speed of light, it gains enough energy such that the relation between energy and mass becomes an obstacle to any further acceleration. According to the equation  $E = mc^2$ , the increase in the particle's energy also means an increase in its mass. This makes the particle accelerate more slowly so that it arrives too late for the next pulse of energy from the cyclotron, which is needed to make the particle go faster.

The solution was found with the synchrotron, a particle accelerator that times the pulses to match the acceleration of the particles. A synchrotron can accelerate only a few types of particles, but those particles it can accelerate reach enormous energies. Synchrotrons are now used in many areas of basic research, including explorations into the foundations of matter itself. The Fermi National Accelerator Laboratory in Batavia, IL has a circular accelerator which has a circumference of 4 mi! Subatomic particles are accelerated through this ring to 99.9999% of the speed of light.

# **Synthetic Element Trivia**



## Figure 30

All of the highlighted elements are synthetic. Those shown in orange were created by making moving particles collide with stationary targets. The elements shown in blue were created by making nuclei collide. Once the particles have been accelerated, they are made to collide with one another. **Figure 30** shows some of the **superheavy elements** created with such collisions. When a synchrotron is used to create an element, only a very small number of nuclei actually collide. As a result, only a few nuclei may be created in these collisions. For example, only three atoms of meitnerium were detected in the first attempt, and these atoms lasted for only 0.0034 s. Obviously, identifying elements that last for such a short time is a difficult task. Scientists in only a few nations have the resources to carry out such experiments. The United States, Germany, Russia, and Sweden are the locations of the largest such research teams.

One of the recent superheavy elements that scientists report is element 114. To create element 114, Russian scientists took plutonium-244, supplied by American scientists, and bombarded it with accelerated calcium-40 atoms for 40 days. In the end, only a single nucleus was detected. It lasted for 30 seconds before decaying into element 112.

Most superheavy elements exist for only a tiny fraction of a second. Thirty seconds is a very long life span for a superheavy element. This long life span of element 114 points to what scientists have long suspected: that an "island of stability" would be found beginning with element 114. Based on how long element 114 lasted, their predictions may have been correct. However, scientists still must try to confirm that element 114 was in fact created. The results of a single experiment are never considered valid unless the experiments are repeated and produce the same results.

### superheavy element

an element whose atomic number is greater than 106

# A Section Review

# **UNDERSTANDING KEY IDEAS**

- **1.** How and where did the natural elements form?
- **2.** What element is the building block for all other natural elements?
- **3.** What is a synthetic element?
- **4.** What is a transmutation?
- **5.** Why is transmutation classified as a nuclear reaction?
- **6.** How did Ernest Rutherford deduce that he had observed a transmutation in his cloud chamber?
- **7.** How are cyclotrons used to create synthetic elements?
- 8. How are superheavy elements created?

# **CRITICAL THINKING**

- **9.** Why is the following statement *not* an example of a transmutation? Zinc reacts with copper sulfate to produce copper and zinc sulfate.
- **10.** Elements whose atomic numbers are greater than 92 are sometimes referred to as the transuranium elements. Why?
- **11.** Why must an extremely high energy level be reached before a fusion reaction can take place?
- **12.** If the synchrotron had not been developed, how would the periodic table look?
- **13.** What happens to the mass of a particle as the particle approaches the speed of light?
- **14.** How many different kinds of nuclear reactions must protons go through to produce a carbon atom?



# SCIENCE AND TECHNOLOGY

# CAREER APPLICATION



# **Materials Scientist**


A materials scientist is interested in discovering materials that can last through harsh conditions, have unusual properties, or perform unique functions. These materials might include the following: a lightweight plastic that conducts electricity; extremely light but strong materials to construct a space platform; a plastic that can replace iron and aluminum in building automobile engines; a new building material that expands and contracts very little, even in extreme temperatures; or a strong, flexible, but extremely tough material that can replace bone or connective tissue in surgery. Materials engineers develop such materials and discover ways to mold or shape these materials into usable forms. Many materials scientists work in the aerospace industry and develop new materials that can lower the mass of aircraft, rockets, and space vehicles.



# Superconductors

# Superconductivity Discovered

It has long been known that a metal becomes a better conductor as its temperature is lowered. In 1911, Heike Kamerlingh Onnes, a Dutch physicist, was studying this effect on mercury. When he used liquid helium to cool the metal to about -269°C, an unexpected



The strong magnetic field produced by these superconducting electromagnets can suspend this 8 cm disk.

thing happened—the mercury lost all resistance and became a superconductor. Scientists were excited about this new discovery, but the use of superconductors was severely limited by the huge expense of cooling them to near absolute zero. Scientists began research to find a material that would superconduct at temperatures above  $-196^{\circ}$ C, the boiling point of cheap-to-produce liquid nitrogen.

# "High-Temperature" Superconductors

Finally, in 1987 scientists discovered materials that became superconductors when cooled to only –183°C. These "high-temperature" superconductors were not metals but ceramics; usually copper oxides combined with elements such as yttrium or barium.

High-temperature superconductors are used in building very powerful electromagnets that are not limited by resistance or heat. These magnets can be used to build powerful particle accelerators and high-efficiency electric motors and generators. Engineers are working to build a system that will use superconducting electromagnets to levitate a passenger train above its guide rail so that the train can move with little friction and thus save fuel.

# Questions

- **1.** How does temperature normally affect electrical conductivity in metals?
- 2. What happened unexpectedly when mercury was cooled to near absolute zero?
- **3.** How might consumers benefit from the use of superconducting materials?

# CHAPTER HIGHLIGHTS

## **KEY TERMS**

periodic law valence electron group period

main-group element alkali metal alkaline-earth metal halogen noble gas transition metal lanthanide actinide alloy

ionization energy electron shielding bond radius electronegativity

nuclear reaction superheavy element

# KEY IDEAS

## **SECTION ONE** How Are Elements Organized?

- John Newlands, Dmitri Mendeleev, and Henry Moseley contributed to the development of the periodic table.
- The periodic law states that the properties of elements are periodic functions of the elements' atomic numbers.
- In the periodic table, elements are ordered by increasing atomic number. Rows are called *periods*. Columns are called *groups*.
- Elements in the same period have the same number of occupied energy levels. Elements in the same group have the same number of valence electrons.

# SECTION TWO Tour of the Periodic Table

- The main-group elements are Group 1 (alkali metals), Group 2 (alkaline-earth metals), Groups 13–16, Group 17 (halogens), and Group 18 (noble gases).
- Hydrogen is in a class by itself.
- Most elements are metals, which conduct electricity. Metals are also ductile and malleable.
- Transition metals, including the lanthanides and actinides, occupy the center of the periodic table.

# SECTION THREE Trends in the Periodic Table

- Periodic trends are related to the atomic structure of the elements.
- Ionization energy, electronegativity, and electron affinity generally increase as you move across a period and decrease as you move down a group.
- Atomic radius and ionic size generally decrease as you move across a period and increase as you move down a group.
- Melting points and boiling points pass through two cycles of increasing, peaking, and then decreasing as you move across a period.

# **SECTION FOUR** Where Did the Elements Come From?

- The 93 natural elements were formed in the interiors of stars. Synthetic elements (elements whose atomic numbers are greater than 93) are made using particle accelerators.
- A transmutation is a nuclear reaction in which one nucleus is changed into another nucleus.



# **USING KEY TERMS**

- **1.** What group of elements do Ca, Be, and Mg belong to?
- **2.** What group of elements easily gains one valence electron?
- **3.** What category do most of the elements of the periodic table fall under?
- **4.** What is the term for the energy released when an atom gains an electron?
- 5. What are elements 90–103 called?
- **6.** Give an example of a nuclear reaction. Describe the process by which it takes place.
- **7.** What are elements in the first group of the periodic table called?
- **8.** What atomic property affects periodic trends down a group in the periodic table?
- **9.** What two atomic properties have an increasing trend as you move across a period?
- 10. Write a paragraph describing in your own words how synthetic elements are created. Discuss what modification has to be made to the equipment in order to synthesize superheavy elements.
- **11.** Which group of elements has very high ionization energies and very low electron affinities?
- **12.** How many valence electrons does a fluorine atom have?
- **13.** Give an example of an alloy.

# **UNDERSTANDING KEY IDEAS**

# **How Are Elements Organized?**

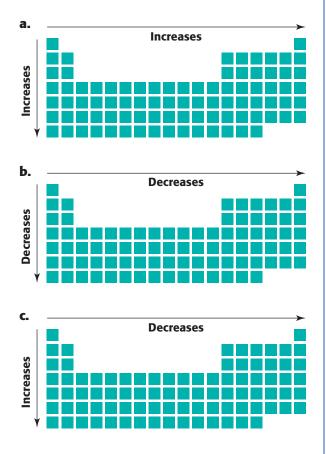
- **14.** How was Moseley's arrangement of the elements in the periodic table different from Mendeleev's?
- **15.** What did the gaps on Mendeleev's periodic table represent?
- **16.** Why was Mendeleev's periodic table accepted by most chemists?
- **17.** What determines the horizontal arrangement of the periodic table?
- **18.** Why is barium, Ba, placed in Group 2 and in Period 6?

## **Tour of the Periodic Table**

- **19.** Why is hydrogen in a class by itself?
- **20.** All halogens are highly reactive. What causes these elements to have similar chemical behavior?
- **21.** What property do the noble gases share? How do the electron configurations of the noble gases give them this shared property?
- **22.** How do the electron configurations of the transition metals differ from those of the metals in Groups 1 and 2?
- **23.** Why is carbon, a nonmetal element, added to iron to make nails?
- **24.** If an element breaks when it is struck with a hammer, could it be a metal? Explain.
- **25.** Why are the lanthanides and actinides placed at the bottom of the periodic table?
- **26.** Explain why the main-group elements are also known as representative elements.

## **Trends in the Periodic Table**

- **27.** What periodic trends exist for ionization energy? How does this trend relate to different energy levels?
- **28.** Why don't chemists define atomic radius as the radius of the electron cloud that surrounds a nucleus?
- **29.** How does the periodic trend of atomic radius relate to the addition of electrons?
- **30.** What happens to electron affinity as you move across a period beginning with Group 1? Why do these values change as they do?
- **31.** Identify which trend diagram below describes atomic radius.



- **32.** What periodic trends exist for electronegativity? Explain the factors involved.
- **33.** Why are the melting and boiling points of mercury almost the lowest of the elements in its period?

## Where Did the Elements Come From?

- **34.** How does nuclear fusion generate energy?
- **35.** What happens in the nucleus of an atom when a transmutation takes place?
- **36.** Why are technetium, promethium, and neptunium considered natural elements even though they are not found on Earth?
- **37.** Why must a synchrotron be used to create a superheavy element?
- **38.** What role did supernovae play in creating the natural elements?
- **39.** What two elements make up most of the matter in a star?

# **MIXED REVIEW**

- **40.** Without looking at the periodic table, identify the period and group in which each of the following elements is located.
  - **a.** [Rn]7s<sup>1</sup>
  - **b.**  $[Ar]4s^2$
  - **c.** [Ne] $3s^2 3p^6$
- 41. Which of the following ions has the electron configuration of a noble gas: Ca<sup>+</sup> or Cl<sup>-</sup>? (Hint: Write the electron configuration for each ion.)
- **42.** When 578 kJ/mol of energy is supplied, Al loses one valence electron. Write the electron configuration of the ion that forms.
- **43.** Name three periodic trends you encounter in your life.
- **44.** How do the electron configurations of the lanthanide and actinide elements differ from the electron configurations of the other transition metals?
- 45. Use the periodic table to describe the chemical properties of the following elements:a. iodine, I
  - **b.** krypton, Kr
  - **c.** rubidium, Rb


- **46.** The electron configuration of argon differs from those of chlorine and potassium by one electron each. Compare the reactivity of these three elements, and relate them to their electron configurations.
- **47.** What trends were first used to classify the elements? What trends were discovered after the elements were classified in the periodic table?
- **48.** Among the main-group elements, what is the relationship between group number and the number of valence electrons among group members?

# **CRITICAL THINKING**

- **49.** Consider two main-group elements, A and B. Element A has an ionization energy of 419 kJ/mol. Element B has an ionization energy of 1000 kJ/mol. Which element is more likely to form a cation?
- **50.** Argon differs from both chlorine and potassium by one proton each. Compare the electron configurations of these three elements to explain the reactivity of these elements.
- **51.** While at an amusement park, you inhale helium from a balloon to make your voice higher pitched. A friend says that helium reacts with and tightens the vocal cords to make your voice have the higher pitch. Could he be correct? Why or why not?
- **52.** In his periodic table, Mendeleev placed Be, Mg, Zn, and Cd in one group and Ca, Sr, Ba, and Pb in another group. Examine the electron configurations of these elements, and explain why Mendeleev grouped the elements this way.
- 53. The atomic number of yttrium, which follows strontium in the periodic table, exceeds the atomic number of strontium by one. Barium is 18 atomic numbers after strontium but it falls directly beneath strontium

in the periodic table. Does strontium share more properties with yttrium or barium? Explain your answer.

**54.** Examine the following diagram.



Explain why the structure shown on the right was drawn to have a smaller radius than the structure on the left.

# **ALTERNATIVE ASSESSMENT**

- 55. Select an alloy. You can choose one mentioned in this book or find another one by checking the library or the Internet. Obtain information on how the alloy is made. Obtain information on how the alloy is used for practical purposes.
- **56.** Construct a model of a synchrotron. Check the library and Internet for information about synchrotrons. You may want to contact a synchrotron facility directly to find out what is currently being done in the field of synthetic elements.
- 57. In many labeled foods, the mineral content is stated in terms of the mass of the element, in a stated quantity of food. Examine the product labels of the foods you eat. Determine which elements are represented in your food and what function each element serves in the body. Make a poster of foods that are good sources of minerals that you need.

# **CONCEPT MAPPING**



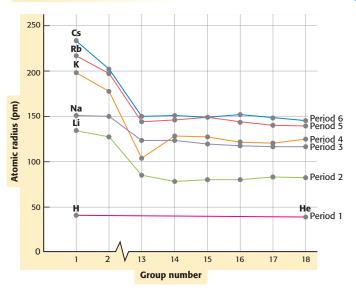
**58.** Use the following terms to create a concept map: *atomic number, atoms, electrons, periodic table,* and *protons.* 

# FOCUS ON GRAPHING

Study the graph below, and answer the questions that follow. For help in interpreting graphs, see Appendix B, "Study Skills for Chemistry."

- **59.** What relationship is represented in the graph shown?
- **60.** What do the numbers on the *y*-axis represent?
- **61.** In every Period, which Group contains the element with the greatest atomic radius?
- **62.** Why is the axis representing group number drawn the way it is in going from Group 2 to Group 13?
- **63.** Which period shows the greatest change in atomic radius?
- **64.** Notice that the points plotted for the elements in Periods 5 and 6 of Group 2 overlap. What does this overlap indicate?

## Atomic Radii of Main-Block Elements





# **65. Graphing Calculator**

Graphing Atomic Radius Vs. Atomic Number

The graphing calculator can run a program that graphs data such as atomic radius versus atomic number. Graphing the data within the different periods will allow you to discover trends.

**Go to Appendix C.** If you are using a TI-83 Plus, you can download the program and data sets and run the application as directed. Press the APPS key on your calculator, then choose the application CHEMAPPS. Press 8, then highlight ALL on the screen, press 1, then highlight LOAD and press 2 to load the data into your calculator. Quit the application, and then run the program RADIUS. For  $L_1$ , press **2nd** and **LIST**, and choose **ATNUM**. For  $L_2$ , press **2nd** and **LIST** and choose **ATRAD**.

If you are using another calculator, your teacher will provide you with keystrokes and data sets to use.

- **a.** Would you expect any atomic number to have an atomic radius of 20 pm? Explain.
- **b.** A relationship is considered a function if it can pass a vertical line test. That is, if a vertical line can be drawn anywhere on the graph and only pass through one point, the relationship is a function. Does this set of data represent a function? Explain.
- **c.** How would you describe the graphical relationship between the atomic numbers and atomic radii?

# **STANDARDIZED TEST PREP**



# UNDERSTANDING CONCEPTS

Directions (1-4): For each question, write on a separate sheet of paper the letter of the correct answer.

- 1 Which of the following elements is formed in stars?
  - **A.** curium
  - **B.** einsteinium
- **C.** gold

**D.** mendelevium

2 Why are the Group 17 elements, the halogens, the most reactive of the nonmetal elements?

- **F.** They have the largest atomic radii.
- **G.** They have the highest ionization energies.
- **H.** They are the farthest right on the periodic table.
- **I.** They require only one electron to fill their outer energy level.

3 Which of the following is a property of noble gases as a result of their stable electron configuration?

- A. large atomic radii
- **B.** high electron affinities
- **C.** high ionization energies
- **D.** a tendency to form both cations and anions
- Which of these is a transition element? F Ba L Ea

	Da		I.C
G.	С	I.	Xe

Directions (5-7): For each question, write a short response.



5 How did the discovery of the elements that filled the gaps in Mendeleev's periodic table increase confidence in the periodic table?

6 Why is iodine placed after tellurium on the periodic table if the atomic mass of tellurium is less than that of iodine?

7 What is the outermost occupied energy level in atoms of the elements in Period 4?

# **READING SKILLS**

Directions (8–10): Read the passage below. Then answer the questions.

The atomic number of beryllium is one less than that of boron, which follows it on the periodic table. Strontium, which is directly below beryllium in period 5 of the periodic table has 34 more protons and 34 more electrons than beryllium. However, the properties of beryllium resemble the much larger strontium more than those of similar-sized boron.

8

The properties of beryllium are more similar to those of strontium than those of boron because

- **A.** A strontium atom is larger than a boron atom.
- **B.** Strontium and beryllium are both reactive nonmetals.
- **C.** A strontium atom has more electrons than a boron atom.
- **D.** Strontium has the same number of valence electrons as beryllium.

9 Beryllium and strontium are both located in the second column of the periodic table. To which of these classifications do they belong?

- **F.** alkali metals
- **G.** alkaline earth metals
- **H.** rare earth metals
- **I.** transition metals

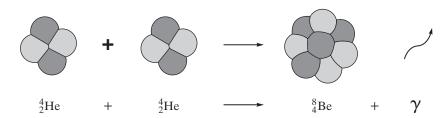
**10** Why is it easier to determine to which column of the periodic table an element belongs than to determine to which row it belongs, based on observations of its properties?



# **INTERPRETING GRAPHICS**

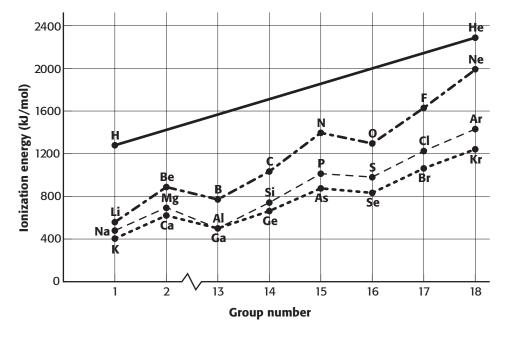
*Directions (11–13):* For *each* question below, record the correct answer on a separate sheet of paper.

Use the diagram below to answer question 11.



- 11 What process is represented by this illustration?
  - **A.** chemical reaction
  - **B.** ionization
  - **C.** nuclear fission
  - **D.** nuclear fusion

The graph below shows the ionization energies (kilojoules per mole) of mainblock elements. Use it to answer questions 12 and 13.



# **Ionization Energies of Main-Block Elements**

# Which of these elements requires the most energy to remove an electron? F. argon H. nitrogen G. fluorine I. oxygen

**13** Explain the trend in ionization energy within a group on the periodic table.



Before looking at the answer choices for a question, try to answer the question yourself.

# CHAPTER

5

# IONS AND IONIC COMPOUNDS

The photograph provides a striking view of an ordinary substance—sodium chloride, more commonly known as table salt. Sodium chloride, like thousands of other compounds, is usually found in the form of crystals. These crystals are made of simple patterns of ions that are repeated over and over, and the result is often a beautifully symmetrical shape.

lonic compounds share many interesting characteristics in addition to the tendency to form crystals. In this chapter you will learn about ions, the compounds they form, and the characteristics that these compounds share.

# **START-UPACTIVITY**

# **Hard Water**

# SAFETY PRECAUTIONS



# PROCEDURE

- 1. Fill two 14 × 100 test tubes halfway with distilled water and a third test tube with tap water.
- **2.** Add about 1 tsp **Epsom salts** to one of the test tubes containing distilled water to make "hard water." Label the appropriate test tubes "Distilled water," "Tap water," and "Hard water."
- **3.** Add a squirt of **liquid soap** to each test tube. Take one test tube, stopper it with a **cork**, and shake vigorously for 15 s. Repeat with the other two test tubes.
- 4. Observe the suds produced in each test tube.

# **ANALYSIS**

- **1.** Which water sample produces the most suds? Which produces the least suds?
- **2.** What is meant by the term "hard water"? Is the water from your tap "hard water"?

# **Pre-Reading Questions**

- What is the difference between an atom and an ion?
- 2 How can an atom become an ion?
- 3) Why do chemists call table salt sodium chloride?
- Why do chemists write the formula for sodium chloride as NaCl?

# CONTENTS



# SECTION 1 Simple lons

Simple foils

# **SECTION 2**

**Ionic Bonding and Salts** 

# **SECTION 3**

Names and Formulas of Ionic Compounds



# S E C T I O N



# Simple lons

# **Key Terms**

- octet rule
- ion
- cation
- anion

# **O**BJECTIVES

- **Relate** the electron configuration of an atom to its chemical reactivity.
- **Determine** an atom's number of valence electrons, and use the octet rule to predict what stable ions the atom is likely to form.
- **Explain** why the properties of ions differ from those of their parent atoms.

# **Chemical Reactivity**

Some elements are highly reactive, while others are not. For example, **Figure 1** compares the difference in reactivity between oxygen and neon. Notice that oxygen reacts readily with magnesium, but neon does not. Why is oxygen so reactive while neon is not? How much an element reacts depends on the electron configuration of its atoms. Examine the electron configuration for oxygen.

$$[O] = 1s^2 2s^2 2p^4$$


Notice that the 2p orbitals, which can hold six electrons, have only four. The electron configuration of a neon atom is shown below.

$$[Ne] = 1s^2 2s^2 2p^6$$

Notice that the 2p orbitals in a neon atom are full with six electrons.



Because of its electron configuration, oxygen reacts readily with magnesium (a). In contrast, neon's electron configuration makes it unreactive (b).





magnesium in oxygen

а

magnesium in neon

b

# **Noble Gases Are the Least Reactive Elements**

Neon is a member of the noble gases, which are found in Group 18 of the periodic table. The noble gases show almost no chemical reactivity. Because of this, noble gases have a number of uses. For example, helium is used to fill balloons that float in air, which range in size from party balloons to blimps. Like neon, helium will not react with the oxygen in the air. The electron configuration for helium is  $1s^2$ . The two electrons fill the first energy level, making helium stable.

The other noble gases also have filled outer energy levels. This electron configuration can be written as  $ns^2np^6$  where n represents the outer energy level. Notice that this level has eight electrons. These eight electrons fill the *s* and *p* orbitals, making these noble gases stable. In most chemical reactions, atoms tend to match the *s* and *p* electron configurations of the noble gases. This tendency is called the **octet rule**.

# **Alkali Metals and Halogens Are the Most Reactive Elements**

Based on the octet rule, an atom whose outer s and p orbitals do not match the electron configurations of a noble gas will react to lose or gain electrons so the outer orbitals will be full. This prediction holds true for the alkali metals, which are some of the most reactive elements. **Figure 2** shows what happens when potassium, an alkali metal, is dropped into water. An explosive reaction occurs immediately, releasing heat and light.

As members of Group 1, alkali metals have only one electron in their outer energy level. When added to water, a potassium atom gives up this electron in its outer energy level. Then, potassium will have the s and p configuration of a noble gas.

$$1s^22s^22p^63s^23p^64s^1 \rightarrow 1s^22s^22p^63s^23p^6$$

The halogens are also very reactive. As members of Group 17, they have seven electrons in their outer energy level. By gaining just one electron, a halogen will have the *s* and *p* configuration of a noble gas. For example, by gaining one electron, chlorine's electron configuration becomes  $1s^22s^22p^63s^23p^6$ .





Refer to the "Periodic Table" chapter for a discussion of the stability of the noble gases.



## octet rule

a concept of chemical bonding theory that is based on the assumption that atoms tend to have either empty valence shells or full valence shells of eight electrons

### Figure 2

Alkali metals, such as potassium, react readily with a number of substances, including water.

# **Topic Link**

Refer to the "Periodic Table" chapter for more about valence electrons.

## Figure 3

The periodic table shows the electron configuration of each element. The number of electrons in the outermost energy level is the number of valence electrons.

# **Valence Electrons**

You may have noticed that the electron configuration of potassium after it loses one electron is the same as that of chlorine after it gains one. Also, both configurations are the same as that of the noble gas argon.

$$[Ar] = 1s^2 2s^2 2p^6 3s^2 3p^6$$

After reacting, both potassium and chlorine have become stable. The atoms of many elements become stable by achieving the electron configuration of a noble gas. These electrons in the outer energy level are known as valence electrons.

# **Periodic Table Reveals an Atom's Number of Valence Electrons**

It is easy to find out how many valence electrons an atom has. All you have to do is check the periodic table.

For example, **Figure 3** highlights the element magnesium, Mg. The periodic table lists its electron configuration.

$$[Mg] = [Ne]3s^2$$


This configuration shows that a magnesium atom has two valence electrons in the 3*s* orbital.

Now check the electron configuration of phosphorus, which is also highlighted in **Figure 3**.

$$[P] = [Ne]3s^23p^3$$

This configuration shows that a phosphorus atom has five valence electrons. Two valence electrons are in the 3s orbital, and three others are in the 3p orbitals.

Group 1							Group 18
Hydrogen		Helium					
H	Group 2	Group 13	Group 14	Group 15	Group 16	Group 17	He
Lithium Li	Beryllium <b>Be</b>	Boron B	Carbon C	Nitrogen N	Oxygen O	Fluorine F	<sup>Neon</sup> Ne
Sodium	Magnesium	Aluminum	Silicon	Phosphorus	Sulfur	Chlorine	Argon



Recall that potassium loses its one valence electron so it will have the electron configuration of a noble gas. But why doesn't a potassium atom gain seven more electrons to become stable instead? The reason is the energy that is involved. Removing one electron requires far less energy than adding seven more.

When it gives up one electron to be more stable, a potassium atom also changes in another way. Recall that all atoms are uncharged because they have equal numbers of protons and electrons. For example, a potassium atom has 19 protons and 19 electrons. After giving up one electron, potassium still has 19 protons but only 18 electrons. Because the numbers are not the same, there is a net electrical charge. So the potassium atom becomes an **ion** with a 1+ charge, as shown in **Figure 4**. The following equation shows how a potassium atom forms an ion.

$$K \longrightarrow K^{+} + e^{-}$$

An ion with a positive charge is called a **cation.** A potassium cation has an electron configuration just like the noble gas argon.

$$[K^+] = 1s^2 2s^2 2p^6 3s^2 3p^6 \qquad [Ar] = 1s^2 2s^2 2p^6 3s^2 3p^6$$

one electron rather than give up its seven valence electrons. By gaining

an electron to be more stable, a chlorine atom becomes an ion with a 1– charge, as illustrated in **Figure 4**. The following equation shows the for-

mation of a chlorine ion from a chlorine atom.

In the case of chlorine, far less energy is required for an atom to gain

an atom, radical, or molecule that has gained or lost one or more electrons and has a negative or positive charge

## cation

an ion that has a positive charge

## anion

an ion that has a negative charge

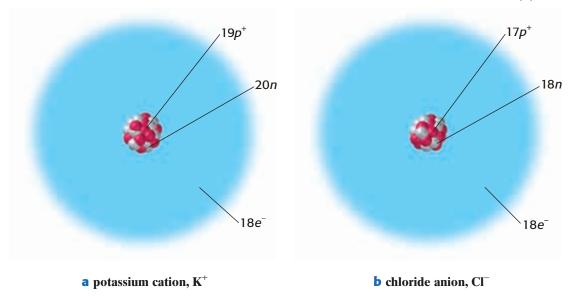
### $Cl + e^- \rightarrow Cl^-$

An ion with a negative charge is called an **anion**. A chlorine anion has an electron configuration just like the noble gas argon.

$$[Cl-] = 1s22s22p63s23p6 [Ar] = 1s22s22p63s23p6$$



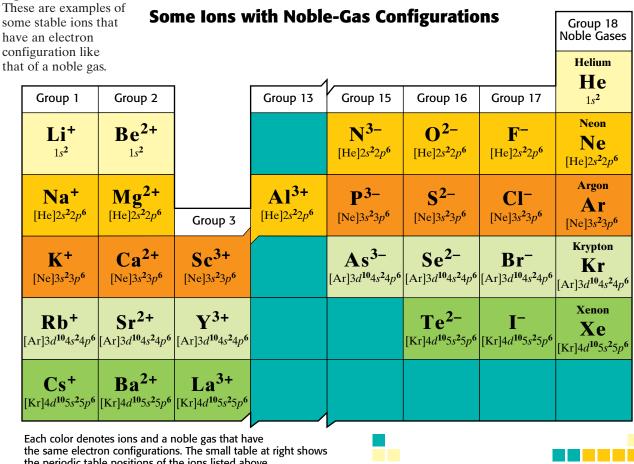
A potassium atom can lose an electron to become a potassium cation (**a**) with a 1+ charge. After gaining an electron, a chlorine atom becomes a chlorine anion (**b**) with a 1- charge.




# **Characteristics of Stable Ions**

How does an atom compare to the ion that it forms after it loses or gains an electron? Use of the same name for the atom and the ion that it forms indicates that the nucleus is the same as it was before. Both the atom and the ion have the same number of protons and neutrons. When an atom becomes an ion, it only involves loss or gain of electrons.

Recall that the chemical properties of an atom depend on the number and configuration of its electrons. Therefore, an atom and its ion have different chemical properties. For example, a potassium cation has a different number of electrons from a neutral potassium atom, but the same number of electrons as an argon atom. A chlorine anion also has the same number of electrons as an argon atom. However, it is important to realize that an ion is still quite different from a noble gas. An ion has an electrical charge, so therefore it forms compounds, and also conducts electricity when dissolved in water. Noble gases are very unreactive and have none of these properties.



the periodic table positions of the ions listed above.



**Figure 5** 

#### **Many Stable Ions Have Noble-Gas Configurations**

Potassium and chlorine are not the only atoms that form stable ions with a complete octet of valence electrons. Figure 5 lists examples of other atoms that form ions with a full octet. For example, examine how calcium, Ca, forms a stable ion. The electron configuration of a calcium atom is written as follows.

$$[Ca] = 1s^2 2s^2 2p^6 3s^2 3p^6 4s^2$$

By giving up its two valence electrons in the 4s orbital, calcium forms a stable cation with a 2+ charge that has an electron configuration like that of argon.

$$[\mathrm{Ca}^{2+}] = 1s^2 2s^2 2p^6 3s^2 3p^6$$

#### Some Stable Ions Do Not Have Noble-Gas Configurations

Not all atoms form stable ions with an electron configuration like those of noble gases. As illustrated in Figure 6, transition metals often form ions without complete octets. Notice that these stable ions are all cations. Also notice in Figure 6 that some elements, mostly transition metals, can form several stable ions that have different charges. For example, copper, Cu, can give up one electron, forming a Cu<sup>+</sup> cation. It can also give up two electrons, forming a  $Cu^{2+}$  cation. Both the  $Cu^{+}$  and  $Cu^{2+}$  cations are stable even though they do not have noble-gas configurations.

## **Stable Ions Formed by the Transition Elements and Some Other Metals**

Group 4	Group 5	Group 6	Group 7	Group 8	Group 9	Group 10	Group 11	Group 12	Group 13	Group 14
Ti <sup>2+</sup> Ti <sup>3+</sup>						Ni <sup>2+</sup>	Cu <sup>+</sup> Cu <sup>2+</sup>	Zn <sup>2+</sup>	Ga <sup>2+</sup> Ga <sup>3+</sup>	Ge <sup>2+</sup>
		Mo <sup>3+</sup>	Tc <sup>2+</sup>			Pd <sup>2+</sup>	Ag <sup>+</sup> Ag <sup>2+</sup>	Cd <sup>2+</sup>	In <sup>+</sup> In <sup>2+</sup> In <sup>3+</sup>	Sn <sup>2+</sup>
Hf <sup>4+</sup>			Re <sup>4+</sup> Re <sup>5+</sup>						Tl <sup>+</sup> Tl <sup>3+</sup>	

The small table at left shows the periodic table positions of the ions listed above.

**Figure 6** 

Some stable ions do not

have electron configurations like those of the noble gases.



chapter for more about electron configuration.

## **Atoms and Ions**

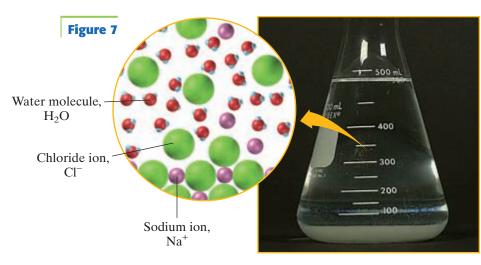
Many atoms form stable ions that have noble-gas configurations. It is important to remember that these elements do not actually *become* noble gases. Having identical electron configurations does not mean that a sodium cation is a neon atom. The sodium cation still has 11 protons and 12 neutrons, like a sodium atom that has not reacted to form an ion. But like a noble-gas atom, a sodium ion is very unlikely to gain or lose any more electrons.

#### **Ions and Their Parent Atoms Have Different Properties**

Like potassium and all other alkali metals of Group 1, sodium is extremely reactive. When it is placed in water, a violent reaction occurs, producing heat and light. Like all halogens of Group 17, chlorine is extremely reactive. In fact, atoms of chlorine react with each other to form molecules of chlorine, Cl<sub>2</sub>, a poisonous, yellowish green gas. As a pure element, chlorine is almost always found in nature as Cl<sub>2</sub> molecules rather than as individual Cl atoms.

Because both sodium and chlorine are very reactive, you might expect a violent reaction when these two are brought together. This is exactly what happens. If a small piece of sodium is lowered into a flask filled with chlorine gas, there is a violent reaction that releases both heat and light. After the reaction is complete, all that remains is a white solid. Even though it is formed from two dangerous elements, it is something you probably eat every day—table salt.

Chemists call this salt *sodium chloride*. Sodium chloride is made from sodium cations and chloride anions. As illustrated in **Figure 7**, these ions have very different properties than those of their parent atoms. That is why salt is not as dangerous to have around your house as the elements that make it up. It does not react with water like sodium metal does because salt contains stable sodium ions, not reactive sodium atoms.



**a** Sodium chloride dissolves in water to produce unreactive sodium cations and chlorine anions.



**b** In contrast, the elements sodium and chlorine are very reactive when they are brought together.

#### **Atoms of Metals and Nonmetal Elements Form Ions Differently**

Nearly all metals form cations, as can be seen by examining their electron configuration. For example, consider the configuration for the Group 2 metal magnesium, Mg.

$$[Mg] = 1s^2 2s^2 2p^6 3s^2$$

To have a noble-gas configuration, the atom must either gain six electrons or lose two. Losing two electrons requires less energy than gaining six. Similarly, for all metals, the energy required to remove electrons from atoms to form ions with a noble-gas configuration is always less than the energy required to add more electrons. As a result, the atoms of metals form cations.

In contrast, the atoms of nonmetal elements form anions. Consider the example of oxygen, whose electron configuration is written as follows.

$$[O] = 1s^2 2s^2 2p^2$$

To have a noble-gas configuration, an oxygen atom must either gain two electrons or lose six. Acquiring two electrons requires less energy than losing six. For other nonmetals, the energy required to add electrons to atoms of nonmetals so that their ions have a noble-gas configuration is always less than the energy required to remove enough electrons. As a result, the atoms of nonmetal elements form anions.

# Section Review

#### **UNDERSTANDING KEY IDEAS**

- **1.** Explain why the noble gases tend not to react.
- **2.** Where are the valence electrons located in an atom?
- **3.** How does a cation differ from an anion?
- 4. State the octet rule.
- **5.** Why do the properties of an ion differ from those of its parent atom?
- **6.** Explain why alkali metals are extremely reactive.
- **7.** How can you determine the number of valence electrons an atom has?
- **8.** Explain why almost all metals tend to form cations.
- **9.** Explain why, as a pure element, oxygen is usually found in nature as O<sub>2</sub>.

#### **CRITICAL THINKING**

- **10.** How could each of the following atoms react to achieve a noble-gas configuration?
  - **a.** iodine
  - **b.** strontium
  - **c.** nitrogen
  - **d.** krypton
- **11.** Write the electron configuration for each of the following ions.
  - **a.** Al<sup>3+</sup>
  - **b.** Se<sup>2–</sup>
  - **c.**  $Sc^{3+}$
  - **d.** As<sup>3–</sup>
- **12.** In what way is an ion the same as its parent atom?
- 13. To achieve a noble-gas configuration, a phosphorus atom will form a P<sup>3-</sup> anion rather than forming a P<sup>5+</sup> cation. Why?

#### S E C T I O N



# Ionic Bonding and Salts

#### **Key Terms**

- salt
- lattice energy
- crystal lattice
- unit cell

#### **O**BJECTIVES

**Describe** the process of forming an ionic bond.



**Explain** how the properties of ionic compounds depend on the nature of ionic bonds.

**Describe** the structure of salt crystals.


# **Ionic Bonding**

You may think that the material shown in **Figure 8** is very valuable. If you look closely, you will see what appear to be chunks of gold. The object shown in **Figure 8** is actually a mineral called *pyrite*, which does not contain any gold. However, the shiny yellow flakes make many people believe that they have discovered gold. All they have really discovered is a mineral that is made of iron cations and sulfur anions.

Because opposite charges attract, cations and anions should attract one another. This is exactly what happens when an ionic bond is formed. In the case of pyrite, the iron cations and sulfur anions attract one another to form an ionic compound.

#### Figure 8

The mineral pyrite is commonly called *fool's gold*. Unlike real gold, pyrite is actually quite common in Earth's crust.



#### **Ionic Bonds Form Between Ions of Opposite Charge**

To understand how an ionic bond forms, take another look at what happens when sodium and chlorine react to form sodium chloride. Recall that sodium gives up its only valence electron to form a stable  $Na^+$  cation. Chlorine, with seven valence electrons, acquires that electron. As a result, a chlorine atom becomes a stable  $Cl^-$  anion.

The force of attraction between the 1+ charge on the sodium cation and the 1– charge on the chloride anion creates the ionic bond in sodium chloride. Recall that sodium chloride is the scientific name for table salt. Chemists call table salt by its scientific name because the word **salt** can actually be used to describe any one of thousands of different ionic compounds. Other salts that are commonly found in a laboratory include potassium chloride, magnesium oxide, and calcium iodide.

All these salts are ionic compounds that are electrically neutral. They are made up of cations and anions that are held together by ionic bonds in a simple, whole-number ratio. For example, sodium chloride consists of sodium cations and chloride anions bonded in a 1:1 ratio. To show this 1:1 ratio, chemists write the formula for sodium chloride as NaCl.

However, the attractions between the ions in a salt do not stop with a single cation and a single anion. These forces are so far reaching that one cation attracts several different anions. At the same time, each anion attracts several different cations. In this way, many ions are pulled together into a tightly packed structure. The tight packing of the ions causes any salt, such as sodium chloride, to have a distinctive crystal structure. The smallest crystal of table salt that you could see would still have more than a billion billion sodium and chloride ions.

#### **Transferring Electrons Involves Energy Changes**

Recall that ionization energy is the energy that it takes to remove the outermost electron from an atom. In other words, moving a negatively charged electron away from an atom that will become a positively charged ion requires an input of energy before it will take place. In the case of sodium, this process can be written as follows.

$$Na + energy \longrightarrow Na^+ + e^-$$

Recall that electron affinity is the energy needed to add an electron onto a neutral atom. However, some elements, such as chlorine, easily accept extra electrons. For elements like this, energy is released when an electron is added. This process can be written as follows.

$$Cl + e^- \longrightarrow Cl^- + energy$$

But this energy released is less than the energy required to remove an electron from a sodium atom. Then why does an ionic bond form if these steps do not provide enough energy? Adding and removing electrons is only part of forming an ionic bond. The rest of the process of forming a salt supplies more than enough energy to make up the difference so that the overall process releases energy.

#### salt

an ionic compound that forms when a metal atom or a positive radical replaces the hydrogen of an acid







#### **Reading Tables AND GRAPHS**

Tables and graphs organize data into an easy-to-see form that is also easy to understand. This text is full of these tools to help you organize and clarify information.

When reading them, be sure to pay close attention to the headings and units of measurement. To get useful information from a table, you must understand how it is organized. Also look for trends or patterns in the table values or graph lines. You may want to design your own tables and graphs to help you understand and remember certain topics as you prepare for a chapter test.

#### lattice energy

the energy associated with constructing a crystal lattice relative to the energy of all constituent atoms separated by infinite distances

## Salt Formation Involves Endothermic Steps

The process of forming the salt sodium chloride can be broken down into five steps as shown in **Figure 9** on the following page. Keep in mind that these steps do not really take place in this order. However, these steps, do model what must happen for an ionic bond to form between sodium cations and chloride anions.

The starting materials are sodium metal and chlorine gas. Energy must be supplied to make the solid sodium metal into a gas. This process takes energy and can be written as follows.

 $Na(solid) + energy \longrightarrow Na(gas)$ 

Recall that energy is also required to remove an electron from a gaseous sodium atom.

$$Na(gas) + energy \longrightarrow Na^+(gas) + e^-$$

No energy is required to convert chlorine into the gaseous state because it is already a gas. However, chlorine gas consists of two chlorine atoms that are bonded to one another. Therefore, energy must be supplied to separate these chlorine atoms so that they can react with sodium. This third process can be written as follows.

$$Cl-Cl(gas) + energy \longrightarrow Cl(gas) + Cl(gas)$$

To this point, the first three steps have all been endothermic. These steps have produced sodium cations and chlorine atoms.

## Salt Formation Also Involves Exothermic Steps

As **Figure 9** illustrates, the next step adds an electron to a chlorine atom to form an anion. This is the first step that releases energy. Recall that this step cannot supply enough energy to remove an electron from a sodium atom. Obviously, this step cannot produce nearly enough energy to drive the first three steps.

The chief driving force for the formation of the salt is the last step, in which the separated ions come together to form a crystal held together by ionic bonds. When a cation and anion form an ionic bond, it is an exothermic process. Energy is released.

$$Na^{+}(gas) + Cl^{-}(gas) \longrightarrow NaCl(solid) + energy$$

The energy released when ionic bonds are formed is called the **lattice energy.** This energy is released when the crystal structure of a salt is formed as the separated ions bond. In the case of sodium chloride, the lattice energy is greater than the energy needed for the first three steps. Without this energy, there would not be enough energy to make the overall process spontaneous. Lattice energy is the key to salt formation.

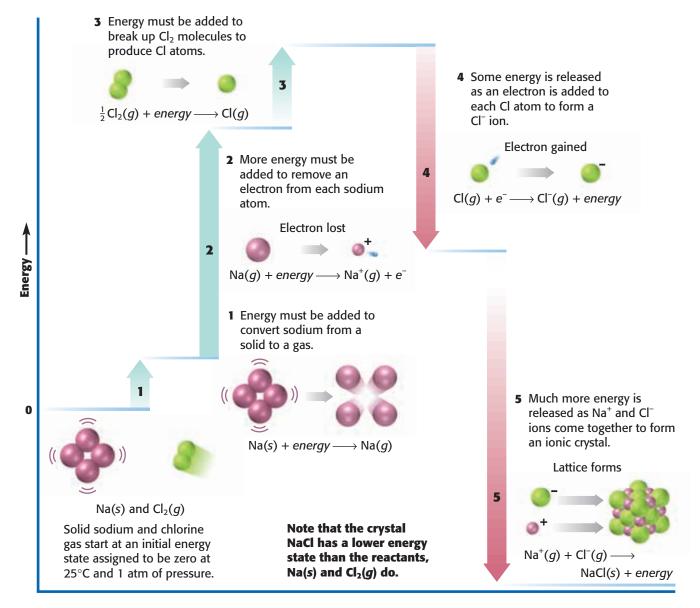
The value of the lattice energy is different if other cations and anions form the salt. For example,  $Na^+$  ions can form salts with anions of any of the halogens. The lattice energy values for each of these salts are about the same. However, when magnesium cations,  $Mg^{2+}$ , form salts, these values

are much higher than the values for salts of sodium. This large difference in lattice energy is due to the fact that ions with greater charge are more strongly attracted to the oppositely charged ions in the crystal. The lattice energy value for magnesium oxide is almost five times greater than that for sodium chloride.

If energy is released when ionic bonds are formed, then energy must be supplied to break these bonds and separate the ions. In the case of sodium chloride, the needed energy can come from water. As a result, a sample of sodium chloride dissolves when it is added to a glass of water. As the salt dissolves, the Na<sup>+</sup> and Cl<sup>-</sup> ions separate as the ionic bonds between them are broken. Because of its much higher lattice energy, magnesium oxide does not dissolve well in water. In this case, the energy that is available in a glass of water is significantly less than the lattice energy of the magnesium oxide. There is not enough energy to separate the Mg<sup>2+</sup> and O<sup>2-</sup> ions from one another.

#### **Figure 9**

The reaction between Na(s)and  $Cl_2(g)$  to form sodium chloride can be broken down into steps. More energy is released overall than is absorbed.



# **Ionic Compounds**

Recall that salts are ionic compounds made of cations and anions. Many of the rocks and minerals in Earth's crust are made of cations and anions held together by ionic bonds. The ratio of cations to anions is always such that an ionic compound has no overall charge. For example, in sodium chloride, for every Na<sup>+</sup> cation, there is a Cl<sup>-</sup> anion to balance the charge. In magnesium oxide, for every Mg<sup>2+</sup> cation, there is an O<sup>2-</sup> anion. Ionic compounds also share certain other chemical and physical properties.

#### **Ionic Compounds Do Not Consist of Molecules**

**Figure 10** shows sodium chloride, an ionic compound, being added to water, a molecular compound. If you could look closely enough into the water, you would find individual water molecules, each made of two hydrogen atoms and one oxygen atom. The pot would be filled with many billions of these individual  $H_2O$  molecules.

Recall that the smallest crystal of table salt that you could see contains many billions of sodium and chloride ions all held together by ionic bonds. However, if you could look closely enough into the salt, all you would see are many Na<sup>+</sup> and Cl<sup>-</sup> ions all bonded together to form a crystal. There are no NaCl molecules.

Elements in Groups 1 and 2 reacting with elements in Groups 16 and 17 will almost always form ionic compounds and not molecular compounds. Therefore, the formula CaO likely indicates an ionic compound because Ca is a Group 2 metal and O is a Group 16 nonmetal. In contrast, the formula ICl likely indicates a molecular compound because both I and Cl are members of Group 17.

However, you cannot be absolutely sure that something is made of ions or molecules just by looking at its formula. That determination must be made in the laboratory.

#### Figure 10

Salt is often added to water for flavor when pasta is being cooked.



#### **Ionic Bonds Are Strong**

Both repulsive and attractive forces exist within a salt crystal. The repulsive forces include those between like-charged ions. Within the crystal, each  $Na^+$  ion repels the other  $Na^+$  ions. The same is true for the  $Cl^-$  ions. Another repulsive force exists between the electrons of ions that are close together, even if the ions have opposite charges.

The attractive forces include those between the positively charged nuclei of one ion and the electrons of other nearby ions. In addition, attractive forces exist between oppositely charged ions. These forces involve more than a single  $Na^+$  ion and a single  $Cl^-$  ion. Within the crystal, each sodium cation is surrounded by six chloride anions. At the same time, each chloride anion is surrounded by six sodium cations. As a result, the attractive force between oppositely charged ions is significantly greater in a crystal than it would be if the sodium cations and chloride anions existed only in pairs.

Overall, the attractive forces are significantly stronger than the repulsive forces, so ionic bonds are very strong.

#### **Ionic Compounds Have Distinctive Properties**

All ionic compounds share certain properties because of the strong attraction between their ions. Compare the boiling point of sodium chloride (1413°C) with that of water, a molecular compound (100°C). Similarly, most other ionic compounds have high melting and boiling points, as you can see in **Table 1**.

To melt, ions cannot be in fixed locations. Because each ion in these compounds forms strong bonds to neighboring ions, considerable energy is required to free them. Still more energy is needed to move ions out of the liquid state and cause boiling.

As a result of their high boiling points, ionic compounds are rarely gaseous at room temperature, while many molecular compounds are. Ice, for example, will eventually melt and then vaporize. In contrast, salt will remain a solid no matter how long it remains at room temperature.



······································											
Compound name	Formula	Type of compound	Melting point °C K	Boiling point °C K							
Magnesium fluoride	MgF <sub>2</sub>	ionic	1261 1534	2239 2512							
Sodium chloride	NaCl	ionic	801 1074	1413 1686							
Calcium iodide	CaI <sub>2</sub>	ionic	784 1057	1100 1373							
Iodine monochloride	ICl	covalent	27 300	97 370							
Carbon tetrachloride	CCl <sub>4</sub>	covalent	-23 250	77 350							
Hydrogen fluoride	HF	covalent	-83 190	20 293							
Hydrogen sulfide	H <sub>2</sub> S	covalent	-86 187	-61 212							
Methane	CH <sub>4</sub>	covalent	-182 91	-164 109							

 Table 1
 Melting and Boiling Points of Compounds

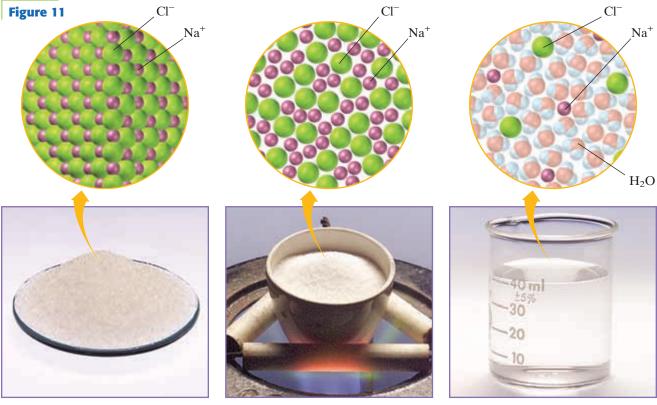


#### Liquid and Dissolved Salts Conduct Electric Current

To conduct an electric current, a substance must satisfy two conditions. First, the substance must contain charged particles. Second, those particles must be free to move. Because ionic compounds are composed of charged particles, you might expect that they could be good conductors. While particles in a solid have some vibrational motion, they remain in fixed locations, as shown by the model in **Figure 11a.** Therefore, ionic solids, such as salts, generally are not conductors of electric current because the ions cannot move.

However, when the ions can move about, salts are excellent electrical conductors. This is possible when a salt melts or dissolves. When a salt melts, the ions that make up the crystal can freely move past each other, as **Figure 11b** illustrates. Molten salts are good conductors of electric current, although they do not conduct as well as metals. Similarly, if a salt dissolves in water, its ions are no longer held tightly in a crystal. Because the ions are free to move, as shown by the model in **Figure 11c**, the solution can conduct electric current.

As often happens in chemistry, there are exceptions to this rule. There is a small class of ionic compounds that can allow charges to move through their crystals. The lattices of these compounds have an unusually open structure, so certain ions can move past others, jumping from one site to another. One of these salts, zirconium oxide, is used in a device that controls emissions from the exhaust of automobiles.



**a** As a solid, an ionic compound has charged particles that are held in fixed positions and cannot conduct electric current.

**b** When melted, an ionic compound conducts electric current because its charged particles move about more freely.

**c** When dissolved, an ionic compound conducts electric current because its charged particles move freely.

#### **Salts Are Hard and Brittle**

Like most other ionic compounds, table salt is fairly hard and brittle. *Hard* means that the crystal is able to resist a large force applied to it. *Brittle* means that when the applied force becomes too strong to resist, the crystal develops a widespread fracture rather than a small dent. Both of these properties can be attributed to the patterns in which the cations and anions are arranged in all salt crystals.

The ions in a crystal are arranged in a repeating pattern, forming layers. Each layer is positioned so that a cation is next to an anion in the next layer. As long as the layers stay in a fixed position relative to one another, the attractive forces between oppositely charged ions will resist motion. As a result, the ionic compound will be hard, and it will take a lot of energy to break all the bonds between layers of ions.

However, if a force causes one layer to move slightly, ions with the same charge will be positioned next to each other. The cations in one layer are now lined up with other cations in a nearby layer. In the same way, anions from one layer are lined up with other anions in a nearby layer. Because the anions are next to each other, the like charges will repel each other and the layers will split apart. This is why all salts shatter along a line extending through the crystal known as a cleavage plane.



# SKILLS 100 11 C

#### How to Identify a Compound as Ionic

You can carry out the following procedures in a laboratory to determine if a substance is an ionic compound.

- Examine the substance. All ionic compounds are solid at room temperature. If the substance is a liquid or gas, then it is not an ionic compound. However, if it is a solid, then it *may* or *may not* be an ionic compound.
- Tap the substance gently. Ionic compounds are hard and brittle. If it is an ionic compound, then it should not break apart easily. If it does break apart, the substance should fracture into tinier crystals and not crumble into a powder.
- Heat a sample of the substance. Ionic compounds generally have high melting and boiling points.
- If the substance melts, use a conductivity apparatus to determine if the melted substance conducts electric current. Ionic compounds are good conductors of electric current in the liquid state.
- Dissolve a sample of the substance in water. Use a conductivity apparatus to see if it conducts electric current. Ionic compounds conduct electric current when dissolved in water.

# **Salt Crystals**

The ions in a salt crystal form repeating patterns, with each ion held in place because there are more attractive forces than repulsive ones. The way the ions are arranged is the same in a number of different salts. Not all salts, however, have the same crystal structure as sodium chloride. Despite their differences, the crystals of all salts are made of simple repeating units. These repeating units are arranged in a salt to form a **crystal lattice**. These arrangements of repeating units within a salt are the reason for the crystal shape that can be seen in most salts.

#### **Crystal Structure Depends on the Sizes and Ratios of Ions**

As the formula for sodium chloride, NaCl, indicates, there is a 1:1 ratio of sodium cations and chlorine anions. Recall that the attractions in sodium chloride involve more than a single cation and a single anion. Figure 12a illustrates the crystal lattice structure of sodium chloride. Within the crystal, each Na<sup>+</sup> ion is surrounded by six Cl<sup>-</sup> ions, and, in turn, each Cl<sup>-</sup> ion is surrounded by six Na<sup>+</sup> ions. Because this arrangement does not hold for the edges of the crystal, the edges are locations of weak points.

The arrangement of cations and anions to form a crystal lattice depends on the size of the ions. Another factor that affects how the crystal forms is the ratio of cations to anions. Not all salts have a 1:1 ratio of cations to anions as found in sodium chloride. For example, the salt calcium fluoride has one  $Ca^{2+}$  ion for every two F<sup>-</sup> ions. A  $Ca^{2+}$  ion is larger than an Na<sup>+</sup> ion, and an F<sup>-</sup> ion is smaller than a Cl<sup>-</sup> ion. Because of the size differences of its ions and their ratio in the salt, the crystal lattice structure of calcium fluoride is different from that of sodium chloride. As illustrated in Figure 12b, each calcium ion is surrounded by eight fluoride ions. At the same time, each fluoride ion is surrounded by four calcium ions. This is very different from the arrangement of six oppositely charged ions around any given positive or negative ion in a crystal of NaCl.


#### crystal lattice

the regular pattern in which a crystal is arranged

#### Figure 12

The crystal structure of sodium chloride (a) is not the same as that of calcium fluoride (**b**) because of the differences in the sizes of their ions and the cationanion ratio making up each salt.





sodium chloride

calcium fluoride

a

#### **Salts Have Ordered Packing Arrangements**

Salts vary in the types of ions from which they are made. Salts also vary in the ratio of the ions that make up the crystal lattice. Despite these differences, all salts are made of simple repeating units. The smallest repeating unit in a crystal lattice is called a **unit cell**.

The ways in which a salt's unit cells are arranged are determined by a technique called X-ray diffraction crystallography. First, a salt is bombarded with X rays. Then, the X rays that strike ions in the salt are deflected, while X rays that do not strike ions pass straight through the crystal lattice without stopping. The X rays form a pattern on exposed film. By analyzing this pattern, scientists can calculate the positions that the ions in the salt must have in order to cause the X rays to make such a pattern. After this work, scientists can then make models to show how the ions are arranged in the unit cells of the salt.

Analysis of many different salts show that the salts all have ordered packing arrangements, such as those described earlier for NaCl and CaF<sub>2</sub>. Another example is the salt cesium chloride, where the ratio of cations to anions is 1:1 just as it is in sodium chloride. However, the size of a cesium cation is larger than that of a sodium cation. As a result, the structure of the crystal lattice is different. In sodium chloride, a cesium cation is surrounded by six chloride anions. In cesium chloride, a cesium cation is surrounded by eight chloride anions. The bigger cation has more room around it, so more anions can cluster around it.

#### unit cell

the smallest portion of a crystal lattice that shows the three-dimensional pattern of the entire lattice

# **2** Section Review

#### **UNDERSTANDING KEY IDEAS**

- **1.** What force holds together the ions in a salt?
- **2.** Describe how an ionic bond forms.
- **3.** Why are ionic solids hard?
- **4.** Why are ionic solids brittle?
- **5.** Explain why lattice energy is the key to the formation of a salt.
- **6.** Why do ionic crystals conduct electric current in the liquid phase or when dissolved in water but do not conduct electric current in the solid phase?

#### **CRITICAL THINKING**

**7.** Crystals of the ionic compound calcium fluoride have a different structure from that

of the ionic compound calcium chloride. Suggest a reason for this difference.

- **8.** Explain why each of the following pairs is not likely to form an ionic bond.
  - a. chlorine and bromine
  - **b.** potassium and helium
  - c. sodium and lithium
- **9.** The lattice energy for sodium iodide is 700 kJ/mol, while that for calcium sulfide is 2775 kJ/mol. Which of these salts do you predict has the higher melting point? Explain.
- **10.** The electron affinity for chlorine has a negative value, indicating that the atom readily accepts another electron. Why does a chlorine atom readily accept another electron?
- **11.** Use **Figure 9** on page 169 to describe how the formation of calcium chloride would differ from that of sodium chloride. (Hint: Compare the electron configurations of each atom.)

#### S E C T I O N



# Names and Formulas of Ionic Compounds

KEY TERMS

polyatomic ion

#### **O**BJECTIVES

- Name cations, anions, and ionic compounds.
- **Write** chemical formulas for ionic compounds such that an overall neutral charge is maintained.
- **Explain** how polyatomic ions and their salts are named and how their formulas relate to their names.

# **Naming Ionic Compounds**

You may recall that chemists call table salt *sodium chloride*. In fact, they have a name for every salt. With thousands of different salts, you might think that it would be hard to remember the names of all of them. But naming salts is very easy, especially for those that are made of a simple cation and a simple anion. These kinds of salts are known as binary ionic compounds. The adjective *binary* indicates that the compound is made up of just two elements.

#### **Rules for Naming Simple Ions**

Simple cations borrow their names from the names of the elements. For example,  $K^+$  is known as the potassium ion, and  $Zn^{2+}$  is known as the zinc ion. When an element forms two or more ions, the ion names include roman numerals to indicate charge. In the case of copper, Cu, the names of the two ions are written as follows.

 $Cu^+$  copper(I) ion  $Cu^{2+}$  copper(II) ion

When we read the names of these ions out loud, we say "copper one ion" or "copper two ion."

The name of a simple anion is also formed from the name of the element, but it ends in *-ide*. Thus,  $Cl^-$  is the chloride ion,  $O^{2-}$  is the oxide ion, and  $P^{3-}$  is the phosphide ion.

#### The Names of Ions Are Used to Name an Ionic Compound

Naming binary ionic compounds is simple. The name is made up of just two words: the name of the cation followed by the name of the anion.

NaCl sodium chloride	CuCl <sub>2</sub> copper(II) chloride
ZnS zinc sulfide	Mg <sub>3</sub> N <sub>2</sub> magnesium nitride
K <sub>2</sub> O potassium oxide	Al <sub>2</sub> S <sub>3</sub> aluminum sulfide

# **Writing Ionic Formulas**

Ionic compounds never have an excess of positive or negative charges. To maintain this balance the total positive and negative charges must be the same. Because both ions in sodium chloride carry a single charge, this compound is made up of equal numbers of the ions Na<sup>+</sup> and Cl<sup>-</sup>. As you have seen, the formula for sodium chloride is written as NaCl to show this one-to-one ratio. The cation in zinc sulfide has a 2+ charge and the anion has a 2– charge. Again there is a one-to-one ratio in the salt. Zinc sulfide has the formula ZnS.

#### **Compounds Must Have No Overall Charge**

You must take care when writing the formula for an ionic compound where the charges of the cation and anion differ. Consider the example of magnesium nitride. The magnesium ion,  $Mg^{2+}$ , has two positive charges, and the nitride ion,  $N^{3-}$ , has three negative charges. The cations and anions must be combined in such a way that there are the same number of negative charges and positive charges. Three  $Mg^{2+}$  cations are needed

# SKILLS 100 M

## Writing the Formula of an Ionic Compound

Follow the following steps when writing the formula of a binary ionic compound, such as iron(III) oxide.

• Write the symbol and charges for the cation and anion. Refer to **Figures 5** and **6** earlier in the chapter for the charges on the ions. The roman numeral indicates which cation iron forms.

symbol for iron(III):  $Fe^{3+}$  symbol for oxide:  $O^{2-}$ 

• Write the symbols for the ions side by side, beginning with the cation.  $= 3 \pm c^2$ 

 $\mathrm{Fe}^{3+}\mathrm{O}^{2-}$ 

• To determine how to get a neutral compound, look for the lowest common multiple of the charges on the ions. The lowest common multiple of 3 and 2 is 6. Therefore, the formula should indicate six positive charges and six negative charges.

For six positive charges, you need two  $\text{Fe}^{3+}$  ions because  $2 \times 3+=6+$ .

For six negative charges, you need three  $O^{2-}$  ions because  $3 \times 2-=6-$ .

Therefore the ratio of  $\text{Fe}^{3+}$  to  $\text{O}^{2-}$  is 2Fe:3O. The formula is written as follows. Fe<sub>2</sub>O<sub>3</sub>

for every two  $N^{3-}$  anions for electroneutrality. That way, there are six positive charges and six negative charges. Subscripts are used to denote the three magnesium ions and two nitride ions. Therefore, the formula for magnesium nitride is Mg<sub>3</sub>N<sub>2</sub>.

# **Polyatomic Ions**

Fertilizers have potassium, nitrogen, and phosphorus in a form that dissolves easily in water so that plants can absorb them. The potassium in fertilizer is in an ionic compound called *potassium carbonate*. Two ionic compounds in the fertilizer contain the nitrogen—ammonium nitrate and ammonium sulfate. The phosphorus supplied is in another ionic compound, calcium dihydrogen phosphate.

These compounds in fertilizer are made of cations and anions in a ratio so there is no overall charge, like all other ionic compounds. But instead of ions made of a single atom, these compounds contain groups of atoms that are ions.

#### **Many Atoms Can Form One Ion**

The adjective *simple* describes an ion formed from a single atom. A simple ion could also be called *monatomic*, which means "one-atom." Just as the prefix *mon*- means "one," the prefix *poly*- means "many." The term **polyatomic ion** means a charged group of two or more bonded atoms that can be considered a single ion. A polyatomic ion as a whole forms ionic bonds in the same way that simple ions do.

Unlike simple ions, most polyatomic ions are made of atoms of several elements. However, polyatomic ions are like simple ones in that their charge is either positive or negative. Consider the polyatomic ion ammonium,  $NH_4^+$ , found in many fertilizers. Ammonium is made of one nitrogen and four hydrogen atoms. These atoms have a combined total of 11 protons but only 10 electrons. So the ammonium ion has a 1+ charge overall. This charge is not found on any single atom. Instead, it is spread across this group of atoms, which are bonded together.

#### The Names of Polyatomic Ions Can Be Complicated

Naming polyatomic ions is not as easy as naming simple cations and anions. Even so, there are rules you can follow to help you remember how to name some of them.

Many polyatomic ions contain oxygen. The endings *-ite* and *-ate* indicate the presence of oxygen. Examples include sulfite, nitrate, and acetate. Often there are several polyatomic ions that differ only in the number of oxygen atoms present. For example, the formulas for two polyatomic ions made from sulfur and oxygen are  $SO_3^{2-}$  and  $SO_4^{2-}$ . In such cases, the one with less oxygen takes the *-ite* ending, so  $SO_3^{2-}$  is named *sulfite*. The ion with more oxygen takes the *-ate* ending, so  $SO_4^{2-}$  is named *sulfate*. For the same reason,  $NO_2^{-}$  is named *nitrite*, and  $NO_3^{-}$  is named *nitrate*.

The presence of hydrogen is often indicated by an ion's name starting with *hydrogen*. The prefixes *mono-* and *di-* are also used. Thus,  $HPO_4^{2-}$  and  $H_2PO_4^{-}$  are monohydrogen phosphate and dihydrogen phosphate ions, respectively. The prefix *thio-* means "replace an oxygen with a sulfur" in the formula, as in potassium thiosulfate,  $K_2S_2O_3$ , compared with potassium sulfate,  $K_2SO_4$ . **Table 2** lists the names and formulas for some common polyatomic ions. Notice that some are made of more than one atom of the same element, such as peroxide,  $O_2^{2-}$ .

#### polyatomic ion

an ion made of two or more atoms

# Table 2Some Polyatomic Ions

lon name	Formula
Acetate	CH <sub>3</sub> COO <sup>−</sup>
Ammonium	$\mathrm{NH}_4^+$
Carbonate	$CO_{3}^{2-}$
Chromate	$CrO_4^{2-}$
Cyanide	$CN^{-}$
Dichromate	$Cr_2O_7^{2-}$
Hydroxide	$OH^-$
Nitrate	$NO_3^-$
Nitrite	$NO_2^-$
Permanganate	$MnO_4^-$
Peroxide	$O_2^{2-}$
Phosphate	PO <sub>4</sub> <sup>3–</sup>
Sulfate	$SO_{4}^{2-}$
Sulfite	$SO_{3}^{2-}$
Thiosulfate	$S_2O_3^{2-}$

# SKILLS

## **Naming Compounds with Polyatomic Ions**

Follow these steps when naming an ionic compound that contains one or more polyatomic ions, such as  $K_2CO_3$ .

- Name the cation. Recall that a cation is simply the name of the element. In this formula, K is potassium that forms a singly charged cation, K<sup>+</sup>, of the same name.
- Name the anion. Recall that salts are electrically neutral. Because there are two  $K^+$  cations present in this salt, these two positive charges must be balanced by two negative charges. Therefore, the polyatomic anion in this salt must be  $CO_3^{2-}$ . You may find it helpful to think of the formula as follows, although it is not written this way.

$$(K^+)_2(CO_3^{2-})$$

If you check **Table 2**, you will see that the  $CO_3^{2-}$  polyatomic ion is called carbonate.

• Name the salt. Recall that the name of a salt is just the names of the cation and anion. The salt K<sub>2</sub>CO<sub>3</sub> is potassium carbonate.

# **SAMPLE PROBLEM A**

## Formula of a Compound with a Polyatomic Ion

What is the formula for iron(III) chromate?

#### **1** Gather information.

• Use **Figure 6**, found earlier in this chapter, to determine the formula and charge for the iron(III) cation.

Fe<sup>3+</sup>

• Use **Table 2**, found earlier in this chapter, to determine the formula and charge for the chromate polyatomic ion.

 $CrO_4^{2-}$ 

#### 2 Plan your work.

• Because all ionic compounds are electrically neutral, the total charges of the cations and anions must be equal. To balance the charges, find the least common multiple of the ions' charges. The least common multiple of 2 and 3 is 6. To get six positive charges, you need two Fe<sup>3+</sup> ions.

 $2 \times 3 = 6 +$ 

To get six negative charges, you need three  $CrO_4^{2-}$  ions.

 $3 \times 2 = 6 -$ 

continued on next page

#### PRACTICE HINT

Sometimes parentheses must be placed around the polyatomic cation, as in the formula  $(NH_4)_2CrO_4$ .

#### **3** Calculate.

• The formula must indicate that two Fe<sup>3+</sup> ions and three CrO<sub>4</sub><sup>2-</sup> ions are present. Parentheses are used whenever a polyatomic ion is present more than once. The formula for iron(III) chromate is written as follows.

 $Fe_2(CrO_4)_3$ 

Notice that the parentheses show that everything inside the parentheses is tripled by the subscript 3 outside.

#### Verify your result.

- The formula includes the correct symbols for the cation and polyatomic anion.
- The formula reflects that the salt is electrically neutral.

## PRACTICE

Write the formulas for the following ionic compounds.

a. calcium cyanide

- c. calcium acetate
- **b**.rubidium thiosulfate
- d. ammonium sulfate

# **Section Review**

## **UNDERSTANDING KEY IDEAS**

- **1.** In what ways are polyatomic ions like simple ions? In what ways are they different?
- **2.** Why must roman numerals be used when naming certain ionic compounds?
- **3.** What do the endings *-ite* and *-ate* indicate about a polyatomic ion?
- Explain how calcium, Ca<sup>2+</sup>, and phosphate, PO<sub>4</sub><sup>3-</sup>, can make a compound with electroneutrality.

#### **CRITICAL THINKING**

**5.** Name the compounds represented by the following formulas.

**a.** Ca(NO<sub>2</sub>)<sub>2</sub> **c.** (NH<sub>4</sub>)<sub>2</sub>Cr<sub>2</sub>O<sub>7</sub> **b.** Fe(OH)<sub>3</sub> **d.** CuCH<sub>3</sub>COO

- **6.** Write the formulas for the following ionic compounds made of simple ions.
  - **a.** sodium oxide
  - **b.** magnesium phosphide
  - **c.** silver(I) sulfide
  - **d.** niobium(V) chloride
- **7.** Name the following binary ionic compounds. If the metal forms more than one cation, be sure to denote the charge.

a.  $Rb_2O$  b.  $FeF_2$  c.  $K_3N$ 

#### **PRACTICE PROBLEMS**

- **8.** Write formulas for the following compounds.
  - a. mercury(II) sulfate
  - **b.** lithium thiosulfate
  - c. ammonium phosphate
  - d. potassium permanganate



#### Where Is Na?

**Earth's Crust** 2.36% by mass

Seventh most abundant element Fifth most abundant metal

#### Sea Water

30.61% of all dissolved materials 1.03% by mass, taking the water into account

# **A Major Nutritional Mineral**

Sodium is important in the regulation of fluid balance within the body. Most sodium in the diet comes from the use of table salt, NaCl, to season and preserve foods. Sodium is also supplied by compounds such as sodium carbonate and sodium hydrogen carbonate in baked goods. Sodium benzoate is a preservative in carbonated beverages. Sodium citrate and sodium glutamate are used in packaged foods as flavor additives.

In ancient Rome, salt was so scarce and highly prized that it was used as a form of payment. Today, however, salt is plentiful in the diet. Many people must limit their intake of sodium as a precaution against high blood pressure, heart attacks, and strokes.

#### **Industrial Uses**

- Common table salt is the most important commercial sodium compound. It is used in ceramic glazes, metallurgy, soap manufacture, home water softeners, highway de-icing, herbicides, fire extinguishers, and resins.
- The United States produces about 42.1 million metric tons of sodium chloride per year.
- Elemental sodium is used in sodium vapor lamps for lighting highways, stadiums, and other buildings.
- Liquid sodium is used to cool liquid-metal fast-breeder nuclear reactors.

**Real-World Connection** For most people, the daily intake of sodium should not exceed 2400 mg.

**1807:** Sir Humphry Davy isolates sodium by the electrolysis of caustic soda (NaOH) and names the metal 1990: The Nutrition Labeling and Education Act defines a Daily Reference Value for sodium to be listed in the Nutrition Facts portion of a food label

A Driel history	(101y313 01 C		ine metai.		
1200	1800	1900	, ,	2000	
		/	·		
1251: The Wieliczka Salt Mir	ie,	1930: Sodium vapor lamps	<b>1940:</b> The	e Food and Nutrition Boa	rd of the
located in Krakow, Poland, is	started.	are first used for street	National F	Research Council develop	s the first
The mine is still in use today	<i>.</i>	lighting.	Recomme	ended Dietary Allowances	i.

**Element** Spotlight

# Questions

1. What is one possible consequence of too much sodium in the diet?

2. What is the chemical formula of the most important commercial sodium compound?



989 770

[Ne]3s





SODIUM

# CHAPTER HIGHLIGHTS

#### **KEY IDEAS**

#### **SECTION ONE** Simple Ions

- Atoms may gain or lose electrons to achieve an electron configuration identical to that of a noble gas.
- Alkali metals and halogens are very reactive when donating and accepting electrons from one another.
- Electrons in the outermost energy level are known as valence electrons.
- Ions are electrically charged particles that have different chemical properties than their parent atoms.

#### **SECTION TWO** Ionic Bonding and Salts

- The opposite charges of cations and anions attract to form a tightly packed substance of bonded ions called a *crystal lattice*.
- Salts have high melting and boiling points and do not conduct electric current in the solid state, but they do conduct electric current when melted or when dissolved in water.
- Salts are made of unit cells that have an ordered packing arrangement.

#### SECTION THREE Names and Formulas of Ionic Compounds

- Ionic compounds are named by joining the cation and anion names.
- Formulas for ionic compounds are written to show their balance of overall charge.
- A polyatomic ion is a group of two or more atoms bonded together that functions as a single unit.
- Parentheses are used to group polyatomic ions in a chemical formula with a subscript.

#### **KEY TERMS**

#### octet rule ion cation anion

salt lattice energy crystal lattice unit cell

polyatomic ion

#### KEY SKILLS

**How to Identify a Compound as lonic** Skills Toolkit 1 p. 173 Writing the Formula of an Ionic Compound Skills Toolkit 2 p. 177 Naming Compounds with Polyatomic lons Skills Toolkit 3 p. 179 Formula of a Compound with a Polyatomic Ion Sample Problem A p. 179



#### **USING KEY TERMS**

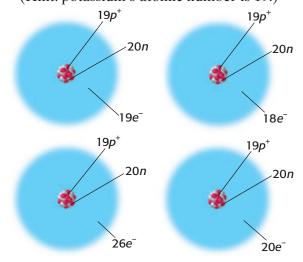
- **1.** How is an ion different from its parent atom?
- **2.** What does a metal atom need to do in order to form a cation?
- **3.** What does a nonmetal element need to do to form an anion?
- **4.** Explain how the octet rule describes how atoms form stable ions.
- **5.** Why is lattice energy the key to forming an ionic bond?
- **6.** Explain why it is appropriate to group a polyatomic ion in parentheses in a chemical formula, if more than one of that ion is present in the formula.

#### **UNDERSTANDING KEY IDEAS**

#### **Simple Ions**

- 7. The electron configuration for arsenic, As, is  $[Ar]3d^{10}4s^24p^3$ . How many valence electrons does an As atom have? Write the symbol for the ion it forms to achieve a noble-gas configuration.
- **8.** Explain why the properties of an ion differ from its parent atom.
- **9.** How does the octet rule help predict the chemical reactivity of an element?
- **10.** Why are the halogens so reactive?
- **11.** If helium does not obey the octet rule, then why do its atoms not react?
- **12.** Explain why metals tend to form cations, while nonmetals tend to form anions.

**13.** Which of the following diagrams illustrates the electron diagram for a potassium ion found in the nerve cells of your body? (Hint: potassium's atomic number is 19.)



#### **Ionic Bonding and Salts**

- **14.** Why do most ionic compounds have such high melting and boiling points?
- **15.** Explain the importance of lattice energy in the formation of a salt.
- **16.** Why can't an ionic bond form between potassium and magnesium?

#### **Names and Formulas of Ionic Compounds**

- **17.** What is the difference between the chlorite ion and the chlorate ion?
- **18.** Identify and name the cations and anions that make up the following ionic compounds and indicate the charge on each ion.

**a.** NaNO<sub>3</sub>
**c.** 
$$(NH_4)_2CrO_4$$
**b.** K\_2SO\_3
 **d.** Al<sub>2</sub>(SO<sub>4</sub>)<sub>3</sub>

**19.** Name the compounds represented by the following formulas.

**a.**  $Cu_3(PO_4)_2$  **c.**  $Cu_2O$ **b.**  $Fe(NO_3)_3$  **d.** CuO

#### **PRACTICE PROBLEMS**



- **20.** Write formulas for the following ionic compounds.
  - **a.** lithium sulfate
  - **b.** strontium nitrate
  - **c.** ammonium acetate
  - **d.** titanium(III) sulfate
- **21.** Complete the table below, and then use it to answer the questions that follow.

Element	lon	Name of ion
Barium	Ba <sup>2+</sup>	
Chlorine		chloride
Chromium	Cr <sup>3+</sup>	
Fluorine	$F^{-}$	
Manganese		manganese(II)
Oxygen		oxide

Write the formula for the following substances:

- **a.** manganese chloride
- **b.** chromium(III) fluoride
- **c.** barium oxide

#### **MIXED REVIEW**

**22.** Name the following polyatomic ions.

a. O <sub>2</sub> <sup>2–</sup>	c. $NH_4^+$
<b>b.</b> CrO <sub>4</sub> <sup>2–</sup>	<b>d.</b> $CO_3^{2-}$

**23.** Complete the table below.

Atom	lon	Noble-gas configuration of ion
S		
Ве		
Ι		
Rb		
0		
Sr		
F		

- **24.** Write formulas for the following polyatomic ions.
  - a. cyanideb. sulfatec. nitrited. permanganate
- **25.** Determine the number of valence electrons in the following atoms.

a. Al	<b>c.</b> Si
<b>b.</b> Rb	<b>d.</b> F

#### **CRITICAL THINKING**

- **26.** Why are most metals found in nature as ores and not as pure metals?
- **27.** Why can't sodium gain a positive charge by acquiring a proton in its nucleus?
- **28.** Why are there no rules for naming Group 18 ions?
- **29.** Compound B has lower melting and boiling points than compound A does. At the same temperature, compound B vaporizes faster and to a greater extent than compound A. If only one of these compounds is ionic, which one would you expect it to be? Why?

WRITING

# ALTERNATIVE ASSESSMENT

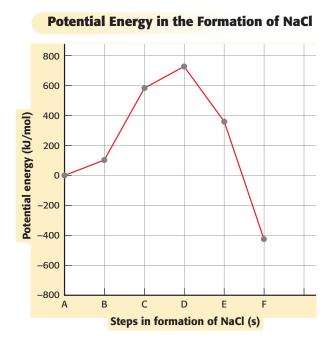
**30.** A number of homes have "hard water," which, as you learned in the Start-Up Activity, does not produce as many soap suds as water that contains fewer ions. Such homes often have water conditioners that remove the ions from the water, making it "softer" and more likely to produce soapsuds. Research how such water softeners operate by checking the Internet or by contacting a company that sells such devices. Design an experiment to test the effectiveness of the softener in removing ions from water.

# CONCEPT MAPPING

**31.** Use the following terms to create a concept map: *atoms, valence electrons, ions, cations, anions, and ionic compounds.* 



*Study the graph below, and answer the questions that follow. For help in interpreting graphs, see Appendix B, "Study Skills for Chemistry."* 



The graph shows the changes in potential energy that occur when an ionic bond forms between Na(s) and Cl<sub>2</sub>(g). The reactants, solid sodium and chlorine gas, start at an initial energy state that is assigned a value of zero at 25°C and 1 atm of pressure.

- **32.** In terms of energy, what do the steps from point A to point D have in common?
- **33.** What do the steps from point D to point F have in common?
- **34.** What is occurring between points D and E?
- **35.** Write the word equation to show what happens between points B and C when electrons are removed from 1 mol of sodium atoms.
- **36.** Which portion of this graph represents the lattice energy involved in the formation of an ionic bond between sodium and chlorine?
- **37.** Calculate the quantity of energy released when 2.5 mol of NaCl form.

# TECHNOLOGY AND LEARNING

#### **38. Graphing Calculator**

#### Calculating the Number of Valence Electrons

The graphing calculator can run a program that can determine the number of valence electrons in an atom, given its atomic number.

**Go to Appendix C.** If you are using a TI-83 Plus, you can download the program VALENCE and run the application as directed. If you are using another calculator, your teacher will provide you with keystrokes to use. After you have run the program, answer these questions.

How many valence electrons are there in the following atoms?

- a. Rutherfordium, Rf, atomic number 104
- **b.** Gold, Au, atomic number 79
- **c.** Molybdenum, Mo, atomic number 42
- d. Indium, In, atomic number 49

# STANDARDIZED TEST PREP



# UNDERSTANDING CONCEPTS

Directions (1-4): For each question, write on a separate sheet of paper the letter of the correct answer.

- 1 Which of the following can achieve the same electron configuration as a noble gas when the atom forms an ion?
  - **C.** nickel **A.** argon

**B.** iron

- **D.** potassium
- 2 Why is an input of energy needed when forming NaCl?
  - **F.** to change chlorine to a gas
  - **G.** to add an electron to the chlorine atom
  - **H.** to remove an electron from the sodium atom
  - **I.** to bring together the sodium and the chloride ions



3 Which of the following is a characteristic of a salt?

- **A.** bends but does not shatter when struck sharply
- **B.** has the ability to conduct electric current in the solid state
- **C.** has the ability to conduct electric current in the liquid state
- **D.** melts at temperatures that are slightly higher than room temperature

4 Which of the following pairs of elements are most likely to form an ionic bond?

- **F.** Br and Ca **H.** Ca and Mg
- **G.** Br and N **I.** Ca and Fe

Directions (5-6): For each question, write a short response.

Explain why only a few metals are found in nature in their pure form, while most exist only as ores, which are metal-containing compounds.

6 How can you tell from the number of valence electrons whether an element is more likely to form a cation or an anion?

#### **READING SKILLS**

Directions (7-8): Read the passage below. Then answer the questions.

In 1980 an oil drilling rig in Lake Peignur in Louisiana opened a hole from the lake to a salt mine 1,300 feet below ground. As the lake water flowed into the mine, it dissolved the salt pillars that were left behind to hold up the ceiling. When the entire mine collapsed, the resulting whirlpool swallowed a number of barges, a tugboat, trucks, and a large portion of an island in the middle of the lake. Eventually, the hole filled with water from a canal, leaving a much deeper lake.

- 7 What was the most likely cause of the collapse of the salt mine?
  - **A.** The salt melted due to the temperature of the water.
  - **B.** Water dissolved the ionic sodium chloride, leaving no supports.
  - **C.** Water is denser than salt, so the salt began to float, moving the columns.
  - **D.** The open hole exposed the salt pillars to the air and they had a chemical reaction with oxygen.

8 When there is no water present, the pillars in a salt mine are capable of holding the weight of the ceiling because

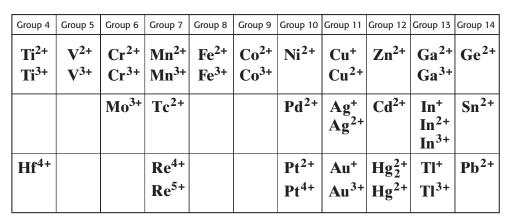
- **F.** Salt is held together by strong ionic bonds.
- **G.** Salt melts as it is mined and then reforms to a hard crystal.
- H. Salt contains sodium, which gives it the properties of metal.
- I. Salt does not crumble due to the low temperatures found below ground level.



## **INTERPRETING GRAPHICS**

#### Directions (9-12): For each question below, record the correct answer on a separate sheet of paper.

Many transition metals are capable of forming more than one type of stable ion. The properties of compounds formed by one ion are often very different from those formed by an ion of the same element having a different charge. Use the table below to answer questions 9 through 12.



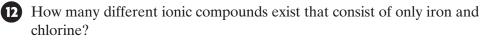
#### **Stable Ions Formed by the Transition Elements and Some Other Metals**

9 How do the cations formed by transition metals differ from those formed by metals in the first two columns of the periodic table?

- **A.** Transition metals lose more electrons.
- **B.** All of the transition metal ions have a positive charge.
- **C.** Transition metals generally do not ionize to a noble gas configuration.
- **D.** All of the transition metals are capable of forming several different ions.
- 10 Which of these metals forms ions with a noble gas electron configuration?
  - F. copper
  - **G.** germanium
  - **H.** hafnium
  - I. platinum

Based on the stable ions in the illustration, which of these compounds is most likely to exist?

- **A.**  $Fe_2O$
- **B.**  $FeO_2$
- C. Hg<sub>2</sub>O
- **D.**  $Mo_3O_2$





When possible, use the text in the test to answer other questions. For example, use a multiple-choice answer to "jump start" your thinking about another question.



#### CHAPTER



# COVALENT COMPOUNDS

atural rubber comes from tropical trees. It is soft and sticky, so it has little practical use. However, while experimenting with rubber in 1839, Charles Goodyear dropped a mixture of sulfur and natural rubber on a hot stove by mistake. The heated rubber became tough and elastic because of the formation of covalent bonds. The resulting compound was *vulcanized rubber*, which is strong enough to make up a basketball that can take a lot of hard bounces.

# START-UPACTIVITY

# **Ionic Versus Covalent**

#### **PROCEDURE**



- 1. Clean and dry three test tubes. Place a small amount of paraffin wax into the first test tube. Place an equal amount of table salt into the second test tube. Place an equal amount of sugar into the third test tube.
- 2. Fill a plastic-foam cup halfway with hot water. Place the test tubes into the water. After 3 min, remove the test tubes from the water. Observe the contents of the test tubes, and record your observations.
- 3. Place a small amount of each substance on a watch glass. Crush each substance with a spatula. Record your observations.
- 4. Add 10 mL deionized water to each test tube. Use a stirring rod to stir each test tube. Using a conductivity device (watch your teacher perform the conductivity tests), record the conductivity of each mixture.

#### **ANALYSIS**

- **1.** Summarize the properties you observed for each compound.
- 2. Ionic bonding is present in many compounds that are brittle, have a high melting point, and conduct electric current when dissolved in water. Covalent bonding is present in many compounds that are not brittle, have a low melting point, and do not conduct electric current when mixed with water. Identify the type of bonding present in paraffin wax, table salt, and sugar.

# **Pre-Reading Questions**

- What determines whether two atoms will form a bond?
- How can a hydrogen atom, which has one valence electron, bond with a chlorine atom, which has seven valence electrons?
- 3 What happens in terms of energy after a hydrogen atom bonds with a chlorine atom?

# CONTENTS

# **SECTION 1 Covalent Bonds**

#### **SECTION 2**

**Drawing and Naming** Molecules

**SECTION 3 Molecular Shapes** 



#### S E C T I O N

# **Covalent Bonds**

#### **Key Terms**

- covalent bond
- molecular orbital
- bond length
- bond energy
- nonpolar covalent bond
- polar covalent bond
- dipole

#### **OBJECTIVES**

- **Explain** the role and location of electrons in a covalent bond.
- **Describe** the change in energy and stability that takes place as a covalent bond forms.
- **Distinguish** between nonpolar and polar covalent bonds based on electronegativity differences.
- **Compare** the physical properties of substances that have different bond types, and relate bond types to electronegativity differences.

# **Sharing Electrons**

The diver shown in **Figure 1** is using a hot flame to cut metal under water. The flame is made by a chemical reaction in which hydrogen and oxygen gases combine. When these gases react, atoms and electrons rearrange to form a new, more stable compound: water.

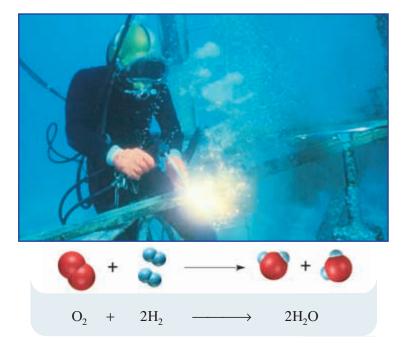
You learned that electrons are rearranged when an ionic bond forms. When this happens, electrons transfer from one atom to another to form charged ions. The reaction of hydrogen and oxygen to form water causes another kind of change involving electrons. In this case, the neutral atoms share electrons.

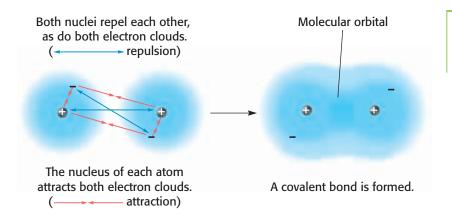
#### Figure 1

This diver is using an oxyhydrogen torch. The energy released by the torch comes from a chemical reaction in which hydrogen and oxygen react to form water.

4







#### **Figure 2**

The positive nucleus of one hydrogen atom attracts the electron of the other atom. At the same time, the two atoms' positive nuclei repel each other. The two electron clouds also repel each other.

#### **Forming Molecular Orbitals**

The simplest example of sharing electrons is found in diatomic molecules, such as hydrogen, H<sub>2</sub>. Figure 2 shows the attractive and repulsive forces that exist when two hydrogen atoms are near one another. When these forces are balanced, the two hydrogen atoms form a bond. Because both atoms are of the same element, the attractive force of each atom is the same. Thus, neither atom will remove the electron from the other atom. Instead of transferring electrons to each other, the two hydrogen atoms share the electrons.

The result is a  $H_2$  molecule that is more stable than either hydrogen atom is by itself. The H<sub>2</sub> molecule is stable because each H atom has a shared pair of electrons. This shared pair gives both atoms a stability similar to that of a helium configuration. Helium is stable because its atoms have filled orbitals.

The sharing of a pair of electrons is the bond that holds the two hydrogen atoms together. When two atoms share electrons, they form a **covalent bond.** The shared electrons move in the space surrounding the nuclei of the two hydrogen atoms. The space that these shared electrons move within is called a **molecular orbital.** As shown in Figure 2, a molecular orbital is made when two atomic orbitals overlap. Sugar and water, shown in Figure 3, have molecules with covalent bonds.

#### covalent bond

a bond formed when atoms share one or more pairs of electrons

#### molecular orbital

the region of high probability that is occupied by an individual electron as it travels with a wavelike motion in the threedimensional space around one of two or more associated nuclei



#### Figure 3

The sugar,  $C_{12}H_{22}O_{11}$ , and water,  $H_2O$ , in the tea are examples of covalent, or molecular, compounds.

# **Energy and Stability**

Most individual atoms have relatively low stability. (Noble gases are the exception.) They become more stable when they are part of a compound. Unbonded atoms also have high potential energy, as shown by the energy that is released when atoms form a compound.

After two hydrogen atoms form a covalent bond, each of them can have an electron configuration like that of helium, which has relatively low potential energy and high stability. Thus, bonding causes a decrease in energy for the atoms. This energy is released to the atoms' surroundings.

#### **Energy Is Released When Atoms Form a Covalent Bond**

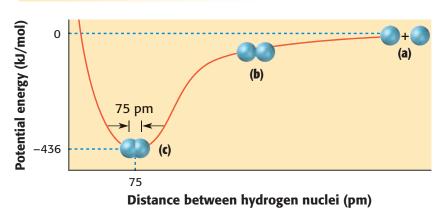
**Figure 4** shows the potential energy changes that take place as two hydrogen atoms come near one another. In part (a) of the figure, the distance between the two atoms is large enough that there are no forces between them. At this distance, the potential energy of the atoms is arbitrarily set at zero.

In part (b) of the figure, the potential energy decreases as the attractive electric force pulls the two atoms closer together. As the potential energy goes down, the system gives off energy. In other words, energy is released as the attractive force pulls the atoms closer. Eventually, the atoms get close enough that the attractive forces between the electrons of one atom and the nucleus of the other atom are balanced by the repulsive force caused by the two positively charged nuclei as they are forced closer together. The two hydrogen atoms are now covalently bonded. In part (c) of the figure, the two atoms have bonded, and they are at their lowest potential energy. If they get any closer, repulsive forces will take over between the nuclei.

#### **Potential Energy Determines Bond Length**

Part (c) of **Figure 4** shows that when the two bonded hydrogen atoms are at their lowest potential energy, the distance between them is 75 pm. This distance is considered the length of the covalent bond between two hydrogen atoms. The distance between two bonded atoms at their minimum potential energy is known as the **bond length.** 

#### **Potential Energy Curve for H**<sub>2</sub>




#### bond length

the distance between two bonded atoms at their minimum potential energy; the average distance between the nuclei of two bonded atoms

#### **Figure 4**

Two atoms form a covalent bond at a distance where attractive and repulsive forces balance. At this point, the potential energy is at a minimum.



#### **Figure 5**

A covalent bond is more like a flexible spring than a rigid ruler, because the atoms can vibrate back and forth.

#### **Bonded Atoms Vibrate, and Bonds Vary in Strength**

Models often incorrectly show covalent bonds as rigid "sticks." If these bonds were in fact rigid, then the nuclei of the bonded atoms would be at a fixed distance from one another. Because the ruler held by the students in the top part of **Figure 5** is rigid, the students are at a fixed distance from one another.

However, a covalent bond is more flexible, like two students holding a spring. The two nuclei vibrate back and forth. As they do, the distance between them constantly changes. The bond length is in fact the average distance between the two nuclei.

At a bond length of 75 pm, the potential energy of  $H_2$  is -436 kJ/mol. This means that 436 kJ of energy is released when 1 mol of bonds form. It also means that 436 kJ of energy must be supplied to break the bonds and separate the hydrogen atoms in 1 mol of  $H_2$  molecules. The energy required to break a bond between two atoms is the **bond energy**. Table 1 lists the energies and lengths of some common bonds in order of decreasing bond energy. Note that the bonds that have the highest bond energies (the "strongest" bonds) usually involve the elements H or F. Also note that stronger bonds generally have shorter bond lengths.

#### bond energy

the energy required to break the bonds in 1 mol of a chemical compound

Table 1	Bond Energie	es and Bond Le	engths for Sin	igle Bonds	
	Bond energy (kJ/mol)	Bond length (pm)		Bond energy (kJ/mol)	Bond length (pm)
H—F	570	92	H—I	299	161
C—F	552	138	C—Br	280	194
0—0	498	121	CI—CI	243	199
н—н	436	75	C—I	209	214
H—Cl	432	127	Br—Br	193	229
C—Cl	397	177	F—F	159	142
H—Br	366	141	I—I	151	266

## Table 1 Bond Energies and Bond Lengths for Single Bonds



Refer to the "Periodic Table" chapter for more about electronegativity.

#### nonpolar covalent bond

a covalent bond in which the bonding electrons are equally attracted to both bonded atoms

#### polar covalent bond

a covalent bond in which a shared pair of electrons is held more closely by one of the atoms

#### **Figure 6**

Fluorine has an electronegativity of 4.0, the highest value of any element.

The example in which two hydrogen atoms bond is simple because both atoms are the same. Also, each one has a single proton and a single electron, so the attractions are easy to identify. However, many covalent bonds form between two different atoms. These atoms often have different attractions for shared electrons. In such cases, electronegativity values are a useful tool to predict what kind of bond will form.

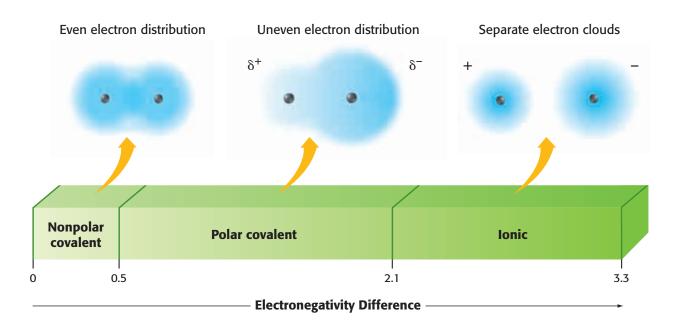
#### **Atoms Share Electrons Equally or Unequally**

**Figure 6** lists the electronegativity values for several elements. In a molecule such as  $H_2$ , the values of the two atoms in the bond are equal. Because each one attracts the bonding electrons with the same force, they share the electrons equally. A **nonpolar covalent bond** is a covalent bond in which the bonding electrons in the molecular orbital are shared equally.

What happens when the electronegativity values are not the same? If the values differ significantly, the two atoms form a different type of covalent bond. Think about a carbon atom bonding with an oxygen atom. The O atom has a higher electronegativity and attracts the bonding electrons more than the C atom does. As a result, the two atoms share the bonding electrons, but unequally. This type of bond is a **polar covalent bond**. In a polar covalent bond, the shared electrons, which are in a molecular orbital, are more likely to be found nearer to the atom whose electronegativity is higher.

If the difference in electronegativity values of the two atoms is great enough, the atom with the higher value may remove an electron from the other atom. An ionic bond will form. For example, the electronegativity difference between magnesium and oxygen is great enough for an O atom to remove two electrons from a Mg atom. **Figure 7** shows a model of how to classify bonds based on electronegativity differences. Keep in mind that the boundaries between bond types are arbitrary. This model is just one way that you can classify bonds. You can also classify bonds by looking at the characteristics of the substance.

H 2.2																
Li 1.0	<b>Be</b> 1.6										В 2.0	С 2.6	N 3.0	0 3.4	F 4.0	
Na 0.9	Mg 1.3									<b>Al</b> 1.6	<b>Si</b> 1.9	P 2.2	S 2.6	CI 3.2		
K 0.8	Ca 1.0	<b>Sc</b> 1.4								Ga 1.8	Ge 2.0	<b>As</b> 2.2	<b>Se</b> 2.5	Br 3.0		
<b>Rb</b> 0.8	Sr 1.0	<b>Y</b> 1.2	Zr 1.3	Nb 1.6	Mo 2.2	<b>Tc</b> 1.9	Ru 2.2	Rh 2.3	Pd 2.2	<b>Ag</b> 1.9	<b>Cd</b> 1.7	In 1.8	<b>Sn</b> 1.9	Sb 2.0	<b>Te</b> 2.1	 2.7
Cs 0.8	Ba 0.9	La 1.1	Hf 1.3	<b>Ta</b> 1.5	W 2.4	<b>Re</b> 1.9	Os 2.2	lr 2.2	Pt 2.3	<b>Au</b> 2.5	Hg 2.0	TI 1.8	<b>Pb</b> 2.1	Bi 2.0	<b>Po</b> 2.0	At 2.2
Fr 0.7	Ra 0.9	<b>Ac</b> 1.1														



#### **Polar Molecules Have Positive and Negative Ends**

Hydrogen fluoride, HF, in solution is used to etch glass, such as the vase shown in **Figure 8.** The difference between the electronegativity values of hydrogen and fluorine shows that H and F atoms form a polar covalent bond. The word *polar* suggests that this bond has ends that are in some way opposite one another, like the two poles of a planet, a magnet, or a battery. In fact, the ends of the HF molecule have opposite partial charges.

The electronegativity of fluorine (4.0) is much higher than that of hydrogen (2.2). Therefore, the shared electrons are more likely to be found nearer to the fluorine atom. For this reason, the fluorine atom in the HF molecule has a partial negative charge. In contrast, the shared electrons are less likely to be found nearer to the hydrogen atom. As a result, the hydrogen atom in the HF molecule has a partial positive charge and the other end has a partial negative charge is called a **dipole**. The HF molecule is a dipole.

To emphasize the dipole nature of the HF molecule, the formula can be written as  $H^{\delta+}F^{\delta-}$ . The symbol  $\delta$  is a lowercase Greek *delta*, which is used in science and math to mean *partial*. With polar molecules, such as HF, the symbol  $\delta^+$  is used to show a partial positive charge on one end of the molecule. Likewise, the symbol  $\delta^-$  is used to show a partial negative charge on the other end.


Although  $\delta^+$  means a positive charge, and  $\delta^-$  means a negative charge, these symbols do not mean that the bond between hydrogen and fluorine is ionic. An electron is not transferred completely from hydrogen to fluorine, as in an ionic bond. Instead, the atoms share a pair of electrons, which makes the bond covalent. However, the shared pair of electrons is more likely to be found nearer to the fluorine atom. This unequal distribution of charge makes the bond polar covalent.

#### Figure 7

Electronegativity differences can be used to predict the properties of a bond. Note that there are no distinct boundaries between the bond types—the distinction is arbitrary.

#### dipole

a molecule or part of a molecule that contains both positively and negatively charged regions



**Figure 8** Hydrogen fluoride, HF, is an acid that is used to etch beautiful patterns in glass.

Table 2	Electronegativity Difference for Hydrogen Halides	
Molecule	Electronegativity difference	Bond energy
H—F	1.8	570 kJ/mol
H—Cl	1.0	432 kJ/mol
H—Br	0.8	366 kJ/mol
H—I	0.5	298 kJ/mol

#### **Polarity Is Related to Bond Strength**

When examining the electronegativity differences between elements, you may notice a connection between electronegativity difference, the polarity of a bond, and the strength of that bond. The greater the difference between the electronegativity values of two elements joined by a bond, the greater the polarity of the bond. In addition, greater electronegativity differences tend to be associated with stronger bonds. Of the compounds listed in **Table 2**, H—F has the greatest electronegativity difference and thus the greatest polarity. Notice that H—F also requires the largest input of energy to break the bond and therefore has the strongest bond.

# **Electronegativity and Bond Types**

You have learned that when sodium and chlorine react, an electron is removed from Na and transferred to Cl to form  $Na^+$  and  $Cl^-$  ions. These ions form an ionic bond. However, when hydrogen and oxygen gas react, their atoms form a polar covalent bond by sharing electrons. How do you know which type of bond the atoms will form? Differences in electronegativity values provide one model that can tell you.

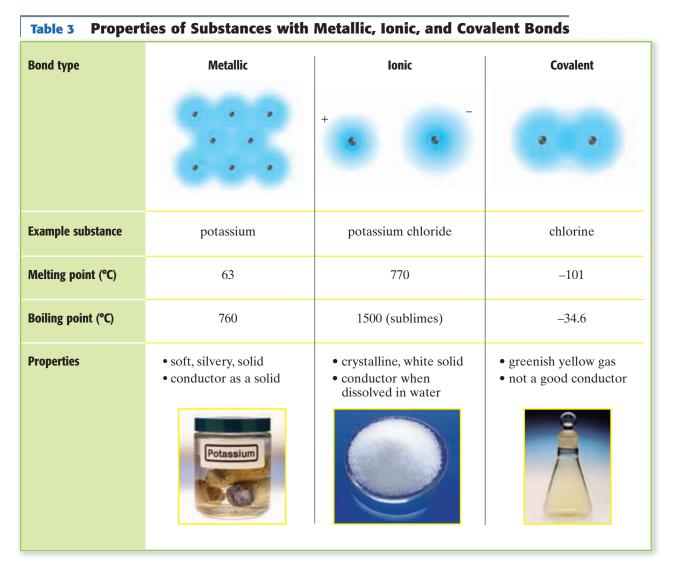
#### **Bonds Can Be Classified by Bond Character**

**Figure 7** shows the relationship between electronegativity differences and the type of bond that forms between two elements. Notice the general rule that can be used to predict the type of bond that forms. If the difference in electronegativity is between 0 and 0.5, the bond is probably nonpolar covalent. If the difference in electronegativity is between 0.5 and 2.1, the bond is considered polar covalent. If the difference is larger than 2.1, then the bond is usually ionic. Remember that this method of classifying bonds is just one model. Another general rule states that covalent bonds tend to form between nonmetals, while a nonmetal and a metal will form an ionic bond.

You can see how electronegativity differences provide information about bond character. Think about the bonds that form between the ions sodium and fluoride and between the ions calcium and oxide. The electronegativity difference between Na and F is 3.1. Therefore, they form an ionic bond. The electronegativity difference between Ca and O is 2.4. They also form an ionic bond. However, the larger electronegativity difference between Na and F means that the bond between them has a higher percentage of ionic character. Next think about the bonds that form between carbon and chlorine and between aluminum and chlorine. The electronegativity difference between C and Cl is 0.6. These two elements form a polar covalent bond. The electronegativity difference between Al and Cl is 1.6. These two elements also form a polar covalent bond. However, the larger difference between Al and Cl means that the bond between these two elements is more polar, with greater partial charges, than the bond between C and Cl is.

#### **Properties of Substances Depend on Bond Type**

The type of bond that forms determines the physical and chemical properties of the substance. For example, metals, such as potassium, are very good electric conductors in the solid state. This property is the result of metallic bonding. Metallic bonds are the result of the attraction between the electrons in the outermost energy level of each metal atom and all of the other atoms in the solid metal. The metal atoms are held in the solid because all of the valence electrons are attracted to all of the atoms in the solid. These valence electrons can move easily from one atom to another. They are free to roam around in the solid and can conduct an electric current.



In ionic substances, the overall attraction between all the cations and anions is very strong. Ionic compounds, such as potassium chloride, KCl, are made up of many  $K^+$  and  $Cl^-$  ions. Each ion is held into place by many oppositely charged neighbors, so the forces—the ionic bonds—that hold them together are very strong and hard to break.

In molecular substances, such as  $Cl_2$ , the molecules are held together by sharing electrons. The shared electrons are attracted to the two bonding atoms, and they have little attraction for the atoms of other nearby molecules. Therefore, the attractive forces between separate  $Cl_2$  molecules are very small compared to the attractive forces between the ions in KCl.

The difference in the strength of attraction between the basic units of ionic and molecular substances gives rise to different properties in the two types of substances. For example, the stronger the force between the ions or molecules of a substance in a liquid state, the more energy is required for the substance to change into a gas. **Table 3** shows that the strong forces in ionic substances, such as KCl, account for the high melting and boiling points they have compared to molecular substances, such as Cl<sub>2</sub>. You will learn more about this relationship in a later chapter. The table also compares the conductivity of each substance.

# Section Review

#### **UNDERSTANDING KEY IDEAS**

- **1.** Describe the attractive forces and repulsive forces that exist between two atoms as the atoms move closer together.
- **2.** Compare a bond between two atoms to a spring between two students.
- **3.** In what two ways can two atoms share electrons when forming a covalent bond?
- **4.** What happens in terms of energy and stability when a covalent bond forms?
- **5.** How are the partial charges shown in a polar covalent molecule?
- **6.** What information can be obtained by knowing the electronegativity differences between two elements?
- **7.** Why do molecular compounds have low melting points and low boiling points relative to ionic substances?

#### **CRITICAL THINKING**

- **8.** Why does the distance between two nuclei in a covalent bond vary?
- **9.** How does a molecular orbital differ from an atomic orbital?
- **10.** How does the strength of a covalent bond relate to bond length?
- **11.** Compare the degree of polarity in HF, HCl, HBr, and HI.
- **12.** Given that it has the highest electronegativity, can a fluorine atom ever form a nonpolar covalent bond? Explain your answer.
- **13.** What does a small electronegativity difference reveal about the strength of a covalent bond?
- **14.** Based on electronegativity values, which bond has the highest degree of ionic character: H—S, Si—Cl, or Cs—Br?

# SECTION



# **Drawing and Naming Molecules**

# **Key Terms**

- valence electron
- Lewis structure
- unshared pair
- single bond
- double bond
- triple bond
- resonance structure

# **OBJECTIVES**

- Draw Lewis structures to show the arrangement of valence electrons among atoms in molecules and polyatomic ions.
- **Explain** the differences between single, double, and triple covalent bonds.
- **Draw** resonance structures for simple molecules and polyatomic ions, and recognize when they are required.
- Name binary inorganic covalent compounds by using prefixes, roots, and suffixes.

# **Lewis Electron-Dot Structures**

Both ionic and covalent bonds involve **valence electrons**, the electrons in the outermost energy level of an atom. In 1920, G. N. Lewis, the American chemist shown in Figure 9, came up with a system to represent the valence electrons of an atom. This system-known as electron-dot diagrams or **Lewis structures** — uses dots to represent valence electrons. Lewis's system is a valuable model for covalent bonding. However, these diagrams do not show the actual locations of the valence electrons. They are models that help you to keep track of valence electrons.

# **Lewis Structures Model Covalently Bonded Molecules**

A Lewis structure shows only the valence electrons in an atom or molecule. The nuclei and the electrons of the inner energy levels (if any) of an atom are represented by the symbol of the element. With only one valence electron, a hydrogen atom has the electron configuration  $1s^1$ . When drawing hydrogen's Lewis structure, you represent the nucleus by the element's symbol, H. The lone valence electron is represented by a dot.

#### H٠

When two hydrogen atoms form a nonpolar covalent bond, they share two electrons. These two electrons are represented by a pair of dots between the symbols.

#### H:H

This Lewis structure represents a stable hydrogen molecule in which both atoms share the same pair of electrons.

#### valence electron

an electron that is found in the outermost shell of an atom and that determines the atom's chemical properties

#### Lewis structure

a structural formula in which electrons are represented by dots; dot pairs or dashes between two atomic symbols represent pairs in covalent bonds




Figure 9 G. N. Lewis (1875–1946) not only came up with important theories of bonding but also gave a new definition to acids and bases.



Figure 10

An electron configuration shows all of the electrons of an atom, while the Lewis structure, above, shows only the valence electrons.

# Table 4 Lewis Structures of the Second-Period Elements

Element	ElectronNumber ofLewis structureconfigurationvalence electrons(for bonding)		Lewis structure (for bonding)
Li	1s <sup>2</sup> 2s <sup>1</sup>	1	Li
Ве	$1s^2 2s^2$	2	Be
В	1s <sup>2</sup> 2s <sup>2</sup> 2p <sup>1</sup>	3	₿·
С	1s <sup>2</sup> 2s <sup>2</sup> 2p <sup>2</sup>	4	٠ċ٠
N	1s <sup>2</sup> 2s <sup>2</sup> 2p <sup>3</sup>	5	÷Ņ
0	1s <sup>2</sup> 2s <sup>2</sup> 2p <sup>4</sup>	6	÷Ö∙
F	1s <sup>2</sup> 2s <sup>2</sup> 2p <sup>5</sup>	7	÷Ë·
Ne	1s <sup>2</sup> 2s <sup>2</sup> 2p <sup>6</sup>	8	:Ne:

# **Lewis Structures Show Valence Electrons**

The Lewis structure of a chlorine atom shows only the atom's seven valence electrons. Its Lewis structure is written with three pairs of electrons and one unpaired electron around the element's symbol, as shown below and in **Figure 10**.

:Ċl·

**Table 4** shows the Lewis structures of the elements in the second period of the periodic table as they would appear in a bond. Notice that as you go from element to element across the period, you add a dot to each side of the element's symbol. You do not begin to pair dots until all four sides of the element's symbol have a dot.

An element with an octet of valence electrons, such as that found in the noble gas Ne, has a stable configuration. When two chlorine atoms form a covalent bond, each atom contributes one electron to a shared pair. With this shared pair, both atoms can have a stable octet. This tendency of bonded atoms to have octets of valence electrons is called the *octet rule*.

:Cl:Cl:

Each chlorine atom in  $Cl_2$  has three pairs of electrons that are not part of the bond. These pairs are called **unshared pairs** or *lone pairs*. The pair of dots that represents the shared pair of electrons can also be shown by a long dash. Both notations represent a **single bond**.

#### unshared pair

a nonbonding pair of electrons in the valence shell of an atom; also called *lone pair* 

#### single bond

a covalent bond in which two atoms share one pair of electrons For Lewis structures of bonded atoms, you may want to keep in mind that when the dots for the valence electrons are placed around the symbol, each side must contain an unpaired electron before any side can contain a pair of electrons. For example, see the Lewis structure for a carbon atom below.

٠Ċ٠

The electrons can pair in any order. However, any unpaired electrons are usually filled in to show how they will form a covalent bond. For example, think about the bonding between hydrogen and chlorine atoms.

$$H \cdot + \cdot \ddot{C} l \colon \longrightarrow H - \ddot{C} l \colon$$

# SKILLS

# **Drawing Lewis Structures with Many Atoms**

# 1. Gather information.

- Draw a Lewis structure for each atom in the compound. When placing valence electrons around an atom, place one electron on each side before pairing any electrons.
- Determine the total number of valence electrons in the compound.

# 2. Arrange the atoms.

- Arrange the Lewis structure to show how the atoms bond in the molecule.
- Halogen and hydrogen atoms *often* bind to only one other atom and are *usually* at an end of the molecule.
- Carbon is often placed in the center of the molecule.
- You will find that, with the exception of carbon, the atom with the lowest electronegativity is often the central atom.

# 3. Distribute the dots.

• Distribute the electron dots so that each atom, except for hydrogen, beryllium, and boron, satisfies the octet rule.

# 4. Draw the bonds.

• Change each pair of dots that represents a shared pair of electrons to a long dash.

# 5. Verify the structure.

• Count the number of electrons surrounding each atom. Except for hydrogen, beryllium, and boron, all atoms must satisfy the octet rule. Check that the number of valence electrons is still the same number you determined in step 1.

# SAMPLE PROBLEM A

# **Drawing Lewis Structures with Single Bonds**

Draw a Lewis structure for CH<sub>3</sub>I.

# Gather information.

Draw each atom's Lewis structure, and count the total number of valence electrons.

$$\dot{C}$$
· H· H· H·  $\dot{I}$ : number of dots: 14

# **2** Arrange the atoms.

Arrange the Lewis structure so that carbon is the central atom.

## **PRACTICE HINT**

You may have to try several Lewis structures until you get one in which all of the atoms, except hydrogen, beryllium, and boron, obey the octet rule.



# **3** Distribute the dots.

Distribute one bonding pair of electrons between each of the bonded atoms. Then, distribute the remaining electrons, in pairs, around the remaining atoms to form an octet for each atom.

# **4** Draw the bonds.

Change each pair of dots that represents a shared pair of electrons to a long dash.



# **5** Verify the structure.

Carbon and iodine have 8 electrons, and hydrogen has 2 electrons. The total number of valence electrons is still 14.

# PRACTICE



- **1** Draw the Lewis structures for  $H_2S$ ,  $CH_2Cl_2$ ,  $NH_3$ , and  $C_2H_6$ .
- 2 Draw the Lewis structure for methanol,  $CH_3OH$ . First draw the  $CH_3$  part, and then add O and H.

# **Lewis Structures for Polyatomic Ions**

Lewis structures are also helpful in describing polyatomic ions, such as the ammonium ion,  $NH_4^+$ . An ammonium ion, shown in **Figure 11**, forms when ammonia,  $NH_3$ , is combined with a substance that easily gives up a hydrogen ion,  $H^+$ . To draw the Lewis structure of  $NH_4^+$ , first draw the structure of  $NH_3$ . With five valence electrons, a nitrogen atom can make a stable octet by forming three covalent bonds, one with each hydrogen atom. Then add  $H^+$ , which is simply the nucleus of a hydrogen atom, or a proton, and has no electrons to share. The  $H^+$  can form a covalent bond with  $NH_3$  by bonding with the unshared pair on the nitrogen atom.

$$\begin{array}{c} \underset{H: \overset{}{N}: H}{\overset{}{}_{+}} + & H^{+} & \longrightarrow \\ \left[ \begin{array}{c} \underset{H: \overset{}{N}: H}{\overset{}{}_{+}} \\ \underset{H}{\overset{}{}_{+}} \end{array} \right]$$

The Lewis structure is enclosed in brackets to show that the positive charge is distributed over the entire ammonium ion.

# SAMPLE PROBLEM B

# **Drawing Lewis Structures for Polyatomic Ions**

Draw a Lewis structure for the sulfate ion,  $SO_4^{2-}$ .

**1** Gather information.

When counting the total number of valence electrons, add two additional electrons to account for the 2– charge on the ion.

 $\ddot{\mathbf{S}} \cdot \ddot{\mathbf{O}} \cdot \ddot{\mathbf{O}} \cdot \ddot{\mathbf{O}} \cdot \ddot{\mathbf{O}} \cdot \ddot{\mathbf{O}} \cdot \mathbf{O}$  number of dots: 30 + 2 = 32

**2** Arrange the atoms. Distribute the dots.

Sulfur has the lowest electronegativity, so it is the central atom. Distribute the 32 dots so that there are 8 dots around each atom.

## **3** Draw the bonds. Verify the structure.

- Change each bonding pair to a long dash. Place brackets around the ion and a 2– charge outside the bracket to show that the charge is spread out over the entire ion.
- There are 32 valence electrons, and each O and S has an octet.



**1** Draw the Lewis structure for  $ClO_3^-$ .

**2** Draw the Lewis structure for the hydronium ion,  $H_3O^+$ .



# Figure 11

Smelling salts often have an unstable ionic compound made of two polyatomic ions: ammonium and carbonate.

# PRACTICE HINT

• If the polyatomic ion has a negative charge, add the appropriate number of valence electrons. (For example, the net charge of 2on  $SO_4^{2-}$  means that there are two more electrons than in the neutral atoms.) • If the polyatomic ion has a positive charge, subtract the appropriate number of valence electrons. (For example, the net charge of 1+ on  $H_3O^+$  means that there is one fewer electron than in the neutral atoms.)



PRACTICE

# **Multiple Bonds**

Atoms can share more than one pair of electrons in a covalent bond. Think about a nonpolar covalent bond formed between two oxygen atoms in an  $O_2$  molecule. Each O has six valence electrons, as shown below.

If these oxygen atoms together shared only one pair of electrons, each atom would have only seven electrons. The octet rule would not be met.

# **Bonds with More than One Pair of Electrons**

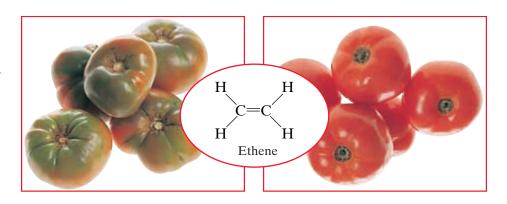
To make an octet, each oxygen atom needs two more electrons to be added to its original six. To add two electrons, each oxygen atom must share two electrons with the other atom so that the two atoms share four electrons. The covalent bond formed by the sharing of two pairs of electrons is a **double bond**, shown in the Lewis structures below.

Atoms will form a single or a multiple bond depending on what is needed to make an octet. While two O atoms form a double bond in  $O_2$ , an O atom forms a single bond with each of two H atoms in a water molecule.

Another example of a molecule that has a double bond is ethene,  $C_2H_4$ , shown in **Figure 12.** Each H atom forms a single bond with a C atom. Each C atom below has two electrons that are not yet part of a bond.

With only six electrons, each C atom needs two more electrons to have an octet. The only way to complete the octets is to form a **double bond**.

$$\begin{array}{ccc} H & H & H & H \\ H : \ddot{C} :: \ddot{C} : H & \text{or} & H - C = C - H \end{array}$$



**Figure 12** Most plants have a hormone called *ethene*,  $C_2H_4$ . Tomatoes release ethene, also called *ethylene*, as they ripen.

#### double bond

a covalent bond in which two atoms share two pairs of electrons Carbon, oxygen, and nitrogen atoms often form double bonds by sharing two pairs of electrons. Carbon and nitrogen atoms may even share three pairs of electrons to form a **triple bond.** Think about the molecule  $N_2$ . With five valence electrons, each N atom needs three more electrons for a stable octet. Each N atom contributes three electrons to form three bonding pairs. The two N atoms form a triple bond by sharing these three pairs of electrons, or a total of six electrons. Because the two N atoms share the electrons equally, the triple bond is a nonpolar covalent bond.

 $:N::N: or :N \equiv N:$ 

# SAMPLE PROBLEM C

# **Drawing Lewis Structures with Multiple Bonds**

Draw a Lewis structure for formaldehyde, CH<sub>2</sub>O.

# 1 Gather information.

Draw each atom's Lewis structure, and count the total dots.

 $\cdot \dot{C} \cdot H \cdot H \cdot \dot{O}$ : total dots: 12

# **2** Arrange the atoms. Distribute the dots.

- Arrange the atoms so that carbon is the central atom.
- Distribute one pair of dots between each of the atoms. Then, starting with the outside atoms, distribute the rest of the dots, in pairs, around the atoms. You will run out of electrons before all of the atoms have an octet (left structure). C does not have an octet, so there must be a multiple bond. To obtain an octet for C, move one of the unshared pairs from the O atom to between the O and the C (right structure).

## **3** Draw the bonds. Verify the structure.

- Change each pair of dots that represents a shared pair of electrons to a long dash. Two pairs of dots represent a double bond.
- C and O atoms both have eight electrons, and each H atom has two electrons. The total number of valence electrons is still 12.

# PRACTICE

Draw the Lewis structures for carbon dioxide, CO<sub>2</sub>, and carbon monoxide, CO.

**2** Draw the Lewis structures for ethyne,  $C_2H_2$ , and hydrogen cyanide, HCN.

#### triple bond

a covalent bond in which two atoms share three pairs of electrons

#### **PRACTICE HINT**

Begin with a single pair of dots between each pair of bonded atoms. If no arrangement of single bonds provides a Lewis structure whose atoms satisfy the octet rule, the molecule might have multiple bonds.
N and C can form single bonds or combinations of single

and double or triple

bonds.





#### Figure 13

You can draw resonance structures for sulfur dioxide,  $SO_2$ , a chemical that can add to air pollution.

#### resonance structure

in chemistry, any one of two or more possible configurations of the same compound that have identical geometry but different arrangements of electrons

# **Topic Link**

Refer to the "lons and lonic Compounds" chapter for more about naming ionic compounds.

# **Resonance Structures**

Some molecules, such as ozone,  $O_3$ , cannot be represented by a single Lewis structure. Ozone has two Lewis structures, as shown below.

$$\ddot{\mathbf{O}}{=}\ddot{\mathbf{O}}{-}\ddot{\mathbf{O}}{:}\leftrightarrow {:}\ddot{\mathbf{O}}{-}\ddot{\mathbf{O}}{=}\ddot{\mathbf{O}}$$

Each O atom follows the octet rule, but the two structures use different arrangements of the single and double bonds. So which structure is correct? Neither structure is correct by itself. When a molecule has two or more possible Lewis structures, the two structures are called **resonance structures**. You place a double-headed arrow between the structures to show that the actual molecule is an average of the two possible states.

Another molecule that has resonance structures is sulfur dioxide,  $SO_2$ , shown in **Figure 13.** Sulfur dioxide released into the atmosphere is partly responsible for acid precipitation. The actual structure of  $SO_2$  is an average, or a *resonance hybrid*, of the two structures. Although you draw the structures as if the bonds change places again and again, the bonds do not in fact move back and forth. The actual bonding is a mixture of the two extremes represented by each of the Lewis structures.


# **Naming Covalent Compounds**

Covalent compounds made of two elements are named by using a method similar to the one used to name ionic compounds. Think about how the covalent compound  $SO_2$  is named. The first element named is usually the first one written in the formula, in this case *sulfur*. Sulfur is the less-electronegative element. The second element named has the ending *-ide*, in this case *oxide*.

However, unlike the names for ionic compounds, the names for covalent compounds must often distinguish between two different molecules made of the same elements. For example,  $SO_2$  and  $SO_3$  cannot both be called *sulfur oxide*. These two compounds are given different names based on the number of each type of atom in the compound.

# **Prefixes Indicate How Many Atoms Are in a Molecule**

The system of prefixes shown in **Table 5** is used to show the number of atoms of each element in the molecule.  $SO_2$  and  $SO_3$  are distinguished from one another by the use of prefixes in their names. With only two oxygen atoms,  $SO_2$  is named *sulfur dioxide*. With three oxygen atoms,  $SO_3$  is named *sulfur trioxide*. The following example shows how to use the system of prefixes to name  $P_2S_5$ .



diphosphorus

Prefix	Number of atoms	Example	Name
mono-	1	CO	carbon monoxide
di-	2	SiO <sub>2</sub>	silicon dioxide
tri-	3	SO <sub>3</sub>	sulfur trioxide
tetra-	4	SCl <sub>4</sub>	sulfur tetrachloride
penta-	5	SbCl₅	antimony pentachloride

Table 5 Prefixes for Naming Covalent Compounds

internet connect
 www.scilinks.org
 Topic: Naming Compounds
 SciLinks code: HW4081
 SciLinks. Maintana Ecience
 Maintana Ecience
 Maintana Ecience
 Trachers Association

Refer to Appendix A for a more complete list of prefixes.

Prefixes are added to the first element in the name only if the molecule contains more than one atom of that element. So, N<sub>2</sub>O is named *dinitrogen oxide*,  $S_2F_{10}$  is named *disulfur decafluoride*, and P<sub>4</sub>O<sub>6</sub> is named *tetraphosphorus hexoxide*. If the molecule contains only one atom of the first element given in the formula, the prefix *mono*- is left off. Both SO<sub>2</sub> and SO<sub>3</sub> have only one S atom each. Therefore, the names of both start with the word *sulfur*. Note that the vowels *a* and *o* are dropped from a prefix that is added to a word begining with a vowel. For example, CO is carbon monoxide, not carbon monoxide. Similarly, N<sub>2</sub>O<sub>4</sub> is named *dinitrogen tetroxide*, not *dinitrogen tetroxide*.

# 2 Section Review

# **UNDERSTANDING KEY IDEAS**

- 1. Which electrons do a Lewis structure show?
- **2.** In a polyatomic ion, where is the charge located?
- **3.** How many electrons are shared by two atoms that form a triple bond?
- 4. What do resonance structures represent?
- **5.** How do the names for SO<sub>2</sub> and SO<sub>3</sub> differ?

# **PRACTICE PROBLEMS**

- **6.** Draw a Lewis structure for an atom that has the electron configuration  $1s^22s^22p^63s^23p^3$ .
- 7. Draw Lewis structures for each compound:

<b>a.</b> BrF	<b>c.</b> Cl <sub>2</sub> O
<b>b.</b> N(CH <sub>3</sub> ) <sub>3</sub>	<b>d.</b> $ClO_2^-$

- **8.** Draw three resonance structures for  $SO_3$ .
- **9.** Name the following compounds.
  - **a.**  $SnI_4$  **c.**  $PCl_3$
  - **b.**  $N_2O_3$  **d.**  $CSe_2$
- **10.** Write the formula for each compound:
  - a. phosphorus pentabromide
  - **b.** diphosphorus trioxide
  - c. arsenic tribromide
  - **d.** carbon tetrachloride

# **CRITICAL THINKING**

- **11.** Compare and contrast the Lewis structures for krypton and radon.
- **12.** Do you always follow the octet rule when drawing a Lewis structure? Explain.
- **13.** What is incorrect about the name *monosulfur dioxide* for the compound SO<sub>3</sub>?

# SECTION



# **Molecular Shapes**

**Key Term** VSEPR theory

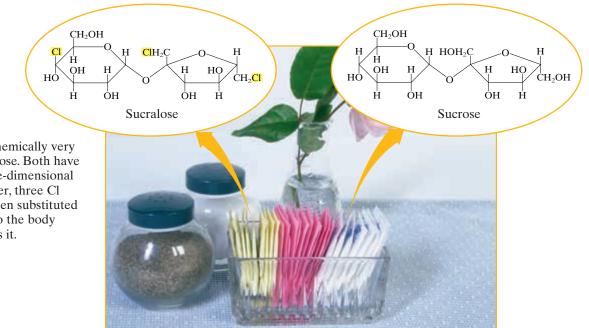
# **OBJECTIVES**

- Predict the shape of a molecule using VSEPR theory.
- Associate the polarity of molecules with the shapes of molecules, and relate the polarity and shape of molecules to the properties of a substance.

# **Determining Molecular Shapes**

Lewis structures are two-dimensional and do not show the threedimensional shape of a molecule. However, the three-dimensional shape of a molecule is important in determining the molecule's physical and chemical properties. Sugar, or sucrose, is an example. Sucrose has a shape that fits certain nerve receptors on the tongue. Once stimulated, the nerves send signals to the brain, and the brain interprets these signals as sweetness. Inside body cells, sucrose is processed for energy.

People who want to avoid sucrose in their diet often use a sugar substitute, such as sucralose, shown in Figure 14. These substitutes have shapes similar to that of sucrose, so they can stimulate the nerve receptors in the same way that sucrose does. However, sucralose has a different chemical makeup than sucrose does and cannot be processed by the body.

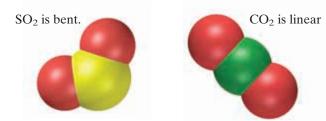


#### **Figure 14**

Sucralose is chemically very similar to sucrose. Both have the same three-dimensional shape. However, three Cl atoms have been substituted in sucralose, so the body cannot process it.



**a** Molecules made up of only two atoms, such as CO, have a linear shape.



**b** Although  $SO_2$  and  $CO_2$  have the same numbers of atoms, they have different shapes because the numbers of electron groups surrounding the central atoms differ.

# A Lewis Structure Can Help Predict Molecular Shape

The shape of a molecule made of only two atoms, such as  $H_2$  or CO, is easy to determine. As shown in **Figure 15**, only a linear shape is possible when there are two atoms. Determining the shapes of molecules made of more than two atoms is more complicated. Compare carbon dioxide, CO<sub>2</sub>, and sulfur dioxide, SO<sub>2</sub>. Both molecules are made of three atoms. Although the molecules have similar formulas, their shapes are different. Notice that CO<sub>2</sub> is linear, while SO<sub>2</sub> is bent.

Obviously, the formulas  $CO_2$  and  $SO_2$  do not provide any information about the shapes of these molecules. However, there is a model that can be used to predict the shape of a molecule. This model is based on the **valence shell electron pair repulsion (VSEPR) theory.** Using this model, you can predict the shape of a molecule by examining the Lewis structure of the molecule.

# **Electron Pairs Can Determine Molecular Shape**

According to the VSEPR theory, the shape of a molecule is determined by the valence electrons surrounding the central atom. For example, examine the Lewis structure for  $CO_2$ .

Notice the two double bonds around the central carbon atom. Because of their negative charge, electrons repel each other. Therefore, the two shared pairs that form each double bond repel each other and remain as far apart as possible. These two sets of two shared pairs are farthest apart when they are on opposite sides of the carbon atom. Thus, the shape of a  $CO_2$  molecule is linear. You'll read about SO<sub>2</sub>'s bent shape later.

Now think about what happens when the central atom is surrounded by three shared pairs. Look at the Lewis structure for  $BF_3$ , which has boron, an example of an atom that does not always obey the octet rule.



Notice the three single bonds around the central boron atom. Like three spokes of a wheel, these shared pairs of electrons extend from the central boron atom. The three F atoms, each of which has three unshared pairs, will repel each other and will be at a maximum distance apart. This molecular shape is known as *trigonal planar*, as shown in **Figure 16**.

# Figure 15

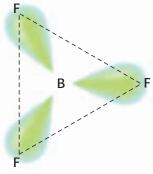
Molecules with three or fewer atoms have shapes that are in a flat plane.



#### valence shell electron pair repulsion (VSEPR) theory

a theory that predicts some molecular shapes based on the idea that pairs of valence electrons surrounding an atom repel each other





# Figure 16

Trigonal planar molecules, such as BF<sub>3</sub>, are flat structures in which three atoms are evenly spaced around the central atom.



Next, think about what happens when the central atom is surrounded by four shared pairs of electrons. Examine the Lewis structure for methane, CH<sub>4</sub>, shown below.

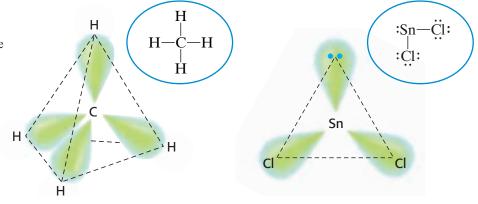
H-C-H

Notice that four single bonds surround the central carbon atom. On a flat plane the bonds are not as far apart as they can be. Instead, the four shared pairs are farthest apart when each pair of electrons is positioned at the corners of a tetrahedron, as shown in Figure 17. Only the electron clouds around the central atom are shown.

In CO<sub>2</sub>, BF<sub>3</sub>, and CH<sub>4</sub>, all of the valence electrons of the central atom form shared pairs. What happens to the shape of a molecule if the central atom has an unshared pair? Tin(II) chloride, SnCl<sub>2</sub>, gives an example. Examine the Lewis structure for SnCl<sub>2</sub>, shown below.

Notice that the central tin atom has two shared pairs and one unshared pair of electrons. In VSEPR theory, unshared pairs occupy space around a central atom, just as shared pairs do. The two shared pairs and one unshared pair of the tin atom cause the shape of the SnCl<sub>2</sub> molecule to be bent, as shown in Figure 17.

The unshared pairs of electrons influence the shape of a molecule but are not visible in the space-fill model. For example, the shared and unshared pairs of electrons in SnCl<sub>2</sub> form a trigonal planar geometry, but the molecule has a bent shape. The bent shape of  $SO_2$ , shown in Figure 15 on the previous page, is also due to unshared pairs. However, in the case of SO<sub>2</sub>, there are two unshared pairs.



a A molecule whose central atom is surrounded by four shared pairs of electrons, such as CH<sub>4</sub>, has a tetrahedral shape.

**b** A molecule whose central atom is surrounded by two shared pairs and one unshared pair, such as SnCl<sub>2</sub>, has a bent shape.

Figure 17

The electron clouds around the central atom help determine the shape of a molecule.

# SAMPLE PROBLEM D

# **Predicting Molecular Shapes**

Determine the shapes of NH<sub>3</sub> and H<sub>2</sub>O.

## **1** Gather information.

Draw the Lewis structures for NH<sub>3</sub> and H<sub>2</sub>O.

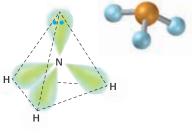
# **2** Count the shared and unshared pairs.

Count the number of shared and unshared pairs of electrons around each central atom.

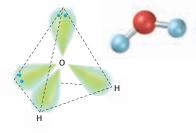
 $NH_3$  has three shared pairs and one unshared pair.  $H_2O$  has two shared pairs and two unshared pairs.

# 3 Apply VSEPR theory.

- Use VSEPR theory to find the shape that allows the shared and unshared pairs of electrons to be spaced as far apart as possible.
- The ammonia molecule will have the shape of a pyramid. This geometry is called *trigonal pyramidal*.



• The water molecule will have a bent shape.



## **4** Verify the Structure.

For both molecules, be sure that all atoms, except hydrogen, obey the octet rule.

Predict the shapes of the following molecules and polyatomic ions.

**1** a.  $NH_2Cl$  c.  $NO_3^-$ 

**b.** NOCl **d.**  $NH_4^+$ 

# PRACTICE HINT

• Keep in mind that the geometry is difficult to show on the printed page because the atoms are arranged in three dimensions.

• If the sum of the shared and unshared pairs of electrons in each molecule is four, the electron pairs have tetrahedral geometry. However, the shape of the molecule is based on the number of shared pairs of electrons present. That is, the shape is based only on the position of the atoms and not on the position of the unshared pairs of electrons.

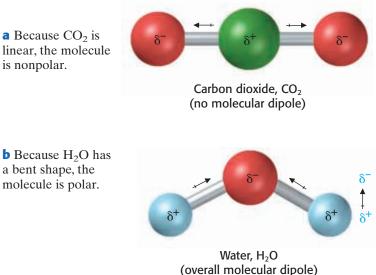
PRACTICE

#### Figure 18

Molecules of both water and carbon dioxide have polar bonds. The symbol  $\leftrightarrow$  shows a dipole.

**a** Because  $CO_2$  is linear, the molecule is nonpolar.

a bent shape, the



# **Molecular Shape Affects a Substance's Properties**

A molecule's shape affects both the physical and chemical properties of the substance. Recall that both sucrose and sucralose have a shape that allows each molecule to fit into certain nerve endings on the tongue and stimulate a sweet taste. If bending sucrose or sucralose molecules into a different shape were possible, the substances might not taste sweet. Shape determines many other properties. One property that shape determines is the polarity of a molecule.

# Shape Affects Polarity

The polarity of a molecule that has more than two atoms depends on the polarity of each bond and the way the bonds are arranged in space. For example, compare  $CO_2$  and  $H_2O$ . Oxygen has a higher electronegativity than carbon does, so each oxygen atom in CO<sub>2</sub> attracts electrons more strongly. Therefore, the shared pairs of electrons are more likely to be found near each oxygen atom than near the carbon atom. Thus, the double bonds between carbon and oxygen are polar. As shown in Figure 18, each oxygen atom has a partial negative charge, while the carbon atom has a partial positive charge.

Notice also that  $CO_2$  has a linear shape. This shape determines the overall polarity of the molecule. The polarities of the double bonds extend from the carbon atom in opposite directions. As a result, they cancel each other and  $CO_2$  is nonpolar overall even though the individual covalent bonds are polar.

Now think about  $H_2O$ . Oxygen has a higher electronegativity than hydrogen does, so oxygen attracts the shared pairs more strongly than either hydrogen does. As a result, each covalent bond between hydrogen and oxygen is polar. The O atom has a partial negative charge, while each H atom has a partial positive charge. Notice also that H<sub>2</sub>O has a bent shape. Because the bonds are at an angle to each other, their polarities do not cancel each other. As a result,  $H_2O$  is polar.

You can think of a molecule's overall polarity in the same way that you think about forces on a cart. If you and a friend pull on a wheeled cart in equal and opposite directions—you pull the cart westward and your friend pulls the cart eastward—the cart does not move. The pull forces cancel each other in the same way that the polarities on the  $CO_2$  molecule cancel each other. What happens if the two of you pull with equal force but in nonopposite directions? If you pull the cart northward and your friend pulls it westward, the cart moves toward the northwest. Because the cart has a net force applied to it, it moves. The water molecule has a net partial positive charge on the H side and a net negative charge on the O side. As a result, the molecule has an overall charge and is therefore polar.

# **Polarity Affects Properties**

Because  $CO_2$  molecules are nonpolar, the attractive force between them is very weak. In contrast, the attractive force between polar H<sub>2</sub>O molecules is much stronger. The H atoms (with partial positive charges) attract the O atoms (with partial negative charges) on other water molecules. The attractive force between polar water molecules contributes to the greater amount of energy required to separate these polar molecules. The polarity of water molecules also adds to their attraction to positively and negatively charged objects. Other properties realted to polarity and molecular shape will be discussed in a later chapter.

# **3** Section Review

# **UNDERSTANDING KEY IDEAS**

- **1.** In VSEPR theory, what information about a central atom do you need in order to predict the shape of a molecule?
- **2.** What is the only shape that a molecule made up of two atoms can have?
- **3.** Explain how Lewis structures help predict the shape of a molecule.
- **4.** Explain how a molecule that has polar bonds can be nonpolar.
- **5.** Give one reason why water molecules are attracted to each other.

# **PRACTICE PROBLEMS**

**6.** Determine the shapes of  $Br_2$  and HBr. Which molecule is more polar and why?

- **7.** Use VSEPR theory to determine the shapes of each of the following.
  - **a.**  $SCl_2$
  - **b.** PF<sub>3</sub>
  - c.  $NCl_3$
  - **d.** NH<sub>4</sub><sup>+</sup>
- **8.** Predict the shape of the CCl<sub>4</sub> molecule. Is the molecule polar or nonpolar? Explain your answer.

# **CRITICAL THINKING**

- **9.** Can a molecule made up of three atoms have a linear shape? Explain your answer.
- **10.** Why is knowing something about the shape of a molecule important?
- 11. The electron pairs in a molecule of NH<sub>3</sub> form a tetrahedron. Why does the NH<sub>3</sub> molecule have a trigonal pyramidal shape rather than a tetrahedral shape?

SILICON



# Element Spotlight

Where Is Si? **Earth's crust** 27.72% by mass



Many integrated circuit chips can be made on the same silicon wafer. The wafer will be cut up into individual chips.



# Silicon and Semiconductors

Silicon's most familiar use is in the production of microprocessor chips. Computer microprocessor chips are made from thin slices, or wafers, of a pure silicon crystal. The wafers are doped with elements such as boron, phosphorus, and arsenic to confer semiconducting properties on the silicon. A photographic process places patterns for several chips onto one wafer. Gaseous compounds of metals are allowed to diffuse into the open spots in the pattern, and then the pattern is removed. This process is repeated several times to build up complex microdevices on the surface of the wafer. When the wafer is finished and tested, it is cut into individual chips.

# **Industrial Uses**

- Silicon and its compounds are used to add strength to alloys of aluminum, magnesium, copper, and other metals.
- When doped with elements of Group 13 or Group 15, silicon is a semiconductor. This property is important in the manufacture of computer chips and photovoltaic cells.
- Quartz (silicon dioxide) crystals are used for piezoelectric crystals for radiofrequency control oscillators and digital watches and clocks.

Real-World Connection Organic compounds containing silicon, carbon, chlorine, and hydrogen are used to make silicone polymers, which are used in water repellents, electrical insulation, hydraulic fluids, lubricants, and caulks.

A Brief His	tory prepares crysta		ils, and greases begins in the Ur	begins in the United States.	
1800	,	1900	,	2000	
<b>1811:</b> Joseph Louis Gay-Lussac and Louis Thenard prepare impure amorphous silicon	<b>1824:</b> Jöns Jacob Berzelius prepa pure amorphous silicon and is credited with the discovery of the element.	the first silicone		e the first	
from silicon	Questions				

# Questions

1854: Henri S. C. Deville

- 1. Research and identify five items that you encounter on a regular basis and that are constructed by using silicon.
- Research piezoelectric materials, and identify how piezoelectric materials that contain silicon are used in science and industry.

tetrafluoride.

**1943:** Commercial production of silicone rubber,

# CHAPTER HIGHLIGHTS

#### **KEY TERMS**

covalent bond molecular orbital bond length bond energy nonpolar covalent bond polar covalent bond dipole

valence electron Lewis structure unshared pair single bond double bond triple bond resonance structure KEY IDEAS

#### SECTION ONE Covalent Bonds

- Covalent bonds form when atoms share pairs of electrons.
- Atoms have less potential energy and more stability after they form a covalent bond.
- The greater the electronegativity difference, the greater the polarity of the bond.
- The physical and chemical properties of a compound are related to the compound's bond type.

## **SECTION TWO** Drawing and Naming Molecules

- In a Lewis structure, the element's symbol represents the atom's nucleus and inner-shell electrons, and dots represent the atom's valence electrons.
- Two atoms form single, double, and triple bonds depending on the number of electron pairs that the atoms share.
- Some molecules have more than one valid Lewis structure. These structures are called *resonance structures*.
- Molecular compounds are named using the elements' names, a system of prefixes, and *-ide* as the ending for the second element in the compound.

## SECTION THREE Molecular Shapes

- VSEPR theory states that electron pairs in the valence shell stay as far apart as possible.
- VSEPR theory can be used to predict the shape of a molecule.
- Molecular shapes predicted by VSEPR theory include linear, bent, trigonal planar, tetrahedral, and trigonal pyramidal.
- The shape of a molecule affects the molecule's physical and chemical properties.

## **KEY SKILLS**

Drawing Lewis Structures with Single Bonds Skills Toolkit 1 p. 201 Sample Problem A p. 202 Drawing Lewis Structures for Polyatomic lons Sample Problem B p. 203 Drawing Lewis Structures with Multiple Bonds Sample Problem C p. 205 Predicting Molecular Shapes Sample Problem D p. 211

Covalent Compounds 215

Copyright © by Holt, Rinehart and Winston. All rights reserved.

**VSEPR theory** 



# **USING KEY TERMS**

- **1.** How are bond length and potential energy related?
- **2.** Describe the difference between a shared pair and an unshared pair of electrons.
- **3.** How are the inner-shell electrons represented in a Lewis structure?
- **4.** What term is used to describe the situation when two or more correct Lewis structures represent a molecule?
- **5.** How is VSEPR theory useful?
- **6.** Describe a molecular dipole.
- **7.** Why is the electronegativity of an element important?
- **8.** What type of bond results if two atoms share six electrons?
- **9.** Contrast a polar covalent bond and a nonpolar covalent bond.
- **10.** Describe how bond energy is related to the breaking of covalent bonds.

# **UNDERSTANDING KEY IDEAS**

## **Covalent Bonds**

- **11.** How does a covalent bond differ from an ionic bond?
- **12.** How are bond energy and bond strength related?
- **13.** Why is a spring a better model than a stick for a covalent bond?
- **14.** Describe the energy changes that take place when two atoms form a covalent bond.

- **15.** Predict whether the bonds between the following pairs of elements are ionic, polar covalent, or nonpolar covalent.
  - **a.** Na—F
  - **b.** H—I
  - **c.** N—O
  - **d.** Al—O
  - **e.** S—O
  - **f.** H—H
- **16.** Where are the bonding electrons between two atoms?
- **17.** Arrange the following diatomic molecules in order of increasing bond polarity.
  - a. I—Cl
  - **b.** H—F
  - **c.** H—Br
- **18.** What determines the electron distribution between two atoms in a bond?
- **19.** Explain why the melting and boiling points of covalent compounds are usually lower than those of ionic compounds.

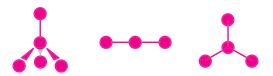
## **Drawing and Naming Molecules**

- **20.** Draw the Lewis structures for boron, nitrogen, and phosphorus.
- **21.** Describe a weakness of using Lewis structures to model covalent compounds.
- **22.** What do the dots in a Lewis structure represent?
- **23.** How does a Lewis structure show a bond between two atoms that share four electrons?
- **24.** Why are resonance structures used to model certain molecules?

- **25.** Name the following covalent compounds.
  - **a.** SF<sub>4</sub>
  - **b.**  $XeF_4$
  - **c.**  $PBr_5$
  - **d.**  $N_2O_5$
  - e.  $Si_3N_4$

# **Molecular Shapes**

- **26.** Why do electron pairs around a central atom stay as far apart as possible?
- **27.** Name the following molecular shapes.



- **28.** Two molecules have different shapes but the same composition. Can you conclude that they have the same physical and chemical properties? Explain you answer.
- **29. a.** What causes H<sub>2</sub>O to have a bent shape rather than a linear shape?
  - **b.** How does this bent shape relate to the polarity of the water molecule?

# **PRACTICE PROBLEMS**



# **Sample Problem A** Drawing Lewis Structures with Single Bonds

- **30.** Draw Lewis structures for the following molecules. Remember that hydrogen can form only a single bond.
  - **a.** NF<sub>3</sub> **d.** CCl<sub>2</sub>F<sub>2</sub> **b.** CH<sub>3</sub>OH **e.** HOCl **c.** CIF

# **Sample Problem B** Drawing Lewis Structures for Polyatomic Ions

- **31.** Draw Lewis structures for the following polyatomic ions.
  - **a.** OH<sup>-</sup>
  - **b.**  $O_2^{2-}$
  - **c.**  $NO^{2-}$
  - **d.** NO<sup>2+</sup>
  - **e.**  $AsO_4^{3-}$

# **Sample Problem C** Drawing Lewis Structures with Multiple Bonds

- **32.** Draw Lewis structures for the following molecules.
  - **a.** O<sub>2</sub>
  - **b.** CS<sub>2</sub>
  - c.  $N_2O$

# **Sample Problem D Predicting Molecular** Shapes

- **33.** Determine the shapes of the following compounds.
  - **a.** CF<sub>4</sub>
  - **b.**  $Cl_2O$
- **34.** Draw the shapes of the following polyatomic ions.
  - **a.**  $NH_4^+$
  - **b.** OCl<sup>-</sup>
  - **c.**  $CO_3^{2-}$

# **MIXED REVIEW**

- **35. a.** Determine the shapes of SCl<sub>2</sub>, PF<sub>3</sub>, and NCl<sub>3</sub>.
  - **b.** Which of these molecules has the greatest polarity?
- **36.** Draw three resonance structures for  $NO_3^-$ .
- **37.** Draw Lewis structures for the following polyatomic ions.
  - **a.**  $CO_3^{2-}$
  - **b.**  $O_2^{2-}$
  - **c.**  $PO_4^{3-}$
- 38. Name the following compounds, draw their Lewis structures, and determine their shapes.a. SiCl<sub>4</sub>
  - **b.** BCl<sub>3</sub>
  - **c.** NBr<sub>3</sub>
- **39.** How does an ionic compound differ from a molecular compound?
- **40.** Explain why a halogen is unlikely to form a double bond with another element.

- **41.** According to VSEPR theory, what molecular shapes are associated with the following types of molecules?
  - **a.** AB
  - **b.** AB<sub>2</sub>
  - **c.**  $AB_3$
  - **d.**  $AB_4$
- **42.** What types of atoms tend to form the following types of bonding?
  - **a.** ionic
  - **b.** covalent
  - **c.** metallic

# **CRITICAL THINKING**

- **43.** What is the difference between a dipole and electronegativity difference?
- **44.** Why does F generally form covalent bonds with great polarity?
- **45.** Unlike other elements, noble gases are relatively inert. When noble gases do react, they do not follow the octet rule. Examine the following Lewis structure for the molecule  $XeO_2F_2$ .

- **a.** Explain why the valence electrons of Xe do not follow the octet rule.
- **b.** How many unshared pairs of electrons are in this molecule?
- **c.** How many electrons make up all of the shared pairs in this molecule?
- **46.** Ionic compounds tend to have higher boiling points than covalent substances do. Both ammonia, NH<sub>3</sub>, and methane, CH<sub>4</sub>, are covalent compunds, yet the boiling point of ammonia is 130°C higher than that of methane. What might account for this large difference?

- **47.** Draw the Lewis structure of NH<sub>4</sub><sup>+</sup>. Examine this structure to explain why this five-atom group exists only as a cation.
- **48.** The length of a covalent bond varies depending on the type of bond formed. Triple bonds are generally shorter than double bonds, and double bonds are generally shorter than single bonds. Predict how the lengths of the C—C bond in the following molecules compare.
  - **a.** C<sub>2</sub>H<sub>6</sub>
  - **b.**  $C_2H_4$
  - **c.**  $C_2H_2$

# **ALTERNATIVE ASSESSMENT**

- **49.** Natural rubber consists of long chains of carbon and hydrogen atoms covalently bonded together. When Goodyear accidentally dropped a mixture of sulfur and rubber on a hot stove, the energy joined these chains together to make vulcanized rubber. Vulcan was the Roman god of fire. The carbon-hydrogen chains in vulcanized rubber are held together by two sulfur atoms that form covalent bonds between the chains. These covalent bonds are commonly called *disulfide bridges.* Explore other molecules that have such disulfide bridges. Present your findings to the class.
- 50. Devise a set of criteria that will allow you to classify the following substances as covalent, ionic, or metallic: CaCO<sub>3</sub>, Cu, H<sub>2</sub>O, NaBr, and C (graphite). Show your criteria to your teacher.

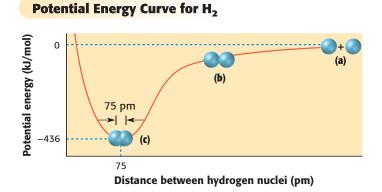
# **CONCEPT MAPPING**



**51.** Use the following terms to create a concept map: *valence electrons, nonpolar, covalent compounds, polar, dipoles,* and *Lewis structures.* 



Study the graph below, and answer the questions that follow. For help in interpreting graphs, see Appendix B, "Study Skills for Chemistry."



- **52.** What do the blue spheres represent on this graph?
- **53.** What are the coordinates of the minimum (the lowest point) of the graph?
- 54. What relationship does the graph describe?
- **55.** What is significant about the distance between the hydrogen nuclei at the lowest point on the graph?
- **56.** When the distance between the hydrogen nuclei is greater than 75 pm is the slope positive or is it negative?
- **57.** Miles measures the energy required to hold two magnets apart at varying distances. He notices that it takes less and less energy to hold the magnets apart as the distance between them increases. Compare the results of Miles's experiment with the data given in the graph.



## **58. Graphing Calculator**

## Classifing Bonding Type

The graphing calculator can run a program that classifies bonding between atoms according to the difference between the atoms' electronegativities. Use this program to determine the electronegativity difference between bonded atoms and to classify bonding type.

**Go to Appendix C.** If you are using a TI-83 Plus, you can download the program

**BONDTYPE** and data sets and run the application as directed. If you are using another calculator, your teacher will provide you with the keystrokes and data sets to use. After you have graphed the data sets, answer the questions below.

- **a.** Which element pair or pairs have a pure covalent bond?
- **b.** What type of bond does the pair H and O have?
- **c.** What type of bond does the pair Ca and O have?

6

# **STANDARDIZED TEST PREP**



# **UNDERSTANDING CONCEPTS**

*Directions (1–3):* For *each* question, write on a separate sheet of paper the letter of the correct answer.

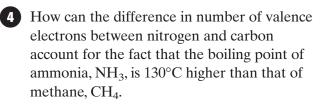
- Which of these combinations is likely to have a polar covalent bond?
  - **A.** two atoms of similar size
  - **B.** two atoms of very different size
  - **C.** two atoms with different electronegativities
  - **D.** two atoms with the same number of electrons
- 2 According to VSEPR theory, which of these is caused by repulsion between electron pairs surrounding an atom?
  - **F.** breaking of a chemical bond
  - **G.** formation of a sea of electrons
  - **H.** formation of a covalent chemical bond
  - **I.** separation of electron pairs as much as possible
- E

**3** How many electrons are shared in a double covalent bond?

 A. 2
 C. 6

 B. 4
 D. 8

# *Directions (4–6):* For *each* question, write a short response.



- 5 Why don't scientists need VSEPR theory to predict the shape of HCl?
- 6 What are the attractive and repulsive forces involved in a covalent bond and how do their total strengths compare?

# **READING SKILLS**

*Directions (7–9):* Read the passage below. Then answer the questions.

Although water is a polar molecule, pure water does not carry an electric current. It is a good solvent for many ionic compounds, and solutions of ionic compounds in water do carry electric currents. The charged particles in solution move freely, carrying electric charges. Even a dilute solution of ions in water becomes a good conductor. Without ions in solution, there is very little electrical conductivity.

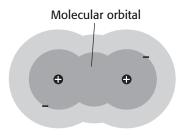
Why is a solution of sugar in water not a good electrical conductor?

- **F.** Sugar does not form ions in solution.
- **G.** The ionic bonds of sugar molecules are too strong to carry a current.
- **H.** Not enough sugar dissolves for the solution to become a conductor.
- **I.** A solution of sugar in water is not very conductive because it is mostly water, which is not very conductive.
- 8 Why do molten ionic compounds generally conduct electric current well, while molten covalent compounds generally do not?
  - **A.** Ionic compounds are more soluble in water.
  - **B.** Ionic compounds have more electrons than compounds.
  - **C.** When they melt, ionic compounds separate into charged particles.
  - **D.** Most ionic compounds contain a metal atom which carries the electric current.
- 9 If water is not a good conductor of electric current, why is it dangerous to handle an electrical appliance when your hands are wet or when you are standing on wet ground?

# **INTERPRETING GRAPHICS**

Directions (10-13): For each question below, record the correct answer on a separate sheet of paper.

Use the diagram below to answer question 10.





10 The diagram above **best** represents which type of chemical bond?

- **F.** ionic **H.** nonpolar covalent
- **G.** metallic **I.** polar covalent

The table below shows the connection between electronegativity and bond strength (kilojoules per mole). Use it to answer questions 11 through 13.

# **Electronegativity Difference for Hydrogen Halides**

Molecule	Electronegativity difference	Bond energy
H—F	1.8	570 kJ/mol
H—Cl	1.0	432 kJ/mol
H—Br	0.8	366 kJ/mol
H—I	0.5	298 kJ/mol



Which of these molecules has the smallest partial positive charge on the hydrogen end of the molecule?

A.	HF	С.	HBı
B.	HCl	D.	HI



12 How does the polarity of the bond between a halogen and hydrogen relate to the number of electrons of the halogen atom?

- **F.** Polarity is not related to the number of electrons of the halogen atom.
- G. Polarity decreases as the number of unpaired halogen electrons increases.
- **H.** Polarity decreases as the total number of halogen atom electrons increases.
- I. Polarity decreases as the number of valence electrons of the halogen atom increases.
- **13** Based on the information in this table, how does the electronegativity difference in a covalent bond relate to the strength of the bond?



Take time to read each question completely on a standardized test, including all of the answer choices. Consider each answer choice before determining which one is correct.

# CHAPTER



# THE MOLE AND CHEMICAL COMPOSITION

**G** alaxies have hundreds of billions of stars. The universe may have as many as sextillion stars—that's 1000 000 000 000 000 000 000 (or  $1 \times 10^{21}$ ) stars. Such a number is called *astronomical* because it is so large that it usually refers only to vast quantities such as those described in astronomy. Can such a large number describe quantities that are a little more down to Earth? It certainly can. In fact, it takes an even larger number to describe the number of water molecules in a glass of water! In this chapter, you will learn about the *mole*, a unit used in chemistry to make working with such large quantities a little easier.

# **START-UPACTIVITY**

# **Counting Large Numbers**

# PROCEDURE

- **1.** Count out exactly **200 small beads.** Using a **stopwatch**, record the amount of time it takes you to count them.
- **2.** Your teacher will tell you the approximate number of small beads in 1 g. Knowing that number, calculate the mass of 200 small beads. Record the mass that you have calculated.
- **3.** Use a **balance** to determine the mass of the 200 small beads that you counted in step 1. Compare this mass with the mass you calculated in step 2.
- **4.** Using the mass you calculated in step 2 and a balance, measure out **another 200 small beads.** Record the amount of time it takes you to count small beads when using this counting method.
- 5. Count the number of large beads in 1 g.

# **ANALYSIS**

- **1.** Which method of counting took the most time?
- 2. Which method of counting do you think is the most accurate?
- **3.** In a given mass, how does the number of large beads compare with the number of small beads? Explain your results.

# **Pre-Reading Questions**

- What are some things that are sold by weight instead of by number?
- Which would need a larger package, a kilogram of pencils or a kilogram of drinking straws?
- If you counted one person per second, how many hours would it take to count the 6 billion people now in the world?



# SECTION 1

Avogadro's Number and Molar Conversions

# **SECTION 2**

Relative Atomic Mass and Chemical Formulas

# **SECTION 3**

Formulas and Percentage Composition



# SECTION

# Avogadro's Number and **Molar Conversions**

# **Key Terms**

- mole
- Avogadro's number
- molar mass

# **OBJECTIVES**

- **Identify** the mole as the unit used to count particles, whether atoms, ions, or molecules.
- Use Avogadro's number to convert between amount in moles and number of particles.
- Solve problems converting between mass, amount in moles, and number of particles using Avogadro's number and molar mass.

Atoms, ions, and molecules are very small, so even tiny samples have a huge

number of particles. To make counting such large numbers easier, scientists

use the same approach to represent the number of ions or molecules in a

sample as they use for atoms. The SI unit for amount is called the **mole** 

Avogadro's constant. One way to determine this number is to count the

number of particles in a small sample and then use mass or particle size to find the amount in a larger sample. This method works only if all of the

atoms in the sample are identical. Thus, scientists measure Avogadro's

The number of particles in a mole is called **Avogadro's number**, or

(mol). A mole is the number of atoms in exactly 12 grams of carbon-12.


# Avogadro's Number and the Mole

#### mole

the SI base unit used to measure the amount of a substance whose number of particles is the same as the number of atoms of carbon in exactly 12 grams of carbon-12

## Avogadro's number

 $6.022 \times 10^{23}$ , the number of atoms or molecules in 1.000 mol



number using a sample that has atoms of only one isotope.

Table 1	<b>Counting Units</b>
Unit	Example
1 dozen	12 objects
1 score	20 objects
1 roll	50 pennies
1 gross	144 objects
1 ream	500 sheets of paper
1 hour	3600 seconds
1 mole	$6.022 \times 10^{23}$ particles



You can use mass to count out a roll of new pennies; 50 pennies are in a roll. One roll weighs about 125 g.

The most recent measurement of Avogadro's number shows that it is  $6.02214199 \times 10^{23}$  units/mole. In this book, the measurement is rounded to  $6.022 \times 10^{23}$  units/mol. Avogadro's number is used to count any kind of particle, as shown in **Figure 1**.

# The Mole Is a Counting Unit

Keep in mind that the mole is used to count out a given number of particles, whether they are atoms, molecules, formula units, ions, or electrons. The mole is used in the same way that other, more familiar counting units, such as those in **Table 1**, are used. For example, there are 12 eggs in one dozen eggs. You might want to know how many eggs are in 15 dozen. You can calculate the number of eggs by using a conversion factor as follows.

 $15 \text{ dozen eggs} \times \frac{12 \text{ eggs}}{1 \text{ dozen eggs}} = 180 \text{ eggs}$ 

Figure 2 shows another way that you can count objects: by using mass.

# Quick LAB

# **Exploring the Mole**

## PROCEDURE

- Use a periodic table to find the atomic mass of the following substances: graphite (carbon), iron filings, sulfur powder, aluminum foil, and copper wire.
- **2.** Use a **balance** to measure out 1 mol of each substance.
- **3.** Use **graduated beakers** to find the approximate volume in 1 mol of each substance.

#### **ANALYSIS**

- **1.** Which substance has the greatest atomic mass?
- **2.** Which substance has the greatest mass in 1 mol?

## SAFETY PRECAUTIONS

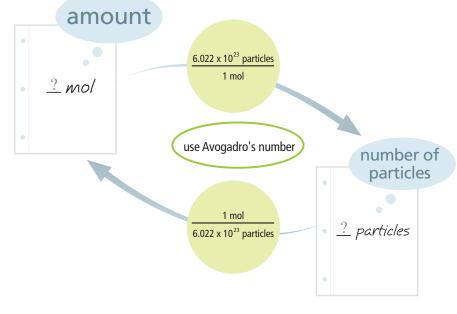


- **3.** Which substance has the greatest volume in 1 mol?
- **4.** Does the mass of a mole of a substance relate to the substance's atomic mass?
- **5.** Does the volume of a mole of a substance relate to the substance's atomic mass?

# SKILLS

# **Converting Between Amount in Moles and Number of Particles**

- Decide which quantity you are given: amount (in moles) or number of particles (in atoms, molecules, formula units, or ions).
- **2.** If you are converting from amount to number of particles (going left to right), use the top conversion factor.
- **3.** If you are converting from number of particles to amount (going right to left), use the bottom conversion factor.



# **Amount in Moles Can Be Converted to Number of Particles**

A conversion factor begins with a definition of a relationship. The definition of one mole is

$$6.022 \times 10^{23}$$
 particles = 1 mol

If two quantities are equal and you divide one by the other, the factor you get is equal to 1. The following equation shows how this relationship is true for the definition of the mole.

$$\frac{6.022 \times 10^{23} \text{ particles}}{1 \text{ mol}} = 1$$

The factor on the left side of the equation is a conversion factor. The reciprocal of a conversion factor is also a conversion factor and is also equal to one, so the following is true.

$$\frac{6.022 \times 10^{23} \text{ particles}}{1 \text{ mol}} = \frac{1 \text{ mol}}{6.022 \times 10^{23} \text{ particles}} = 1$$

Because a conversion factor is equal to 1, it can multiply any quantity without changing the quantity's value. Only the units are changed.

These conversion factors can be used to convert between a number of moles of substance and a corresponding number of molecules. For example, imagine that you want to convert 2.66 mol of a compound into the corresponding number of molecules. How do you know which conversion factor to use? **Skills Toolkit 1** can help.



# **Choose the Conversion Factor That Cancels the Given Units**

Take the amount (in moles) that you are given, shown in **Skills Toolkit 1** on the left, and multiply it by the conversion factor, shown in the top green circle, to get the number of particles, shown on the right. The calculation is as follows:

$$2.66 \text{ mol} \times \frac{6.022 \times 10^{23} \text{ molecules}}{1 \text{ mol}} = 1.60 \times 10^{24} \text{ molecules}$$

You can tell which of the two conversion factors to use, because the needed conversion factor should cancel the units of the given quantity to give you the units of the answer or the unknown quantity.

**SKILLS** 

# Working Practice Problems

# 1. Gather information.

- Read the problem carefully.
- List the quantities and units given in the problem.
- Determine what value is being asked for (the answer) and the units it will need.

## 2. Plan your work.

Write the value of the given quantity times a question mark (which stands for a conversion factor) and then the equals sign, followed by another question mark (which stands for the answer) and the units of the answer. For example:

4.2 mol  $CO_2 \times ? = ?$  molecules  $CO_2$ 

# 3. Calculate.

- Determine the conversion factor(s) needed to change the units of the given quantity to the units of the answer. Write the conversion factor(s) in the order you need them to cancel units.
- Cancel units, and check that the units that remain are the same on both sides and are the units desired for the answer.
- Calculate and round off the answer to the correct number of significant figures.
- Report your answer with correct units.

## 4. Verify your result.

- Verify your answer by estimating. One way to do so is to round off the numbers in the setup and make a quick calculation.
- Make sure your answer is reasonable. For example, if the number of atoms is less than one, the answer cannot possibly be correct.



# WORKING PROBLEMS

If you have difficulty working practice problems, review the outline of procedures in **Skills Toolkit 2.** You may also refer back to the sample problems.

# SAMPLE PROBLEM A

# **Converting Amount in Moles to Number of Particles**

Find the number of molecules in 2.5 mol of sulfur dioxide.

# 1 Gather information.

- amount of  $SO_2 = 2.5 \text{ mol}$
- 1 mol of any substance =  $6.022 \times 10^{23}$  particles
- number of molecules of SO<sub>2</sub> = ? molecules

# 2 Plan your work.

The setup is: 2.5 mol  $SO_2 \times ? = ?$  molecules  $SO_2$ 

# **3** Calculate.

You are converting from the unit *mol* to the unit *molecules*. The conversion factor must have the units of *molecules/mol*. **Skills Toolkit 1** shows that this means you use  $6.022 \times 10^{23}$  molecules/1 mol.

$$2.5 \text{ mol} \cdot SO_2 \times \frac{6.022 \times 10^{23} \text{ molecules } SO_2}{1 \text{ mol} \cdot SO_2} = 1.5 \times 10^{24} \text{ molecules } SO_2$$

# **4** Verify your result.

The units cancel correctly. The answer is greater than Avogadro's number, as expected, and has two significant figures.

# PRACTICE

4

How many ions are there in 0.187 mol of Na<sup>+</sup> ions?



- **2** How many atoms are there in  $1.45 \times 10^{-17}$  mol of arsenic?
- **3** How many molecules are there in 4.224 mol of acetic acid,  $C_2H_4O_2$ ?
  - How many formula units are there in 5.9 mol of NaOH?

# **Number of Particles Can Be Converted to Amount in Moles**

Notice in **Skills Toolkit 1** that the reverse calculation is similar but that the conversion factor is inverted to get the correct units in the answer. Look at the following problem. How many moles are  $2.54 \times 10^{22}$  iron(III) ions, Fe<sup>3+</sup>?

$$2.54 \times 10^{22}$$
 ions Fe<sup>3+</sup> × ? = ? mol Fe<sup>3+</sup>

Multiply by the conversion factor that cancels the unit of *ions* and leaves the unit of *mol*. (That is, you use the conversion factor that has the units that you want to get on top and the units that you want to get rid of on the bottom.)

$$2.54 \times 10^{22}$$
 ions Fe<sup>3+</sup>  $\times \frac{1 \text{ mol Fe}^{3+}}{6.022 \times 10^{23} \text{ ions Fe}^{3+}} = 0.0422 \text{ mol Fe}^{3+}$ 

This answer makes sense, because you started with fewer than Avogadro's number of ions, so you have less than one mole of ions.

# **PRACTICE HINT**

Take your time, and be

rethink your preliminary

systematic. Focus on

units; if they are not

equation. In this way,

correct, you must

you can prevent mistakes.

# SAMPLE PROBLEM B

# **Converting Number of Particles to Amount in Moles**

A sample contains  $3.01 \times 10^{23}$  molecules of sulfur dioxide, SO<sub>2</sub>. Determine the amount in moles.

## 1 Gather information.

- number of molecules of SO<sub>2</sub> = 3.01 × 10<sup>23</sup> molecules
  1 mol of any substance = 6.022 × 10<sup>23</sup> particles
- amount of  $SO_2 = ? mol$

#### 2 Plan your work.

The setup is similar to the calculation in Sample Problem A.

 $3.01 \times 10^{23}$  molecules SO<sub>2</sub> × ? = ? mol SO<sub>2</sub>

# 3 Calculate.

The conversion factor is used to remove the unit of molecules and introduce the unit of mol.

 $3.01 \times 10^{23}$  molecules SO<sub>2</sub> ×  $\frac{1 \text{ mol SO}_2}{6.022 \times 10^{23} \text{ molecules SO}_2} = 0.500 \text{ mol SO}_2$ 

# **4** Verify your result.

There are fewer than  $6.022 \times 10^{23}$  (Avogadro's number) of SO<sub>2</sub> molecules, so it makes sense that the result is less than 1 mol. Three is the correct number of significant figures.

#### **PRACTICE HINT**

Always check your answer for the correct number of significant figures.

# PRACTICE

- 1 How many moles of xenon do  $5.66 \times 10^{23}$  atoms equal?
- **2** How many moles of silver nitrate do  $2.888 \times 10^{15}$  formula units equal?
- **3** A biologist estimates that there are  $2.7 \times 10^{17}$  termites on Earth. How many moles of termites is this?
- 4 How many moles do  $5.66 \times 10^{25}$  lithium ions, Li<sup>+</sup>, equal?
- 5 Determine the number of moles of each specified atom or ion in the given samples of the following compounds. (Hint: The formula tells you how many atoms or ions are in each molecule or formula unit.)
  - **a.** O atoms in  $3.161 \times 10^{21}$  molecules of CO<sub>2</sub>
  - **b.** C atoms in  $3.161 \times 10^{21}$  molecules of CO<sub>2</sub>
  - **c.** O atoms in  $2.222 \times 10^{24}$  molecules of NO
  - **d.** K<sup>+</sup> ions in  $5.324 \times 10^{16}$  formula units of KNO<sub>2</sub>
  - e.  $Cl^{-}$  ions in  $1.000 \times 10^{14}$  formula units of MgCl<sub>2</sub>
  - **f.** N atoms in  $2.000 \times 10^{14}$  formula units of Ca(NO<sub>3</sub>)<sub>2</sub>
  - **g.** O atoms in  $4.999 \times 10^{25}$  formula units of Mg<sub>3</sub>(PO<sub>4</sub>)<sub>2</sub>

# **Molar Mass Relates Moles to Grams**

In chemistry, you often need to know the mass of a given number of moles of a substance or the number of moles in a given mass. Fortunately, the mole is defined in a way that makes figuring out either of these easy.

# **Amount in Moles Can Be Converted to Mass**

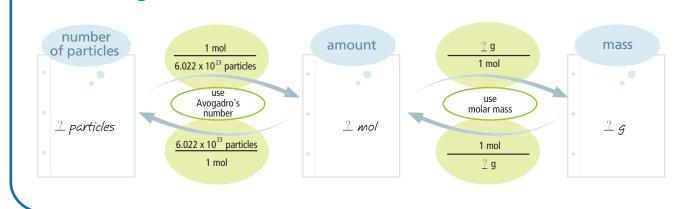
The mole is the SI unit for amount. The **molar mass**, or mass in grams of one mole of an element or compound, is numerically equal to the atomic mass of monatomic elements and the formula mass of compounds and diatomic elements. To find a monatomic element's molar mass, use the atomic mass, but instead of having units of *amu*, the molar mass will have units of *g/mol*. So, the molar mass of carbon is 12.01 g/mol, and the molar mass of iron is 55.85 g/mol. How to find the molar mass of compounds and diatomic elements is shown in the next section.

You use molar masses as conversion factors in the same way you use Avogadro's number. The right side of **Skills Toolkit 3** shows how the *amount* in moles relates to the *mass* in grams of a substance. Suppose you must find the mass of 3.50 mol of copper. You will use the molar mass of copper. By checking the periodic table, you find the atomic mass of copper, 63.546 amu, which you round to 63.55 amu. So, in calculations with copper, use 63.55 g/mol.

# The Mole Plays a Central Part in Chemical Conversions

You know how to convert from number of particles to amount in moles and how to convert from amount in moles to mass. Now you can use the same methods one after another to convert from *number of particles* to *mass*. **Skills Toolkit 3** shows the two-part process for this conversion. One step common to many problems in chemistry is converting to amount in moles. **Sample Problem C** shows how to convert from number of particles to the mass of a substance by first converting to amount in moles.

# **3** SKILLS <u>100 (()</u>



# **Converting Between Mass, Amount, and Number of Particles**

#### molar mass

the mass in grams of one mole of a substance

# SAMPLE PROBLEM C

# **Converting Number of Particles to Mass**

Find the mass in grams of  $2.44 \times 10^{24}$  atoms of carbon, whose molar mass is 12.01 g/mol.

## **1** Gather information.

- number of atoms  $C = 2.44 \times 10^{24}$  atoms
- molar mass of carbon = 12.01 g/mol
- amount of C = ? mol
- mass of the sample of carbon = ? g

## **2** Plan your work.

- **Skills Toolkit 3** shows that to convert from number of atoms to mass in grams, you must first convert to amount in moles.
- To find the amount in moles, select the conversion factor that will take you from number of atoms to amount in moles.

$$2.44 \times 10^{24}$$
 atoms  $\times$  ? = ? mol

• Multiply the number of atoms by the following conversion factor:

$$\frac{1 \text{ mol}}{6.022 \times 10^{23} \text{ atoms}}$$

• To find the mass in grams, select the conversion factor that will take you from amount in moles to mass in grams.

 $? \text{ mol} \times ? = ? g$ 

• Multiply the amount in moles by the following conversion factor:

# **3** Calculate.

Solve and cancel identical units in the numerator and denominator.

$$2.44 \times 10^{24}$$
 atoms  $\times \frac{1 \text{ mol}}{6.022 \times 10^{23} \text{ atoms}} \times \frac{12.01 \text{ g C}}{1 \text{ mol}} = 48.7 \text{ g C}$ 

# **4** Verify your result.

The answer has the units requested in the problem.

# PRACTICE

Given molar mass, find the mass in grams of each of the following substances:

- 1  $2.11 \times 10^{24}$  atoms of copper (molar mass of Cu = 63.55 g/mol)
- **2**  $3.01 \times 10^{23}$  formula units of NaCl (molar mass of NaCl = 58.44 g/mol)

**3**  $3.990 \times 10^{25}$  molecules of CH<sub>4</sub> (molar mass of CH<sub>4</sub> = 16.05 g/mol)

4.96 mol titanium (molar mass of Ti = 47.88 g/mol)

# PRACTICE HINT

Make sure to select the correct conversion factors so that units cancel to get the unit required in the answer.

# Mass Can Be Converted to Amount in Moles

Converting from mass to number of particles is the reverse of the operation in the previous problem. This conversion is also shown in **Skills Toolkit 3**, but this time you are going from right to left and using the bottom conversion factors.

**Sample Problem D** shows how to convert the mass of a substance to amount (mol) and then convert amount to the number of particles. Notice that the problem is the reverse of **Sample Problem C.** 

# SAMPLE PROBLEM D

# **Converting Mass to Number of Particles**

Find the number of molecules present in 47.5 g of glycerol,  $C_3H_8O_3$ . The molar mass of glycerol is 92.11 g/mol.

# 1 Gather information.

- mass of the sample of  $C_3H_8O_3 = 47.5$  g
- molar mass of  $C_3H_8O_3 = 92.11$  g/mol
- amount of  $C_3H_8O_3 = ? mol$
- number of molecules  $C_3H_8O_3 = ?$  molecules

#### **2** Plan your work.

- Skills Toolkit 3 shows that you must first find the amount in moles.
- To determine the amount in moles, select the conversion factor that will take you from mass in grams to amount in moles.

 $47.5 \text{ g} \times ? = ? \text{ mol}$ 

- Multiply mass by the conversion factor  $\frac{1 \text{ mol}}{92.11 \text{ g } \text{C}_3 \text{H}_8 \text{O}_3}$
- To determine the number of particles, select the conversion factor that will take you from amount in moles to number of particles.

 $? mol \times ? = ? molecules$ 

• Multiply amount by the conversion factor 
$$\frac{6.022 \times 10^{23} \text{ molecules}}{1 \text{ mol}}$$

**3** Calculate.

47.5 g C<sub>3</sub>H<sub>8</sub>O<sub>3</sub> × 
$$\frac{1 \text{ mot}}{92.11 \text{ g C}_3\text{H}_8\text{O}_3}$$
 ×  $\frac{6.022 \times 10^{23} \text{ molecules}}{1 \text{ mot}}$  =

 $3.11 \times 10^{23}$  molecules

## **4** Verify your result.

The answer has the units requested in the problem.

# PRACTICE

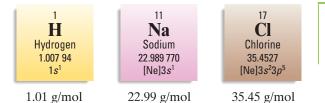
Find the number of atoms in 237 g Cu (molar mass of Cu = 63.55 g/mol).

2) Find the number of ions in 20.0 g  $Ca^{2+}$  (molar mass of  $Ca^{2+} = 40.08$  g/mol).

**3** Find the number of atoms in 155 mol of arsenic.

## PRACTICE HINT

Because no elements have a molar mass less than one, the number of grams in a sample of a substance will always be larger than the number of moles of the substance. Thus, when you convert from grams to moles, you will get a smaller number. And the opposite is true for the reverse calculation.



**Figure 3** Round molar masses from the periodic table to two significant figures to the right of the decimal point.

# **Remember to Round Consistently**

Calculators may report many figures. However, an answer must never be given to more figures than is appropriate. If the given amount has only two significant figures, then you must round the calculated number off to two significant figures. Also, keep in mind that many numbers are exact. In the definition of the mole, the chosen amount is *exactly* 12 grams of the carbon-12 isotope. Such numbers are not considered when rounding. **Figure 3** shows how atomic masses are rounded in this text.



# **O** Section Review

# **UNDERSTANDING KEY IDEAS**

- **1.** What is the definition of a mole?
- **2.** How many particles are there in one mole?
- **3.** Explain how Avogadro's number can give two conversion factors.
- **4.** Which will have the greater number of ions, 1 mol of nickel(II) or 1 mol of copper(I)?
- 5. Without making a calculation, is 1.11 mol Pt more or less than  $6.022 \times 10^{23}$  atoms?

# **PRACTICE PROBLEMS**

- 6. Find the number of molecules or ions.
  - **a.** 2.00 mol  $Fe^{3+}$  **c.** 0.25 mol K<sup>+</sup>
  - **b.** 4.5 mol BCl<sub>3</sub> **d.** 6.022 mol O<sub>2</sub>
- **7.** Find the number of sodium ions, Na<sup>+</sup>.
  - **a.**  $3.00 \text{ mol } Na_2CO_3$
  - **b.** 3.00 mol  $Na_4P_2O_7$
  - **c.**  $5.12 \text{ mol NaNO}_3$
- **8.** Find the number of moles.
  - **a.**  $3.01 \times 10^{23}$  molecules H<sub>2</sub>O
  - **b.**  $1.000 \times 10^{23}$  atoms C
  - **c.**  $5.610 \times 10^{22}$  ions Na<sup>+</sup>

- **9.** Find the mass in grams.
  - **a.**  $4.30 \times 10^{16}$  atoms He, 4.00 g/mol
  - **b.**  $5.710 \times 10^{23}$  molecules CH<sub>4</sub>, 16.05 g/mol
  - **c.**  $3.012 \times 10^{24}$  ions Ca<sup>2+</sup>, 40.08 g/mol
- **10.** Find the number of molecules or ions.
  - **a.** 1.000 g I<sup>-</sup>, 126.9 g/mol
  - **b.** 3.5 g Cu<sup>2+</sup>, 63.55 g/mol
  - **c.** 4.22 g SO<sub>2</sub>, 64.07 g/mol
- **11.** What is the mass of  $6.022 \times 10^{23}$  molecules of ibuprofen (molar mass of 206.31 g/mol)?
- **12.** Find the mass in grams.
  - **a.**  $4.01 \times 10^{23}$  atoms Ca, 40.08 g/mol
  - **b.** 4.5 mol boron-11, 11.01 g/mol
  - **c.**  $1.842 \times 10^{19}$  ions Na<sup>+</sup>, 22.99 g/mol
- **13.** Find the number of molecules.
  - **a.** 2.000 mol H<sub>2</sub>, 2.02 g/mol
  - **b.** 4.01 g HF, 20.01 g/mol
  - **c.** 4.5 mol  $C_6H_{12}O_6$ , 180.18 g/mol

# **CRITICAL THINKING**

- **14.** Why do we use carbon-12 rather than ordinary carbon as the basis for the mole?
- **15.** Use **Skills Toolkit 1** to explain how a number of atoms is converted into amount in moles.

# S E C T I O N



# Relative Atomic Mass and Chemical Formulas

**Key Term** 

average atomic mass

# **O**BJECTIVES

- **Use** a periodic table or isotopic composition data to determine the average atomic masses of elements.
- Infer information about a compound from its chemical formula.
- **Determine** the molar mass of a compound from its formula.

# Topic Link

Refer to the "Atoms and Moles" chapter for a discussion of atomic mass and isotopes.

#### average atomic mass

the weighted average of the masses of all naturally occurring isotopes of an element



#### Figure 4

You can determine the mass of a penny relative to the mass of a nickel; eight pennies have the same mass as five nickels.

# **Average Atomic Mass and the Periodic Table**

You have learned that you can use atomic masses on the periodic table to find the molar mass of elements. Many of these values on the periodic table are close to whole numbers. However, most atomic masses are written to at least three places past the decimal.

Why are the atomic masses of most elements on the periodic table not exact whole numbers? One reason is that the masses reported are *relative* atomic masses. To understand relative masses, think about the setup in **Figure 4.** Eight pennies have the same mass as five nickels do. Thus, you could say that a single penny has a relative mass of 0.625 "nickel masses." Just as you can find the mass of a penny compared with the mass of a nickel, scientists have determined the masses of the elements relative to each other. Remember that atomic mass is given in units of *anu*. This means that it reflects an atom's mass relative to the mass of a carbon-12 atom. So, now you may ask why carbon's atomic mass on the periodic table is not exactly 12.

## **Most Elements Are Mixtures of Isotopes**

You remember that *isotopes* are atoms that have different numbers of neutrons than other atoms of the same element do. So, isotopes have different atomic masses. The periodic table reports **average atomic mass**, a weighted average of the atomic mass of an element's isotopes. A *weighted average* takes into account the relative importance of each number in the average. Thus, if there is more of one isotope in a typical sample, it affects the average atomic mass more than an isotope that is less abundant does.

For example, carbon has two stable isotopes found in nature, carbon-12 and carbon-13. The average atomic mass of carbon takes into account the masses of both isotopes and their relative abundance. So, while the atomic mass of a carbon-12 atom is exactly 12 amu, any carbon sample will include enough carbon-13 atoms that the average mass of a carbon atom is 12.0107 amu.

Like carbon, most elements are a mixture of isotopes. In most cases, the fraction of each isotope is the same no matter where the sample comes from. Most average atomic masses can be determined to several decimal places. However, some elements have different percentages of isotopes depending on the source of the sample. This is true of *native* lead, or lead that occurs naturally on Earth. The average atomic mass of lead is given to only one decimal place because its composition varies so much from one sample to another.

If you know the abundance of each isotope, you can calculate the average atomic mass of an element. For example, the average atomic mass of native copper is a weighted average of the atomic masses of two isotopes, shown in **Figure 5.** The following sample problem shows how this calculation is made from data for the abundance of each of native copper's isotopes.

### SAMPLE PROBLEM E

### **Calculating Average Atomic Mass**

The mass of a Cu-63 atom is 62.94 amu, and that of a Cu-65 atom is 64.93 amu. Using the data in **Figure 5**, find the average atomic mass of Cu.

### **1** Gather information.

- atomic mass of a Cu-63 atom = 62.94 amu
- abundance of Cu-63 = 69.17%
- atomic mass of Cu-65 = 64.93 amu
- abundance of Cu-65 = 30.83%
- average atomic mass of Cu = ? g

### **2** Plan your work.

The average atomic mass of an element is the sum of the contributions of the masses of each isotope to the total mass. This type of average is called a *weighted average*. The contribution of each isotope is equal to its atomic mass multiplied by the fraction of that isotope. (To change a percentage into a fraction, divide it by 100.)

Isotope	Percentage	Decimal fraction	Contribution
Copper-63	69.17%	0.6917	$62.94 \times 0.6917$
Copper-65	30.83%	0.3083	64.93 × 0.3083

### **3** Calculate.

Average atomic mass is the sum of the individual contributions:

 $(62.94 \text{ amu} \times 0.6917) + (64.93 \text{ amu} \times 0.3083) = 63.55 \text{ amu}$ 

### Verify your results.

- The answer lies between 63 and 65, and the result is closer to 63 than it is to 65. This is expected because the isotope 63 makes a larger contribution to the average.
- Compare your answer with the value in the periodic table.

*Practice problems on next page* 



### Figure 5

Native copper is a mixture of two isotopes. Copper-63 contributes 69.17% of the atoms, and copper-65 the remaining 30.83%.



### **PRACTICE HINT**

In calculating average atomic masses, remember that the resulting value must be greater than the lightest isotope and less than the heaviest isotope.

### PRACTICE



Calculate the average atomic mass for gallium if 60.00% of its atoms have a mass of 68.926 amu and 40.00% have a mass of 70.925 amu.

Calculate the average atomic mass of oxygen. Its composition is 99.76% of atoms with a mass of 15.99 amu, 0.038% with a mass of 17.00 amu, and 0.20% with a mass 18.00 amu.

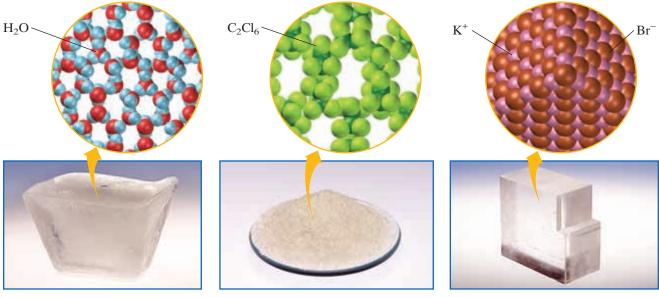
### **Chemical Formulas and Moles**

Until now, when you needed to perform molar conversions, you were given the molar mass of compounds in a sample. Where does this molar mass of compounds come from? You can determine the molar mass of compounds the same way that you find the molar mass of individual elements—by using the periodic table.

### **Formulas Express Composition**

The first step to finding a compound's molar mass is understanding what a chemical formula tells you. It tells you which elements, as well as how much of each, are present in a compound. The formula KBr shows that the compound is made up of potassium and bromide ions in a 1:1 ratio. The formula  $H_2O$  shows that water is made up of hydrogen and oxygen atoms in a 2:1 ratio. These ratios are shown in **Figure 6**.

You have learned that covalent compounds, such as water and hexachloroethane, consist of molecules as units. Formulas for covalent compounds show both the elements and the number of atoms of each element in a molecule. Hexachloroethane has the formula  $C_2Cl_6$ . Each molecule has 8 atoms covalently bonded to each other. Ionic compounds aren't found as molecules, so their formulas do not show numbers of atoms. Instead, the formula shows the simplest ratio of cations and anions.



Water, H<sub>2</sub>O

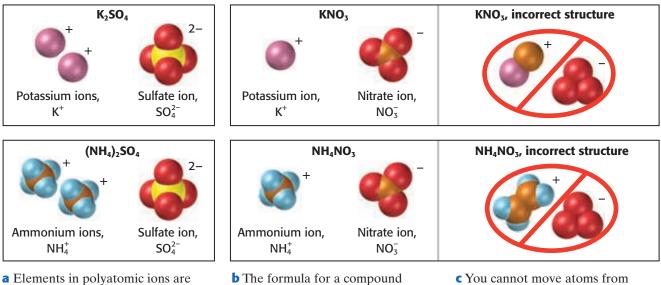
236 Chapter 7

Potassium bromide, KBr

Although any sample of a compound has many atoms and ions, the chemical formula gives a ratio of those atoms or ions.

#### Figure 7

The formula for a polyatomic ionic compound is the simplest ratio of cations to anions.



a Elements in polyatomic ions are bound together in a group and carry a characteristic charge. **b** The formula for a compound with polyatomic ions shows how the atoms in each ion are bonded together.

**c** You cannot move atoms from one polyatomic ion to the next.

### **Formulas Give Ratios of Polyatomic Ions**

The meaning of a formula does not change when polyatomic ions are involved. Potassium nitrate has the formula  $KNO_3$ . Just as the formula KBr indicates a 1:1 ratio of K<sup>+</sup> cations to Br<sup>-</sup> anions, the formula  $KNO_3$  indicates a ratio of one K<sup>+</sup> cation to one  $NO_3^-$  anion.

When a compound has polyatomic ions, such as those in **Figure 7**, look for the cations and anions. Formulas can tell you which elements make up polyatomic ions. For example, in the formula  $KNO_3$ ,  $NO_3$  is a nitrate ion,  $NO_3^-$ .  $KNO_3$  does not have a  $KN^+$  and an  $O_3^-$  ion. Similarly, the formula of ammonium nitrate is written  $NH_4NO_3$ , because  $NH_4$  in a formula stands for the ammonium ion,  $NH_4^+$ , and  $NO_3$  stands for a nitrate ion,  $NO_3^-$ . If it were written as  $H_4N_2O_3$ , the number of atoms would be correct. However, the formula would no longer clearly show which ions were in the substance and how many there were. The formula  $NH_4NO_3$  shows that ammonium nitrate is made up of ammonium and nitrate ions in a 1:1 ratio.

### Formulas Are Used to Calculate Molar Masses

A formula tells you what atoms (or ions) are present in an element or compound. So, from a formula you can find the mass of a mole of the substance, or its molar mass. The simplest formula for most elements is simply that element's symbol. For example, the symbol for silver is Ag. The molar mass of elements whose formulas are this simple equals the atomic mass of the element expressed in g/mol. So, the molar mass of silver is 107.87 g/mol. Diatomic elements have twice the number of atoms in each molecule, so their molecules have molar masses that are twice the molar mass of each atom. For example, the molar mass of Br<sub>2</sub> molecules is two times the molar mass of Br atoms (2 × 79.90 g/mol = 159.80 g/mol).



Let's say you want to determine the molar mass of a molecular compound. You must use the periodic table to find the molar mass of more than one element. The molar mass of a molecular compound is the sum of the masses of all the atoms in it expressed in g/mol. For example, one mole of H<sub>2</sub>O molecules will have two moles of H and one mole of O. Thus, the compound's molar mass is equal to two times the molar mass of a H atom plus the molar mass of an O atom, or 18.02 g (2 × 1.01 g + 16.00 g).

Scientists also use the simplest formula to represent one mole of an ionic compound. They often use the term *formula unit* when referring to ionic compounds, because they are not found as single molecules. A formula unit of an ionic compound represents the simplest ratio of cations to anions. A formula unit of KBr is made up of one K<sup>+</sup> ion and one Br<sup>-</sup> ion. One mole of an ionic compound has  $6.022 \times 10^{23}$  of these formula units. As with molecular compounds, the molar mass of an ionic compound is the sum of the masses of all the atoms in the formula expressed in g/mol. **Table 2** compares the formula units and molar masses of three ionic compounds. **Sample Problem F** shows how to calculate the molar mass of barium nitrate.

Table 2         Calculating Molar Mass for Ionic Compounds				
Formula	Formula unit	Calculation of molar mass		
ZnCl <sub>2</sub>	$2^+$ $Cl^-$ $Zn^{2+}$ $Cl^-$	$1 \text{ Zn} = 1 \times 65.39 \text{ g/mol} = 65.39 \text{ g/mol}$ $+ 2 \text{ Cl} = 2 \times 35.45 \text{ g/mol} = 70.90 \text{ g/mol}$ $\text{ZnCl}_2 = 136.29 \text{ g/mol}$		
ZnSO <sub>4</sub>	$Z_{n^{2+}}^{2+}$ $SO_{4}^{2-}$	$1 Zn = 1 \times 65.39 g/mol = 65.39 g/mol$ $1 S = 1 \times 32.07 g/mol = 32.07 g/mol$ $+ 4 O = 4 \times 16.00 g/mol = 64.00 g/mol$ $ZnSO_4 = 161.46 g/mol$		
(NH <sub>4</sub> ) <sub>2</sub> SO <sub>4</sub>	$ \begin{array}{c}                                     $	$2 N = 2 \times 14.01 \text{ g/mol} = 28.02 \text{ g/mol}$ $8 H = 8 \times 1.01 \text{ g/mol} = 8.08 \text{ g/mol}$ $1 S = 1 \times 32.07 \text{ g/mol} = 32.07 \text{ g/mol}$ $+ 4 O = 4 \times 16.00 \text{ g/mol} = 64.00 \text{ g/mol}$ $(NH_4)_2 SO_4 = 132.17 \text{ g/mol}$		

Table 2 Calculating Molar Mass for Ionic Compounds

### SAMPLE PROBLEM F

### **Calculating Molar Mass of Compounds**

Find the molar mass of barium nitrate.

### **1** Gather information.

- simplest formula of ionic barium nitrate:  $Ba(NO_3)_2$
- molar mass of  $Ba(NO_3)_2 = ? g/mol$

### **2** Plan your work.

• Find the number of moles of each element in 1 mol Ba(NO<sub>3</sub>)<sub>2</sub>. Each mole has:

1 mol Ba 2 mol N 6 mol O

• Use the periodic table to find the molar mass of each element in the formula.

molar mass of Ba = 137.33 g/mol molar mass of N = 14.01 g/mol molar mass of O = 16.00 g/mol

### **3** Calculate.

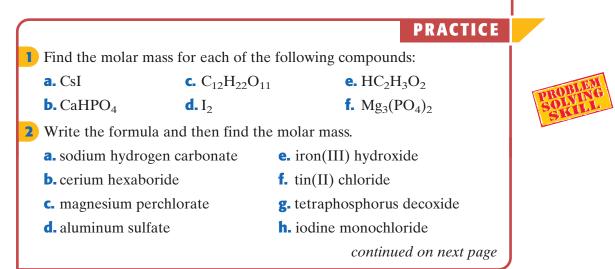
• Multiply the molar mass of each element by the number of moles of each element. Add these masses to get the total molar mass of Ba(NO<sub>3</sub>)<sub>2</sub>.

 $\begin{array}{l} \mbox{mass of 1 mol Ba} = 1 \times 137.33 \ \mbox{g/mol} = 137.33 \ \mbox{g/mol} \\ \mbox{mass of 2 mol N} = 2 \times 14.01 \ \mbox{g/mol} = 28.02 \ \mbox{g/mol} \\ \mbox{+ mass of 6 mol O} = 6 \times 16.00 \ \mbox{g/mol} = 96.00 \ \mbox{g/mol} \end{array}$ 

molar mass of  $Ba(NO_3)_2 = 261.35 \text{ g/mol}$ 

### **4** Verify your result.

• The answer has the correct units. The sum of the molar masses of elements can be approximated as 140 + 30 + 100 = 270, which is close to the calculated value.



### PRACTICE HINT

Use the same methods for molecular compounds, but use the molecular formula in place of a formula unit.

### PRACTICE



- **3** a. Find the molar mass of toluene,  $C_6H_5CH_3$ .
  - **b.** Find the number of moles in 7.51 g of toluene.
- **4**) **a.** Find the molar mass of cisplatin,  $PtCl_2(NH_3)_2$ , a cancer therapy chemical.
  - **b.** Find the mass of  $4.115 \times 10^{21}$  formula units of cisplatin.

## 2 Section Review

### **UNDERSTANDING KEY IDEAS**

- **1.** What is a weighted average?
- **2.** On the periodic table, the average atomic mass of carbon is 12.01 g. Why is it not exactly 12.00?
- **3.** What is the simplest formula for cesium carbonate?
- **4.** What ions are present in cesium carbonate?
- **5.** What is the ratio of N and H atoms in NH<sub>3</sub>?
- 6. What is the ratio of calcium and chloride ions in CaCl<sub>2</sub>?
- 7. Why is the simplest formula used to determine the molar mass for ionic compounds?

### **PRACTICE PROBLEMS**

- 8. Calculate the average atomic mass of chromium. Its composition is: 83.79% with a mass of 51.94 amu; 9.50% with a mass of 52.94 amu; 4.35% with a mass of 49.95 amu; 2.36% with a mass of 53.94 amu.
- 9. Element X has two isotopes. One has a mass of 10.0 amu and an abundance of 20.0%. The other has a mass of 11.0 amu and an abundance of 80.0%. Estimate the average atomic mass. What element is it?
- **10.** Find the molar mass.
  - a. CsCl **d.**  $(NH_4)_2HPO_4$ **b.** KClO<sub>3</sub>
- e.  $C_2H_5NO_2$ 
  - **c.**  $C_6H_{12}O_6$

- **11.** Determine the formula, the molar mass. and the number of moles in 2.11 g of each of the following compounds.
  - **a.** strontium sulfide
  - **b.** phosphorus trifluoride
  - **c.** zinc acetate
  - **d.** mercury(II) bromate
  - **e.** calcium nitrate
- **12.** Find the molar mass and the mass of 5.0000 mol of each of the following compounds.
  - **a.** calcium acetate,  $Ca(C_2H_3O_2)_2$
  - **b.** iron(II) phosphate,  $Fe_3(PO_4)_2$
  - **c.** saccharin,  $C_7H_5NO_3S$ , a sweetener
  - **d.** acetylsalicylic acid,  $C_9H_8O_4$ , or aspirin

### **CRITICAL THINKING**

- 13. In the periodic table, the atomic mass of fluorine is given to 9 significant figures, whereas oxygen is given to only 6. Why? (Hint: fluorine has only one isotope.)
- **14. Figure 6** shows many  $K^+$  and  $Br^-$  ions. Why is the formula not written as  $K_{20}Br_{20}$ ?
- 15. Why don't scientists use HO as the formula for hydrogen peroxide,  $H_2O_2$ ?
- 16. a. How many atoms of H are in a formula unit of  $(NH_4)_2SO_4$ ?
  - **b.** How many atoms of H are in 1 mol of  $(NH_4)_2SO_4?$

### S E C T I O N



### Formulas and Percentage Composition

### **Key Terms**

- percentage composition
- empirical formula
- molecular formula

### **O**BJECTIVES

- **Determine** a compound's empirical formula from its percentage composition.
- **Determine** the molecular formula or formula unit of a compound from its empirical formula and its formula mass.
- Calculate percentage composition of a compound from its molecular formula or formula unit.


### **Using Analytical Data**

Scientists synthesize new compounds for many uses. Once they make a new product, they must check its identity. One way is to carry out a chemical analysis that provides a **percentage composition.** For example, in 1962, two chemists made a new compound from xenon and fluorine. Before 1962, scientists thought that xenon did not form compounds. The scientists analyzed their surprising find. They found that it had a percentage composition of 63.3% Xe and 36.7% F, which is the same as that for the formula XeF<sub>4</sub>. Percentage composition not only helps verify a substance's identity but also can be used to compare the ratio of masses contributed by the elements in two substances, as in **Figure 8**.

#### percentage composition

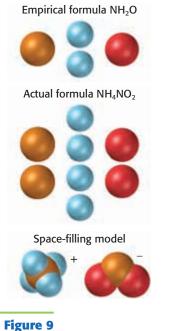
the percentage by mass of each element in a compound





#### empirical formula

a chemical formula that shows the composition of a compound in terms of the relative numbers and kinds of atoms in the simplest ratio



The empirical formula for ammonium nitrite is  $NH_2O$ . Its actual formula has 1 ammonium ion,  $NH_{4}^+$ , and 1 nitrite ion,  $NO_2^-$ .

### **Determining Empirical Formulas**

Data for percentage composition allow you to calculate the simplest ratio among the atoms found in a compound. The **empirical formula** shows this simplest ratio. For example, ammonium nitrite, shown in **Figure 9**, has the actual formula  $NH_4NO_2$  and is made up of ammonium ions,  $NH_4^+$ , and nitrite ions,  $NO_2^-$ , in a 1:1 ratio.

But if a chemist does an elemental analysis, she will find the empirical formula to be  $NH_2O$ , because it shows the *simplest ratio* of the elements. For some other compounds, the empirical formula and the actual formula are the same.

Let's say that you want to find an empirical formula from the percentage composition. First, convert the mass percentage of each element to grams. Second, convert from grams to moles using the molar mass of each element as a conversion factor. (Keep in mind that a formula for a compound can be read as a number of atoms or as a number of moles.) Third, as shown in **Sample Problem G**, compare these amounts in moles to find the simplest whole-number ratio among the elements in the compound.

To find this ratio, divide each amount by the smallest of all the amounts. This process will give a subscript of 1 for the atoms present in the smallest amount. Finally, you may need to multiply by a number to convert all subscripts to the smallest whole numbers. The final numbers you get are the subscripts in the empirical formula. For example, suppose the subscripts were 1.33, 2, and 1. Multiplication by 3 gives subscripts of 4, 6, and 3.

### SAMPLE PROBLEM G

### Determining an Empirical Formula from Percentage Composition

Chemical analysis of a liquid shows that it is 60.0% C, 13.4% H, and 26.6% O by mass. Calculate the empirical formula of this substance.

### **1** Gather information.

- percentage C = 60.0%
- percentage H = 13.4%
- percentage O = 26.6%
- empirical formula =  $C_2H_2O_2$

### 2 Plan your work.

• Assume that you have a 100.0 g sample of the liquid, and convert the percentages to grams.

for C:  $60.0\% \times 100.0$  g = 60.0 g C

for H: 13.4%  $\times$  100.0 g = 13.4 g H

for O:  $26.6\% \times 100.0$  g = 26.6 g O

• To convert the mass of each element into the amount in moles, you must multiply by the proper conversion factor, which is the reciprocal of the molar mass. Find molar mass by using the periodic table.

molar mass of C: 12.01 g/mol molar mass of H: 1.01 g/mol molar mass of O: 16.00 g/mol

### **3** Calculate.

• Calculate the amount in moles of C, H, and O. Round the answers to the correct number of significant figures.

$$60.0 \text{ g C} \times \frac{1 \text{ mol C}}{12.01 \text{ g C}} = 5.00 \text{ mol C}$$

$$13.4 \text{ g H} \times \frac{1 \text{ mol H}}{1.01 \text{ g H}} = 13.3 \text{ mol H}$$

$$26.6 \text{ g O} \times \frac{1 \text{ mol O}}{16.00 \text{ g O}} = 1.66 \text{ mol O}$$

- At this point the formula can be written as  $C_5H_{13.3}O_{1.66}$ , but you know that subscripts in chemical formulas are usually whole numbers.
- To begin the conversion to whole numbers, divide all subscripts by the smallest subscript, 1.66. This will make at least one of the subscripts a whole number, 1.

$$\frac{5.00 \text{ mol C}}{1.66} = 3.01 \text{ mol C}$$
$$\frac{13.3 \text{ mol H}}{1.66} = 8.01 \text{ mol H}$$
$$\frac{1.66 \text{ mol O}}{1.66} = 1.00 \text{ mol O}$$

• These numbers can be assumed to be the whole numbers 3, 8 and 1. The empirical formula is therefore  $C_3H_8O$ .

### 4 Verify your result.

Verify your answer by calculating the percentage composition of  $C_3H_8O$ . If the result agrees with the composition stated in the problem, then the formula is correct.

### PRACTICE

Determine the empirical formula for each substance.

- A dead alkaline battery is found to contain a compound of Mn and O. Its analysis gives 69.6% Mn and 30.4% O.
- **2** A compound is 38.77% Cl and 61.23% O.
- **3** Magnetic iron oxide is 72.4% iron and 27.6% oxygen.
- 4 A liquid compound is 18.0% C, 2.26% H, and 79.7% Cl.

### PRACTICE HINT

When you get fractions for the first calculation of subscripts, think about how you can turn these into whole numbers. For example: • the subscript 1.33 is roughly  $1\frac{1}{3}$ , so it will give the whole number 4 when multiplied by 3 • the subscript 0.249 is roughly  $\frac{1}{4}$ , so it will give the whole number 1 when multiplied by 4 • the subscript 0.74 is roughly  $\frac{3}{4}$ , so it will give the whole number 3 when multiplied by 4



#### molecular formula

a chemical formula that shows the number and kinds of atoms in a molecule, but not the arrangement of the atoms



**Figure 10** The formula for glucose, which is found in many sports drinks, is  $C_6H_{12}O_6$ .

### **Molecular Formulas Are Multiples of Empirical Formulas**

The formula for an ionic compound shows the simplest whole-number ratio of the large numbers of ions in a crystal of the compound. The formula  $Ca_3(PO_4)_2$  shows that the ratio of  $Ca^{2+}$  ions to  $PO_4^{3-}$  ions is 3:2.

Molecular compounds, on the other hand, are made of single molecules. Some molecular compounds have the same molecular and empirical formulas. Examples are water,  $H_2O$ , and nitric acid,  $HNO_3$ . But for many molecular compounds the **molecular formula** is a whole-number multiple of the empirical formula. Both kinds of formulas are just two different ways of representing the composition of the same molecule.

The molar mass of a compound is equal to the molar mass of the empirical formula times a whole number, n. There are several experimental techniques for finding the molar mass of a molecular compound even though the compound's chemical composition and formula are unknown. If you divide the experimental molar mass by the molar mass of the empirical formula, you can figure out the value of n needed to scale the empirical formula up to give the molecular formula.

Think about the three compounds in **Table 3**—formaldehyde, acetic acid, and glucose, which is shown in **Figure 10**. Each has the empirical formula  $CH_2O$ . However, acetic acid has a molecular formula that is twice the empirical formula. The molecular formula for glucose is six times the empirical formula. The relationship is shown in the following equation.

n(empirical formula) = molecular formula

In general, the molecular formula is a whole-number multiple of the empirical formula. For formaldehyde, n = 1, for acetic acid, n = 2, and for glucose, n = 6. In some cases, n may be a very large number.

Compound	Empirical formula	Molecular formula	Molar mass (g)	Space-filling model
Formaldehyde	CH <sub>2</sub> O	CH <sub>2</sub> O • same as empirical formula • <i>n</i> = 1	30.03	<b>(</b>
Acetic acid	CH <sub>2</sub> O	$C_2H_4O_2 (HC_2H_3O_2)$ • 2 × empirical formula • $n = 2$	60.06	
Glucose	CH <sub>2</sub> O	C <sub>6</sub> H <sub>12</sub> O <sub>6</sub> • 6 × empirical formula • <i>n</i> = 6	180.18	

#### Table 3 Comparing Empirical and Molecular Formulas

### SAMPLE PROBLEM H

### Determining a Molecular Formula from an Empirical Formula

The empirical formula for a compound is  $P_2O_5$ . Its experimental molar mass is 284 g/mol. Determine the molecular formula of the compound.

### **1** Gather information.

- empirical formula =  $P_2O_5$
- molar mass of compound = 284 g/mol
- molecular formula = ?

### **2** Plan your work.

• Find the molar mass of the empirical formula using the molar masses of the elements from the periodic table.

molar mass of P = 30.97 g/mol molar mass of O = 16.00 g/mol

### **3** Calculate.

• Find the molar mass of the empirical formula,  $P_2O_5$ .

 $\frac{2 \times \text{molar mass of P} = 61.94 \text{ g/mol}}{\text{molar mass of O} = 80.00 \text{ g/mol}}$ 

• Solve for *n*, the factor multiplying the empirical formula to get the molecular formula.

 $n = \frac{\text{experimental molar mass of compound}}{\text{molar mass of empirical formula}}$ 

• Substitute the molar masses into this equation, and solve for *n*.

$$n = \frac{284 \text{ g/mol}}{141.94 \text{ g/mol}} = 2.00 = 2$$

• Multiply the empirical formula by this factor to get the answer.

n(empirical formula) = 2(P<sub>2</sub>O<sub>5</sub>) = P<sub>4</sub>O<sub>10</sub>

### **4** Verify your result.

• The molar mass of  $P_4O_{10}$  is 283.88 g/mol. It is equal to the experimental molar mass.

### PRACTICE

- A compound has an experimental molar mass of 78 g/mol. Its empirical formula is CH. What is its molecular formula?
- 2 A compound has the empirical formula CH<sub>2</sub>O. Its experimental molar mass is 90.0 g/mol. What is its molecular formula?
- 3 A brown gas has the empirical formula NO<sub>2</sub>. Its experimental molar mass is 46 g/mol. What is its molecular formula?

### PRACTICE HINT

In some cases, you can figure out the factor nby just looking at the numbers. For example, let's say you noticed that the experimental molar mass was almost exactly twice as much as the molar mass of the empirical formula (as in this problem). That means n must be 2.



### **Chemical Formulas Can Give Percentage Composition**

If you know the chemical formula of any compound, then you can calculate the percentage composition. From the subscripts, you can determine the mass contributed by each element and add these to get the molar mass. Then, divide the mass of each element by the molar mass. Multiply by 100 to find the percentage composition of that element.

Think about the two compounds shown in **Figure 11.** Carbon dioxide,  $CO_2$ , is a harmless gas that you exhale, while carbon monoxide, CO, is a poisonous gas present in car exhaust. The percentage composition of carbon dioxide,  $CO_2$ , is calculated as follows.

$$1 \text{ mol} \times 12.01 \text{ g C/mol} = 12.01 \text{ g C} \\ + 2 \text{ mol} \times 16.00 \text{ g O/mol} = 32.00 \text{ g O} \\ \hline \text{mass of 1 mol CO}_2 = 44.01 \text{ g}$$

% C in CO<sub>2</sub> = 
$$\frac{12.01 \text{ g C}}{44.01 \text{ g CO}_2} \times 100 = 27.29\%$$

% O in CO<sub>2</sub> = 
$$\frac{32.00 \text{ g O}}{44.01 \text{ g CO}_2} \times 100 = 72.71 \%$$

The percentage composition of carbon monoxide, CO, is calculated as follows.

$$\frac{1 \text{ mol} \times 12.01 \text{ g C/mol} = 12.01 \text{ g C}}{+ 1 \text{ mol} \times 16.00 \text{ g O/mol} = 16.00 \text{ g O}}$$
mass of 1 mol CO = 28.01 g

% C in CO = 
$$\frac{12.01 \text{ g C}}{28.01 \text{ g CO}} \times 100 = 42.88\%$$

% O in CO = 
$$\frac{16.00 \text{ g O}}{28.01 \text{ g CO}} \times 100 = 57.71 \%$$

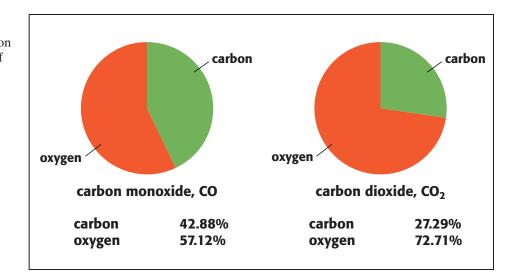


Figure 11 Carbon monoxide and carbon dioxide are both made up of the same elements, but they have different percentage

compositions.

### SAMPLE PROBLEM I

### Using a Chemical Formula to Determine Percentage Composition

Calculate the percentage composition of copper(I) sulfide, a copper ore called chalcocite.

### 1 Gather information.

- name and formula of the compound: copper(I) sulfide,  $Cu_2S$
- percentage composition: %Cu = ?, %S = ?

### **2** Plan your work.

To determine the molar mass of copper(I) sulfide, find the molar mass of the elements copper and sulfur using the periodic table.

molar mass of Cu = 63.55 g/mol molar mass of S = 32.07 g/mol

### **3** Calculate.

• Find the masses of 2 mol Cu and 1 mol S. Use these masses to find the molar mass of Cu<sub>2</sub>S.

2 mol × 63.55 g Cu/mol = 127.10 g Cu + 1 mol × 32.07 g S/mol = 32.07 g S

molar mass of  $Cu_2S = 159.17$  g/mol

• Calculate the fraction that each element contributes to the total mass. Do this by dividing the total mass contributed by that element by the total mass of the compound. Convert the fraction to a percentage by multiplying by 100.

mass % Cu =  $\frac{\text{mass of } 2 \text{ mol Cu}}{\text{molar mass of } Cu_2 S} \times 100$ 

mass % S = 
$$\frac{\text{mass of 1 mors}}{\text{molar mass of Cu}_2\text{S}} \times 100$$

• Substitute the masses into the equations above. Round the answers you get on the calculator to the correct number of significant figures.

mass % Cu = 
$$\frac{127.10 \text{ g Cu}}{159.17 \text{ g Cu}_2\text{S}} \times 100 = 79.852\%$$
 Cu

mass % S = 
$$\frac{32.07 \text{ g S}}{159.17 \text{ g Cu}_2\text{S}} \times 100 = 20.15\% \text{ S}$$

### **4** Verify your result.

• Add the percentages. The sum should be near 100%.

$$79.852\% + 20.15\% = 100.00\%$$

Practice problems on next page

### PRACTICE HINT

Sometimes, rounding gives a sum that differs slightly from 100%. This is expected. (However, if you find a sum that differs significantly, such as 112%, you have made an error.)

### PRACTICE



**1** Calculate the percentage composition of  $Fe_3C$ , a compound in cast iron.

2 Calculate the percentage of both elements in sulfur dioxide.

**3** Calculate the percentage composition of ammonium nitrate, NH<sub>4</sub>NO<sub>3</sub>.

Calculate the percentage composition of each of the following:

- **a.**  $SrBr_2$  **c.**  $Mg(CN)_2$
- **b.**  $CaSO_4$  **d.**  $Pb(CH_3COO)_2$
- **5 a.** Calculate the percentage of each element in acetic acid,  $HC_2H_3O_2$ , and glucose,  $C_6H_{12}O_6$ .
  - **b.** These two substances have the same empirical formula. What would you expect the percentage composition of the empirical formula to be?



### **UNDERSTANDING KEY IDEAS**

- **1. a.** Suppose you know that a compound is 11.2% H and 88.8% O. What information do you need to determine the empirical formula?
  - **b.** What additional information do you need to determine the molecular formula?
- **2.** Isooctane has the molecular formula C<sub>8</sub>H<sub>18</sub>. What is its empirical formula?
- **3.** What information do you need to calculate the percentage composition of CF<sub>4</sub>?

### **PRACTICE PROBLEMS**

- **4.** Determine the empirical formula.
  - **a.** The analysis of a compound shows that it is 9.2% B and 90.8% Cl.
  - **b.** An analysis shows that a compound is 50.1% S and 49.9% O.
  - **c.** The analysis of a compound shows that it is 27.0% Na, 16.5% N, and 56.5% O.
- **5.** The experimental molar mass of the compound in item 4b is 64 g/mol. What is the compound's molecular formula?

- **6.** Determine the formula, and then calculate the percentage composition.
  - a. calcium sulfate
  - **b.** silicon dioxide
  - **c.** silver nitrate
  - **d.** nitrogen monoxide
- **7.** Calculate the percentage composition.
  - **a.** silver acetate,  $AgC_2H_3O_2$
  - **b.** lead(II) chlorate,  $Pb(ClO_3)_2$
  - **c.** iron(III) sulfate,  $Fe_2(SO_4)_3$
  - **d.** copper(II) sulfate, CuSO<sub>4</sub>

### **CRITICAL THINKING**

- **8.** When you determine the empirical formula of a compound from analytical data, you seldom get exact whole numbers for the subscripts. Explain why.
- **9.** An amino acid has the molecular formula C<sub>2</sub>H<sub>5</sub>NO<sub>2</sub>. What is the empirical formula?
- **10.** A compound has the empirical formula  $CH_2O$ . Its experimental molar mass is 45 g/mol. Is it possible to calculate the molecular formula with the information given?

Where Is Pb? Earth's crust: < 0.01% by mass



### **Get the Lead Out**

Humans have known for many centuries that lead is toxic, but it is still used in many common materials. High levels of lead were used in white paints until the 1940s. Since then, the lead compounds in paints have gradually been replaced with less toxic titanium dioxide. However, many older buildings still have significant amounts of lead paint, and many also have lead solder in their water pipes.

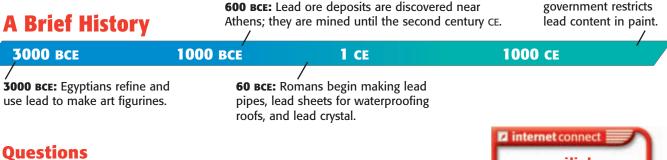
Lead poisoning is caused by the absorption of lead through the digestive tract, lungs, or skin. Children living in older homes are especially susceptible to lead poisoning. Children eat paint chips that contain lead because the paint has a sweet taste.

The hazards of lead poisoning can be greatly reduced by introducing programs that increase public awareness, removing lead-based paint from old buildings, and screening children for lead exposure.

### **Industrial Uses**


- The largest industrial use of lead is in the manufacture of storage batteries.
- Solder used for joining metals is often an alloy of lead and tin.
- Other lead alloys are used to make bearings for gasoline and diesel engines, type metal for printing, corrosion-resistant cable coverings, and ammunition.
- Lead sheets and lead bricks are used to shield workers and sensitive objects from X rays.

**Real-World Connection** Lead inside the human body interferes with the production of red blood cells and can cause damage to the kidneys, liver, brain, and other organs.



### **1.** How do you perform tests for lead in paint, soil, and water? Present a report that explains how the tests work.

2. Research the laws regarding the recycling of storage batteries that contain lead.



207.2 <sup>4</sup>5d<sup>10</sup>6s<sup>2</sup>6p<sup>2</sup>

LEAD

Posters such as this one are part of public-awareness programs to reduce the hazards of lead poisoning.

1977: The U.S.

www.scilinks.org Topic : Lead SciLinks code: HW4074

The Mole and Chemical Composition 249

INKS T

# CHAPTER HIGHLIGHTS

### **KEY IDEAS**

### **SECTION ONE** Avogadro's Number and Molar Conversions

- Avogadro's number,  $6.022 \times 10^{23}$  units/mol, is the number of units (atoms, ions, molecules, formula units, etc.) in 1 mol of any substance.
- Avogadro's number is used to convert from number of moles to number of particles or vice versa.
- Conversions between moles and mass require the use of molar mass.
- The molar mass of a monatomic element is the number of grams numerically equal to the atomic mass on the periodic table.

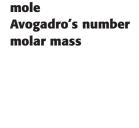
### SECTION TWO Relative Atomic Mass and Chemical Formulas

- The average atomic mass of an element is the average mass of the element's isotopes, weighted by the percentage of their natural abundance.
- Chemical formulas reveal composition. The subscripts in the formula give the number of atoms of a given element in a molecule or formula unit of a compound or diatomic element.
- Formulas are used to calculate molar masses of compounds.

#### **SECTION THREE** Formulas and Percentage Composition

- Percentage composition gives the relative contribution of each element to the total mass of one molecule or formula unit.
- An empirical formula shows the elements and the smallest whole-number ratio of atoms or ions that are present in a compound. It can be found by using the percentage composition.
- The molecular formula is determined from the empirical formula and the experimentally determined molar mass.
- Chemical formulas can be used to calculate percentage composition.

### KEY TERMS



#### average atomic mass

percentage composition empirical formula molecular formula

#### **KEY SKILLS**

**Working Practice Problems** Skills Toolkit 2 p. 227

#### **Converting Between Amount in Moles and Number of Particles** Skills Toolkit 1 p. 226 Sample Problem A p. 228 Sample Problem B p. 229

**Converting Between Mass, Amount, and Number of Particles** Skills Toolkit 3 p. 230 Sample Problem C p. 231 Sample Problem D p. 232

**Calculating Average Atomic Mass** Sample Problem E p. 235

**Calculating Molar Mass of Compounds** Sample Problem F p. 239 **Determining an Empirical Formula from Percentage Composition** Sample Problem G p. 242

**Determining a Molecular Formula from an Empirical Formula** Sample Problem H p. 245

Using a Chemical Formula to Determine Percentage Composition Sample Problem I p. 247

## CHAPTER REVIEW

### **USING KEY TERMS**

- **1.** Distinguish between Avogadro's number and the mole.
- **2.** What term is used to describe the mass in grams of 1 mol of a substance?
- **3.** Why is the ratio between the empirical formula and the molecular formula a whole number?
- **4.** What do you need to calculate the percentage composition of a substance?
- **5.** Explain the difference between atomic mass and average atomic mass.

### **UNDERSTANDING KEY IDEAS**

#### **Avogadro's Number and Molar Conversions**

- **6.** What particular isotope is the basis for defining the atomic mass unit and the mole?
- How would you determine the number of molecules in 3 mol of oxygen, O<sub>2</sub>?
- **8.** What conversion factor do you use in converting number of moles into number of formula units?
- **9.** How is molar mass of an element used to convert from number of moles to mass in grams?
- **10.** What result do you get when you multiply the number of moles of a sample by the following conversion factor?

### g of element 1 mol element

**11.** You convert 10 mol of a substance to grams. Is the number in the answer larger or smaller than 10 g?

### **Relative Atomic Mass and Chemical Formulas**

- **12.** Which has the greater number of molecules:  $10 \text{ g of } N_2 \text{ or } 10 \text{ g of } O_2?$
- **13.** How is average atomic mass determined from isotopic masses?
- **14.** For an element, what is the relationship between atomic mass and molar mass?
- **15.** How do you determine the molar mass of a compound?

### **Formulas and Percentage Composition**

- **16.** What information does percentage composition reveal about a compound?
- 17. Summarize briefly the process of using empirical formula and the value for experimental molar mass to determine the molecular formula.
- **18.** When you calculate the percentage composition of a compound from both the empirical formula and the molecular formula, why are the two results identical?

### **PRACTICE PROBLEMS**



### Sample Problem A Converting Amount in Moles to Number of Particles

- **19.** How many sodium ions in 2.00 mol of NaCl?
- **20.** How many molecules in 2.00 mol of sucrose,  $C_{12}H_{22}O_{11}$ ?

- **21.** How many atoms are in the  $1.25 \times 10^{-2}$  mol of mercury within the bulb of a thermometer?
- **22. a.** How many formula units are there in a 3.12 mol sample of MgCl<sub>2</sub>?
  - **b.** How many Cl<sup>-</sup> ions are there in the sample?

### **Sample Problem B** Converting Number of Particles to Amount in Moles

- **23.** How many moles of magnesium oxide are there in  $2.50 \times 10^{25}$  formula units of MgO?
- **24.** A sample has  $7.51 \times 10^{24}$  molecules of benzene, C<sub>6</sub>H<sub>6</sub>. How many moles is this?
- **25.** How many moles are in a sample having  $9.3541 \times 10^{13}$  particles?
- **26.** How many moles of sodium ions are there in a sample of salt water that contains  $4.11 \times 10^{22}$  Na<sup>+</sup> ions?
- **27.** How many moles are equal to  $3.6 \times 10^{23}$  molecules of oxygen gas, O<sub>2</sub>?

### **Sample Problem C** Converting Number of Particles to Mass

- **28.** How many grams are present in  $4.336 \times 10^{24}$  formula units of table salt, NaCl, whose molar mass is 58.44 g/mol?
- **29.** A scientist collects a sample that has  $2.00 \times 10^{14}$  molecules of carbon dioxide gas. How many grams is this, given that the molar mass of CO<sub>2</sub> is 44.01 g/mol?
- **30.** What is the mass in grams of a sample of  $Fe_2(SO_4)_3$  that contains  $3.59 \times 10^{23}$  sulfate ions,  $SO_4^{2-}$ ? The molar mass of  $Fe_2(SO_4)_3$  is 399.91 g/mol.
- **31.** Calculate the mass in grams of 2.55 mol of oxygen gas,  $O_2$  (molar mass of  $O_2 = 32.00$  g/mol).
- 32. How many grams are in 2.7 mol of table salt, NaCl (molar mass of NaCl = 58.44 g/mol)?

- **33.** Calculate the mass of each of the following samples:
  - **a.** 0.500 mol  $I_2$  (molar mass of  $I_2 = 253.80$  g/mol)
  - **b.** 2.82 mol PbS (molar mass of PbS = 239.3 g/mol)
  - **c.** 4.00 mol of  $C_4H_{10}$  (molar mass of  $C_4H_{10}$  = 58.14 g/mol)
- **34.** How many grams are in each of the following samples?
  - **a.** 1.000 mol NaCl (molar mass of NaCl = 58.44 g/mol)
  - **b.** 2.000 mol  $H_2O$  (molar mass of  $H_2O = 18.02 \text{ g/mol}$ )
  - **c.** 3.5 mol Ca(OH)<sub>2</sub> (molar mass of Ca(OH)<sub>2</sub> = 74.10 g/mol)

### Sample Problem D Converting Mass to Number of Particles

- **35.** How many atoms of gold are there in a pure gold ring with a mass of 10.6 g?
- **36.** How many formula units are there in 302.48 g of zinc chloride, ZnCl<sub>2</sub>? The molar mass of zinc chloride is 136.29 g/mol.
- **37.** Naphthalene,  $C_{10}H_8$ , an ingredient in mothballs, has a molar mass of 128.18 g/mol. How many molecules of naphthalene are in a mothball that has 2.000 g of naphthalene.
- **38.** How many moles of compound are in each of the following samples:
  - **a.** 6.60 g (NH<sub>4</sub>)<sub>2</sub>SO<sub>4</sub> (molar mass of (NH<sub>4</sub>)<sub>2</sub>SO<sub>4</sub> = 132.17 g/mol)
  - **b.** 4.5 kg of Ca(OH)<sub>2</sub> (molar mass of Ca(OH)<sub>2</sub> = 74.10 g/mol)
- **39.** Ibuprofen,  $C_{13}H_{18}O_2$ , an active ingredient in pain relievers has a molar mass of 206.31 g/mol. How many moles of ibuprofen are in a bottle that contains 33 g of ibuprofen?
- 40. How many moles of NaNO<sub>2</sub> are there in a beaker that contains 0.500 kg of NaNO<sub>2</sub> (molar mass of NaNO<sub>2</sub> = 69.00 g/mol)?

**41.** How many moles of propane are in a pressure container that has 2.55 kg of propane,  $C_3H_8$  (molar mass of  $C_3H_8 = 44.11$  g/mol)?

### Sample Problem E Calculating Average Atomic Mass

- **42.** Naturally occurring silver is composed of two isotopes: Ag-107 is 51.35% with a mass of 106.905092 amu, and the rest is Ag-109 with a mass of 108.9044757 amu. Calculate the average atomic mass of silver.
- **43.** The element bromine is distributed between two isotopes. The first, amounting to 50.69%, has a mass of 78.918 amu. The second, amounting to 49.31%, has a mass of 80.916 amu. Calculate the average atomic mass of bromine.
- **44.** Calculate the average atomic mass of iron. Its composition is 5.90% with a mass of 53.94 amu, 91.72% with a mass of 55.93 amu, 2.10% with a mass of 56.94 amu, and 0.280% with a mass of 57.93 amu.

### Sample Problem F Calculating Molar Mass of Compounds

- **45.** Find the molar mass of the following compounds:
  - **a.** lithium chloride
  - **b.** copper(I) cyanide
  - c. potassium dichromate
  - d. magnesium nitrate
  - e. tetrasulfur tetranitride
- **46.** What is the molar mass of the phosphate ion,  $PO_4^{3-}$ ?
- **47.** Find the molar mass of isopropyl alcohol,  $C_3H_7OH$ , used as rubbing alcohol.
- **48.** What is the molar mass of the amino acid glycine, C<sub>2</sub>H<sub>5</sub>NO<sub>2</sub>?

### **Sample Problem G** Determining an Empirical Formula from Percentage Composition

**49.** A compound of silver has the following analytical composition: 63.50% Ag, 8.25% N, and 28.25% O. Calculate the empirical formula.

**50.** An oxide of phosphorus is 56.34% phosphorus, and the rest is oxygen. Calculate the empirical formula for this compound.

### Sample Problem H Determining a Molecular Formula from an Empirical Formula

- **51.** The empirical formula of the anticancer drug altretamine is  $C_3H_6N_2$ . The experimental molar mass is 210 g/mol. What is its molecular formula?
- **52.** Benzene has the empirical formula CH and an experimental molar mass of 78 g/mol. What is its molecular formula?
- 53. Determine the molecular formula for a compound with the empirical formula CoC<sub>4</sub>O<sub>4</sub> and a molar mass of 341.94 g/mol.
- 54. Oleic acid has the empirical formula C<sub>9</sub>H<sub>17</sub>O. If the experimental molar mass is 282 g/mol, what is the molecular formula of oleic acid?

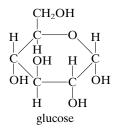
### **Sample Problem I** Using a Chemical Formula to Determine Percentage Composition

- **55.** Determine the percentage composition of the following compounds:
  - **a.** ammonium nitrate, NH<sub>4</sub>NO<sub>3</sub>, a common fertilizer
  - **b.** tin(IV) oxide, SnO<sub>2</sub>, an ingredient in fingernail polish
- **56.** What percentage of ammonium carbonate,  $(NH_4)_2CO_3$ , an ingredient in smelling salts, is the ammonium ion,  $NH_4^+$ ?
- **57.** Some antacids use compounds of calcium, a mineral that is often lacking in the diet. What is the percentage composition of calcium carbonate, a common antacid ingredient?

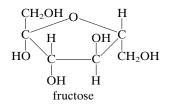
### **MIXED REVIEW**

- **58.** Calculate the number of moles in each of the following samples:
  - **a.** 8.2 g of sodium phosphate
  - **b.** 6.66 g of calcium nitrate
  - **c.** 8.22 g of sulfur dioxide

- 59. There are exactly 1000 mg in 1 g. A cup of hot chocolate has 35.0 mg of sodium ions, Na<sup>+</sup>. One cup of milk has 290 mg of calcium ions, Ca<sup>2+</sup>.
  - **a.** How many moles of sodium ions are in the cup of hot chocolate?
  - **b.** How many moles of calcium ions are in the milk?
- **60.** Cyclopentane has the molecular formula  $C_5H_{10}$ . How many moles of hydrogen atoms are there in 4 moles of cyclopentane?
- **61.** A 1.344 g sample of a compound contains 0.365 g Na, 0.221 g N, and 0.758 g O. What is its percentage composition? Calculate its empirical formula.
- **62.** The naturally occurring silicon in sand has three isotopes; 92.23% is made up of atoms with a mass of 27.9769 amu, 4.67% is made up of atoms with a mass of 28.9765 amu, and 3.10% is made up of atoms with a mass of 29.9738 amu. Calculate the average atomic mass of silicon.
- **63.** How many atoms of Fe are in the formula Fe<sub>3</sub>C? How many moles of Fe are in one mole of Fe<sub>3</sub>C?
- **64.** Shown below are the structures for two sugars, glucose and fructose.
  - **a.** What is the molar mass of glucose?



**b.** What is the molar mass of fructose?



- **65.** Chlorine gas is a diatomic molecule, Cl<sub>2</sub>. There are 6.00 mol of chlorine atoms in a sample of chlorine gas. How many moles of chlorine gas molecules is this?
- **66.** Which yields a higher percentage of pure aluminum per gram, aluminum phosphate or aluminum chloride?

### **CRITICAL THINKING**

- 67. Your calculation of the percentage composition of a compound gives 66.9% C and 29.6% H. Is the calculation correct? Explain.
- 68. Imagine you are a farmer, using NH<sub>3</sub> and NH<sub>4</sub>NO<sub>3</sub> as sources of nitrogen. NH<sub>3</sub> costs \$0.50 per kg, and NH<sub>4</sub>NO<sub>3</sub> costs \$0.25 per kg. Use percentage composition to decide which is the best buy for your money.

### ALTERNATIVE ASSESSMENT

- **69.** Research methods scientists initially used to find Avogadro's number. Then compare these methods with modern methods.
- **70.** The most accurate method for determining the mass of an element involves a *mass spectrometer*. This instrument is also used to determine the isotopic composition of a natural element. Find out more about how a mass spectrometer works. Draw a model of how it works. Present the model to the class.

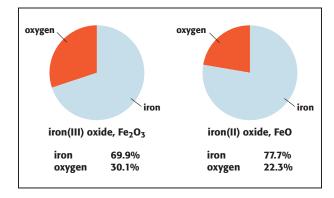
### **CONCEPT MAPPING**



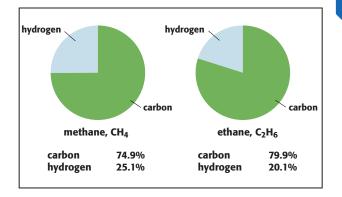
**71.** Use the following terms to create a concept map: *atoms, average atomic mass, molecules, mole, percentage composition,* and *molar masses.* 



*Study the graphs below, and answer the questions that follow. For help in interpreting graphs, see Appendix B, "Study Skills for Chemistry."* 



- **72.** What do the slices of the pie represent?
- **73.** What do the pie charts show about different compounds that are made up of the same elements?
- **74.** Which has a higher percentage of oxygen, iron(II) oxide or iron(III) oxide?
- **75.** Carlita has 30.0 g of oxygen and 70.0 g of iron. Can she make more FeO or  $Fe_2O_3$  using only the reactants that she has?



- **76. a.** Determine the percentage composition of propane,  $C_3H_8$ .
  - **b.** Make a pie chart for propane using a protractor to draw the correct sizes of the pie slices. (Hint: A circle has 360°. To draw the correct angle for each slice, multiply each percentage by 360°.)
  - **c.** Compare the charts for methane, ethane, and propane. How do the slices for carbon and hydrogen differ for each chart?

## TECHNOLOGY AND LEARNING

### 77. Graphing Calculator

#### Calculating the Molar Mass of a Compound

The graphing calculator can run a program that calculates the molar mass of a compound given the chemical formula for the compound. This program will prompt for the number of elements in the formula, the number of atoms of each element in the formula, and the atomic mass of each element in the formula. It then can be used to find the molar masses of various compounds. **Go to Appendix C.** If you are using a TI-83 Plus, you can download the program **MOLMASS** and data sets and run the application as directed. If you are using another calculator, your teacher will provide you with the keystrokes and data sets to use. After you have graphed the data, answer the questions below.

- **a.** What is the molar mass of BaTiO<sub>3</sub>?
- **b.** What is the molar mass of PbCl<sub>2</sub>?
- **c.** What is the molar mass of  $NH_4NO_3$ ?

## **STANDARDIZED TEST PREP**



### UNDERSTANDING CONCEPTS

Directions (1-3): For each question, write on a separate sheet of paper the letter of the correct answer.

- Element A has two isotopes. One has an atomic mass of 120 and constitutes 60%; the other has an atomic mass of 122 and constitutes 40%. Which range below includes the average atomic mass of Element A?
  - **A.** less than 120
  - **B.** between 120 and 121
  - **C.** between 121 and 122
  - **D.** greater than 122
  - Which of the following can be determined from the empirical formula of a compound alone?
    - **F.** the true formula of the compound
    - **G.** the molecular mass of the compound
    - **H.** the percentage of composition of the compound
    - **I.** the arrangement of atoms within a molecule of the compound
- **3** How many ions are in 0.5 moles of NaCl? **A.**  $1.204 \times 10^{23}$ **C.**  $6.022 \times 10^{23}$ **B.**  $3.011 \times 10^{23}$ **D.**  $9.033 \times 10^{23}$

### Directions (4-6): For each question, write a short response.

How many moles of calcium (mass = 40.1) are in a serving of milk containing 290 mg of calcium?



5 How is Avogadro's number related to moles?

6 Antimony has two isotopes. One, amounting to 57.3% of the atoms, has a mass of 120.9. The other, 42.7% of the atoms, has a mass of 122.9. What is the average atomic mass of antimony?

### **READING SKILLS**

Directions (7–9): Read the passage below. Then answer the questions.

In 1800 two English chemists, Nicholson and Carlisle, discovered that when an electric current is passed through water, hydrogen and oxygen were produced in a 2:1 volume ratio and a 1:8 mass ratio. This evidence helped to support John Dalton's theory that matter consisted of atoms, demonstrating that water consists of the two elements in a constant proportion. If the same number of moles of each gas occupy the same volume, then each molecule of water must consist of twice as much hydrogen as oxygen, even though the mass of hydrogen is only oneeighth that of oxygen.

- Based on this experiment, what is the empiri-7 cal formula of water?
  - F. HO
  - **G.** H<sub>2</sub>O
  - **H.**  $H_2O_8$
  - I.  $HO_8$

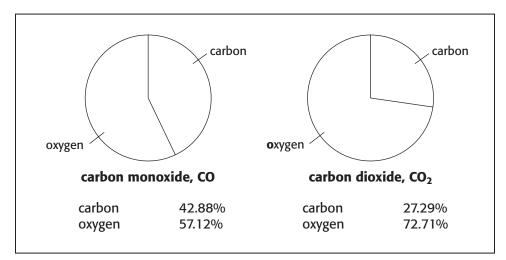
8 How would the experimental result have been different if hydrogen gas existed as individual atoms while oxygen formed molecules with two atoms bound by a covalent bond?

- **A.** The result would be the same.
- **B.** The ratio of hydrogen to oxygen would be 1:1.
- **C.** The ratio of hydrogen to oxygen would be 1:4.
- **D.** The ratio of hydrogen to oxygen would be 4:1.
- 9 How does the empirical formula for water compare to its molecular formula?

### **INTERPRETING GRAPHICS**

### *Directions (10–13):* For *each* question below, record the correct answer on a separate sheet of paper.

The charts below show the distribution of mass between carbon and oxygen in two compounds that are made of only those two elements. Use the diagram below to answer questions 10 through 13.



### **Carbon Monoxide and Carbon Dioxide**

How many moles of oxygen atoms are there in 100.0 moles of carbon dioxide?

- **F.** 66.7
- **G.** 72.7
- **H.** 100.0
- **I.** 200.0

Explain why the percentage of oxygen in carbon dioxide is **not** twice the percentage of oxygen in carbon monoxide, if there are twice as many oxygen atoms.

If you did not know the true formulas for carbon monoxide and carbon dioxide, what information would you need beyond what is provided in the illustration in order to calculate them?

- A. the percentage compositions
- **B.** the atomic masses of carbon and oxygen
- **C.** the melting and boiling points of each compound

**D.** the number of atoms of each element in the compound

B How many grams of carbon are contained in 200.0 grams of carbon dioxide?

un	JAIGC:		
F.	27.29	H.	54.58
G.	42.88	Ι.	85.76



When using a graph to answer a question, be sure to study the graph carefully before choosing a final answer. Some of the answer choices may be based on common misinterpretations of graphs.



### CHAPTER



# CHEMICAL EQUATIONS AND REACTIONS

Which an eruption of flames and hot gases, a space shuttle leaves the ground on its way into orbit. The brightness and warmth of the flame clearly indicates that a change is occurring. From the jets of the shuttle itself, blue flames emerge. These flames are the result of a reaction between hydrogen and oxygen. The sight is awesome and beautiful. In this chapter, you will learn about chemical reactions, such as the ones that send a space shuttle into space.

### START-UPACTIVITY

### **Observing a Chemical Reaction**

### PROCEDURE

- 1. Place about 5 g (1 tsp) of baking soda into a sealable plastic bag.
- **2.** Place about 5 mL (1 tsp) of **vinegar** into a **plastic film canister**. Secure the lid.
- **3.** Place the canister into the bag. Squeeze the air out of the bag, and tightly seal the bag.
- **4.** Use a **balance** to determine the total mass of the bag and the bag's contents. Make a note of this value.
- **5.** Open the canister without opening the bag, and allow the vinegar and baking soda to mix.
- **6.** When the reaction has stopped, measure and record the total mass of the bag and the bag's contents.

### **ANALYSIS**

- 1. What evidence shows that a chemical reaction has taken place?
- **2.** Compare the masses of the bag and its contents before and after the reaction. What does this result demonstrate about chemical reactions?

### **Pre-Reading Questions**

- What are some signs that a chemical change may be taking place?
- 2 What are the reactants of a reaction? What are the products of a reaction?
- 3) Describe the law of conservation of mass.
- 4 Define the terms synthesis and decomposition, and describe what you would expect to happen in each of these types of reactions.

### SAFETY PRECAUTIONS



### CONTENTS



### **SECTION 1**

Describing Chemical Reactions

### **SECTION 2**

Balancing Chemical Equations

### **SECTION 3**

Classifying Chemical Reactions

### **SECTION 4**

Writing Net Ionic Equations

### S E C T I O N



### **Describing Chemical Reactions**

### **Key Terms**

- chemical reaction
- chemical equation

### chemical reaction

the process by which one or more substances change to produce one or more different substances



#### **Figure 1**

Chemical changes occur as wood burns. Two products formed are carbon dioxide and water.

### **O**BJECTIVES

- **List** evidence that suggests that a chemical reaction has occurred and evidence that proves that a chemical reaction has occurred.
- **Describe** a chemical reaction by using a word equation and a formula equation.
- **Interpret** notations in formula equations, such as those relating to states of matter or reaction conditions.

### **Chemical Change**

You witness chemical changes taking place in iron that rusts, in milk that turns sour, and in a car engine that burns gasoline. The processes of digestion and respiration in your body are the result of chemical changes.

A **chemical reaction** is the process by which one or more substances change into one or more new substances whose chemical and physical properties differ from those of the original substances. In any chemical reaction, the original substances, which can be elements or compounds, are known as *reactants*. The substances created are called *products*. A common example of a chemical reaction is shown in **Figure 1**.

### **Evidence of a Chemical Reaction**

It's not always easy to tell that a chemical change is happening, but there are some signs to look for, which are summarized in **Table 1**. For example, certain signs indicate that wood burning in a campfire is undergoing a chemical change. Smoke rises from the wood, and a hissing sound is made. Energy that lights up the campsite and warms the air around the fire is released. The surface of the wood changes color as the wood burns. Eventually, all that remains of the firewood is a grey, powdery ash.

In **Figure 2**, you can see copper reacting with nitric acid. Again, several clues suggest that a chemical reaction is taking place. The color of the solution changes from colorless to blue. The solution bubbles and fizzes as a gas forms. The copper seems to be used up as the reaction continues.

Sometimes, the evidence for a chemical change is indirect. When you place a new battery in a flashlight, you don't see any changes in the battery. However, when you turn the flashlight on, electrical energy causes the filament in the bulb to heat up and emit light. This release of electrical energy is a clue that a chemical reaction is taking place in the battery. Although these signs suggest a change may be chemical, they do not prove that the change is chemical.

### Table 1 Evidence of Chemical Change

Changes in energy	Formation of new substances
release of energy as heat	formation of a gas
release of energy as light	formation of a precipitate (an insoluble solid)
production of sound	change in color
reduction or increase of temperature	change in odor
absorption or release of electrical energy	

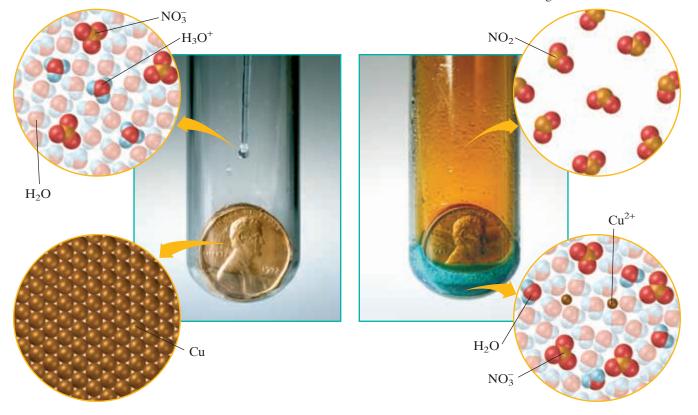
### **Chemical Reaction Versus Physical Change**

For proof of a chemical change, you need a chemical analysis to show that at least one new substance forms. The properties of the new substance—such as density, melting point, or boiling point—must differ from those of the original substances.

Even when evidence suggests a chemical change, you can't be sure immediately. For example, when paints mix, the color of the resulting paint differs from the color of the original paints. But the change is physical—the substances making up the paints have not changed. When you boil water, the water absorbs energy and a gas forms. But the gas still consists of water molecules, so a new substance has not formed. Even though they demonstrate some of the signs of a chemical change, all changes of state, including evaporation, condensation, melting, and freezing, are physical changes.


#### Figure 2

When copper reacts with nitric acid, several signs of a reaction are seen. A toxic, brown gas is produced, and the color of the solution changes.



### Figure 3

Energy is released as the elements sodium and chlorine react to form the compound sodium chloride. Breaking down water into hydrogen and oxygen requires the input of electrical energy.





### **Reactions and Energy Changes**

Chemical reactions either release energy or absorb energy as they happen, as shown in **Figure 3.** A burning campfire and burning natural gas are examples of reactions that release energy. Natural gas, which is mainly methane, undergoes the following reaction:

methane + oxygen  $\rightarrow$  carbon dioxide + water + energy

Notice that when energy is released, it can be considered a product of the reaction.

If the energy required is not too great, some other reactions that absorb energy will occur because they take energy from their surroundings. An example is the decomposition of dinitrogen tetroxide, which occurs at room temperature.

dinitrogen tetroxide + energy  $\rightarrow$  nitrogen dioxide

Notice that when energy is absorbed, it can be considered a reactant of the reaction.

### **Reactants Must Come Together**

You cannot kick a soccer ball unless your shoe contacts the ball. Chemical reactions are similar. Molecules and atoms of the reactants must come into contact with each other for a reaction to take place. Think about what happens when a safety match is lighted, as shown in **Figure 4**. One reactant, potassium chlorate (KClO<sub>3</sub>) is on the match head. The other reactant, phosphorus,  $P_4$ , is on the striking surface of the matchbox. The reaction begins when the two substances come together by rubbing the match head across the striking surface. If the reactants are kept apart, the reaction will not happen. Under most conditions, safety matches do not ignite by themselves.



### **Constructing a Chemical Equation**

You know that symbols represent elements, and formulas represent compounds. In the same way, equations are used to represent chemical reactions. A correctly written **chemical equation** shows the chemical formulas and relative amounts of all reactants and products. Constructing a chemical equation usually begins with writing a word equation. This word equation contains the names of the reactants and of the products separated by an arrow. The arrow means "forms" or "produces." Then, the chemical formulas are substituted for the names. Finally, the equation is balanced so that it obeys the law of conservation of mass. The numbers of atoms of each element must be the same on both sides of the arrow.

### Writing a Word Equation or a Formula Equation

The first step in writing a chemical equation is to write a word equation. To write the word equation for a reaction, you must write down the names of the reactants and separate the names with plus signs. An arrow is used to separate the reactants from the products. Then, the names of the products are written to the right of the arrow and are separated by plus signs. The word equation for the reaction of methane with oxygen to form carbon dioxide and water is written as follows:

methane + oxygen  $\rightarrow$  carbon dioxide + water

To convert this word equation into a formula equation, use the formulas for the reactants and for the products. The formulas for methane, oxygen, carbon dioxide, and water replace the words in the word equation to make a formula equation. The word *methane* carries no quantitative meaning, but the formula  $CH_4$  means a molecule of methane. This change gives the unbalanced formula equation below. The question marks indicate that we do not yet know the number of molecules of each substance.

 $?CH_4 + ?O_2 \rightarrow ?CO_2 + ?H_2O$ 

#### Figure 4

The reactants  $KClO_3$  (on the match head) and  $P_4$  (on the striking surface) must be brought together for a safety match to ignite.

#### chemical equation

a representation of a chemical reaction that uses symbols to show the relationship between the reactants and the products

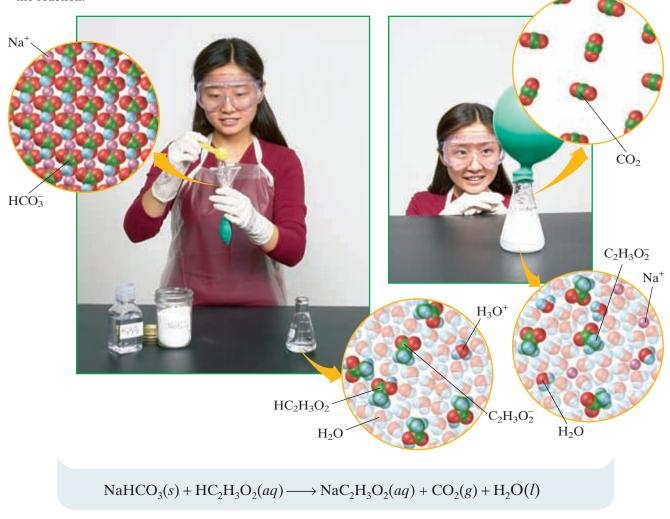
### **Equations and Reaction Information**

A chemical equation indicates the amount of each substance in the reaction. But it can also provide other valuable information about the substances or conditions, such as temperature or pressure, that are needed for the reaction.

### **Equations Are Like Recipes**

Imagine that you need to bake brownies for a party. Of course, you would want to follow a recipe closely to be sure that your brownies turn out right. You must know which ingredients to use and how much of each ingredient to use. Special instructions, such as whether the ingredients should be chilled or at room temperature when you mix them, are also provided in the recipe.

Chemical equations have much in common with a recipe. Like a recipe, any instructions shown in an equation can help you or a chemist be sure the reaction turns out the way it should, as shown in **Figure 5.** A balanced equation indicates the relative amounts of reactants and products in the reaction. As discussed below, even more information can be shown by an equation.



### Figure 5

The equation for the reaction between baking soda and vinegar provides a lot of information about the reaction.

### **Equations Can Show Physical States and Reaction Conditions**

The recipe for brownies will specify whether each ingredient should be used in a solid or liquid form. The recipe also may state that the batter should bake at 400°F for 20 min. Additional instructions tell what to do if you are baking at high elevation. Chemical equations are similar. Equations for chemical reactions often list the physical state of each reactant and the conditions under which the reaction takes place.

Look closely at the equation that represents the reaction of baking soda with vinegar.

$$NaHCO_3(s) + HC_2H_3O_2(aq) \longrightarrow NaC_2H_3O_2(aq) + CO_2(g) + H_2O(l)$$

Baking soda, sodium hydrogen carbonate, is a solid, so the formula is followed by the symbol (s). Vinegar, the other reactant, is acetic acid dissolved in water—an aqueous solution. Sodium acetate, one of the products, remains in aqueous solution. So, the formulas for vinegar and sodium acetate are followed by the symbol (aq). Another product, carbon dioxide, is a gas and is marked with the symbol (g). Finally, water is produced in the liquid state, so its formula is followed by the symbol (l).

When information about the conditions of the reaction is desired, the arrow is a good place to show it. Several symbols are used to show the conditions under which a reaction happens. Consider the preparation of ammonia in a commercial plant.

 $N_2(g) + 3H_2(g) \xrightarrow{350^\circ C, 25\ 000\ kPa} 2NH_3(g)$ 

The double arrow indicates that reactions occur in both the forward and reverse directions and that the final result is a mixture of all three substances. The temperature at which the reaction occurs is 350°C. The pressure at which the reaction occurs, 25 000 kPa, is also shown above the arrow. A catalyst is used to speed the reaction, so the catalyst is mentioned, too. Other symbols used in equations are shown in **Table 2**.

Table 2         State Symbols and Reaction Conditions			
Symbol	Meaning		
(s), (l), (g)	substance in the solid, liquid, or gaseous state		
( <i>aq</i> )	substance in aqueous solution (dissolved in water)		
$\rightarrow$	"produces" or "yields," indicating result of reaction		
$\rightleftharpoons$	reversible reaction in which products can reform into reactants; final result is a mixture of products and reactants		
$\xrightarrow{\Delta}$ or $\xrightarrow{heat}$	reactants are heated; temperature is not specified		
$\xrightarrow{Pd}$	name or chemical formula of a catalyst, added to speed a reaction		

Refer to Appendix A to see more symbols used in equations.

### When to Use the Symbols

Although chemical equations can be packed with information, most of the ones you will work with will show only the formulas of reactants and products. However, sometimes you need to know the states of the substances. Recognizing and knowing the symbols used will help you understand these equations better. And learning these symbols now will make learning new information that depends on these symbols easier.

## **O** Section Review

### **UNDERSTANDING KEY IDEAS**

- **1.** What is a chemical reaction?
- **2.** What is the only way to prove that a chemical reaction has occurred?
- **3.** When water boils on the stove, does a chemical change or a physical change take place?
- **4.** Give four examples of evidence that suggests that a chemical change probably is occurring.
- **5.** When propane gas,  $C_3H_8$ , is burned with oxygen, the products are carbon dioxide and water. Write an unbalanced formula equation for the reaction.
- **6.** Assume that liquid water forms in item 5. Write a formula equation for the reaction that shows the physical states of all compounds.
- **7.** What does "Mn" above the arrow in a formula equation mean?
- **8.** What symbol is used in a chemical equation to indicate "produces" or "yields"?
- **9.** Solid silicon and solid magnesium chloride form when silicon tetrachloride gas reacts with magnesium metal. Write a word equation and an unbalanced formula equation. Include all of the appropriate notations.
- **10.** Magnesium oxide forms from magnesium metal and oxygen gas. Write a word equation and an unbalanced formula equation. Include all of the appropriate notations.

### **CRITICAL THINKING**

- **11.** Describe evidence that burning gasoline in an engine is a chemical reaction.
- **12.** Describe evidence that chemical reactions take place during a fireworks display.
- 13. The directions on a package of an epoxy glue say to mix small amounts of liquid from two separate tubes. Either liquid alone does not work as a glue. Should the liquids be considered reactants? Explain your answer.
- **14.** When sulfur is heated until it melts and then is allowed to cool, beautiful yellow crystals form. How can you prove that this change is physical?
- **15.** Besides the reactant, what is needed for the electrolysis experiment that breaks down water?
- **16.** Write the word equation for the electrolysis of water, and indicate the physical states and condition(s) of the reaction.
- 17. For each of the following equations, write a sentence that describes the reaction, including the physical states and reaction conditions.

**a.** 
$$\operatorname{Zn}(s) + 2\operatorname{HCl}(aq) \longrightarrow \operatorname{ZnCl}_2(aq) + \operatorname{H}_2(g)$$

**b.** 
$$\operatorname{CaCl}_2(aq) + \operatorname{Na}_2\operatorname{CO}_3(aq) \longrightarrow$$

$$CaCO_3(s) + 2NaCl(aq)$$

**c.** NaOH(*aq*) + HCl(*aq*) 
$$\rightarrow$$
  
NaCl(*aq*) + H<sub>2</sub>O(*l*)  
**d.** CaCO<sub>3</sub>(*s*)  $\xrightarrow{\Delta}$  CaO(*s*) + CO<sub>2</sub>(*g*)



### **Balancing Chemical Equations**

**Key Terms** 

coefficient

### **O**BJECTIVES

**Relate** the conservation of mass to the rearrangement of atoms in a chemical reaction.

**Write** and interpret a balanced chemical equation for a reaction, and relate conservation of mass to the balanced equation.

### **Reactions Conserve Mass**

A basic law of science is the law of conservation of mass. This law states that in ordinary chemical or physical changes, mass is neither created nor destroyed. If you add baking soda to vinegar, they react to release carbon dioxide gas, which escapes into the air. But if you collect all of the products of the reaction, you find that their total mass is the same as the total mass of the reactants.

### **Reactions Rearrange Atoms**

This law is based on the fact that the products and the reactants of a reaction are made up of the same number and kinds of atoms. The atoms are just rearranged and connected differently. Look at the formula equation for the reaction of sodium with water.

 $?Na + ?H_2O \longrightarrow ?NaOH + ?H_2$ 

The same types of atoms appear in both the reactants and products. However, **Table 3** shows that the number of each type of atom is not the same on both sides of the equation. To show that a reaction satisfies the law of conservation of mass, its equation must be *balanced*.

Table 3         Counting Atoms in an Equation				
	Reactants	Products	Balanced?	
Unbalanced formula equation	Na + H <sub>2</sub> O	NaOH + H <sub>2</sub>		
Sodium atoms	1	1	yes	
Hydrogen atoms	2	3	no	
Oxygen atoms	1	1	yes	

### Topic Link

Refer to the "The Science of Chemistry" chapter for more information about the law of conservation of mass.

### **Balancing Equations**

To balance an equation, you need to make the number of atoms for each element the same on the reactants' side and on the products' side. But there is a catch. You cannot change the formulas of any of the substances. For example, you could not change  $CO_2$  to  $CO_3$ . You can only place numbers called *coefficients* in front of the formulas. A **coefficient** multiplies the number of atoms of each element in the formula that follows. For example, the formula H<sub>2</sub>O represents 2 atoms of hydrogen and 1 atom of oxygen. But 2H<sub>2</sub>O represents 2 molecules of water, for a total of 4 atoms of hydrogen and 2 atoms of oxygen. The formula  $3Ca(NO_3)_2$  represents 3 calcium atoms, 6 nitrogen atoms, and 18 oxygen atoms. Look at **Skills Toolkit 1** as you balance equations.

### SKILLS

### **Balancing Chemical Equations**

### 1. Identify reactants and products.

- If no equation is provided, identify the reactants and products and write an unbalanced equation for the reaction. (You may find it helpful to write a word equation first.)
- If not all chemicals are described in the problem, try to predict the missing chemicals based on the type of reaction.

### 2. Count atoms.

- Count the number of atoms of each element in the reactants and in the products, and record the results in a table.
- Identify elements that appear in only one reactant and in only one product, and balance the atoms of those elements first. Delay the balancing of atoms (often hydrogen and oxygen) that appear in more than one reactant or product.
- If a polyatomic ion appears on both sides of the equation, treat it as a single unit in your counts.

### 3. Insert coefficients.

- Balance atoms one element at a time by inserting coefficients.
- Count atoms of each element frequently as you try different coefficients. Watch for elements whose atoms become unbalanced as a result of your work.
- Try the odd-even technique (explained later in this section) if you see an even number of a particular atom on one side of an equation and an odd number of that atom on the other side.

### 4. Verify your results.

• Double-check to be sure that the numbers of atoms of each element are equal on both sides of the equation.

### coefficient

a small whole number that appears as a factor in front of a formula in a chemical equation

### SAMPLE PROBLEM A

### **Balancing an Equation**

Balance the equation for the reaction of iron(III) oxide with hydrogen to form iron and water.

### **1** Identify reactants and products.

Iron(III) oxide and hydrogen are the reactants. Iron and water are the products. The unbalanced formula equation is

$$Fe_2O_3 + H_2 \longrightarrow Fe + H_2O$$

### 2 Count atoms.

	Reactants	Products	Balanced?
Unbalanced formula equation	$Fe_2O_3 + H_2$	$Fe + H_2O$	
Iron atoms	2	1	no
Oxygen atoms	3	1	no
Hydrogen atoms	2	2	yes

### **3** Insert coefficients.

Add a coefficient of 2 in front of Fe to balance the iron atoms.

 $Fe_2O_3 + H_2 \longrightarrow 2Fe + H_2O$ 

Add a coefficient of 3 in front of  $H_2O$  to balance the oxygen atoms.

$$Fe_2O_3 + H_2 \longrightarrow 2Fe + 3H_2O$$

Now there are two hydrogen atoms in the reactants and six in the products. Add a coefficient of 3 in front of  $H_2$ .

 $Fe_2O_3 + 3H_2 \longrightarrow 2Fe + 3H_2O$ 

### Verify your results.

There are two iron atoms, three oxygen atoms, and six hydrogen atoms on both sides of the equation, so it is balanced.

### PRACTICE

Write a balanced equation for each of the following.

$$P_4 + O_2 \longrightarrow P_2O_5$$

 $\mathbf{2} \quad \mathrm{C}_{3}\mathrm{H}_{8} + \mathrm{O}_{2} \longrightarrow \mathrm{CO}_{2} + \mathrm{H}_{2}\mathrm{O}$ 

**3**  $Ca_2Si + Cl_2 \rightarrow CaCl_2 + SiCl_4$ 

4 Silicon reacts with carbon dioxide to form silicon carbide, SiC, and silicon dioxide.

### **PRACTICE HINT**

One way to know what coefficient to use is to find a lowest common multiple. In this example, there were six hydrogen atoms in the products and two in the reactants. The lowest common multiple of 6 and 2 is 6, so a coefficient of 3 in the reactants balances the atoms.



### **Balanced Equations Show Mass Conservation**

The balanced equation for the reaction of sodium with water is

$$2Na + 2H_2O \longrightarrow 2NaOH + H_2$$

Each side of the equation has two atoms of sodium, four atoms of hydrogen, and two atoms of oxygen. The reactants and the products are made up of the same atoms so they must have equal masses. So a balanced equation shows the conservation of mass.

### **Never Change Subscripts to Balance an Equation**

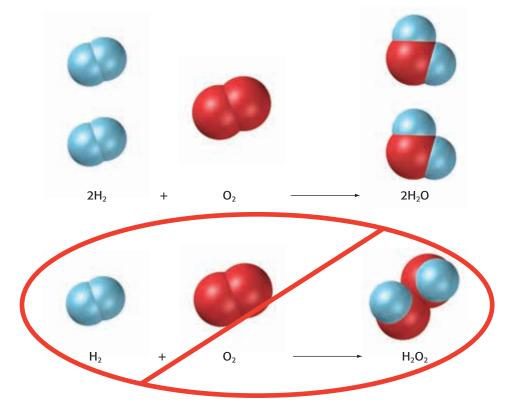
If you needed to write a balanced equation for the reaction of  $H_2$  with  $O_2$  to form  $H_2O$ , you might start with this formula equation:

$$H_2 + O_2 \longrightarrow H_2O$$

To balance this equation, some people may want to change the formula of the product to  $H_2O_2$ .

$$H_2 + O_2 \longrightarrow H_2O_2$$

Although the equation is balanced, the product is no longer water, but hydrogen peroxide. Look at the models and equations in **Figure 6** to understand the problem. The first equation was balanced correctly by adding coefficients. As expected, the model shows the correct composition of the water molecules formed by the reaction. The second equation was incorrectly balanced by changing a subscript. The model shows that the change of a subscript changes the composition of the substance. As a result, the second equation no longer shows the formation of water, but that of hydrogen peroxide. When balancing equations, never change subscripts. Keep this in mind as you learn about the odd-even technique for balancing equations.



**Figure 6** Use coefficients to balance an equation. Never change subscripts.

# SAMPLE PROBLEM B

# The Odd-Even Technique

The reaction of ammonia with oxygen produces nitrogen monoxide and water vapor. Write a balanced equation for this reaction.

## Identify reactants and products.

The unbalanced formula equation is

$$NH_3 + O_2 \longrightarrow NO + H_2O$$

## 2 Count atoms.

	Reactants	Products	Balanced?
Unbalanced formula equation	$NH_3 + O_2$	$NO + H_2O$	
Nitrogen atoms	1	1	yes
Hydrogen atoms	3	2	no
Oxygen atoms	2	2	yes

The odd-even technique uses the fact that multiplying an odd number by 2 always results in an even number.

## 3 Insert coefficients.

A 2 in front of  $NH_3$  gives an even number of H atoms. Add coefficients to NO and  $H_2O$  to balance the H atoms and N atoms.

$$2NH_3 + O_2 \longrightarrow 2NO + 3H_2O$$

For oxygen, double *all* coefficients to have an even number of O atoms on both sides and keep the other atoms balanced.

 $4NH_3 + 2O_2 \longrightarrow 4NO + 6H_2O$ 

Change the coefficient for  $O_2$  to 5 to balance the oxygen atoms.

$$4NH_3 + 5O_2 \longrightarrow 4NO + 6H_2O$$

## Verify your results.

There are four nitrogen atoms, twelve hydrogen atoms, and ten oxygen atoms on both sides of the equation, so it is balanced.

### PRACTICE

Write a balanced chemical equation for each of the following.

 $1 C_2H_2 + O_2 \longrightarrow CO_2 + H_2O$ 

2  $Fe(OH)_2 + H_2O_2 \longrightarrow Fe(OH)_3$ 

 $\mathbf{3} \operatorname{FeS}_2 + \operatorname{Cl}_2 \longrightarrow \operatorname{FeCl}_3 + \operatorname{S}_2 \operatorname{Cl}_2$ 

## **PRACTICE HINT**

Watch for cases in which all atoms in an equation are balanced except one, which has an odd number on one side of the equation and an even number on the other side. Multiplying all coefficients by 2 will result in an even number of atoms for the unbalanced atoms while keeping the rest balanced.



#### **Polyatomic Ions Can Be Balanced as a Unit**

So far, you've balanced equations by balancing individual atoms one at a time. However, balancing some equations is made easier because groups of atoms can be balanced together. This is especially true in the case of polyatomic ions, such as  $NO_3^-$ . Often a polyatomic ion appears in both the reactants and the products without changing. The atoms within such ions are not rearranged during the reaction. The polyatomic ion can be counted as a single unit that appears on both sides of the equation. Of course, when you think that you have finished balancing an equation, checking each atom by itself is still helpful.

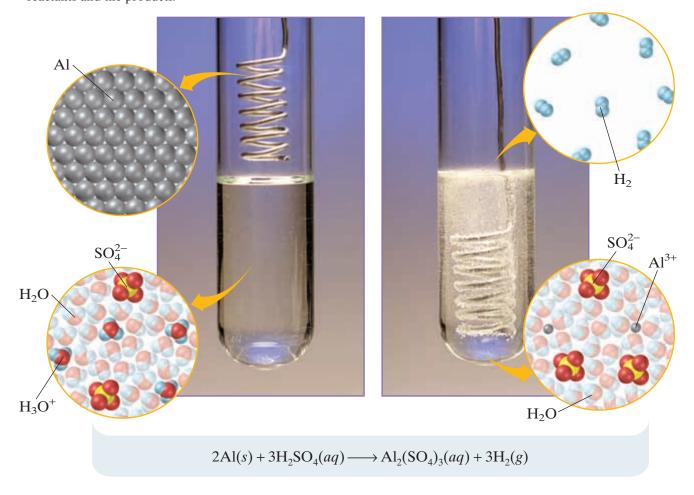
Look at **Figure 7.** The sulfate ion appears in both the reactant sulfuric acid and in the product aluminum sulfate. You could look at the sulfate ion as a single unit to make balancing the equation easier. Looking at the balanced equation, you can see that there are three sulfate ions on the reactants' side and three on the products' side.

In balancing the equation for the reaction between sodium phosphate and calcium nitrate, you can consider the nitrate ion and the phosphate ion each to be a unit. The resulting balanced equation is

$$2Na_3PO_4 + 3Ca(NO_3)_2 \longrightarrow 6NaNO_3 + Ca_3(PO_4)_2$$

**Figure 7** In the reaction of aluminum with sulfuric acid, sulfate ions are part of both the reactants and the products.

Count the atoms of each element to make sure that the equation is balanced.



# SAMPLE PROBLEM C

# **Polyatomic Ions as a Group**

Aluminum reacts with arsenic acid,  $HAsO_3$ , to form  $H_2$  and aluminum arsenate. Write a balanced equation for this reaction.

# **1** Identify reactants and products.

The unbalanced formula equation is

$$Al + HAsO_3 \longrightarrow H_2 + Al(AsO_3)_3$$

# 2 Count atoms.

	Reactants	Products	Balanced?
Unbalanced formula equation	$Al + HAsO_3$	$H_2 + Al(AsO_3)_3$	
Aluminum atoms	1	1	yes
Hydrogen atoms	1	2	no
Arsenate ions	1	3	no

Because the arsenate ion appears on both sides of the equation, consider it a single unit while balancing.

# 3 Insert coefficients.

Change the coefficient of  $HAsO_3$  to 3 to balance the arsenate ions.

 $Al + 3HAsO_3 \longrightarrow H_2 + Al(AsO_3)_3$ 

Double all coefficients to keep the other atoms balanced and to get an even number of hydrogen atoms on each side.

 $2Al + 6HAsO_3 \longrightarrow 2H_2 + 2Al(AsO_3)_3$ 

Change the coefficient of  $H_2$  to 3 to balance the hydrogen atoms.

 $2Al + 6HAsO_3 \longrightarrow 3H_2 + 2Al(AsO_3)_3$ 

# 4 Verify your results.

There are 2 aluminum atoms, 6 hydrogen atoms, 6 arsenic atoms, and 18 oxygen atoms on both sides of the equation, so it is balanced.

# PRACTICE

Write a balanced equation for each of the following.

 $HgCl_2 + AgNO_3 \longrightarrow Hg(NO_3)_2 + AgCl$ 

**2** $Al + Hg(CH_3COO)_2 \longrightarrow Al(CH_3COO)_3 + Hg$ 

3 Calcium phosphate and water are produced when calcium hydroxide reacts with phosphoric acid.



# **PRACTICE** HINT

If you consider polyatomic ions as single units, be sure to count the atoms of each element when you double-check your work.

# **Practice Makes Perfect**

You have learned a few techniques that you can use to help you approach balancing equations logically. But don't think that you are done. The more you practice balancing equations, the faster and better you will become. The best way to discover more tips to help you balance equations is to practice a lot! As you learn about the types of reactions in the next section, be aware that these types can provide tips that make balancing equations even easier.

# **2** Section Review

# **UNDERSTANDING KEY IDEAS**

- **1.** What fundamental law is demonstrated in balancing equations?
- **2.** What is meant by a balanced equation?
- **3.** When balancing an equation, should you adjust the subscripts or the coefficients?

# **PRACTICE PROBLEMS**

- **4.** Write each of the following reactions as a word equation, an unbalanced formula equation, and finally as a balanced equation.
  - **a.** When heated, potassium chlorate decomposes into potassium chloride and oxygen.
  - **b.** Silver sulfide forms when silver and sulfur, S<sub>8</sub>, react.
  - **c.** Sodium hydrogen carbonate breaks down to form sodium carbonate, carbon dioxide, and water vapor.
- **5.** Balance the following equations.

**a.** 
$$ZnS + O_2 \longrightarrow ZnO + SO_2$$

**b.** 
$$Fe_2O_3 + CO \longrightarrow Fe + CO_2$$

- **c.**  $AgNO_3 + AlCl_3 \longrightarrow AgCl + Al(NO_3)_3$
- **d.** Ni(ClO<sub>3</sub>)<sub>2</sub>  $\rightarrow$  NiCl<sub>2</sub> + O<sub>2</sub>

- 6. Balance the following equations.
  - a.  $(NH_4)_2Cr_2O_7 \longrightarrow Cr_2O_3 + N_2 + H_2O$
  - **b.**  $NH_3 + CuO \longrightarrow N_2 + Cu + H_2O$
  - **c.**  $Na_2SiF_6 + Na \longrightarrow Si + NaF$
  - **d.**  $C_4H_{10} + O_2 \longrightarrow CO_2 + H_2O$

# **CRITICAL THINKING**

- **7.** Use diagrams of particles to explain why four atoms of phosphorus can produce only two molecules of diphosphorus trioxide, even when there is an excess of oxygen atoms.
- **8.** Which numbers in the reactants and products in the following equation are coefficients, and which are subscripts?

$$2Al + 3H_2SO_4 \longrightarrow Al_2(SO_4)_3 + 3H_2$$

- **9.** Write a balanced equation for the formation of water from hydrogen and oxygen. Use the atomic mass of each element to determine the mass of each molecule in the equation. Use these masses to show that the equation demonstrates the law of conservation of mass.
- 10. A student writes the equation below as the balanced equation for the reaction of iron with chlorine. Is this equation correct? Explain.

$$\operatorname{Fe}(s) + \operatorname{Cl}_3(g) \longrightarrow \operatorname{FeCl}_3(s)$$

## S E C T I O N



# **Classifying Chemical Reactions**

#### **Key Terms**

- combustion reaction
- synthesis reaction
- decomposition reaction
- activity series
- double-displacement reaction

#### **OBJECTIVES**

- **Identify** combustion reactions, and write chemical equations that predict the products.
- Identify synthesis reactions, and write chemical equations that predict the products.
- **Identify** decomposition reactions, and write chemical equations that predict the products.
- **Identify** displacement reactions, and use the activity series to write chemical equations that predict the products.
- **Identify** double-displacement reactions, and write chemical equations that predict the products.

# **Reaction Types**


So far in this book, you have learned about a lot of chemical reactions. But they are just a few of the many that take place. To make learning about reations simpler, it is helpful to classify them and to start with a few basic types. Consider a grocery store as an example of how classification makes things simpler. A store may have thousands of items. Even if you have never been to a particular store before, you should be able to find everything you need. Because similar items are grouped together, you know what to expect when you start down an aisle.

Look at the reaction shown in **Figure 8.** The balanced equation for this reaction is

$$2Al + Fe_2O_3 \longrightarrow 2Fe + Al_2O_3$$

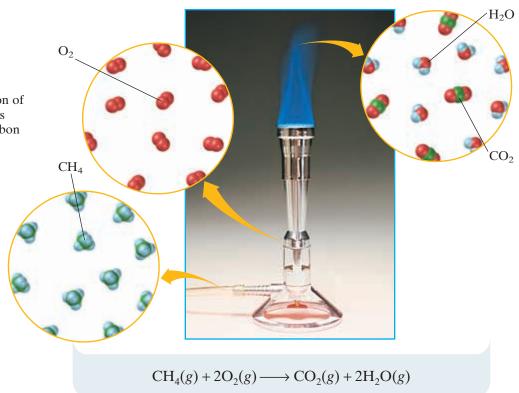
By classifying chemical reactions into several types, you can more easily predict what products are likely to form. You will also find that reactions in each type follow certain patterns, which should help you balance the equations more easily.

The five reaction types that you will learn about in this section are not the only ones. Additional types are discussed in other chapters, and there are others beyond the scope of this book. In addition, reactions can belong to more than one type. There are even reactions that do not fit into any type. The value in dividing reactions into categories is not to force each reaction to fit into a single type but to help you see patterns and similarities in reactions.



#### **Figure 8**

Knowing which type of reaction occurs between aluminum and iron(III) oxide could help you predict that iron is produced.



#### **Figure 9** The complete combustion of any hydrocarbon, such as methane, yields only carbon dioxide and water.

# **Combustion Reactions**

Combustion reactions are often used to generate energy. Much of our electrical energy is generated in power plants that work because of the combustion of coal. Combustion of hydrocarbons (as in gasoline) provides energy used in transportation—on the land, in the sea, and in the air. For our purposes, a **combustion reaction** is the reaction of a carbon-based compound with oxygen. The products are carbon dioxide and water vapor. An example of a combustion reaction is shown in **Figure 9**.

Many of the compounds in combustion reactions are called *hydrocarbons* because they are made of only carbon and hydrogen. Propane is a hydrocarbon that is often used as a convenient portable fuel for lanterns and stoves. The balanced equation for the combustion of propane is shown below.

$$C_3H_8 + 5O_2 \longrightarrow 3CO_2 + 4H_2O$$

Some compounds, such as alcohols, are made of carbon, hydrogen, and oxygen. In the combustion of these compounds, carbon dioxide and water are still made. For example, the fuel known as gasohol is a mixture of gasoline and ethanol, an alcohol. The balanced chemical equation for the combustion of ethanol is shown below.

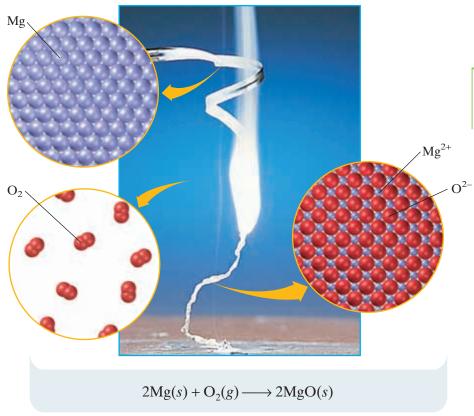
$$CH_3CH_2OH + 3O_2 \rightarrow 2CO_2 + 3H_2O$$

When enough oxygen is not available, the combustion reaction is incomplete. Carbon monoxide and unburned carbon (soot), as well as carbon dioxide and water vapor are made.

#### combustion reaction

the oxidation reaction of an organic compound, in which heat is released





#### Figure 10

When the elements magnesium and oxygen react, they combine to form the binary compound magnesium oxide.

# **Synthesis Reactions**

The word *synthesis* comes from a Greek word that means "to put together." In the case of a **synthesis reaction**, a single compound forms from two or more reactants. If you see a chemical equation that has only one product, the reaction is a synthesis reaction. The reactants in many of these reactions are two elements or two small compounds.

#### **Two Elements Form a Binary Compound**

If the reactants in an equation are two elements, the only way in which they can react is to form a binary compound, which is composed of two elements. Often, when a metal reacts with a nonmetal, electrons are transferred and an ionic compound is formed. You can use the charges of the ions to predict the formula of the compound formed. Metals in Groups 1 and 2 lose one electron and two electrons, respectively. Nonmetals in Groups 16 and 17 gain two electrons and one electron, respectively. Using the charges on the ions, you can predict the formula of the product of a synthesis reaction, such as the one in **Figure 10**.

Nonmetals on the far right of the periodic table can react with one another to form binary compounds. Often, more than one compound could form, however, so predicting the product of these reactions is not always easy. For example, carbon and oxygen can combine to form carbon dioxide or carbon monoxide, as shown below.

 $C + O_2 \longrightarrow CO_2$   $2C + O_2 \longrightarrow 2CO$ 

#### synthesis reaction

a reaction in which two or more substances combine to form a new compound



#### WORKING WITH A PARTNER

If you can explain difficult concepts to a study partner, then you know that you understand them yourself.

 Make flashcards that contain examples of chemical reactions. Quiz each other on reaction types by using the flashcards. Explain how you identified each type.

**Refer to Appendix B for** other studying strategies.

#### decomposition reaction

a reaction in which a single compound breaks down to form two or more simpler substances

### **Two Compounds Form a Ternary Compound**

Two compounds can combine to form a ternary compound, a compound composed of three elements. One example is the reaction of water and a Group 1 or Group 2 metal oxide to form a metal hydroxide. An example is the formation of "slaked lime," or calcium hydroxide.

$$CaO(s) + H_2O(l) \longrightarrow Ca(OH)_2(s)$$

Some oxides of nonmetals can combine with water to produce acids. Carbon dioxide combines with water to form carbonic acid.

$$\operatorname{CO}_2(g) + \operatorname{H}_2\operatorname{O}(l) \longrightarrow \operatorname{H}_2\operatorname{CO}_3(aq)$$

# **Decomposition Reactions**

Decomposition reactions are the opposite of synthesis reactions—they have only one reactant. In a **decomposition reaction**, a single compound breaks down, often with the input of energy, into two or more elements or simpler compounds.

If your reactant is a binary compound, then the products will most likely be the two elements that make the compound up, as shown in **Figure 11**. In another example, water can be decomposed into the elements hydrogen and oxygen through the use of electrical energy.

$$2H_2O(l) \xrightarrow{\text{electricity}} 2H_2(g) + O_2(g)$$

The gases produced are very pure and are used for special purposes, such as in hospitals. But these gases are very expensive because of the energy needed to make them. Experiments are underway to make special solar cells in which sunlight is used to decompose water.

Figure 11

Nitrogen triiodide is a binary compound that decomposes into the elements nitrogen and iodine.



Compounds made up of three or more elements usually do not decompose into those elements. Instead, each compound that consists of a given polyatomic ion will break down in the same way. For example, a metal carbonate, such as  $CaCO_3$  in limestone, decomposes to form a metal oxide and carbon dioxide.

 $CaCO_3(s) \xrightarrow{heat} CaO(s) + CO_2(g)$ 

Many of the synthesis reactions that form metal hydroxides and acids can be reversed to become decomposition reactions.

# SAMPLE PROBLEM D

# **Predicting Products**

Predict the product(s) and write a balanced equation for the reaction of potassium with chlorine.

## Gather information.

Because the reactants are two elements, the reaction is most likely a synthesis. The product will be a binary compound.

#### **2** Plan your work.

Potassium, a Group 1 metal, will lose one electron to become a 1+ ion. Chlorine, a Group 17 nonmetal, gains one electron to form a 1– ion. The formula for the product will be KCl. The unbalanced formula equation is

 $K + Cl_2 \longrightarrow KCl$ 

## **3** Calculate.

Place a coefficient of 2 in front of KCl and also K.

 $2K + Cl_2 \longrightarrow 2KCl$ 

# **4** Verify your results.

The final equation has two atoms of each element on each side, so it is balanced.

## PRACTICE

Predict the product(s) and write a balanced equation for each of the following reactions.

- **1** the reaction of butane,  $C_4H_{10}$ , with oxygen
- **2** the reaction of water with calcium oxide

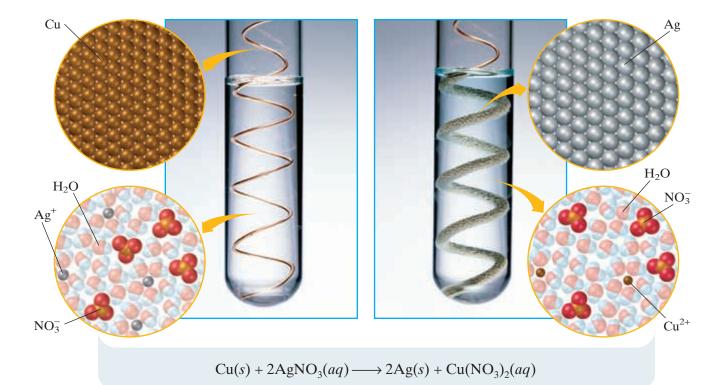
**3** the reaction of lithium with oxygen

**4** the decomposition of carbonic acid

## **PRACTICE HINT**

Look for hints about the type of reaction. If the reactants are two elements or simple compounds, the reaction is probably a synthesis reaction. The reaction of oxygen with a hydrocarbon is a combustion reaction. If there is only one reactant, it is a decomposition reaction.





#### Figure 12

Copper is the more active metal and displaces silver from the silver nitrate solution. So copper is higher on the activity series than silver is. The Cu<sup>2+</sup> formed gives the solution a blue color.

#### activity series

a series of elements that have similar properties and that are arranged in descending order of chemical activity

# **Displacement Reactions**

When aluminum foil is dipped into a solution of copper(II) chloride, reddish copper metal forms on the aluminum and the solution loses its blue color. It is as if aluminum atoms and copper ions have switched places to form aluminum ions and copper atoms.

$$2Al(s) + 3CuCl_2(aq) \rightarrow 2AlCl_3(aq) + 3Cu(s)$$

In this *displacement reaction*, a single element reacts with a compound and displaces another element from the compound. The products are a different element and a different compound than the reactants are. In general, a metal may displace another metal (or hydrogen), while a nonmetal may displace only another nonmetal.

#### The Activity Series Ranks Reactivity

Results of experiments, such as the one in **Figure 12**, in which displacement reactions take place are summarized in the **activity series**, a portion of which is shown in **Table 4**. In the activity series, elements are arranged in order of activity with the most active one at the top. In general, an element can displace those listed below it from compounds in solution, but not those listed above it. Thus, you can use the activity series to make predictions about displacement reactions. You could also predict that no reaction would happen, such as when silver is put into a copper(II) nitrate solution.

When a metal is placed in water, the reactivity information in the activity series helps you tell if hydrogen is displaced. If the metal is active enough for this to happen, a metal hydroxide and hydrogen gas form.

Table 4         Activity Series		
Element	Reactivity	
K Ca Na	react with cold water and acids to replace hydrogen; react with oxygen to form oxides	
Mg Al Zn Fe	react with steam (but not with cold water) and acids to replace hydrogen; react with oxygen to form oxides	
Ni Pb	do not react with water; react with acids to replace hydrogen; react with oxygen to form oxides	
H <sub>2</sub> Cu	react with oxygen to form oxides	
Ag Au	fairly unreactive; form oxides only indirectly	

Refer to Appendix A for a more complete activity series of metals and of halogens.

# SKILLS

# **Using the Activity Series**

#### 1. Identify the reactants.

- Determine whether the single element is a metal or a halogen.
- Determine the element that might be displaced from the compound if a displacement reaction occurs.

#### 2. Check the activity series.

- Determine whether the single element or the element that might be displaced from the compound is more active. The more active element is higher on the activity series.
- For a metal reacting with water, determine whether the metal can replace hydrogen from water in that state.

#### **3.** Write the products, and balance the equation.

- If the more active element is already part of the compound, then no reaction will occur.
- Otherwise, the more active element will displace the less active element.

#### 4. Verify your results.

• Double-check to be sure that the equation is balanced.



# SAMPLE PROBLEM E

#### **PRACTICE HINT**

You can sometimes use your knowledge of the periodic table to verify how you apply the activity series. In general, Group 1 metals are rarely in atomic form at the end of most reactions. Group 2 metals are less likely than Group 1 metals but more likely than transition metals to be in atomic form after a reaction.

# **Determining Products by Using the Activity Series**

Magnesium is added to a solution of lead(II) nitrate. Will a reaction happen? If so, write the equation and balance it.

#### **1** Identify the reactants.

Magnesium will attempt to displace lead from lead(II) nitrate.

#### Check the activity series.

Magnesium is more active than lead and displaces it.

#### 3 Write the products, and balance the equation.

A reaction will occur. Lead is displaced by magnesium.

 $Mg + Pb(NO_3)_2 \longrightarrow Pb + Mg(NO_3)_2$ 

#### **4** Verify your results.

The equation is balanced.

# PRACTICE

For the following situations, write a balanced equation if a reaction happens. Otherwise write "no reaction."

- 1 Aluminum is dipped into a zinc nitrate solution.
- **2** Sodium is placed in cold water.
- **3** Gold is added to a solution of calcium chloride.



# **Balancing Equations by Using Models**

#### PROCEDURE

1. Use toothpicks and gumdrops of at least four different colors (representing atoms of different elements) to make models of the substances in each equation below.

**2.** For each reaction below, use your models to determine the

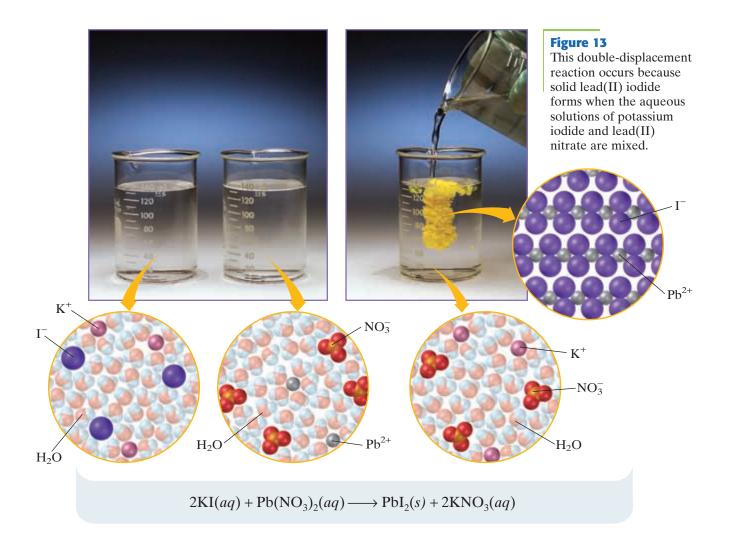
SAFETY PRECAUTIONS

products, if needed, and then balance the equation.

#### **ANALYSIS**

Use your models to classify each reaction by type.

- **a.**  $H_2 + Cl_2 \longrightarrow HCl$
- **b.** Mg +  $O_2 \rightarrow MgO$
- **c.**  $C_2H_6 + O_2 \longrightarrow CO_2 + H_2O$
- **d.**  $KI + Br_2 \longrightarrow KBr + I_2$
- $e. H_2CO_3 \longrightarrow CO_2 + H_2O$
- **f.**  $Ca + H_2O \longrightarrow Ca(OH)_2 + H_2$
- **g.**  $KClO_3 \rightarrow KCl + O_2$
- **h.**  $CH_4 + O_2 \longrightarrow CO_2 + H_2O$
- i.  $Zn + HCl \rightarrow \_$
- **j.**  $H_2O \xrightarrow{\text{electricity}}$
- **k.**  $C_3H_8 + O_2 \longrightarrow$
- **I.** BaO + H<sub>2</sub>O  $\rightarrow$  \_\_\_\_\_



# **Double-Displacement Reactions**

**Figure 13** shows the result of the reaction between KI and  $Pb(NO_3)_2$ . The products are a yellow precipitate of  $PbI_2$  and a colorless solution of  $KNO_3$ . From the equation, it appears as though the parts of the compounds just change places. Early chemists called this a **double-displacement reaction**. It occurs when two compounds in aqueous solution appear to exchange ions and form two new compounds. For this to happen, one of the products must be a solid precipitate, a gas, or a molecular compound, such as water. Water is often written as HOH in these equations.

For example, when dilute hydrochloric acid and sodium hydroxide are mixed, little change appears to happen. However, by looking at the equation for the reaction, you can see that liquid water, a molecular compound, forms.

 $HCl(aq) + NaOH(aq) \rightarrow HOH(l) + NaCl(aq)$ 

Although this type of formula equation is not the best description, the term *double-displacement reaction* is still in use. A better way to represent these reactions is to use a net ionic equation, which will be covered in the next section.

# double-displacement reaction

a reaction in which a gas, a solid precipitate, or a molecular compound forms from the apparent exchange of atoms or ions between two compounds

# SKILLS

# Identifying Reactions and Predicting Products

#### 1. Is there only one reactant?

If the answer is no, go to step 2. If the answer is yes, you have a decomposition reaction.

- A binary compound generally breaks into its elements.
- A ternary compound breaks according to the guidelines given earlier in this section.



# 2. Are the reactants two elements or two simple compounds?

If the answer is no, go to step 3. If the answer is yes, you probably have a synthesis reaction.

• If both reactants are elements, the product is a binary compound. For a metal reacting with a nonmetal, use the expected charges to predict the formula of the compound.



• If the reactants are compounds, the product will be a single ternary compound according to the guidelines given earlier in this section.

# 3. Are the reactants oxygen and a hydrocarbon?

If the answer is no, go to step 4.

If the answer is yes, you have a combustion reaction.

• The products of a combustion reaction are carbon dioxide and water.



# 4. Are the reactants an element and a compound other than a hydrocarbon?

If the answer is no, go to step 5.

If the answer is yes, you probably have a displacement reaction.

- Use the activity series to determine the activities of the elements.
- If the more active element is already part of the compound, no reaction will occur. Otherwise, the more




active element will displace the less active element from the compound.

# 5. Are the reactants two compounds composed of ions?

If the answer is no, go back to step 1 because you might have missed the proper category.

If the answer is yes, you probably have a doubledisplacement reaction.

• Write formulas for the possible products by forming two new compounds from the ions available.



• Determine if one of the possible products is a solid precipitate, a gas, or a molecular compound, such as water. If neither product qualifies in the above categories, no reaction occurs. Use the rules below to determine whether a substance will be an insoluble solid.

All compounds of Group 1 and  $NH_4^+$  are soluble. All nitrates are soluble.

All halides, except those of  $Ag^+$  and  $Pb^{2+}$ , are soluble. All sulfates, except those of Group 2,  $Ag^+$ , and  $Pb^{2+}$ , are soluble.

All carbonates, except those of Group 1 and NH<sub>4</sub><sup>+</sup>, are insoluble.

### **More Types to Come**

This section has been a short introduction to the classification of chemical reactions. Even so, you now have the tools, summarized in **Skills Toolkit 3**, to predict the products of hundreds of reactions. Keep the reaction types in mind as you continue your study of chemistry. And as you learn about other reaction types, think about how they relate to the five types described here.



# **3** Section Review

# UNDERSTANDING KEY IDEAS

- **1.** Why is the formation of a ternary compound also a synthesis reaction?
- **2.** When a binary compound is the only reactant, what are the products most likely to be?
- **3.** Explain how synthesis and decomposition reactions can be the reverse of one another.
- **4.** What two compounds form when hydro-carbons burn completely?
- **5.** Explain how to use the activity series to predict chemical behavior.
- **6.** In which part of the periodic table are the elements at the top of the activity series?
- **7.** What must be produced for a double-displacement reaction to occur?

# **PRACTICE PROBLEMS**

- **8.** Balance each of the equations below, and indicate the type of reaction for each equation.
  - **a.**  $\operatorname{Cl}_2(g) + \operatorname{NaBr}(aq) \longrightarrow \operatorname{NaCl}(aq) + \operatorname{Br}_2(l)$  **b.**  $\operatorname{CaO}(s) + \operatorname{H}_2O(l) \longrightarrow \operatorname{Ca(OH)}_2(aq)$  **c.**  $\operatorname{Ca(ClO_3)}_2(s) \longrightarrow \operatorname{CaCl}_2(s) + \operatorname{O}_2(g)$  **d.**  $\operatorname{AgNO}_3(aq) + \operatorname{K}_2\operatorname{SO}_4(aq) \longrightarrow$ 
    - $Ag_2SO_4(s) + KNO_3(aq)$
  - **e.**  $\operatorname{Zn}(s) + \operatorname{CuBr}_2(aq) \longrightarrow \operatorname{ZnBr}_2(aq) + \operatorname{Cu}(s)$
  - **f.**  $C_8H_{18}(l) + O_2(g) \longrightarrow CO_2(g) + H_2O(g)$

- **9.** Predict whether a reaction would occur when the materials indicated are brought together. For each reaction that would occur, complete and balance the equation.
  - **a.**  $Ag(s) + H_2O(l)$

**b.** 
$$Mg(s) + Cu(NO_3)_2(aq)$$

- **c.**  $Al(s) + O_2(g)$
- **d.**  $H_2SO_4(aq) + KOH(aq)$
- **10.** Predict the products, write a balanced equation, and identify the type of reaction for each of the following reactions.
  - **a.** HgO  $\rightarrow$
  - **b.**  $C_3H_7OH + O_2 \rightarrow$
  - **c.**  $Zn + CuSO_4 \rightarrow$
  - **d.**  $BaCl_2 + Na_2SO_4 \rightarrow$
  - **e.**  $Zn + F_2 \longrightarrow$
  - **f.**  $C_5H_{10} + O_2 \longrightarrow$

# **CRITICAL THINKING**

- **11.** When will a displacement reaction *not* occur?
- **12.** Explain why the terms *synthesis* and *decomposition* are appropriate names for their respective reaction types.
- **13.** Platinum is used for jewelry because it does not corrode. Where would you expect to find platinum on the activity series?
- **14.** Will a reaction occur when copper metal is dipped into a solution of silver nitrate? Explain.

### S E C T I O N



# Writing Net Ionic Equations

**Key Terms** 

spectator ions

#### **OBJECTIVES**

- Write total ionic equations for reactions in aqueous solutions.
- 2 Id
  - **Identify** spectator ions and write net ionic equations for reactions in aqueous solutions.

# **Ionic Equations**

When ionic compounds dissolve in water, the ions separate from each other and spread throughout the solution. Thus, the formulas KI(aq) and  $Pb(NO_3)_2(aq)$  are actually aqueous ions, as shown below.

$$KI(aq) = K^{+}(aq) + I^{-}(aq)$$
$$Pb(NO_{3})_{2}(aq) = Pb^{2+}(aq) + 2NO_{3}^{-}(aq)$$

Notice that when lead(II) nitrate dissolves, there are two nitrate ions for every lead ion, so a coefficient of 2 is used for  $NO_3^-$ . The reaction between KI and  $Pb(NO_3)_2$  can be described by the chemical equation below.

$$2\text{KI}(aq) + \text{Pb}(\text{NO}_3)_2(aq) \longrightarrow \text{PbI}_2(s) + 2\text{KNO}_3(aq)$$

However, it is more correct to describe the reaction by using a *total ionic equation* as shown below. When you write a total ionic equation, make sure that both the mass and the electric charge are conserved.

$$2K^{+}(aq) + 2I^{-}(aq) + Pb^{2+}(aq) + 2NO_{3}^{-}(aq) \longrightarrow PbI_{2}(s) + 2K^{+}(aq) + 2NO_{3}^{-}(aq)$$

But even this equation is not the best way to view the reaction.

#### **Identifying Spectator Ions**

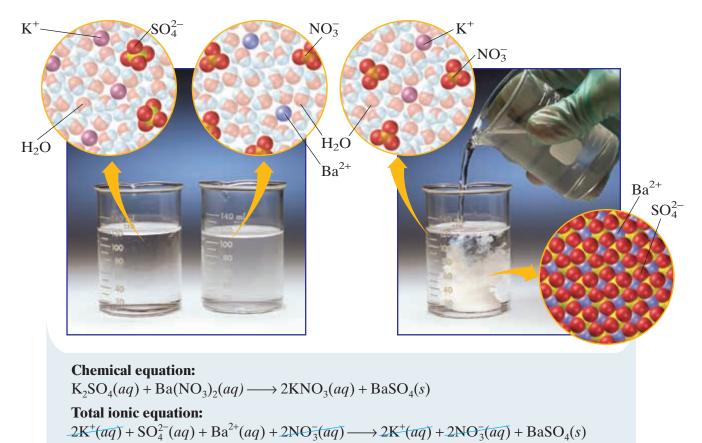
When two solutions are mixed, all of the ions are present in the combined solution. In many cases, some of the ions will react with each other. However, some ions do not react. These **spectator ions** remain unchanged in the solution as aqueous ions. In the equation above, the  $K^+$  and  $NO_3^-$  ions appear as aqueous ions both on the reactants' side and on the products' side. Because  $K^+$  and  $NO_3^-$  ions are spectator ions in the above reaction, they can be removed from the total ionic equation. What remains are the substances that do change during the reaction.

$$2\mathbf{K}^{+}(aq) + 2\mathbf{I}^{-}(aq) + \mathbf{Pb}^{2+}(aq) + 2\mathbf{NO}_{3}^{-}(aq) \longrightarrow \\ \mathbf{PbI}_{2}(s) + 2\mathbf{K}^{+}(aq) + 2\mathbf{NO}_{3}^{-}(aq)$$



#### spectator ions

ions that are present in a solution in which a reaction is taking place but that do not participate in the reaction



Net ionic equation:  $D = \frac{1}{2} \frac{1}$ 

 $SO_4^{2-}(aq) + Ba^{2+}(aq) \longrightarrow BaSO_4(s)$ 

#### **Writing Net Ionic Equations**

The substances that remain once the spectator ions are removed from the chemical equation make an equation that shows only the net change. This is called a *net ionic equation*. The one for the reaction of KI with  $Pb(NO_3)_2$  is shown below.

$$2I^{-}(aq) + Pb^{2+}(aq) \longrightarrow PbI_{2}(s)$$

**Figure 14** shows the process of determining the net ionic equation for another reaction.

The net ionic equation above is the same as the one for the reaction between NaI and  $Pb(ClO_3)_2$ . Both compounds are soluble, and their aqueous solutions contain iodide and lead(II) ions, which would form lead(II) iodide. So, the net change is the same.

Net ionic equations can also be used to describe displacement reactions. For example, Zn reacts with a solution of  $CuSO_4$  and displaces the copper ion,  $Cu^{2+}$ , as shown in the total ionic equation

$$\operatorname{Zn}(s) + \operatorname{Cu}^{2+}(aq) + \operatorname{SO}_{4}^{2-}(aq) \longrightarrow \operatorname{Cu}(s) + \operatorname{Zn}^{2+}(aq) + \operatorname{SO}_{4}^{2-}(aq)$$

Only the sulfate ion remains unchanged and is a spectator ion. Thus, the net ionic equation is as follows:

$$\operatorname{Zn}(s) + \operatorname{Cu}^{2+}(aq) \longrightarrow \operatorname{Cu}(s) + \operatorname{Zn}^{2+}(aq)$$

#### Figure 14

For the reaction of potassium sulfate with barium nitrate, the net ionic equation shows that aqueous barium and sulfate ions join to form solid, insoluble barium sulfate.

# SKILLS SKILLS

# Writing Net Ionic Equations

#### 1. List what you know.

- Identify each chemical described as a reactant or product.
- Identify the type of reaction taking place.

### 2. Write a balanced equation.

- Use the type of reaction to predict products, if necessary.
- Write a formula equation, and balance it. Include the physical state for each substance. Use the rules below with double-displacement reactions to determine whether a substance is an insoluble solid.

All compounds of Group 1 and  $NH_4^+$  are soluble.

All nitrates are soluble.

All halides, except those of  $Ag^+$  and  $Pb^{2+}$ , are soluble.

All sulfates, except those of Group 2,  $Ag^+$ , and  $Pb^{2+}$ , are soluble.

All carbonates, except those of Group 1 and  $NH_4^+$ , are insoluble.

#### 3. Write the total ionic equation.

- Write separated aqueous ions for each aqueous ionic substance in the chemical equation.
- Do not split up any substance that is a solid, liquid, or gas.

#### 4. Find the net ionic equation.

- Cancel out spectator ions, and write whatever remains as the net ionic equation.
- Double-check that the equation is balanced with respect to atoms and electric charge.

# **Check Atoms and Charge**

Balanced net ionic equations are no different than other equations in that the numbers and kinds of atoms must be the same on each side of the equation. However, you also need to check that the sum of the charges for the reactants equals the sum of the charges for the products. As an example, recall the net ionic equation from **Figure 14**.

$$\mathrm{SO}_4^{2-}(aq) + \mathrm{Ba}^{2+}(aq) \longrightarrow \mathrm{Ba}\mathrm{SO}_4(s)$$

One barium atom is on both sides of the equation, and one sulfate ion is on both sides of the equation. The sum of the charges is zero both in the reactants and in the products. Each side of a net ionic equation can have a net charge that is not zero. For example, the net ionic equation below has a net charge of 2+ on each side and is balanced.

$$\operatorname{Zn}(s) + \operatorname{Cu}^{2+}(aq) \longrightarrow \operatorname{Zn}^{2+}(aq) + \operatorname{Cu}(s)$$

# Section Review

# **UNDERSTANDING KEY IDEAS**

- **1.** Explain why the term *spectator ions* is used.
- **2.** What chemicals are present in a net ionic equation?
- **3.** Is the following a correct net ionic equation? Explain.

 $\operatorname{Na}^+(aq) + \operatorname{Cl}^-(aq) \longrightarrow \operatorname{NaCl}(aq)$ 

**4.** Identify the spectator ion(s) in the following reaction:

$$MgSO_4(aq) + 2AgNO_3(aq) \longrightarrow Ag_2SO_4(s) + Mg(NO_3)_2(aq)$$

**5.** Use the rules from **Skills Toolkit 4** to explain how to determine the physical states of the products in item 4.

# **PRACTICE PROBLEMS**

- **6.** Write a total ionic equation for each of the following unbalanced formula equations:
  - **a.**  $\operatorname{Br}_2(l) + \operatorname{NaI}(aq) \longrightarrow \operatorname{NaBr}(aq) + \operatorname{I}_2(s)$

**b.** 
$$Ca(OH)_2(aq) + HCl(aq) \rightarrow CaCl_2(aq) + H_2O(l)$$

**c.** 
$$Mg(s) + AgNO_3(aq) \rightarrow$$

 $Ag(s) + Mg(NO_3)_2(aq)$ 

**d.** 
$$\operatorname{AgNO}_3(aq) + \operatorname{KBr}(aq) \longrightarrow$$

 $AgBr(s) + KNO_3(aq)$ 

- e. Ni(s) + Pb(NO<sub>3</sub>)<sub>2</sub>(aq)  $\rightarrow$ Ni(NO<sub>3</sub>)<sub>2</sub>(aq) + Pb(s) f. Ca(s) + H<sub>2</sub>O(l)  $\rightarrow$  Ca(OH)<sub>2</sub>(aq) + H<sub>2</sub>(g)
- **7.** Identify the spectator ions, and write a net ionic equation for each reaction in item 6.

- **8.** Predict the products for each of the following reactions. If no reaction happens, write "no reaction." Write a total ionic equation for each reaction that does happen.
  - **a.**  $\operatorname{AuCl}_3(aq) + \operatorname{Ag}(s) \longrightarrow$
  - **b.** AgNO<sub>3</sub>(aq) + CaCl<sub>2</sub>(aq)  $\rightarrow$
  - **c.**  $Al(s) + NiSO_4(aq) \rightarrow$
  - **d.** Na(s) + H<sub>2</sub>O(l)  $\rightarrow$
  - **e.** AgNO<sub>3</sub>(aq) + NaCl(aq)  $\rightarrow$
- **9.** Identify the spectator ions, and write a net ionic equation for each reaction that happens in item 8.
- **10.** Write a total ionic equation for each of the following reactions:
  - **a.** silver nitrate + sodium sulfate
  - **b.** aluminum + nickel(II) iodide
  - **c.** potassium sulfate + calcium chloride
  - **d.** magnesium + copper(II) bromide
  - e. lead(II) nitrate + sodium chloride
- **11.** Identify the spectator ions, and write a net ionic equation for each reaction in item 10.

# **CRITICAL THINKING**

- **12.** Why is  $K^+$  always a spectator ion?
- **13.** Do net ionic equations always obey the rule of conservation of charge? Explain.
- Suppose a drinking-water supply contains Ba<sup>2+</sup>. Using solubility rules, write a net ionic equation for a double-displacement reaction that indicates how Ba<sup>2+</sup> might be removed.
- **15.** Explain why no reaction occurs if a doubledisplacement reaction has four spectator ions.
- **16.** Explain why more than one reaction can have the same net ionic equation. Provide at least two reactions that have the same net ionic equation.



# **CONSUMER FOCUS**

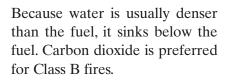
# Fire Extinguishers

A fire is a combustion reaction. Three things are needed for a combustion reaction: a fuel, oxygen, and an ignition source. If any one of these three is absent, combustion cannot occur. One goal in fighting a fire is to remove one or more of these parts. Many extinguishers are designed to cool the burning material (to hinder ignition) or to prevent air and oxygen from reaching it.

# **Types of Fires**

Each type of fire requires different firefighting methods. Class A fires involve solid fuels, such as wood. Class B fires involve a liquid or a gas, such as gasoline or natural gas. Class C fires involve the presence of a "live" electric circuit. Class D fires involve burning metals.

The type of extinguisher is keyed to the type of fire. Extinguishers for Class A fires often use water. The water cools the fuel so that it does not react as readily. The steam that is produced helps displace the oxygencontaining air around the fire. Carbon dioxide extinguishers can also be used. Because carbon dioxide is denser than air, it forms a layer underneath the air and cuts off the  $O_2$  supply. Water cannot be used on Class B fires.



# Dry Chemical Extinguishers

Class C fires involving a "live" electric circuit can also be extinguished by CO<sub>2</sub>. Water cannot be used because of the danger of electric shock. Some Class C fire extinguishers contain a dry chemical that smothers the fire by interrupting the chain reaction that is occurring. For example, a competing reaction may take place with the contents of the fire extinguisher and the intermediates of the reaction. Class C fire extinguishers usually contain compounds such as ammonium dihydrogen phosphate, NH<sub>4</sub>H<sub>2</sub>PO<sub>4</sub>, or sodium hydrogen carbonate, NaHCO<sub>3</sub>.



Finally, Class D fires involve burning metals. These fires cannot be extinguished with CO<sub>2</sub> or water because these compounds may react with some hot metals. For these fires, nonreactive dry powders are used to cover the metal and to keep it separate from oxygen. One kind of powder contains finely ground sodium chloride crystals mixed with a special polymer that allows the crystals to adhere to any surface, even a vertical one.

## Questions

- Identify the type of fire extinguisher available in your laboratory. On what classes of fires should it be used? Record the steps needed to use the fire extinguisher.
- Explain why a person whose clothing has caught fire is likely to make the situation worse by running. Explain why wrapping a person in a fire blanket can help extinguish the flames.



# CHAPTER HIGHLIGHTS

#### **KEY TERMS**

chemical reaction

chemical equation

#### KEY IDEAS

#### **SECTION ONE** Describing Chemical Reactions

- In a chemical reaction, atoms rearrange to form new substances.
- A chemical analysis is the only way to prove that a reaction has occurred.
- Symbols are used in chemical equations to identify the physical states of substances and the physical conditions during a chemical reaction.

#### **SECTION TWO** Balancing Chemical Equations

- A word equation is translated into a formula equation to describe the change of reactants into products.
- The masses, numbers, and types of atoms are the same on both sides of a balanced equation.
- Coefficients in front of the formulas of reactants and products are used to balance an equation. Subscripts cannot be changed.

#### SECTION THREE Classifying Chemical Reactions

- In a combustion reaction, a carbon-based compound reacts with oxygen to form carbon dioxide and water.
- In a synthesis reaction, two reactants form a single product.
- In a decomposition reaction, a single reactant forms two or more products.
- In a displacement reaction, an element displaces an element from a compound. The activity series is used to determine if a reaction will happen.
- In a double-displacement reaction, the ions of two compounds switch places such that two new compounds form. One of the products must be a solid, a gas, or a molecular compound, such as water, for a reaction to occur.

#### SECTION FOUR Writing Net Ionic Equations

- A total ionic equation shows all aqueous ions for a reaction.
- Spectator ions do not change during a reaction and can be removed from the total ionic equation.
- Net ionic equations show only the net change of a reaction and are the best way to describe displacement and double-displacement reactions.

#### KEY SKILLS

spectator ions

**Balancing an Equation** Skills Toolkit 1 p. 268 Sample Problem A p. 269

**The Odd-Even Technique** Sample Problem B p. 271 **Polyatomic lons as a Group** Sample Problem C p. 273

**Predicting Products** Sample Problem D p. 279 Skills Toolkit 3 p. 284 **Determining Products by Using the Activity Series** Skills Toolkit 2 p. 281 Sample Problem E p. 282 Writing Net Ionic Equations Skills Toolkit 4 p. 288

coefficient

combustion reaction synthesis reaction decomposition reaction activity series double-displacement reaction



# **USING KEY TERMS**

- **1.** Describe the relationship between a synthesis reaction and a decomposition reaction.
- **2.** How does a coefficient in front of a formula affect the number of each type of atom in the formula?
- **3.** Define each of the following terms:
  - a. decomposition reaction
  - **b.** double-displacement reaction
  - **c.** spectator ions
  - **d.** activity series
- **4.** How does a coefficient differ from a subscript?
- **5.** Give an example of a word equation, a formula equation, and a chemical equation.

# **UNDERSTANDING KEY IDEAS**

#### **Describing Chemical Reactions**

- **6.** A student writes the following statement in a lab report: "During the reaction, the particles of the reactants are lost. The reaction creates energy and particles of the products."
  - **a.** Explain the scientific inaccuracies in the student's statement.
  - **b.** How could the student correct the inaccurate statement?
- **7.** Write an unbalanced chemical equation for each of the following.
  - **a.** Aluminum reacts with oxygen to produce aluminum oxide.
  - **b.** Phosphoric acid, H<sub>3</sub>PO<sub>4</sub>, is produced through the reaction between tetraphosphorus decoxide and water.

- **8.** Write the symbol used in a chemical equation to represent each of the following:
  - **a.** an aqueous solution
  - **b.** heated
  - **c.** a reversible reaction
  - **d.** a solid
  - e. at a temperature of 25°C
- **9.** Write an unbalanced formula equation for each of the following. Include symbols for physical states in the equation.
  - **a.** solid zinc sulfide + oxygen gas  $\rightarrow$ solid zinc oxide + sulfur dioxide gas
  - b. aqueous hydrochloric acid + solid magnesium hydroxide → aqueous magnesium chloride + liquid water
- Calcium oxide, CaO, is an ingredient in cement mixes. When water is added, the mixture warms up and calcium hydroxide, Ca(OH)<sub>2</sub>, forms.
  - **a.** Is there any evidence of a chemical reaction?
  - **b.** In the reaction above, how can you prove that a chemical reaction has taken place?
- **11.** Evaporating ocean water leaves a mixture of salts. Is this a chemical change? Explain.
- **12.** Translate the following chemical equation into a sentence:

 $CH_4(g) + 2O_2(g) \longrightarrow CO_2(g) + 2H_2O(g)$ 

#### **Balancing Chemical Equations**

- **13.** How does the process of balancing an equation illustrate the law of conservation of mass?
- **14.** In balancing a chemical equation, why can you change coefficients, but not subscripts?

15. The white paste that lifeguards rub on their nose to prevent sunburn contains zinc oxide, ZnO(*s*), as an active ingredient. Zinc oxide is produced by burning zinc sulfide.

 $2\text{ZnS}(s) + 3\text{O}_2(g) \longrightarrow 2\text{ZnO}(s) + 2\text{SO}_2(g)$ 

- **a.** What is the coefficient for sulfur dioxide?
- **b.** What is the subscript for oxygen gas?
- c. How many atoms of oxygen react?
- **d.** How many atoms of oxygen appear in the total number of sulfur dioxide molecules?

#### **Classifying Chemical Reactions**

- **16.** What are some of the characteristics of each of these five common chemical reactions?
  - **a.** combustion
  - **b.** synthesis
  - **c.** decomposition
  - **d.** displacement
  - e. double-displacement
- **17.** What is an activity series?
- **18.** When would a displacement reaction cause no reaction?
- **19.** What must form in order for a double-displacement reaction to occur?
- **20.** What are the products of the complete combustion of a hydrocarbon?

#### Writing Net Ionic Equations

- **21.** How do total and net ionic equations differ?
- **22.** Which ions in a total ionic equation are called *spectator ions*? Why?
- **23.** Explain why a net ionic equation is the best way to represent a double-displacement reaction.
- 24. The saline solution used to soak contact lenses is primarily NaCl dissolved in water. Which of the following ways to represent the solution is *not* correct?
  - **a.** NaCl(aq)
  - **b.** NaCl(s)

**c.** 
$$Na^+(aq) + Cl^-(aq)$$

- **25.** How should each of the following substances be represented in a total ionic equation?
  - **a.** KCl(*aq*)
  - **b.**  $H_2O(l)$
  - **c.**  $Cu(NO_3)_2(aq)$
  - **d.**  $\operatorname{AgCl}(s)$

# **PRACTICE PROBLEMS**



#### **Sample Problem A Balancing an Equation**

- **26.** Balance each of the following:
  - **a.**  $H_2 + Cl_2 \longrightarrow HCl$
  - **b.**  $Al + Fe_2O_3 \longrightarrow Al_2O_3 + Fe$
  - **c.**  $Ba(ClO_3)_2 \longrightarrow BaCl_2 + O_2$
  - **d.**  $Cu + HNO_3 \rightarrow Cu(NO_3)_2 + NO + H_2O$
- **27.** Write a balanced equation for each of the following:
  - **a.** iron(III) oxide + magnesium  $\rightarrow$

magnesium oxide + iron

**b.** nitrogen dioxide + water  $\rightarrow$ 

nitric acid + nitrogen monoxide

**c.** silicon tetrachloride + water  $\rightarrow$ silicon dioxide + hydrochloric acid

#### Sample Problem B The Odd-Even Technique

- **28.** Balance each of the following: **a.** Fe +  $O_2 \rightarrow Fe_2O_3$ 
  - **b.**  $H_2O_2 \rightarrow H_2O + O_2$ **c.**  $C_8H_{18} + O_2 \rightarrow CO_2 + H_2O$
  - **d.** Al +  $F_2 \rightarrow AlF_3$
- 29. Write a balanced equation for each of the following:
  a. propanol (C<sub>3</sub>H<sub>7</sub>OH) + oxygen →

carbon dioxide + water **b.** aluminum + iron(II) nitrate  $\rightarrow$ aluminum nitrate + iron **c.** lead(IV) oxide  $\rightarrow$  lead(II) oxide + oxygen

#### Sample Problem C Polyatomic Ions as a Group

**30.** Balance each of the following: **a.**  $Zn + Pb(NO_3)_2 \rightarrow Pb + Zn(NO_3)_2$  **b.**  $H_2C_2O_4 + NaOH \rightarrow Na_2C_2O_4 + H_2O$ **c.**  $Al + CuSO_4 \rightarrow Al_2(SO_4)_3 + Cu$ 

- **31.** Write a balanced equation for each of the following:
  - **a.** copper(II) sulfate + ammonium sulfide  $\rightarrow$  copper(II) sulfide + ammonium sulfate
  - **b.** nitric acid + barium hydroxide  $\rightarrow$
  - water + barium nitrate c. barium chloride + phosphoric acid  $\rightarrow$ 
    - barium phosphate + hydrochloric acid

#### **Sample Problem D Predicting Products**

**32.** Complete and balance the equation for each of the following synthesis reactions.

<b>a.</b> $Zn + O_2 \rightarrow$	<b>c.</b> $Cl_2 + K \longrightarrow$
<b>b.</b> $F_2 + Mg \rightarrow$	<b>d.</b> $H_2 + I_2 \rightarrow$

**33.** Complete and balance the equation for the decomposition of each of the following.

a. HgO→	<b>c.</b> AgCl $\rightarrow$
<b>b.</b> $H_2O \rightarrow$	<b>d.</b> KOH $\rightarrow$

- **34.** Complete and balance the equation for the complete combustion of each of the following.
  - **a.**  $C_3H_6$  **c.**  $CH_3OH$ **b.**  $C_5H_{12}$  **d.**  $C_{12}H_{22}O_{11}$
- **35.** Each of the following reactions is a synthesis, decomposition, or combustion reaction. For each reaction, determine the type of reaction and complete and balance the equation.
  - **a.**  $C_3H_8 + O_2 \rightarrow$
  - **b.** Na<sub>2</sub>CO<sub>3</sub> $\rightarrow$
  - **c.**  $Ba(OH)_2 \rightarrow$
  - **d.**  $C_2H_5OH + O_2 \rightarrow$

# **Sample Problem E** Determining Products by Using the Activity Series

- **36.** Using the activity series in **Appendix A**, predict whether each of the possible reactions listed below will occur. For the reactions that will occur, write the products and balance the equation.
  - **a.** Mg(s) + CuCl<sub>2</sub>(aq)  $\rightarrow$

**b.** 
$$Pb(NO_3)_2(aq) + Zn(s) \rightarrow$$

- **c.**  $KI(aq) + Cl_2(g) \rightarrow$
- **d.**  $\operatorname{Cu}(s) + \operatorname{FeSO}_4(aq) \longrightarrow$

- **37.** Using the activity series in **Appendix A**, predict whether each of the possible reactions listed below will occur. For the reactions that will occur, write the products and balance the equation.
  - **a.**  $H_2O(l) + Ba(s) \longrightarrow$

**b.** 
$$Ca(s) + O_2(g) - \frac{1}{2}$$

**c.**  $O_2(g) + Au(s) \longrightarrow$ 

#### Skills Toolkit 3 Identifying Reactions and Predicting Products

- **38.** Identify the type of reaction for each of the following. Then, predict products for the reaction and balance the equation. If no reaction occurs, write "no reaction."
  - **a.**  $C_2H_6 + O_2 \rightarrow$
  - **b.**  $H_2SO_4 + Al \longrightarrow$
  - c.  $N_2 + Mg \longrightarrow$
  - **d.** Na<sub>2</sub>CO<sub>3</sub> $\rightarrow$
  - e.  $Mg(NO_3)_2 + Na_2SO_4 \longrightarrow$
- **39.** Identify the type of reaction for each of the following. Then, predict products for the reaction, and balance the equation. If no reaction occurs, write "no reaction."
  - **a.** water + lithium  $\rightarrow$
  - **b.** silver nitrate + hydrochloric acid  $\rightarrow$
  - **c.** hydrogen iodide  $\rightarrow$
- 40. Identify the type of reaction for each of the following. Then, predict products for the reaction, and balance the equation. If no reaction occurs, write "no reaction."
  a. ethanol (C<sub>2</sub>H<sub>5</sub>OH) + oxygen →
  b. nitric acid + lithium hydroxide →
  c. lead(II) nitrate + sodium carbonate →

## Skills Toolkit 4 Writing Net Ionic Equations

41. Write a total ionic equation and a net ionic equation for each of the following reactions.
a. HCl(aq) + NaOH(aq) →

$$\operatorname{NaCl}(aq) + \operatorname{H}_2\operatorname{O}(l)$$
  
**b.** Mg(s) + 2HCl(aq)  $\longrightarrow$  MgCl<sub>2</sub>(aq) + H<sub>2</sub>(g)

**c.** 
$$CdCl_2(aq) + Na_2CO_3(aq) \rightarrow 2NaCl(aq) + CdCO_3(s)$$

**42.** Identify the spectator ions in each reaction in item 41.

- **43.** Predict the products and write a net ionic equation for each of the following reactions. If no reaction occurs, write "no reaction."
  - **a.**  $K_2CO_3(aq) + CaCl_2(aq) \rightarrow$
  - **b.**  $Na_2SO_4(aq) + AgNO_3(aq) \rightarrow$
  - **c.**  $NH_4Cl(aq) + AgNO_3(aq) \rightarrow$
  - **d.**  $Pb(s) + ZnCl_2(aq) \rightarrow$
- **44.** Identify the spectator ions in each reaction in item 43.

# **MIXED REVIEW**

**45.** Balance the following equations. **a.**  $\operatorname{CaH}_2(s) + \operatorname{H}_2O(l) \longrightarrow$   $\operatorname{Ca}(OH)_2(aq) + \operatorname{H}_2(g)$ **b.**  $\operatorname{CH}_3\operatorname{CH}_2\operatorname{CCH}(g) + \operatorname{Br}_2(l) \longrightarrow$ 

 $CH_3CH_2CBr_2CHBr_2(l)$ c.  $Pb^{2+}(aq) + OH^{-}(aq) \rightarrow Pb(OH)_2(s)$ 

- **d.**  $NO_2(g) + H_2O(l) \rightarrow HNO_3(aq) + NO(g)$
- **a.**  $\operatorname{NO}_2(g) + \operatorname{H}_2O(l) \longrightarrow \operatorname{HNO}_3(aq) + \operatorname{NO}(g)$
- **46.** Write and balance each of the following equations, and then identify each equation by type.
  - **a.** hydrogen + iodine  $\rightarrow$  hydrogen iodide
  - **b.** lithium + water  $\rightarrow$

lithium hydroxide + hydrogen

- **c.** mercury(II) oxide  $\rightarrow$  mercury + oxygen
- **d.** copper + chlorine  $\rightarrow$  copper(II) chloride
- **47.** Write a balanced equation, including all of the appropriate notations, for each of the following reactions.
  - **a.** Steam reacts with solid carbon to form the gases carbon monoxide and hydrogen.
  - **b.** Heating ammonium nitrate in aqueous solution forms dinitrogen monoxide gas and liquid water.
  - **c.** Nitrogen dioxide gas forms from the reaction of nitrogen monoxide gas and oxygen gas.
- **48.** Methanol,  $CH_3OH$ , is a clean-burning fuel.
  - **a.** Write a balanced chemical equation for the synthesis of methanol from carbon monoxide and hydrogen gas.
  - **b.** Write a balanced chemical equation for the complete combustion of methanol.

**49.** Use the activity series to predict whether the following reactions are possible. Explain your answers

**a.** Ni(s) + MgSO<sub>4</sub>(aq) 
$$\rightarrow$$
  
NiSO<sub>4</sub>(aq) + Mg(s)  
**b.** 3Mg(s) + Al<sub>2</sub>(SO<sub>4</sub>)<sub>3</sub>(aq)  $\rightarrow$   
3MgSO<sub>4</sub>(aq) + 2Al(s)  
**c.** Pb(s) + 2H<sub>2</sub>O(l)  $\rightarrow$   
Pb(OH)<sub>2</sub>(aq) + H<sub>2</sub>(g)

- **50.** Write the balanced equation for each of the following:
  - **a.** the complete combustion of propane gas,  $C_3H_8$
  - **b.** the decomposition of magnesium carbonate
  - **c.** the synthesis of platinum(IV) fluoride from platinum and fluorine gas
  - **d.** the reaction of zinc with lead(II) nitrate
- 51. Predict the products for each of the following reactions. Write a total ionic equation and a net ionic equation for each reaction. If no reaction occurs, write "no reaction."
  - **a.**  $Li_2CO_3(aq) + BaBr_2(aq) \rightarrow$
  - **b.**  $Na_2SO_4(aq) + Sr(NO_3)_2(aq) \rightarrow$
  - **c.** Al(s) + NiCl<sub>2</sub>(aq)  $\rightarrow$
  - **d.**  $K_2CO_3(aq) + FeCl_3(aq) \rightarrow$
- **52.** Identify the spectator ions in each reaction in item 51.

# **CRITICAL THINKING**

- **53.** The following equations are incorrect in some way. Identify and correct each error, and then balance each equation.
  - **a.**  $Li + O_2 \longrightarrow LiO_2$
  - **b.**  $MgCO_3 \rightarrow Mg + C + 3O_2$
  - **c.** NaI + Cl<sub>2</sub>  $\longrightarrow$  NaCl + I
  - **d.**  $AgNO_3 + CaCl_2 \longrightarrow Ca(NO_3) + AgCl_2$
  - **e.**  $3Mg + 2FeBr_3 \longrightarrow Fe_2Mg_3 + 3Br_2$
- **54.** Although cesium is not listed in the activity series in this chapter, predict where cesium would appear based on its position in the periodic table.

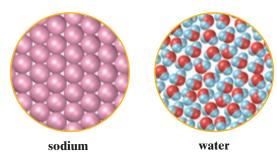
**55.** Create an activity series for the hypothetical elements A, J, Q, and Z by using the reaction information provided below.

```
\begin{array}{c} A + ZX \longrightarrow AX + Z \\ J + ZX \longrightarrow \text{no reaction} \\ Q + AX \longrightarrow QX + A \end{array}
```

- **56.** When wood burns, the ash weighs much less than the original wood did. Explain why the law of conservation of mass is not violated in this situation.
- **57.** Write the total and net ionic equations for the reaction in which the antacid  $Al(OH)_3$  neutralizes the stomach acid HCl. Identify the type of reaction.
  - **a.** Identify the spectator ions in this reaction.
  - **b.** What would be the advantages of using  $Al(OH)_3$  as an antacid rather than NaHCO<sub>3</sub>, which undergoes the following reaction with stomach acid?

 $NaHCO_{3}(aq) + HCl(aq) \longrightarrow$  $NaCl(aq) + H_{2}O(l) + CO_{2}(g)$ 

**58.** The images below represent the reactants of a chemical reaction. Study the images, then answer the items that follow.



- **a.** Write a balanced chemical equation for the reaction that shows the states of all substances.
- **b.** What type of reaction is this?

# **ALTERNATIVE ASSESSMENT**

- **59.** Using the materials listed below, describe a procedure that would enable you to organize the metals in order of reactivity. The materials are pieces of aluminum, chromium, and magnesium and solutions of aluminum chloride, chromium(III) chloride, and magnesium chloride.
- **60.** Design an experiment for judging the value and efficacy of different antacids. Include NaHCO<sub>3</sub>, Mg(OH)<sub>2</sub>, CaCO<sub>3</sub>, and Al(OH)<sub>3</sub> in your tests. Discover which one neutralizes the most acid and what byproducts form. Show your experiment to your teacher. If your experiment is approved, obtain the necessary chemicals from your teacher and test your procedure.
- **61.** For one day, record situations that suggest that a chemical change has occurred. Identify the reactants and the products, and state whether there is proof of a chemical reaction. Classify each of the chemical reactions according to the five common reaction types discussed in the chapter.
- **62.** Research safety tips for dealing with fires. Create a poster or brochure about fire safety in which you explain both these tips and their basis in science.
- **63.** Many products are labeled "biodegradable." Choose several biodegradable items on the market, and research the decomposition reactions that occur. Take into account any special conditions that must occur for the substance to biodegrade. Present your information to the class to help inform the students about which products are best for the environment.

# **CONCEPT MAPPING**

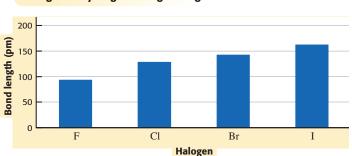


**64.** Use the following terms to create a concept map: *a synthesis reaction, a decomposition reaction, coefficients, a chemical reaction, and a chemical equation.* 

# FOCUS ON GRAPHING

Study the graph below, and answer the questions that follow. For help in interpreting graphs, see Appendix B, "Study Skills for Chemistry."

- **65.** Which halogen has the shortest single bond with hydrogen?
- **66.** What is the difference in length between an H–Br bond and an H–I bond?
- **67.** Describe the trend in bond length as you move down the elements in Group 17 on the periodic table.
- **68.** Based on this graph, what conclusion can be drawn about the relative sizes of halogen atoms? Could you draw the same conclusion if an atom of an element other than hydrogen was bonded to an atom of each halogen?



#### Length of Hydrogen-Halogen Single Bond



#### **69. Graphing Calculator**

**Least Common Multiples** When writing chemical formulas or balancing a chemical equation, being able to identify the least common multiple of a set of numbers can often help. Your graphing calculator has a least common multiple function that can compare two numbers. On a TI-83 Plus or similar graphing calculator, press MATH  $\geq 8$ . The screen should read "lcm(." Next, enter one number and then a comma followed by the other number and a closing parenthesis. Press ENTER, and the calculator will show the least common multiple of the pair you entered.

Use this function as needed to find the answers to the following questions.

**a.** Tin(IV) sulfate contains Sn<sup>4+</sup> and SO<sub>4</sub><sup>2-</sup> ions. Use the least common multiple of 2 and 4 to determine the empirical formula for this compound.

- **b.** Aluminum ferrocyanide contains  $Al^{3+}$  ions and  $Fe(CN)_6^{4-}$  ions. Use the least common multiple of 3 and 4 to determine the empirical formula for this compound.
- **c.** Balance the following **unbalanced** equation.

**d.** Balance the following **unbalanced** equation.

$$\underline{\text{KMnO}}_{4}(aq) + \underline{\text{MnCl}}_{2}(aq) + 2\text{H}_{2}\text{O}(l) \rightarrow \underline{\text{MnO}}_{2}(s) + 4\text{HCl}(aq) + 2\text{KCl}(aq)$$

**e.** The combustion of octane,  $C_8H_{18}$ , and oxygen,  $O_2$ , is one of many reactions that occur in a car's engine. The products are  $CO_2$  and  $H_2O$ . Balance the equation for the combustion reaction. (Hint: Balance oxygen last, and use the least common multiple of the number of oxygen atoms on the products' side and on the reactants' side to help balance the equation.)

# **STANDARDIZED TEST PREP**



# **UNDERSTANDING CONCEPTS**

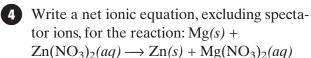
Directions (1-3): For each question, write on a separate sheet of paper the letter of the correct answer.

- What type of chemical reaction involves the exchange of the ions of two compounds in an aqueous solution to form two new compounds?
  - **A.** synthesis reaction
  - **B.** decomposition reaction
  - **C.** single-displacement reaction
  - **D.** double-displacement reaction
- 2 Which of these sentences correctly states the law of conservation of mass?
  - **F.** In a chemical reaction, the mass of the products cannot exceed the mass of the reactants.
  - **G.** In a chemical reaction, the mass of the products is always equal to the mass of the reactants.
  - **H.** In a chemical reaction, the mass of the products is always less than the mass of the reactants.
  - **I.** In a chemical reaction, the mass of the products is always greater than the mass of the reactants.

3 Of these reaction types, which has only one reactant?

- **A.** decomposition **C.** oxidation
- **B.** displacement
- **D.** synthesis

## Directions (4-6): For each question, write a short response.



**5** Differentiate between formula equations and balanced chemical equations.

6 Write a balanced equation for this reaction: iron(III) nitrate + lithium hydroxide  $\rightarrow$ lithium nitrate + iron(III) hydroxide

# **READING SKILLS**

Directions (7–9): Read the passage below. Then answer the questions.

A student places a strip of pure magnesium metal into a test tube containing a dilute solution of hydrochloric acid (hydrogen chloride dissolved in water). As the magnesium disappears, bubbles of a colorless gas form and the test tube becomes hot to the touch. If a lit match is placed near the top of the test tube, the gas that has been generated burns.

7 What evidence is there that a chemical reaction has occurred?

- 8 Based on the substances present in the reaction, what is the most likely identity of the reaction product that burns in air?
  - **F.** hydrogen
  - **G.** magnesium
  - **H.** oxygen
  - I. oxygen and hydrogen mixture

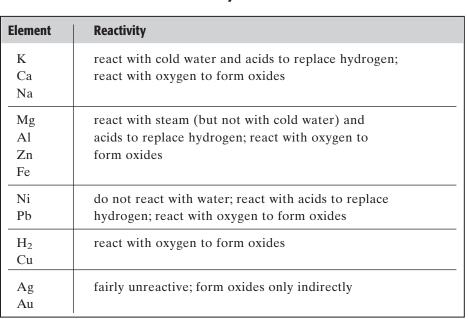
9 Which of these equations is a balanced chemical equation for the reaction described above?

- A.  $Mg(s) + HCl(aq) \rightarrow MgCl_2(aq) + H_2(g) +$ energy
- **B.** Mg(s) + 2HCl(aq) + energy  $\rightarrow$  $MgCl_2(aq) + H_2(g)$
- **C.** Mg(s) + 2HCl(aq)  $\rightarrow$  MgCl<sub>2</sub>(aq) + H<sub>2</sub>(g) + energy
- **D.**  $2Mg(s) + 2HCl(aq) \rightarrow 2MgCl_2(aq) +$  $H_2(g)$  + energy

# **INTERPRETING GRAPHICS**

## Directions (10-12): For each question below, record the correct answer on a separate sheet of paper.

The table below shows the reactivity of selected elements. Use it to answer questions 10 through 12.



#### **Activity Series**



10 Which of these elements will produce a flammable product when placed in water at room temperature?

- F. aluminum
- **G.** silver
- **H.** sodium
- L zinc

11 Which of these combinations is **most** likely to cause a displacement reaction?

- **A.** a zinc strip placed in a solution of aluminum chloride
- **B.** a nickel strip placed in a solution of calcium chloride
- **C.** a silver strip placed in a solution of potassium hydroxide
- **D.** an aluminum strip placed in a solution of copper chloride

12 What determines the order of the elements in the activity series?

- **F.** increasing atomic number
- **G.** increasing electronegativity
- **H.** increasing ionization energy
- **I.** experimentally determined reactivity



If a question involves a chemical reaction. write out all of the reactants and products before answering the question.

# CHAPTER



o play a standard game of chess, each side needs the proper number of pieces and pawns. Unless you find all of them—a king, a queen, two bishops, two knights, two rooks, and eight pawns—you cannot start the game. In chemical reactions, if you do not have every reactant, you will not be able to start the reaction. In this chapter you will look at amounts of reactants present and calculate the amounts of other reactants or products that are involved in the reaction.

# START-UPACTIVITY

# All Used Up

# PROCEDURE

- **1.** Use a **balance** to find the mass of **8 nuts** and the mass of **5 bolts**.
- Attach 1 nut (N) to 1 bolt (B) to assemble a nut-bolt (NB) model. Make as many NB models as you can. Record the number of models formed, and record which material was used up. Take the models apart.
- Attach 2 nuts to 1 bolt to assemble a nut-nut-bolt (N<sub>2</sub>B) model. Make as many N<sub>2</sub>B models as you can. Record the number of models formed, and record which material was used up. Take the models apart.

## **ANALYSIS**

- **1.** Using the masses of the starting materials (the nuts and the bolts), could you predict which material would be used up first? Explain.
- **2.** Write a balanced equation for the "reaction" that forms NB. How can this equation help you predict which component runs out?
- **3.** Write a balanced equation for the "reaction" that forms N<sub>2</sub>B. How can this equation help you predict which component runs out?
- **4.** If you have 18 bolts and 26 nuts, how many models of NB could you make? of N<sub>2</sub>B?

# **Pre-Reading Questions**

- A recipe calls for one cup of milk and three eggs per serving. You quadruple the recipe because you're expecting guests. How much milk and eggs do you need?
- 2 A bicycle mechanic has 10 frames and 16 wheels in the shop. How many complete bicycles can he assemble using these parts?
  - **b** List at least two conversion factors that relate to the mole.



#### **SECTION 1**

Calculating Quantities in Reactions

## **SECTION 2**

Limiting Reactants and Percentage Yield

# SECTION 3 Stoichiometry and Cars

### **SECTION**

# Calculating Quantities in Reactions

**Key Terms** 

stoichiometry

#### **O**BJECTIVES

- **Use** proportional reasoning to determine mole ratios from a balanced chemical equation.
- **Explain** why mole ratios are central to solving stoichiometry problems.
- **Solve** stoichiometry problems involving mass by using molar mass.
- **Solve** stoichiometry problems involving the volume of a substance by using density.
- **Solve** stoichiometry problems involving the number of particles of a substance by using Avogadro's number.

# **Balanced Equations Show Proportions**

If you wanted homemade muffins, like the ones in **Figure 1**, you could make them yourself—if you had the right things. A recipe for muffins shows how much of each ingredient you need to make 12 muffins. It also shows the proportions of those ingredients. If you had just a little flour on hand, you could determine how much of the other things you should use to make great muffins. The proportions also let you adjust the amounts to make enough muffins for all your classmates.

A balanced chemical equation is very similar to a recipe in that the coefficients in the balanced equation show the proportions of the reactants and products involved in the reaction. For example, consider the reaction for the synthesis of water.

$$2H_2 + O_2 \rightarrow 2H_2O$$

On a very small scale, the coefficients in a balanced equation represent the numbers of particles for each substance in the reaction. For the equation above, the coefficients show that two molecules of hydrogen react with one molecule of oxygen and form two molecules of water.

Calculations that involve chemical reactions use the proportions from balanced chemical equations to find the quantity of each reactant and product involved. As you learn how to do these calculations in this section, you will assume that each reaction goes to completion. In other words, all of the given reactant changes into product. For each problem in this section, assume that there is more than enough of all other reactants to completely react with the reactant given. Also assume that every reaction happens perfectly, so that no product is lost during collection. As you will learn in the next section, this usually is not the case.

#### Figure 1

In using a recipe to make muffins, you are using proportions to determine how much of each ingredient is needed.



## **Relative Amounts in Equations Can Be Expressed in Moles**

Just as you can interpret equations in terms of particles, you can interpret them in terms of moles. The coefficients in a balanced equation also represent the moles of each substance. For example, the equation for the synthesis of water shows that 2 mol  $H_2$  react with 1 mol  $O_2$  to form 2 mol  $H_2O$ . Look at the equation below.

 $2C_8H_{18} + 25O_2 \rightarrow 16CO_2 + 18H_2O$ 

This equation shows that 2 molecules  $C_8H_{18}$  react with 25 molecules  $O_2$  to form 16 molecules  $CO_2$  and 18 molecules  $H_2O$ . And because Avogadro's number links molecules to moles, the equation also shows that 2 mol  $C_8H_{18}$  react with 25 mol  $O_2$  to form 16 mol  $CO_2$  and 18 mol  $H_2O$ .

In this chapter you will learn to determine how much of a reactant is needed to produce a given quantity of product, or how much of a product is formed from a given quantity of reactant. The branch of chemistry that deals with quantities of substances in chemical reactions is known as **stoichiometry**.

# The Mole Ratio Is the Key

If you normally buy a lunch at school each day, how many times would you need to "brown bag" it if you wanted to save enough money to buy a CD player? To determine the answer, you would use the units of dollars to bridge the gap between a CD player and school lunches. In stoichiometry problems involving equations, the unit that bridges the gap between one substance and another is the mole.

The coefficients in a balanced chemical equation show the relative numbers of moles of the substances in the reaction. As a result, you can use the coefficients in conversion factors called *mole ratios*. Mole ratios bridge the gap and can convert from moles of one substance to moles of another, as shown in **Skills Toolkit 1**.



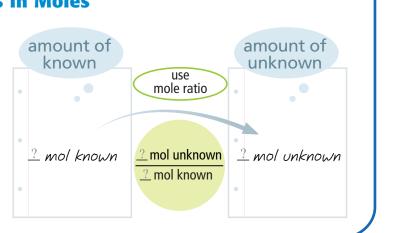
#### stoichiometry

SKILLS

the proportional relationship between two or more substances during a chemical reaction

# **Converting Between Amounts in Moles**

- **1.** Identify the amount in moles that you know from the problem.
- **2.** Using coefficients from the balanced equation, set up the mole ratio with the known substance on bottom and the unknown substance on top.
- **3.** Multiply the original amount by the mole ratio.



# SAMPLE PROBLEM A

# **Using Mole Ratios**

Consider the reaction for the commercial preparation of ammonia.

 $N_2 + 3H_2 \rightarrow 2NH_3$ 

How many moles of hydrogen are needed to prepare 312 moles of ammonia?

## Gather information.

- amount of  $NH_3 = 312 \text{ mol}$
- amount of  $H_2 = ? mol$
- From the equation:  $3 \mod H_2 = 2 \mod NH_3$ .

# PRACTICE



Calculate the amounts requested if 1.34 mol  $H_2O_2$  completely react according to the following equation.

 $2H_2O_2 \rightarrow 2H_2O + O_2$ 

**a.** moles of oxygen formed **b.** moles of water formed

<sup>2</sup> Calculate the amounts requested if 3.30 molFe<sub>2</sub>O<sub>3</sub> completely react according to the following equation.

 $Fe_2O_3 + 2Al \rightarrow 2Fe + Al_2O_3$ **a.** moles of aluminum needed **b.** moles of iron formed **c.** moles of aluminum oxide formed

#### 2 Plan your work.

The mole ratio must cancel out the units of mol  $NH_3$  given in the problem and leave the units of mol  $H_2$ . Therefore, the mole ratio is

$$\frac{3 \text{ mol } H_2}{2 \text{ mol } NH_3}$$

#### **3** Calculate.

? mol H<sub>2</sub> = 312 mol NH<sub>3</sub> × 
$$\frac{3 \text{ mol H}_2}{2 \text{ mol NH}_3}$$
 =

 $468 \ mol \ H_2$ 

#### 4 Verify your result.

- The answer is larger than the initial number of moles of ammonia. This is expected, because the conversion factor is greater than one.
- The number of significant figures is correct because the coefficients 3 and 2 are considered to be exact numbers.

#### **PRACTICE HINT**

The mole ratio must always have the unknown substance on top and the substance given in the problem on bottom for units to cancel correctly.

# **Getting into Moles and Getting out of Moles**

Substances are usually measured by mass or volume. As a result, before using the mole ratio you will often need to convert between the units for mass and volume and the unit *mol*. Yet each stoichiometry problem has the step in which moles of one substance are converted into moles of a second substance using the mole ratio from the balanced chemical equation. Follow the steps in **Skills Toolkit 2** to understand the process of solving stoichiometry problems.

The thought process in solving stoichiometry problems can be broken down into three basic steps. First, change the units you are given into moles. Second, use the mole ratio to determine moles of the desired substance. Third, change out of moles to whatever unit you need for your final answer. And if you are given moles in the problem or need moles as an answer, just skip the first step or the last step! As you continue reading, you will be reminded of the conversion factors that involve moles.

# SKILLS

# **Solving Stoichiometry Problems**

You can solve all types of stoichiometry problems by following the steps outlined below.

# 1. Gather information.

- If an equation is given, make sure the equation is balanced. If no equation is given, write a balanced equation for the reaction described.
- Write the information provided for the given substance. If you are not given an amount in moles, determine the information you need to change the given units into moles and write it down.
- Write the units you are asked to find for the unknown substance. If you are not asked to find an amount in moles, determine the information you need to change moles into the desired units, and write it down.
- Write an equality using substances and their coefficients that shows the relative amounts of the substances from the balanced equation.

# 2. Plan your work.

- Think through the three basic steps used to solve stoichiometry problems: change to moles, use the mole ratio, and change out of moles. Know which conversion factors you will use in each step.
- Write the mole ratio you will use in the form:

moles of unknown substance moles of given substance

# 3. Calculate.

- Write a question mark with the units of the answer followed by an equals sign and the quantity of the given substance.
- Write the conversion factors including the mole ratio—in order so that you change the units of the given substance to the units needed for the answer.
- Cancel units and check that the remaining units are the required units of the unknown substance.
- When you have finished your calculations, round off the answer to the correct number of significant figures. In the examples in this book, only the final answer is rounded off.
- Report your answer with correct units and with the name or formula of the substance.

# 4. Verify your result.

- Verify your answer by estimating. You could round off the numbers in the setup in step 3 and make a quick calculation. Or you could compare conversion factors in the setup and decide whether the answer should be bigger or smaller than the initial value.
- Make sure your answer is reasonable. For example, imagine that you calculate that 725 g of a reactant is needed to form 5.3 mg (0.0053 g) of a product. The large difference in these quantities should alert you that there may be an error and that you should double-check your work.

#### Figure 2

These tanks store ammonia for use as fertilizer. Stoichiometry is used to determine the amount of ammonia that can be made from given amounts of  $H_2$ and  $N_2$ .



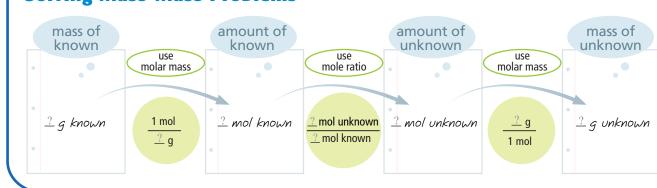
# **Problems Involving Mass, Volume, or Particles**

**Figure 2** shows a few of the tanks used to store the millons of metric tons of ammonia made each year in the United States. Stoichiometric calculations are used to determine how much of the reactants are needed and how much product is expected. However, the calculations do not start and end with moles. Instead, other units, such as liters or grams, are used. Mass, volume, or number of particles can all be used as the starting and ending quantities of stoichiometry problems. Of course, the key to each of these problems is the mole ratio.

## For Mass Calculations, Use Molar Mass

The conversion factor for converting between mass and amount in moles is the molar mass of the substance. The molar mass is the sum of atomic masses from the periodic table for the atoms in a substance. **Skills Toolkit 3** shows how to use the molar mass of each substance involved in a stoichiometry problem. Notice that the problem is a three-step process. The mass in grams of the given substance is converted into moles. Next, the mole ratio is used to convert into moles of the desired substance. Finally, this amount in moles is converted into grams.

# 



# **Solving Mass-Mass Problems**

# SAMPLE PROBLEM B

# **Problems Involving Mass**

What mass of  $NH_3$  can be made from 1221 g  $H_2$  and excess  $N_2$ ?

 $N_2 + 3H_2 \rightarrow 2NH_3$ 

# 1 Gather information.

- mass of  $H_2 = 1221 \text{ g } H_2$
- molar mass of  $H_2 = 2.02$  g/mol
- mass of  $NH_3 = ? g NH_3$
- molar mass of  $NH_3 = 17.04 \text{ g/mol}$
- From the balanced equation:  $3 \mod H_2 = 2 \mod NH_3$ .

# 2 Plan your work.

- To change grams of  $H_2$  to moles, use the molar mass of  $H_2$ .
- The mole ratio must cancel out the units of mol H<sub>2</sub> given in the problem and leave the units of mol NH<sub>3</sub>. Therefore, the mole ratio is

$$\frac{2 \text{ mol NH}_3}{3 \text{ mol H}_2}$$

 $\bullet$  To change moles of  $NH_3$  to grams, use the molar mass of  $NH_3.$ 

# **3** Calculate.

? g NH<sub>3</sub> = 1221 g H<sub>2</sub> × 
$$\frac{1 \text{ mol } \text{H}_2}{2.02 \text{ g H}_2}$$
 ×  $\frac{2 \text{ mol } \text{NH}_3}{3 \text{ mol } \text{H}_2}$  ×  $\frac{17.04 \text{ g } \text{NH}_3}{1 \text{ mol } \text{NH}_3}$ =

6867 g NH<sub>3</sub>

# Verify your result.

The units cancel to give the correct units for the answer. Estimating shows the answer should be about 6 times the original mass.

# PRACTICE

Use the equation below to answer the questions that follow.

 $Fe_2O_3 + 2Al \longrightarrow 2Fe + Al_2O_3$ 

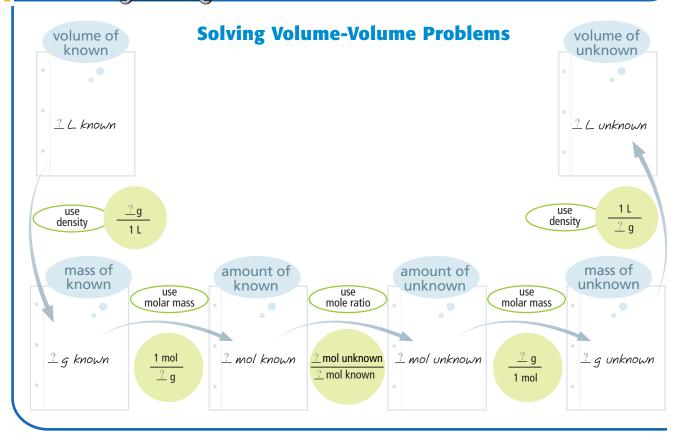
- How many grams of Al are needed to completely react with 135 g  $Fe_2O_3$ ?
- 2 How many grams of  $Al_2O_3$  can form when 23.6 g Al react with excess  $Fe_2O_3$ ?
- **3** How many grams of  $Fe_2O_3$  react with excess Al to make 475 g Fe?

4 How many grams of Fe will form when 97.6 g Al<sub>2</sub>O<sub>3</sub> form?

### **PRACTICE HINT**

Remember to check both the units and the substance when canceling. For example, 1221 g  $H_2$  cannot be converted to moles by multiplying by 1 mol NH<sub>3</sub>/17.04 g NH<sub>3</sub>. The units of grams in each one cannot cancel because they involve different substances.

# **4** SKILLS **100 Kil**



# For Volume, You Might Use Density and Molar Mass

When reactants are liquids, they are almost always measured by volume. So, to do calculations involving liquids, you add two more steps to the sequence of mass-mass problems—the conversions of volume to mass and of mass to volume. Five conversion factors—two densities, two molar masses, and a mole ratio—are needed for this type of calculation, as shown in **Skills Toolkit 4**.

To convert from volume to mass or from mass to volume of a substance, use the density of the substance as the conversion factor. Keep in mind that the units you want to cancel should be on the bottom of your conversion factor.

There are ways other than density to include volume in stoichiometry problems. For example, if a substance in the problem is a gas at standard temperature and pressure (STP), use the molar volume of a gas to change directly between volume of the gas and moles. The molar volume of a gas is 22.41 L/mol for any gas at STP. Also, if a substance in the problem is in aqueous solution, then use the concentration of the solution to convert the volume of the solution to the moles of the substance dissolved. This procedure is especially useful when you perform calculations involving the reaction between an acid and a base. Of course, even in these problems, the basic process remains the same: change to moles, use the mole ratio, and change to the desired units.

# SAMPLE PROBLEM C

# **Problems Involving Volume**

What volume of  $H_3PO_4$  forms when 56 mL POCl<sub>3</sub> completely react? (density of POCl<sub>3</sub> = 1.67 g/mL; density of  $H_3PO_4$  = 1.83 g/mL)

 $POCl_3(l) + 3H_2O(l) \longrightarrow H_3PO_4(l) + 3HCl(g)$ 

# **1** Gather information.

- volume POCl<sub>3</sub> = 56 mL POCl<sub>3</sub>
- density  $POCl_3 = 1.67 \text{ g/mL}$

• molar mass  $POCl_3 = 153.32 \text{ g/mol}$ 

- volume  $H_3PO_4 = ?$
- density  $H_3PO_4 = 1.83 \text{ g/mL}$  molar mass  $H_3PO_4 = 98.00 \text{ g/mol}$
- From the equation:  $1 \mod POCl_3 = 1 \mod H_3PO_4$ .

# 2 Plan your work.

- To change milliliters of POCl<sub>3</sub> to moles, use the density of POCl<sub>3</sub> followed by its molar mass.
- The mole ratio must cancel out the units of mol POCl<sub>3</sub> given in the problem and leave the units of mol H<sub>3</sub>PO<sub>4</sub>. Therefore, the mole ratio is

$$\frac{1 \text{ mol } H_3 PO_4}{1 \text{ mol } POCl_3}$$

• To change out of moles of H<sub>3</sub>PO<sub>4</sub> into milliliters, use the molar mass of H<sub>3</sub>PO<sub>4</sub> followed by its density.

# **3** Calculate.

? mL H<sub>3</sub>PO<sub>4</sub> = 56 mL POCl<sub>3</sub> × 
$$\frac{1.67 \text{ g POCl}_3}{1 \text{ mL POCl}_3}$$
 ×  $\frac{1 \text{ mol POCl}_3}{153.32 \text{ g POCl}_3}$  ×  
 $\frac{1 \text{ mol H}_3\text{PO}_4}{1 \text{ mol POCl}_3}$  ×  $\frac{98.00 \text{ g H}_3\text{PO}_4}{1 \text{ mol H}_3\text{PO}_4}$  ×  $\frac{1 \text{ mL H}_3\text{PO}_4}{1.83 \text{ g H}_3\text{PO}_4}$  = 33 mL H<sub>3</sub>PO<sub>4</sub>

# **4** Verify your result.

The units of the answer are correct. Estimating shows the answer should be about two-thirds of the original volume.

# PRACTICE

Use the densities and balanced equation provided to answer the questions that follow. (density of  $C_5H_{12} = 0.620$  g/mL; density of  $C_5H_8 = 0.681$  g/mL; density of  $H_2 = 0.0899$  g/L)

 $C_5H_{12}(l) \longrightarrow C_5H_8(l) + 2H_2(g)$ 

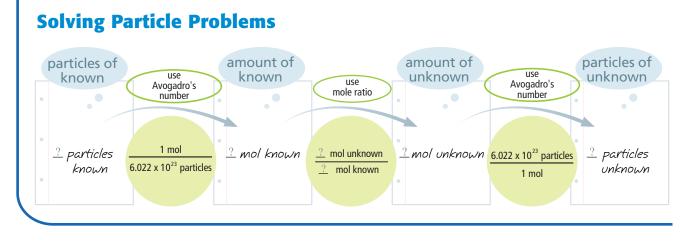
- **1** How many milliliters of  $C_5H_8$  can be made from 366 mL  $C_5H_{12}$ ?
- **2** How many liters of H<sub>2</sub> can form when  $4.53 \times 10^3$  mL C<sub>5</sub>H<sub>8</sub> form?
- **3** How many milliliters of  $C_5H_{12}$  are needed to make 97.3 mL  $C_5H_8$ ?
- 4 How many milliliters of H<sub>2</sub> can be made from  $1.98 \times 10^3$  mL C<sub>5</sub>H<sub>12</sub>?

# **PRACTICE HINT**

Do not try to memorize the exact steps of every type of problem. For long problems like these, you might find it easier to break the problem into three steps rather than solving all at once. Remember that whatever you are given, you need to change to moles, then use the mole ratio, then change out of moles to the desired units.



# **SKILLS**





Refer to the chapter "The Mole and Chemical Composition" for more information about Avogadro's number and molar mass.

PRACTICE HINT

Expect more problems like this one that do not exactly follow any

single Skills Toolkit in

this chapter. These prob-

lems will combine steps

from one or more problems, but all will still use

the mole ratio as the

key step.

# For Number of Particles, Use Avogadro's Number

**Skills Toolkit 5** shows how to use Avogadro's number,  $6.022 \times 10^{23}$  particles/mol, in stoichiometry problems. If you are given particles and asked to find particles, Avogadro's number cancels out! For this calculation you use only the coefficients from the balanced equation. In effect, you are interpreting the equation in terms of the number of particles again.

# SAMPLE PROBLEM D

# **Problems Involving Particles**

How many grams of  $C_5H_8$  form from  $1.89 \times 10^{24}$  molecules  $C_5H_{12}$ ?

$$C_5H_{12}(l) \longrightarrow C_5H_8(l) + 2H_2(g)$$

# 1 Gather information.

(

- quantity of C<sub>5</sub>H<sub>12</sub> = 1.89 × 10<sup>24</sup> molecules
  Avogadro's number = 6.022 × 10<sup>23</sup> molecules/mol
- mass of  $C_5H_8 = ? g C_5H_8$
- molar mass of  $C_5H_8 = 68.13$  g/mol
- From the balanced equation:  $1 \mod C_5 H_{12} = 1 \mod C_5 H_8$ .

### 2 Plan your work.

Set up the problem using Avogadro's number to change to moles, then use the mole ratio, and finally use the molar mass of  $C_5H_8$  to change to grams.

### 3 Calculate.

? g C<sub>5</sub>H<sub>8</sub> = 
$$1.89 \times 10^{24}$$
 molecules C<sub>5</sub>H<sub>12</sub> ×  $\frac{1 \text{ mol } \text{C}_5\text{H}_{12}}{6.022 \times 10^{23} \text{ molecules } \text{C}_5\text{H}_{12}}$  ×  
 $\frac{1 \text{ mol } \text{C}_5\text{H}_8}{1 \text{ mol } \text{C}_5\text{H}_8} \times \frac{68.13 \text{ g } \text{C}_5\text{H}_8}{1 \text{ mol } \text{C}_5\text{H}_8} = 214 \text{ g } \text{C}_5\text{H}_8$ 

# **4** Verify your result.

The units cancel correctly, and estimating gives 210.

# PRACTICE

Use the equation provided to answer the questions that follow.

$$\operatorname{Br}_2(l) + 5\operatorname{F}_2(g) \longrightarrow 2\operatorname{Br}_5(l)$$

How many molecules of  $BrF_5$  form when 384 g  $Br_2$  react with excess  $F_2$ ?

**2** How many molecules of  $Br_2$  react with  $1.11 \times 10^{20}$  molecules  $F_2$ ?

# PROBLEM SOLVING SITUL

# **Many Problems, Just One Solution**

Although you could be given many different problems, the solution boils down to just three steps. Take whatever you are given, and find a way to change it into moles. Then, use a mole ratio from the balanced equation to get moles of the second substance. Finally, find a way to convert the moles into the units that you need for your final answer.



# **UNDERSTANDING KEY IDEAS**

- **1.** What conversion factor is present in almost all stoichiometry calculations?
- **2.** For a given substance, what information links mass to moles? number of particles to moles?
- **3.** What conversion factor will change moles CO<sub>2</sub> to grams CO<sub>2</sub>? moles H<sub>2</sub>O to molecules H<sub>2</sub>O?

# **PRACTICE PROBLEMS**

**4.** Use the equation below to answer the questions that follow.

 $Br_2 + Cl_2 \longrightarrow 2BrCl$ 

- **a.** How many moles of BrCl form when 2.74 mol Cl<sub>2</sub> react with excess Br<sub>2</sub>?
- **b.** How many grams of BrCl form when 239.7 g Cl<sub>2</sub> react with excess Br<sub>2</sub>?
- **c.** How many grams of  $Br_2$  are needed to react with  $4.53 \times 10^{25}$  molecules  $Cl_2$ ?
- **5.** The equation for burning  $C_2H_2$  is

 $2C_2H_2(g) + 5O_2(g) \longrightarrow 4CO_2(g) + 2H_2O(g)$ 

- **a.** If 15.9 L C<sub>2</sub>H<sub>2</sub> react at STP, how many moles of CO<sub>2</sub> are produced? (Hint: At STP, 1 mol = 22.41 L for any gas.)
- **b.** How many milliliters of CO<sub>2</sub> (density = 1.977 g/L) can be made when 59.3 mL O<sub>2</sub> (density = 1.429 g/L) react?

# **CRITICAL THINKING**

- **6.** Why do you need to use amount in moles to solve stoichiometry problems? Why can't you just convert from mass to mass?
- LiOH and NaOH can each react with CO<sub>2</sub> to form the metal carbonate and H<sub>2</sub>O. These reactions can be used to remove CO<sub>2</sub> from the air in a spacecraft.
  - **a.** Write a balanced equation for each reaction.
  - b. Calculate the grams of NaOH and of LiOH that remove 288 g CO<sub>2</sub> from the air.
  - **c.** NaOH is less expensive per mole than LiOH. Based on your calculations, explain why LiOH is used during shuttle missions rather than NaOH.

# S E C T I O N

# Limiting Reactants and Percentage Yield

**Key Terms** 

- limiting reactant
- excess reactant
- actual yield

# **OBJECTIVES**

- Identify the limiting reactant for a reaction and use it to calculate theoretical yield.
- **Perform** calculations involving percentage yield.

# **Limiting Reactants and Theoretical Yield**

To drive a car, you need gasoline in the tank and oxygen from the air. When the gasoline runs out, you can't go any farther even though there is still plenty of oxygen. In other words, the gasoline limits the distance you can travel because it runs out and the reaction in the engine stops.

In the previous section, you assumed that 100% of the reactants changed into products. And that is what should happen theoretically. But in the real world, other factors, such as the amounts of all reactants, the completeness of the reaction, and product lost in the process, can limit the yield of a reaction. The analogy of assembling homecoming mums for a fund raiser, as shown in **Figure 3**, will help you understand that whatever is in short supply will limit the quantity of product made.



# Figure 3

The number of mums these students can assemble will be limited by the component that runs out first.

# **The Limiting Reactant Forms the Least Product**

The students assembling mums use one helmet, one flower, eight blue ribbons, six white ribbons, and two bells to make each mum. As a result, the students cannot make any more mums once any one of these items is used up. Likewise, the reactants of a reaction are seldom present in ratios equal to the mole ratio in the balanced equation. So one of the reactants is used up first. For example, one way to to make  $H_2$  is

$$Zn + 2HCl \longrightarrow ZnCl_2 + H_2$$

If you combine 0.23 mol Zn and 0.60 mol HCl, would they react completely? Using the coefficients from the balanced equation, you can predict that 0.23 mol Zn can form 0.23 mol H<sub>2</sub>, and 0.60 mol HCl can form 0.30 mol H<sub>2</sub>. Zinc is called the **limiting reactant** because the zinc limits the amount of product that can form. The zinc is used up first by the reaction. The HCl is the **excess reactant** because there is more than enough HCl present to react with all of the Zn. There will be some HCl left over after the reaction stops.

Again, think of the mums, and look at **Figure 4.** The supplies at left are the available reactants. The products formed are the finished mums. The limiting reactant is the flowers because they are completely used up first. The ribbons, helmets, and bells are excess reactants because there are some of each of these items left over, at right. You can determine the limiting reactant by calculating the amount of product that each reactant could form. Whichever reactant would produce the least amount of product is the limiting reactant.

#### limiting reactant


the substance that controls the quantity of product that can form in a chemical reaction

#### excess reactant

the substance that is not used up completely in a reaction

#### **Figure 4**

The flowers are in short supply. They are the limiting reactant for assembling these homecoming mums.



# **Determine Theoretical Yield from the Limiting Reactant**

So far you have done only calculations that assume reactions happen perfectly. The maximum quantity of product that a reaction could theoretically make if everything about the reaction works perfectly is called the *theoretical yield*. The theoretical yield of a reaction should always be calculated based on the limiting reactant.

In the reaction of Zn with HCl, the theoretical yield is  $0.23 \text{ mol } H_2$  even though the HCl could make  $0.30 \text{ mol } H_2$ .

# SAMPLE PROBLEM E

# **Limiting Reactants and Theoretical Yield**

Identify the limiting reactant and the theoretical yield of phosphorous acid,  $H_3PO_3$ , if 225 g of PCl<sub>3</sub> is mixed with 125 g of  $H_2O$ .

 $PCl_3 + 3H_2O \longrightarrow H_3PO_3 + 3HCl$ 

• molar mass  $PCl_3 = 137.32$  g/mol

• molar mass  $H_2O = 18.02 \text{ g/mol}$ 

# 1) Gather information.

- mass  $PCl_3 = 225 \text{ g } PCl_3$
- mass  $H_2O = 125 \text{ g } H_2O$
- mass  $H_3PO_3 = ? g H_3PO_3$  molar mass  $H_3PO_3 = 82.00 g/mol$
- From the balanced equation:

1 mol  $PCl_3 = 1$  mol  $H_3PO_3$  and 3 mol  $H_2O = 1$  mol  $H_3PO_3$ .

# 2 Plan your work.

Set up problems that will calculate the mass of  $H_3PO_3$  you would expect to form from each reactant.

# **3** Calculate.

? g H<sub>3</sub>PO<sub>3</sub> = 225 g PCl<sub>3</sub> × 
$$\frac{1 \text{ mol PCl}_3}{137.32 \text{ g PCl}_3}$$
 ×  $\frac{1 \text{ mol H}_3PO_3}{1 \text{ mol PCl}_3}$  ×  $\frac{82.00 \text{ g H}_3PO_3}{1 \text{ mol H}_3PO_3}$  = 134 g H<sub>3</sub>PO<sub>3</sub>  
? g H<sub>3</sub>PO<sub>3</sub> = 123 g H<sub>2</sub>O ×  $\frac{1 \text{ mol H}_2O}{18.02 \text{ g H}_2O}$  ×  $\frac{1 \text{ mol H}_3PO_3}{3 \text{ mol H}_2O}$  ×  $\frac{82.00 \text{ g H}_3PO_3}{1 \text{ mol H}_3PO_3}$  = 187 g H<sub>3</sub>PO<sub>3</sub>

 $PCl_3$  is the limiting reactant. The theoretical yield is 134 g  $H_3PO_3$ .

# **4** Verify your result.

The units of the answer are correct, and estimating gives 128.

# PRACTICE

Using the reaction above, identify the limiting reactant and the theoretical yield (in grams) of HCl for each pair of reactants.

- **1** 3.00 mol PCl<sub>3</sub> and 3.00 mol  $H_2O$
- **2** 75.0 g PCl<sub>3</sub> and 75.0 g  $H_2O$
- **3** 1.00 mol of PCl<sub>3</sub> and 50.0 g of  $H_2O$

# **PRACTICE HINT**

Whenever a problem gives you quantities of two or more reactants, you must determine the limiting reactant and use it to determine the theoretical yield.



# **Limiting Reactants and the Food You Eat**

In industry, the cheapest reactant is often used as the excess reactant. In this way, the expensive reactant is more completely used up. In addition to being cost-effective, this practice can be used to control which reactions happen. In the production of cider vinegar from apple juice, the apple juice is first kept where there is no oxygen so that the microorganisms in the juice break down the sugar, glucose, into ethanol and carbon dioxide. The resulting solution is hard cider.

Having excess oxygen in the next step allows the organisms to change ethanol into acetic acid, resulting in cider vinegar. Because the oxygen in the air is free and is easy to get, the makers of cider vinegar constantly pump air through hard cider as they make it into vinegar. Ethanol, which is not free, is the limiting reactant and is used up in the reaction.

Cost is also used to choose the excess reactant when making banana flavoring, isopentyl acetate. Acetic acid is the excess reactant because it costs much less than isopentyl alcohol.

 $CH_3COOH + C_5H_{11}OH \rightarrow CH_3COOC_5H_{11} + H_2O$ 

acetic acid + isopentyl alcohol  $\rightarrow$  isopentyl acetate + water

As shown in Figure 5, when compared mole for mole, isopentyl alcohol is more than twice as expensive as acetic acid. When a large excess of acetic acid is present, almost all of the isopentyl alcohol reacts.

Choosing the excess and limiting reactants based on cost is also helpful in areas outside of chemistry. In making the homecoming mums, the flower itself is more expensive than any of the other materials, so it makes sense to have an excess of ribbons and charms. The expensive flowers are the limiting reactant.



relative costs of chemicals used to make banana flavoring shows that isopentyl alcohol is more costly. That is why it is made the limiting

Reactants	Formula	Mass present	Amount present	Amount left over
×			-	0.0 1
Isopentyl alcohol	$C_5H_{11}OH$	500.0 g	5.67 mol (limiting reactant)	0.0 mol
Acetic acid	CH <sub>3</sub> COOH	$1.25 \times 10^3$ g	20.8 mol	15.1 mol
Products	Formula	Amount expected	Theoretical yield (mass expected)	Actual yield (mass produced)
Isopentyl acetate	CH <sub>3</sub> COOC <sub>5</sub> H <sub>11</sub>	5.67 mol	738 g	591 g
Water	H <sub>2</sub> O	5.67 mol	102 g	81.6 g

d Desults for les

# **Actual Yield and Percentage Yield**

Although equations tell you what *should* happen in a reaction, they cannot always tell you what *will* happen. For example, sometimes reactions do not make all of the product predicted by stoichiometric calculations, or the theoretical yield. In most cases, the **actual yield**, the mass of product actually formed, is less than expected. Imagine that a worker at the flavoring factory mixes 500.0 g isopentyl alcohol with  $1.25 \times 10^3$  g acetic acid. The actual and theoretical yields are summarized in **Table 1.** Notice that the actual yield is less than the mass that was expected.

-----

There are several reasons why the actual yield is usually less than the theoretical yield in chemical reactions. Many reactions do not completely use up the limiting reactant. Instead, some of the products turn back into reactants so that the final result is a mixture of reactants and products. In many cases the main product must go through additional steps to purify or separate it from other chemicals. For example, banana flavoring must be *distilled*, or isolated based on its boiling point. Solid compounds, such as sugar, must be recrystallized. Some of the product may be lost in the process. There also may be other reactions, called *side reactions*, that can use up reactants without making the desired product.

# **Determining Percentage Yield**

The ratio relating the actual yield of a reaction to its theoretical yield is called the *percentage yield* and describes the efficiency of a reaction. Calculating a percentage yield is similar to calculating a batting average. A batter might get a hit every time he or she is at bat. This is the "theoretical yield." But no player has gotten a hit every time. Suppose a batter gets 41 hits in 126 times at bat. The batting average is 41 (the actual hits) divided by 126 (the possible hits theoretically), or 0.325. In the example described in **Table 1**, the theoretical yield for the reaction is 738 g. The actual yield is 591 g. The percentage yield is

percentage yield =  $\frac{591 \text{ g (actual yield)}}{738 \text{ g (theoretical yield)}} \times 100 = 80.1\%$ 

#### actual yield

the measured amount of a product of a reaction

Table 1

Des distis

# SAMPLE PROBLEM F

# **Calculating Percentage Yield**

Determine the limiting reactant, the theoretical yield, and the percentage yield if  $14.0 \text{ g } N_2$  are mixed with  $9.0 \text{ g } H_2$ , and  $16.1 \text{ g } \text{NH}_3$  form.

 $N_2 + 3H_2 \longrightarrow 2NH_3$ 

# 1 Gather information.

mass N<sub>2</sub> = 14.0 g N<sub>2</sub>
mass H<sub>2</sub> = 9.0 g H<sub>2</sub>

- molar mass  $N_2 = 28.02$  g/mol
- molar mass  $H_2 = 2.02$  g/mol
- theoretical yield of  $NH_3 = ? g NH_3$  molar mass  $NH_3 = 17.04 g/mol$
- actual yield of  $NH_3 = 16.1 \text{ g } NH_3$
- From the balanced equation: 1 mol N<sub>2</sub> = 2 mol NH<sub>3</sub> and 3 mol H<sub>2</sub> = 2 mol NH<sub>3</sub>.

# Plan your work.

Set up problems that will calculate the mass of  $NH_3$  you would expect to form from each reactant.

# **3** Calculate.

? g NH<sub>3</sub> = 14.0 g N<sub>2</sub> × 
$$\frac{1 \text{ mol } N_2}{28.02 \text{ g } N_2}$$
 ×  $\frac{2 \text{ mol } NH_3}{1 \text{ mol } N_2}$  ×  $\frac{17.04 \text{ g } NH_3}{1 \text{ mol } NH_3}$  = 17.0 g NH<sub>3</sub>

? g NH<sub>3</sub> = 9.0 g H<sub>2</sub> × 
$$\frac{1 \text{ mol H}_2}{2.02 \text{ g H}_2}$$
 ×  $\frac{2 \text{ mol NH}_3}{3 \text{ mol H}_2}$  ×  $\frac{17.04 \text{ g NH}_3}{1 \text{ mol NH}_3}$  = 51 g NH<sub>3</sub>

- The smaller quantity made, 17.0 g  $NH_3$ , is the theoretical yield so the limiting reactant is  $N_2$ .
- The percentage yield is calculated:

percentage yield =  $\frac{16.1 \text{ g (actual yield)}}{17.0 \text{ g (theoretical yield)}} \times 100 = 94.7\%$ 

# Verify your result.

The units of the answer are correct. The percentage yield is less than 100%, so the final calculation is probably set up correctly.

# PRACTICE

Determine the limiting reactant and the percentage yield for each of the following.

1) 14.0 g N<sub>2</sub> react with 3.15 g H<sub>2</sub> to give an actual yield of 14.5 g NH<sub>3</sub>.

2 In a reaction to make ethyl acetate, 25.5 g CH<sub>3</sub>COOH react with 11.5 g  $C_2H_5OH$  to give a yield of 17.6 g CH<sub>3</sub>COOC<sub>2</sub>H<sub>5</sub>.

 $CH_{3}COOH + C_{2}H_{5}OH \longrightarrow CH_{3}COOC_{2}H_{5} + H_{2}O$ 

**3** 16.1 g of bromine are mixed with 8.42 g of chlorine to give an actual yield of 21.1 g of bromine monochloride.



# **PRACTICE HINT**

If an amount of product actually formed is given in a problem, this is the reaction's actual yield.

# **Determining Actual Yield**

Although the actual yield can only be determined experimentally, a close estimate can be calculated if the percentage yield for a reaction is known. The percentage yield in a particular reaction is usually fairly consistent. For example, suppose an industrial chemist determined the percentage yield for six tries at making banana flavoring and found the results were 80.0%, 82.1%, 79.5%, 78.8%, 80.5%, and 81.9%. In the future, the chemist can expect a yield of around 80.5%, or the average of these results.

If the chemist has enough isopentyl alcohol to make 594 g of the banana flavoring theoretically, then an actual yield of around 80.5% of that, or 478 g, can be expected.

# SAMPLE PROBLEM G

# **Calculating Actual Yield**

How many grams of  $CH_3COOC_5H_{11}$  should form if 4808 g are theoretically possible and the percentage yield for the reaction is 80.5%?

# **1** Gather information.

- theoretical yield of  $CH_3COOC_5H_{11} = 4808 \text{ g} CH_3COOC_5H_{11}$
- actual yield of  $CH_3COOC_5H_{11} = ? g CH_3COOC_5H_{11}$
- percentage yield = 80.5%

# 2 Plan your work.

Use the percentage yield and the theoretical yield to calculate the actual yield expected.

### **3** Calculate.

$$80.5\% = \frac{\text{actual yield}}{4808 \text{ g}} \times 100$$

actual yield =  $4808 \text{ g} \times 0.805 = 3.87 \times 10^3 \text{ g} \text{ CH}_3\text{COOC}_5\text{H}_{11}$ 

### Verify your result.

The units of the answer are correct. The actual yield is less than the theoretical yield, as it should be.

# PRACTICE

The percentage yield of  $NH_3$  from the following reaction is 85.0%. What actual yield is expected from the reaction of 1.00 kg N<sub>2</sub> with 225 g H<sub>2</sub>?

 $N_2 + 3H_2 \longrightarrow 2NH_3$ 

2 If the percentage yield is 92.0%, how many grams of CH<sub>3</sub>OH can be made by the reaction of  $5.6 \times 10^3$  g CO with  $1.0 \times 10^3$  g H<sub>2</sub>?

$$CO + 2H_2 \longrightarrow CH_3OH$$

3 Suppose that the percentage yield of BrCl is 90.0%. How much BrCl can be made by reacting 338 g Br<sub>2</sub> with 177 g Cl<sub>2</sub>?

### **PRACTICE HINT**

The actual yield should always be less than the theoretical yield. A wrong answer that is greater than the theoretical yield can result if you accidentally reverse the actual and theoretical yields.



# **2** Section Review

# **UNDERSTANDING KEY IDEAS**

- **1.** Distinguish between limiting reactant and excess reactant in a chemical reaction.
- **2.** How do manufacturers decide which reactant to use in excess in a chemical reaction?
- **3.** How do you calculate the percentage yield of a chemical reaction?
- **4.** Give two reasons why a 100% yield is not obtained in actual chemical manufacturing processes.
- **5.** How do the values of the theoretical and actual yields generally compare?

# **PRACTICE PROBLEMS**

- 6. A chemist reacts 8.85 g of iron with an excess of hydrogen chloride to form hydrogen gas and iron(II) chloride. Calculate the theoretical yield and the percentage yield of hydrogen if 0.27 g  $H_2$  are collected.
- **7.** Use the chemical reaction below to answer the questions that follow.

$$P_4O_{10} + H_2O \longrightarrow H_3PO_4$$

- **a.** Balance the equation.
- **b.** Calculate the theoretical yield if 100.0 g  $P_4O_{10}$  react with 200.0 g  $H_2O$ .
- **c.** If the actual mass recovered is 126.2 g H<sub>3</sub>PO<sub>4</sub>, what is the percentage yield?
- 8. Titanium dioxide is used as a white pigment in paints. If 3.5 mol TiCl<sub>4</sub> reacts with 4.5 mol  $O_2$ , which is the limiting reactant? How many moles of each product are produced? How many moles of the excess reactant remain?

 $TiCl_4 + O_2 \longrightarrow TiO_2 + 2Cl_2$ 

**9.** If 1.85 g Al reacts with an excess of copper(II) sulfate and the percentage yield of Cu is 56.6%, what mass of Cu is produced?

**10.** Quicklime, CaO, can be prepared by roasting limestone, CaCO<sub>3</sub>, according to the chemical equation below. When  $2.00 \times 10^3$  g of CaCO<sub>3</sub> are heated, the actual yield of CaO is  $1.05 \times 10^3$  g. What is the percentage yield?

 $CaCO_3(s) \longrightarrow CaO(s) + CO_2(g)$ 

- **11.** Magnesium powder reacts with steam to form magnesium hydroxide and hydrogen gas.
  - **a.** Write a balanced equation for this reaction.
  - **b.** What is the percentage yield if 10.1 g Mg reacts with an excess of water and 21.0 g Mg(OH)<sub>2</sub> is recovered?
  - **c.** If 24 g Mg is used and the percentage yield is 95%, how many grams of magnesium hydroxide should be recovered?
- **12.** Use the chemical reaction below to answer the questions that follow.

 $CuO(s) + H_2(g) \longrightarrow Cu(s) + H_2O(g)$ 

- **a.** What is the limiting reactant when 19.9 g CuO react with 2.02 g H<sub>2</sub>?
- **b.** The actual yield of copper was 15.0 g. What is the percentage yield?
- **c.** How many grams of Cu can be collected if 20.6 g CuO react with an excess of hydrogen with a yield of 91.0%?

# **CRITICAL THINKING**

- 13. A chemist reacts 20 mol H<sub>2</sub> with 20 mol O<sub>2</sub> to produce water. Assuming all of the limiting reactant is converted to water in the reaction, calculate the amount of each substance present after the reaction.
- **14.** A pair of students performs an experiment in which they collect 27 g CaO from the decomposition of 41 g CaCO<sub>3</sub>. Are these results reasonable? Explain your answer using percentage yield.

# S E C T I O N

# Stoichiometry and Cars

# **OBJECTIVES**

- **Relate** volume calculations in stoichiometry to the inflation of automobile safety air bags.
- **Use** the concept of limiting reactants to explain why fuel-air ratios affect engine performance.
- **Compare** the efficiency of pollution-control mechanisms in cars using percentage yield.



# **Stoichiometry and Safety Air Bags**

So far you have examined stoichiometry in a number of chemical reactions, including making banana flavoring and ammonia. Now it is time to look at stoichiometry in terms of something a little more familiar a car. Stoichiometry is important in many aspects of automobile operation and safety. First, let's look at how stoichiometry can help keep you safe should you ever be in an accident. Air bags have saved the lives of many people involved in accidents. And the design of air bags requires an understanding of stoichiometry.

# An Air Bag Could Save Your Life

Air bags are designed to protect people in a car from being hurt during a high-speed collision. When inflated, air bags slow the motion of a person so that he or she does not strike the steering wheel, windshield, or dashboard with as much force.

Stoichiometry is used by air-bag designers to ensure that air bags do not underinflate or overinflate. Bags that underinflate do not provide enough protection, and bags that overinflate can cause injury by bouncing the person back with too much force. Therefore, the chemicals must be present in just the right proportions. To protect riders, air bags must inflate within one-tenth of a second after impact. The basic components of most systems that make an air bag work are shown in **Figure 6.** A frontend collision transfers energy to a crash sensor that causes an igniter to fire. The igniter provides the energy needed to start a very fast reaction that produces gas in a mixture called the *gas generant*. The igniter also raises the temperature and pressure within the inflator (a metal vessel) so that the reaction happens fast enough to fill the bag before the rider strikes it. A high-efficiency filter keeps the hot reactants and the solid products away from the rider, and additional chemicals are used to make the products safer.

# **Air-Bag Design Depends on Stoichiometric Precision**

The materials used in air bags are constantly being improved to make air bags safer and more effective. Many different materials are used. One of the first gas generants used in air bags is still in use in some systems. It is a solid mixture of sodium azide, NaN<sub>3</sub>, and an oxidizer. The gas that inflates the bag is almost pure nitrogen gas, N<sub>2</sub>, which is produced in the following decomposition reaction.

 $2NaN_3(s) \rightarrow 2Na(s) + 3N_2(g)$ 

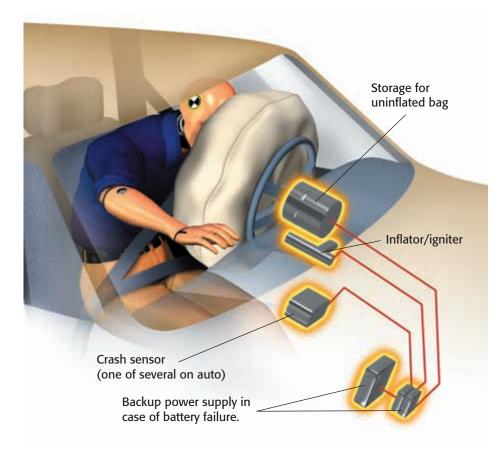
However, this reaction does not inflate the bag enough, and the sodium metal is dangerously reactive. Oxidizers such as ferric oxide,  $Fe_2O_3$ , are included, which react rapidly with the sodium. Energy is released, which heats the gas and causes the gas to expand and fill the bag.

 $6Na(s) + Fe_2O_3(s) \longrightarrow 3Na_2O(s) + 2Fe(s) + energy$ 

One product, sodium oxide,  $Na_2O$ , is extremely corrosive. Water vapor and  $CO_2$  from the air react with it to form less harmful NaHCO<sub>3</sub>.

 $Na_2O(s) + 2CO_2(g) + H_2O(g) \longrightarrow 2NaHCO_3(s)$ 

The mass of gas needed to fill an air bag depends on the density of the gas. Gas density depends on temperature. To find the amount of gas generant to put into each system, designers must know the stoichiometry of the reactions and account for changes in temperature and thus the density of the gas.



#### **Figure 6**

Inflating an air bag requires a rapid series of events, eventually producing nitrogen gas to inflate the air bag.

# SAMPLE PROBLEM H

# **Air-Bag Stoichiometry**

Assume that 65.1 L N<sub>2</sub> inflates an air bag to the proper size. What mass of NaN<sub>3</sub> must be used? (density of N<sub>2</sub> = 0.92 g/L)

# 1 Gather information.

• Write a balanced chemical equation

$$2NaN_3(s) \longrightarrow 2Na(s) + 3N_2(g)$$

- volume of  $N_2 = 65.1 \text{ L } N_2$
- density of  $N_2 = 0.92 \text{ g/L}$
- molar mass of  $N_2 = 28.02$  g/mol
- mass of reactant =  $? g NaN_3$
- molar mass of NaN<sub>3</sub> = 65.02 g/mol
- From the balanced equation:  $2 \mod NaN_3 = 3 \mod N_2$ .

#### 2 Plan your work.

Start with the volume of  $N_2$ , and change it to moles using density and molar mass. Then use the mole ratio followed by the molar mass of NaN<sub>3</sub>.

#### **3** Calculate.

? g NaN<sub>3</sub> = 65.1 L N<sub>2</sub> × 
$$\frac{0.92 \text{ g N}_2}{1 \text{ L N}_2}$$
 ×  $\frac{1 \text{ mol N}_2}{28.02 \text{ g N}_2}$  ×  
 $\frac{2 \text{ mol NaN}_3}{3 \text{ mol N}_2}$  ×  $\frac{65.02 \text{ g NaN}_3}{1 \text{ mol NaN}_3}$  = 93 g NaN<sub>3</sub>

# **4** Verify your result.

The number of significant figures is correct. Estimating gives 90.

# PRACTICE

- How many grams of Na form when 93 g NaN<sub>3</sub> react?
- 2 The Na formed during the breakdown of  $NaN_3$  reacts with  $Fe_2O_3$ . How many grams of  $Fe_2O_3$  are needed to react with 35.3 g Na?

$$6Na(s) + Fe_2O_3(s) \longrightarrow 3Na_2O(s) + 2Fe(s)$$

The Na<sub>2</sub>O formed in the above reaction is made less harmful by the reaction below. How many grams of NaHCO<sub>3</sub> are made from 44.7 g Na<sub>2</sub>O?

 $Na_2O(s) + 2CO_2(g) + H_2O(g) \rightarrow 2NaHCO_3(s)$ 

Suppose the reaction below was used to fill a 65.1 L air bag with CO<sub>2</sub> and the density of CO<sub>2</sub> at the air bag temperature is 1.35 g/L.

 $NaHCO_3 + HC_2H_3O_2 \rightarrow NaC_2H_3O_2 + CO_2 + H_2O_3$ 

- a. How many grams of NaHCO<sub>3</sub> are needed?
- **b.** How many grams of  $HC_2H_3O_2$  are needed?

# PRACTICE HINT

Gases are measured by volume, just as liquids are. In problems with volume, you can use the density to convert to mass and the molar mass to convert to moles. Then use the mole ratio, just as in any other stoichiometry problem.



# **Stoichiometry and Engine Efficiency**

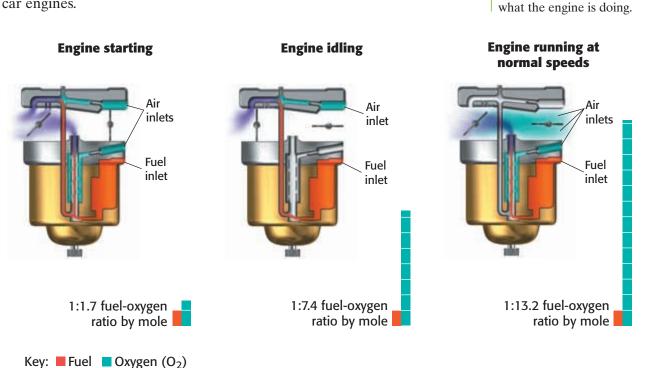
The efficiency of a car's engine depends on having the correct stoichiometric ratio of gasoline and oxygen. Although gasoline used in automobiles is a mixture, it can be treated as if it were pure isooctane, one of the many compounds whose formula is  $C_8H_{18}$ . (This compound has a molar mass that is about the same as the weighted average of the compounds in actual gasoline.) The other reactant in gasoline combustion is oxygen, which is about 21% of air by volume. The reaction for gasoline combustion can be written as follows.

 $2C_8H_{18}(g) + 25O_2(g) \longrightarrow 16CO_2(g) + 18H_2O(g)$ 

# **Engine Efficiency Depends on Reactant Proportions**

For efficient combustion, the above two reactants must be mixed in a mole ratio that is close to the one shown in the balanced chemical equation, that is 2:25, or 1:12.5. If there is not enough of either reactant, the engine might stall. For example, if you pump the gas pedal too many times before starting, the mixture of reactants in the engine will contain an excess of gasoline, and the lack of oxygen may prevent the mixture from igniting. This is referred to as "flooding the engine." On the other hand, if there is too much oxygen and not enough gasoline, the engine will stall just as if the car were out of gas.

Although the best stoichiometric mixture of fuel and oxygen is 1:12.5 in terms of moles, this is not the best mixture to use all the time. **Figure 7** shows a model of a carburetor controlling the fuel-oxygen ratio in an engine that is starting, idling, and running at normal speeds. Carburetors are often used in smaller engines, such as those in lawn mowers. Computer-controlled fuel injectors have taken the place of carburetors in car engines.



**Figure 7** 

The fuel-oxygen ratio

changes depending on

# SAMPLE PROBLEM I

# **Air-Fuel Ratio**

A cylinder in a car's engine draws in 0.500 L of air. How many milliliters of liquid isooctane should be injected into the cylinder to completely react with the oxygen present? The density of isooctane is 0.692 g/mL, and the density of oxygen is 1.33 g/L. Air is 21% oxygen by volume.

# 1 Gather information.

• Write a balanced equation for the chemical reaction.

$$2C_8H_{18} + 25O_2 \longrightarrow 16CO_2 + 18H_2O$$

- volume of air = 0.500 L air
- percentage of oxygen in air: 21% by volume

• Organize the data in a table.

Reactant	Formula	Molar mass	Density	Volume
Oxygen	O <sub>2</sub>	32.00 g/mol	1.33 g/L	? L
Isooctane	$C_8H_{18}$	114.26 g/mol	0.692 g/mL	? mL

• From the balanced equation: 2 mol  $C_8H_{18} = 25 \text{ mol } O_2$ .

#### **2** Plan your work.

Use the percentage by volume of  $O_2$  in air to find the volume of  $O_2$ . Then set up a volume-volume problem.

### **3** Calculate.

? mL C<sub>8</sub>H<sub>18</sub> = 0.500 L air 
$$\times \frac{21 \text{ L} \text{ O}_2}{100 \text{ L} \text{ air}} \times \frac{1.33 \text{ g} \text{ O}_2}{1 \text{ L} \text{ O}_2} \times \frac{1 \text{ mol} \text{ O}_2}{32.00 \text{ g} \text{ O}_2} \times$$

$$\frac{2 \text{ mol } C_8 \text{H}_{18}}{25 \text{ mol } O_2} \times \frac{114.26 \text{ g} C_8 \text{H}_{18}}{1 \text{ mol } C_8 \text{H}_{18}} \times \frac{1 \text{ mL } C_8 \text{H}_{18}}{0.692 \text{ g} C_8 \text{H}_{18}} = 5.76 \times 10^{-2} \text{ mL } C_8 \text{H}_{18}$$

# Verify your result.

The denominator is about 10 times larger than the numerator, so the answer in mL should be about one-tenth of the original volume in L.

# PRACTICE



- A V-8 engine has eight cylinders each having a  $5.00 \times 10^2$  cm<sup>3</sup> capacity. How many cycles are needed to completely burn 1.00 mL of isooctane? (One cycle is the firing of all eight cylinders.)
- 2 How many milliliters of isooctane are burned during 25.0 cycles of a V-6 engine having six cylinders each having a  $5.00 \times 10^2$  cm<sup>3</sup> capacity?
- 3 Methyl alcohol,  $CH_3OH$ , with a density of 0.79 g/mL, can be used as fuel in race cars. Calculate the volume of air needed for the complete combustion of 51.0 mL  $CH_3OH$ .

# PRACTICE HINT

Remember that in problems with volumes, you must be sure that the volume unit in the density matches the volume unit given or wanted.

Pollutant	Cars	Light trucks	Motorcycles
Hydrocarbons	0.25 g/km	0.50 g/km	5.0 g/km
Carbon monoxide	2.1 g/km	2.1–3.1 g/km, depending on truck size	12 g/km
Oxides of nitrogen (NO, NO <sub>2</sub> )	0.25 g/km	0.25–0.68 g/km, depending on truck size	not regulated

# Table 2 Clean Air Act Standards for 1996 Air Pollution

# **Stoichioimetry and Pollution Control**

Automobiles are the primary source of air pollution in many parts of the world. The Clean Air Act was enacted in 1968 to address the issue of smog and other forms of pollution caused by automobile exhaust. This act has been amended to set new, more restrictive emission-control standards for automobiles driven in the United States. **Table 2** lists the standards for pollutants in exhaust set in 1996 by the U.S. Environmental Protection Agency.

# **The Fuel-Air Ratio Influences the Pollutants Formed**

The equation for the combustion of "isooctane" shows most of what happens when gasoline burns, but it does not tell the whole story. For example, if the fuel-air mixture does not have enough oxygen, some carbon monoxide will be produced instead of carbon dioxide. When a car is started, there is less air, so fairly large amounts of carbon monoxide are formed, and some unburned fuel (hydrocarbons) also comes out in the exhaust. In cold weather, an engine needs more fuel to start, so larger amounts of unburned hydrocarbons and carbon monoxide come out as exhaust. These hydrocarbons are involved in forming smog. So the fuel-air ratio is a key factor in determining how much pollution forms.

Another factor in auto pollution is the reaction of nitrogen and oxygen at the high temperatures inside the engine to form small amounts of highly reactive nitrogen oxides, including NO and NO<sub>2</sub>.

> $N_2(g) + O_2(g) \longrightarrow 2NO(g)$  $2NO(g) + O_2(g) \longrightarrow 2NO_2(g)$

One of the Clean Air Act standards limits the amount of nitrogen oxides that a car can emit. These compounds react with oxygen to form another harmful chemical, ozone,  $O_3$ .

$$NO_2(g) + O_2(g) \longrightarrow 2NO(g) + O_3(g)$$

Because these reactions are started by energy from the sun's ultraviolet light, they form what is referred to as *photochemical smog*. The harmful effects of photochemical smog are caused by very small concentrations of pollutants, including unburned hydrocarbon fuel.



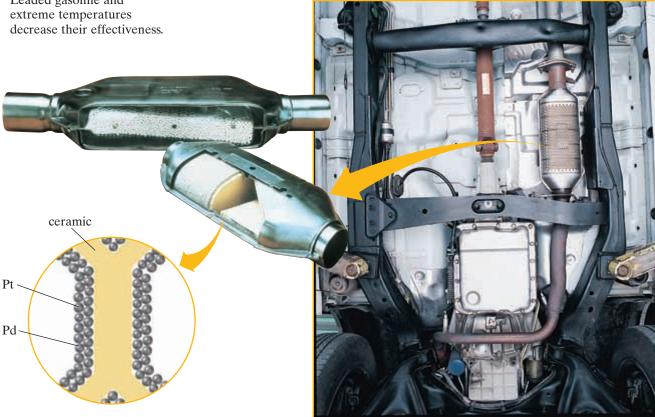
# **Meeting the Legal Limits Using Stoichiometry**

Automobile manufacturers use stoichiometry to predict when adjustments will be necessary to keep exhaust emissions within legal limits. Because the units in **Table 2** are *grams per kilometer*, auto manufacturers must consider how much fuel the vehicle will burn to move a certain distance. Automobiles with better gas mileage will use less fuel per kilometer, resulting in lower emissions per kilometer.



All cars that are currently manufactured in the United States are built with catalytic converters, like the one shown in **Figure 8**, to treat the exhaust gases before they are released into the air. Platinum, palladium, or rhodium in these converters act as catalysts and increase the rate of the decomposition of NO and of NO<sub>2</sub> into N<sub>2</sub> and O<sub>2</sub>, harmless gases already found in the atmosphere. Catalytic converters also speed the change of CO into CO<sub>2</sub> and the change of unburned hydrocarbons into CO<sub>2</sub> and H<sub>2</sub>O. These hydrocarbons are involved in the formation of ozone and smog, so it is important that unburned fuel does not come out in the exhaust.

Catalytic converters perform at their best when the exhaust gases are hot and when the ratio of fuel to air in the engine is very close to the proper stoichiometric ratio. Newer cars include on-board computers and oxygen sensors to make sure the proper fuel-air ratio is automatically maintained, so that the engine and the catalytic converter work at top efficiency.





#### Figure 8

Catalytic converters are used to decrease nitrogen oxides, carbon monoxide, and hydrocarbons in exhaust. Leaded gasoline and extreme temperatures decrease their effectiveness.

# SAMPLE PROBLEM J

# **Calculating Yields: Pollution**

What mass of ozone,  $O_3$ , can be produced from 3.50 g of  $NO_2$  contained in a car's exhaust? The equation is as follows.

 $NO_2(g) + O_2(g) \longrightarrow NO(g) + O_3(g)$ 

# **1** Gather information.

• mass of  $O_3 = ? g O_3$ 

- mass of  $NO_2 = 3.50 \text{ g } NO_2$
- molar mass of  $NO_2 = 46.01$  g/mol
- molar mass of  $O_3 = 48.00 \text{ g/mol}$
- From the balanced equation:  $1 \mod NO_2 = 1 \mod O_3$ .

### **2** Plan your work.

This is a mass-mass problem.

# **3** Calculate.

? g O<sub>3</sub> = 3.50 g NO<sub>2</sub> ×  $\frac{1 \text{ mol NO}_2}{46.01 \text{ g NO}_2}$  ×  $\frac{1 \text{ mol O}_3}{1 \text{ mol NO}_2}$  ×  $\frac{48.00 \text{ g O}_3}{1 \text{ mol O}_3}$  = 3.65 g O<sub>3</sub>

# **4** Verify your result.

The denominator and numerator are almost equal, so the mass of product is almost the same as the mass of reactant.

# PRACTICE

A catalytic converter combines 2.55 g CO with excess  $O_2$ . What mass of  $CO_2$  forms?

# **PRACTICE HINT**

This is a review of the first type of stoichiometric calculation that you learned.



# **Section Review**

# **UNDERSTANDING KEY IDEAS**

- **1.** What is the main gas in an air bag that is inflated using the NaN<sub>3</sub> reaction?
- **2.** How do you know that the correct mole ratio of isooctane to oxygen is 1:12.5?
- **3.** What do the catalysts in the catalytic converters accomplish?
- **4.** Give at least two results of too little air being in a running engine.

# **PRACTICE PROBLEMS**

**5.** Assume that 22.4 g of NaN<sub>3</sub> react completely in an air bag. What mass of Na<sub>2</sub>O is produced

after complete reaction of the Na with Fe<sub>2</sub>O<sub>3</sub>?

**6.** Na<sub>2</sub>O eventually reacts with CO<sub>2</sub> and H<sub>2</sub>O to form NaHCO<sub>3</sub>. What mass of NaHCO<sub>3</sub> is formed when 44.4 g Na<sub>2</sub>O completely react?

# **CRITICAL THINKING**

- **7.** Why are nitrogen oxides in car exhaust, even though there is no nitrogen in the fuel?
- 8. Why not use the following reaction to produce N<sub>2</sub> in an air bag?

 $NH_3(g) + O_2(g) \longrightarrow N_2(g) + H_2O(g)$ 

**9.** Just after an automobile is started, you see water dripping off the end of the tail pipe. Is this normal? Why or why not?

# **CHAPTER HIGHLIGHTS**

### **KEY IDEAS**

#### **SECTION ONE** Calculating Quantities in Reactions

- Reaction stoichiometry compares the amounts of substances in a chemical reaction.
- Stoichiometry problems involving reactions can always be solved using mole ratios.
- Stoichiometry problems can be solved using three basic steps. First, change what you are given into moles. Second, use a mole ratio based on a balanced chemical equation. Third, change to the units needed for the answer.

### SECTION TWO Limiting Reactants and Percentage Yield

- The limiting reactant is a reactant that is consumed completely in a reaction.
- The theoretical yield is the amount of product that can be formed from a given amount of limiting reactant.
- The actual yield is the amount of product collected from a real reaction.
- Percentage yield is the actual yield divided by the theoretical yield multiplied by 100. It is a measure of the efficiency of a reaction.

### **SECTION THREE** Stoichiometry and Cars

- Stoichiometry is used in designing air bags for passenger safety.
- Stoichiometry is used to maximize a car's fuel efficiency.
- Stoichiometry is used to minimize the pollution coming from the exhaust of an auto.

**KEY TERMS** 

# stoichiometry limiting reactant excess reactant actual yield

#### KEY SKILLS

**Using Mole Ratios** Skills Toolkit 1 p. 303 Sample Problem A p. 304

**Solving Stoichiometry Problems** Skills Toolkit 2 p. 305

**Problems Involving Mass** Skills Toolkit 3 p. 306 Sample Problem B p. 307 **Problems Involving Volume** Skills Toolkit 4 p. 308 Sample Problem C p. 309

**Problems Involving Particles** Skills Toolkit 5 p. 310 Sample Problem D p. 310 **Limiting Reactants and Theoretical Yield** Sample Problem E p. 314

**Calculating Percentage Yield** Sample Problem F p. 317

**Calculating Actual Yield** Sample Problem G p. 318 **Air-Bag Stoichiometry** Sample Problem H p. 322

**Air-Fuel Ratio** Sample Problem I p. 324

**Calculating Yields: Pollution** Sample Problem J p. 327



# **USING KEY TERMS**

- **1.** Define *stoichiometry*.
- **2.** Compare the limiting reactant and the excess reactant for a reaction.
- **3.** Compare the actual yield and the theoretical yield from a reaction.
- 4. How is percentage yield calculated?
- **5.** Why is the term *limiting* used to describe the limiting reactant?

# **UNDERSTANDING KEY IDEAS**

#### **Calculating Quantities in Reactions**

- **6.** Why is it necessary to use mole ratios in solving stoichiometry problems?
- **7.** What is the key conversion factor needed to solve all stoichiometry problems?
- **8.** Why is a balanced chemical equation needed to solve stoichiometry problems?
- **9.** Use the balanced equation below to write mole ratios for the situations that follow.

$$2H_2(g) + O_2(g) \longrightarrow 2H_2O(g)$$

- **a.** calculating mol  $H_2O$  given mol  $H_2$
- **b.** calculating mol  $O_2$  given mol  $H_2O$
- **c.** calculating mol  $H_2$  given mol  $O_2$
- Write the conversion factor needed to convert from g O<sub>2</sub> to L O<sub>2</sub> if the density of O<sub>2</sub> is 1.429 g/L.
- **11.** What conversion factor is used to convert from volume of a gas directly to moles at STP?
- **12.** Describe a general plan for solving all stoichiometry problems in three steps.

### **Limiting Reactants and Percentage Yield**

- **13.** Explain why cost is often a major factor in choosing a limiting reactant.
- **14.** Give two reasons why the actual yield from chemical reactions is less than 100%.
- **15.** Describe the relationship between the limiting reactant and the theoretical yield.

#### **Stoichiometry and Cars**

- **16.** What are three areas of a car's operation or design that depend on stoichiometry?
- **17.** Describe what might happen if too much or too little gas generant is used in an air bag.
- **18.** Why is the ratio of fuel to air in a car's engine important in controlling pollution?
- **19.** Under what conditions will exhaust from a car's engine contain high levels of carbon monoxide?
- **20.** What is the function of the catalytic converter in the exhaust system?

# PRACTICE PROBLEMS



#### Sample Problem A Using Mole Ratios

**21.** The chemical equation for the formation of water is

$$2H_2 + O_2 \longrightarrow 2H_2O$$

- **a.** If 3.3 mol O<sub>2</sub> are used, how many moles of H<sub>2</sub> are needed?
- **b.** How many moles  $O_2$  must react with excess  $H_2$  to form 6.72 mol  $H_2O$ ?
- **c.** If you wanted to make 8.12 mol H<sub>2</sub>O, how many moles of H<sub>2</sub> would you need?

**22.** The reaction between hydrazine,  $N_2H_4$ , and dinitrogen tetroxide is sometimes used in rocket propulsion. Balance the equation below, then use it to answer the following questions.

$$N_2H_4(l) + N_2O_4(l) \longrightarrow N_2(g) + H_2O(g)$$

- **a.** How many moles  $H_2O$  are produced as  $1.22 \times 10^3$  mol  $N_2$  are formed?
- **b.** How many moles  $N_2H_4$  must react with  $1.45 \times 10^3$  mol  $N_2O_4$ ?
- **c.** If  $2.13 \times 10^3$  mol N<sub>2</sub>O<sub>4</sub> completely react, how many moles of N<sub>2</sub> form?
- **23.** Aluminum reacts with oxygen to form aluminum oxide.
  - **a.** How many moles of O<sub>2</sub> are needed to react with 1.44 mol of aluminum?
  - **b.** How many moles of aluminum oxide can be made if 5.23 mol Al completely react?

#### Sample Problem B Problems Involving Mass

**24.** Calcium carbide, CaC<sub>2</sub>, reacts with water to form acetylene.

 $CaC_2(s) + 2H_2O(l) \longrightarrow C_2H_2(g) + Ca(OH)_2(s)$ 

- **a.** How many grams of water are needed to react with 485 g of calcium carbide?
- **b.** How many grams of CaC<sub>2</sub> could make 23.6 g C<sub>2</sub>H<sub>2</sub>?
- **c.** If 55.3 g Ca(OH)<sub>2</sub> are formed, how many grams of water reacted?
- **25.** Oxygen can be prepared by heating potassium chlorate.

 $2\text{KClO}_3(s) \longrightarrow 2\text{KCl}(s) + 3\text{O}_2(g)$ 

- **a.** What mass of O<sub>2</sub> can be made from heating 125 g of KClO<sub>3</sub>?
- **b.** How many grams of KClO<sub>3</sub> are needed to make 293 g O<sub>2</sub>?
- **c.** How many grams of KCl could form from 20.8 g KClO<sub>3</sub>?
- **26.** How many grams of aluminum oxide can be formed by the reaction of 38.8 g of aluminum with oxygen?

#### Sample Problem C Problems Involving Volume

**27.** Use the equation provided to answer the questions that follow. The density of oxygen gas is 1.428 g/L.

$$2\mathrm{KClO}_3(s) \longrightarrow 2\mathrm{KCl}(s) + 3\mathrm{O}_2(g)$$

- **a.** What volume of oxygen can be made from  $5.00 \times 10^{-2}$  mol of KClO<sub>3</sub>?
- **b.** How many grams KClO<sub>3</sub> must react to form 42.0 mL O<sub>2</sub>?
- **c.** How many milliliters of O<sub>2</sub> will form at STP from 55.2 g KClO<sub>3</sub>?
- **28.** Hydrogen peroxide,  $H_2O_2$ , decomposes to form water and oxygen.
  - **a.** How many liters of O<sub>2</sub> can be made from 342 g H<sub>2</sub>O<sub>2</sub> if the density of O<sub>2</sub> is 1.428 g/L?
  - **b.** The density of  $H_2O_2$  is 1.407 g/mL, and the density of  $O_2$  is 1.428 g/L. How many liters of  $O_2$  can be made from 55 mL  $H_2O_2$ ?

# Sample Problem D Problems Involving Particles

**29.** Use the equation provided to answer the questions that follow.

$$2NO + O_2 \longrightarrow 2NO_2$$

- **a.** How many molecules of NO<sub>2</sub> can form from 1.11 mol O<sub>2</sub> and excess NO?
- **b.** How many molecules of NO will react with 25.7 g O<sub>2</sub>?
- **c.** How many molecules of  $O_2$  are needed to make  $3.76 \times 10^{22}$  molecules NO<sub>2</sub>?
- **30.** Use the equation provided to answer the questions that follow.

 $2Na + 2H_2O \longrightarrow 2NaOH + H_2$ 

- **a.** How many molecules of  $H_2$  could be made from 27.6 g  $H_2O$ ?
- **b.** How many atoms of Na will completely react with 12.9 g H<sub>2</sub>O?
- **c.** How many molecules of  $H_2$  could form when  $6.59 \times 10^{20}$  atoms Na react?

# Sample Problem E Limiting Reactants and Theoretical Yield

**31.** In the reaction shown below, 4.0 mol of NO is reacted with 4.0 mol O<sub>2</sub>.

$$2NO + O_2 \rightarrow 2NO_2$$

- **a.** Which is the excess reactant, and which is the limiting reactant?
- **b.** What is the theoretical yield, in units of mol, of NO<sub>2</sub>?
- **32.** In the reaction shown below,  $64 \text{ g CaC}_2$  is reacted with  $64 \text{ g H}_2\text{O}$ .

$$CaC_2(s) + 2H_2O(l) \longrightarrow C_2H_2(g) + Ca(OH)_2(s)$$

- **a.** Which is the excess reactant, and which is the limiting reactant?
- **b.** What is the theoretical yield of  $C_2H_2$ ?
- **c.** What is the theoretical yield of  $Ca(OH)_2$ ?
- **33.** In the reaction shown below, 28 g of nitrogen are reacted with 28 g of hydrogen.

$$N_2(g) + 3H_2(g) \longrightarrow 2NH_3(g)$$

- **a.** Which is the excess reactant, and which is the limiting reactant?
- **b.** What is the theoretical yield of ammonia?
- **c.** How many grams of the excess reactant remain?

### Sample Problem F Calculating Percentage Yield

**34.** Reacting 991 mol of SiO<sub>2</sub> with excess carbon yields 30.0 kg of SiC. What is the percentage yield?

$$SiO_2 + 3C \longrightarrow SiC + 2CO$$

**35.** If 156 g of sodium nitrate react, and 112 g of sodium nitrite are recovered, what is the percentage yield?

$$2\text{NaNO}_3(s) \longrightarrow 2\text{NaNO}_2(s) + \text{O}_2(g)$$

**36.** If 185 g of magnesium are recovered from the decomposition of 1000.0 g of magnesium chloride, what is the percentage yield?

#### Sample Problem G Calculating Actual Yield

**37.** How many grams of NaNO<sub>2</sub> form when 256 g NaNO<sub>3</sub> react? The yield is 91%.

$$2$$
NaNO<sub>3</sub> $(s) \rightarrow 2$ NaNO<sub>2</sub> $(s) + O2(g)$ 

**38.** How many grams of Al form from 9.73 g of aluminum oxide if the yield is 91%?

 $Al_2O_3 + 3C \longrightarrow 2Al + 3CO$ 

**39.** Iron and CO are made by heating 4.56 kg of iron ore, Fe<sub>2</sub>O<sub>3</sub>, and carbon. The yield of iron is 88%. How many kilograms of iron are made?

#### Sample Problem H Air-Bag Stoichiometry

**40.** Assume that 44.3 g Na<sub>2</sub>O are formed during the inflation of an air bag. How many liters of  $CO_2$  (density = 1.35 g/L) are needed to completely react with the Na<sub>2</sub>O?

# $Na_2O(s) + 2CO_2(g) + H_2O(g) \longrightarrow 2NaHCO_3(s)$

**41.** Assume that 59.5 L  $N_2$  with a density of 0.92 g/L are needed to fill an air bag.

 $2NaN_3(s) \rightarrow 2Na(s) + 3N_2(g)$ 

- **a.** What mass of NaN<sub>3</sub> is needed to form this volume of nitrogen?
- **b.** How many liters of N<sub>2</sub> are actually made from 65.7 g NaN<sub>3</sub> if the yield is 94%?
- **c.** What mass of NaN<sub>3</sub> is actually needed to form 59.5 L N<sub>2</sub>?

### Sample Problem I Air-Fuel Ratio

- **42.** Write a balanced equation for the combustion of octane,  $C_8H_{18}$ , with oxygen to obtain carbon dioxide and water. What is the mole ratio of oxygen to octane?
- **43.** What mass of oxygen is required to burn 688 g of octane,  $C_8H_{18}$ , completely?
- **44.** How many liters of  $O_2$ , density 1.43 g/L, are needed for the complete combustion of 1.00 L  $C_8H_{18}$ , density 0.700 g/mL?

#### Sample Problem J Calculating Yields: Pollution

45. Nitrogen dioxide from exhaust reacts with oxygen to form ozone. What mass of ozone could be formed from 4.55 g NO<sub>2</sub>? If only 4.58 g O<sub>3</sub> formed, what is the percentage yield?

 $NO_2(g) + O_2(g) \longrightarrow NO(g) + O_3(g)$ 

**46.** How many grams  $CO_2$  form from the complete combustion of 1.00 L  $C_8H_{18}$ , density 0.700 g/mL? If only  $1.90 \times 10^3$  g  $CO_2$  form, what is the percentage yield?

# **MIXED REVIEW**

**47.** The following reaction can be used to remove  $CO_2$  breathed out by astronauts in a spacecraft.

 $2\text{LiOH}(s) + \text{CO}_2(g) \longrightarrow \text{Li}_2\text{CO}_3(s) + \text{H}_2\text{O}(l)$ 

- **a.** How many grams of carbon dioxide can be removed by 5.5 mol LiOH?
- **b.** How many milliliters H<sub>2</sub>O (density = 0.997 g/mL) could form from 25.7 g LiOH?
- **c.** How many molecules  $H_2O$  could be made when 3.28 g CO<sub>2</sub> react?
- **48.** How many liters N<sub>2</sub>, density 0.92 g/L, can be made by the decomposition of 2.05 g NaN<sub>3</sub>?

 $2NaN_3(s) \longrightarrow 2Na(s) + 3N_2(g)$ 

**49.** The percentage yield of nitric acid is 95%. If 9.88 kg of nitrogen dioxide react, what mass of nitric acid is isolated?

 $3NO_2(g) + H_2O(g) \longrightarrow 2HNO_3(aq) + NO(g)$ 

**50.** If you get 25.3 mi/gal, what mass of carbon dioxide is produced by the complete combustion of  $C_8H_{18}$  if you drive 5.40 mi? (Hint: 1 gal = 3.79 L; density of octane = 0.700 g/mL)

# **CRITICAL THINKING**

51. Nitrogen monoxide, NO, reacts with oxygen to form nitrogen dioxide. Then the nitrogen dioxide reacts with oxygen to form nitrogen monoxide and ozone. Write the balanced equations. What is the theoretical yield in

grams of ozone from 4.55 g of nitrogen monoxide with excess  $O_2$ ? (Hint: First calculate the theoretical yield for  $NO_2$ , then use that value to calculate the yield for ozone.)

- 52. Why would it be unreasonable for an amendment to the Clean Air Act to call for 0% pollution emissions from cars with combustion engines?
- **53.** Use stoichiometry to explain the following problems that a lawn mower may have.
  - **a.** A lawn mower fails to start because the engine floods.
  - **b.** A lawn mower stalls after starting cold and idling.

# **ALTERNATIVE ASSESSMENT**

54. Design an experiment to measure the percentage yields for the reactions listed below. If your teacher approves your design, get the necessary materials, and carry out your plan.

**a.** 
$$\operatorname{Zn}(s) + 2\operatorname{HCl}(aq) \longrightarrow \operatorname{ZnCl}_2(aq) + \operatorname{H}_2(g)$$

**b.** 2NaHCO<sub>3</sub>(s) 
$$\rightarrow$$
  
Na<sub>2</sub>CO<sub>2</sub>(s) + H<sub>2</sub>O(g) + CO<sub>2</sub>(g)

c. 
$$\operatorname{CaCl}_2(aq) + \operatorname{Na}_2\operatorname{CO}_3(aq) \rightarrow$$
  
 $\operatorname{CaCl}_2(aq) + \operatorname{Na}_2\operatorname{CO}_3(aq) \rightarrow$ 

**d.** NaOH(
$$aq$$
) + HCl( $aq$ )  $\rightarrow$   
NaCl( $aq$ ) + H<sub>2</sub>O( $l$ )

(Note: use only dilute NaOH and HCl, less concentrated than 1.0 mol/L.)

**55.** Calculate the theoretical yield (in kg) of carbon dioxide emitted by a car in one year, assuming  $1.20 \times 10^4$  mi/y, 25 mi/gal, and octane, C<sub>8</sub>H<sub>18</sub>, as the fuel, 0.700 g/mL. (1 gal = 3.79 L)

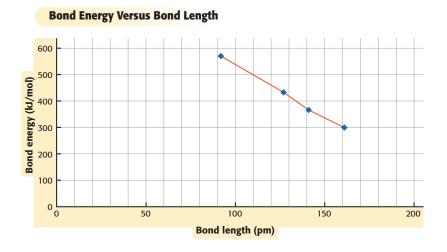
# **CONCEPT MAPPING**



**56.** Use the following terms to create a concept map: *stoichiometry*, *excess reactant*, *theoretical yield*, and *mole ratio*.



Study the graph below, and answer the questions that follow. For help in interpreting graphs, see Appendix B, "Study Skills for Chemistry."



- **57.** Describe the relationship between bond length and bond energy.
- **58.** Estimate the bond energy of a bond of length 100 pm.
- **59.** If the trend of the graph continues, what bond length will have an energy of 200 kJ/mol?
- **60.** The title of the graph does not provide much information about the contents of the graph. What additional information would be useful to better understand and use this graph?

# TECHNOLOGY AND LEARNING

### **61. Graphing Calculator**

*Calculating Percentage Yield of a Chemical Reaction* 

The graphing calculator can run a program that calculates the percentage yield of a chemical reaction when you enter the actual yield and the theoretical yield. Using an example in which the actual yield is 38.8 g and the theoretical yield is 53.2 g, you will calculate the percentage yield. First, the program will carry out the calculation. Then you can use it to make other calculations.

**Go to Appendix C.** If you are using a TI-83 Plus, you can download the program **YIELD** and data and run the application as directed.

If you are using another calculator, your teacher will provide you with keystrokes and data sets to use. After you have run the program, answer the questions.

# Note: all answers are written with three significant figures.

- **a.** What is the percentage yield when the actual yield is 27.3 g and the theoretical yield is 44.6 g?
- **b.** What is the percentage yield when the actual yield is 5.40 g and the theoretical yield is 9.20 g?
- **c.** What actual yield/theoretical yield pair produced the largest percentage yield?

# 9

# STANDARDIZED TEST PREP



# **UNDERSTANDING CONCEPTS**

*Directions (1–3):* For *each* question, write on a separate sheet of paper the letter of the correct answer.

- Using the mole ratio of the reactants and products in a chemical reaction, what will you most likely be able to determine?
  - **A.** rate of the reaction
  - **B.** energy absorbed or released by the reaction
  - **C.** chemical names of the reactants and products
  - **D.** mass of a product produced from a known mass of reactants

2 Carbon dioxide fire extinguishers were developed to fight fires where using water would be hazardous. What effect does the carbon dioxide have on a fire?

- **F.** changes the mole ratio of the reactants
- G. decreases the actual yield of the reactionH. decreases the potential yield of the reaction
- **I.** slows the reaction by limiting the reactant oxygen

3 What is the mole ratio of  $CO_2$  to  $C_6H_{12}O_6$  in the combustion reaction:  $C_6H_{12}O_6 + 6O_2 \rightarrow 6CO_2 + 6H_2O$ ?

A.	1:1	С.	1:6
B.	1:2	D.	6:1

# *Directions (4–6):* For *each* question, write a short response.

4 Identify the limiting and excess reactants in the production of nitric acid when nitrogen dioxide from combustion of fossil fuels reacts with water vapor in the air.

Write a balanced equation for the conversion of ozone  $(O_3)$  to oxygen  $(O_2)$ .

6 How many grams of oxygen (molar mass = 32) will be produced by the reaction of 2 moles of O<sub>3</sub>?

# **READING SKILLS**

*Directions (7–9):* Read the passage below. Then answer the questions.

Explosives contain substances that, when mixed together, produce an extremely quick and highly exothermic reaction. An exothermic reaction is one that releases energy as heat. The reactants in explosives should be relatively stable, but should decompose rapidly when the reaction is initiated. Nitroglycerine, an explosive, decomposes as shown in the equation:

 $\begin{array}{l} 4C_{3}H_{5}N_{3}O_{9} \longrightarrow 6N_{2} + O_{2} + 12CO_{2} + \\ 10H_{2}O + energy \end{array}$ 

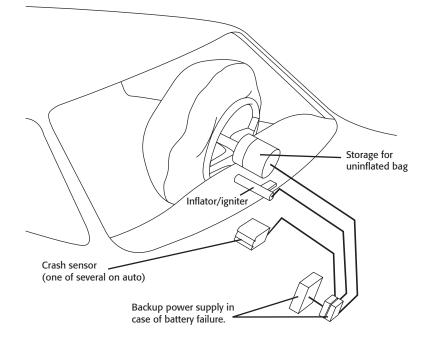
- What is the theoretical yield of nitrogen if 1.0 moles of nitroglycerin is detonated?
- F. 21.0 grams
   H. 42.0 grams

   G. 28.0 grams
   I. 168.0 grams
- 8 The energy produced by the explosion is heat. How does the production of large amounts of heat cause the effects observed in an explosion?
  - **A.** The products of the reaction burn.
  - **B.** The products of the reaction condense, releasing the heat energy.
  - **C.** Heat makes the gaseous reaction products move and expand very rapidly.
  - **D.** Heat causes the atoms to ionize and the ions that are produced by this reaction cause the effects of the explosion.
- 9 Based on the explosive reaction of nitroglycerin, a typical explosive, how does the stability of the products of an explosion compare to that of the reactants?

# **INTERPRETING GRAPHICS**

*Directions (10–13):* For *each* question below, record the correct answer on a separate sheet of paper.

The illustration below shows the parts of an airbag system on an automobile. Use it to answer questions 10 through 13.



- 10 What is the purpose of the igniter in this system?
  - **F.** pump air into the air bag
  - **G.** prevent any reaction until there is a crash
  - **H.** provide energy to start a very fast reaction that produces a gas
  - I. provide energy to expand air that is stored in the bag, inflating it like a hot air balloon

Why does the designer of the airbag need to understand the stoichiometry of the reaction that produces the gas?

Which of the following is a reason why most automobile manufacturers have replaced NaN<sub>3</sub> with other compounds as the reactants for filling airbags?

- A. The sodium produced by the reaction is dangerous.
- **B.** The nitrogen produced by the reaction can be harmful.
- **C.** The materials used to make sodium azide are rare and expensive.
- **D.** The decomposition of sodium azide is too fast so it fills the airbags too quickly.
- If the reaction that fills the airbag is the decomposition of sodium azide, represented by the equation,  $2NaN_3(s) \rightarrow 2Na(s) + 3N_2(g)$ , how many moles of products are produced by the decomposition of 3.0 moles of sodium azide?



When using a diagram to answer questions, carefully study each part of the figure as well as any lines or labels used to indicate parts of the figure.

# CHAPTER



# CAUSES OF CHANGE

chemical reaction can release or absorb energy and can increase or decrease 🗖 disorder. The forest fire is a chemical reaction in which cellulose and oxygen form carbon dioxide, water, and other chemicals. This reaction also releases energy and increases disorder because the reaction generates energy as heat and breaks down the long molecules found in living trees into smaller and simpler molecules, such as carbon dioxide, CO<sub>2</sub>, and water, H<sub>2</sub>O.

# START-UPACTIVITY

# **Heat Exchange**

# **PROCEDURE**





- 1. Fill a film canister three-fourths full of hot water. Insert the thermometer apparatus prepared by your teacher in the hot water.
- 2. Fill a 250 ml beaker one-third full of cool water. Insert another thermometer apparatus in the cool water, and record the water's temperature.
- **3.** Record the temperature of the water in the film canister. Place the film canister in the cool water. Record the temperature measured by each thermometer every 30 s.
- **4.** When the two temperatures are nearly the same, stop and graph your data. Plot temperature versus time on the graph. Remember to write "Time" on the x-axis and "Temperature" on the y-axis.

# **ANALYSIS**

- **1.** How can you tell that energy is transferred? Is energy transferred to or from the hot water?
- 2. Predict what the final temperatures would become after a long time.

# **Pre-Reading Questions**

- Can a chemical reaction generate energy as heat?
- Name two types of energy.
- What is specific heat?
- Does a thermometer measure temperature or heat?

# CONTENTS

# **SECTION 1 Energy Transfer**

# **SECTION 2**

Using Enthalpy

# **SECTION 3**

**Changes in Enthalpy During** Reactions

**SECTION 4 Order and Spontaneity** 



# S E C T I O N

# **Energy Transfer**

### **Key Terms**

- heat
- enthalpy
- temperature

# **O**BJECTIVES

- **Define** enthalpy.
- **Distinguish** between heat and temperature.
- **Perform** calculations using molar heat capacity.

# **Energy as Heat**

A sample can transfer energy to another sample. Some examples of energy transfer are the electric current in a wire, a beam of light, a moving piston, and a flame used by a welder as shown in **Figure 1**. One of the simplest ways energy is transferred is as **heat**.

Though energy has many different forms, all energy is measured in units called *joules* (J). So, the amount of energy that one sample transfers to another sample as heat is measured in joules. Energy is never created or destroyed. The amount of energy transferred from one sample must be equal to the amount of energy received by a second sample. Therefore, the total energy of the two samples remains exactly the same.




# heat

the energy transferred between objects that are at different temperatures

#### **Figure 1**

A welder uses an exothermic combustion reaction to create a high-temperature flame. The iron piece then absorbs energy from the flame.









#### Figure 2

**a** Energy is always transferred from a warmer sample to a cooler sample, as the thermometers show.

**b** Even though both beakers receive the same amount of energy, the beakers do not have the same amount of liquid. So, the beaker on the left has a temperature of 30°C, and the beaker on the right has a temperature of 50°C.

### **Temperature**

When samples of different temperatures are in contact, energy is transferred from the sample that has the higher **temperature** to the sample that has the lower temperature. **Figure 1** shows a welder at work; he is placing a high-temperature flame very close to a low-temperature piece of metal. The flame transfers energy as heat to the metal. The welder wants to increase the temperature of the metal so that it will begin to melt. Then, he can fuse this piece of metal with another piece of metal.

If no other process occurs, the temperature of a sample increases as the sample absorbs energy, as shown in **Figure 2a**. The temperature of a sample depends on the average kinetic energy of the sample's particles. The higher the temperature of a sample is, the faster the sample's particles move.

The temperature increase of a sample also depends on the mass of the sample. For example, the liquids in both the beakers in **Figure 2b** were initially 10.0°C, and equal quantities of energy were transferred to each beaker. The temperature increase in the beaker on the left is only about one-half of the temperature increase in the beaker on the right, because the beaker on the left has twice as much liquid in it.

### **Heat and Temperature are Different**

You know that heat and temperature are different because you know that when two samples at different temperatures are in contact, energy can be transferred as heat. Heat and temperature differ in other ways. Temperature is an *intensive property*, which means that the temperature of a sample does not depend on the amount of the sample. However, heat is an *extensive property* which means that the amount of energy transferred as heat by a sample depends on the amount of the sample. So, water in a glass and water in a pitcher can have the same temperature. But the water in the pitcher can transfer more energy as heat to another sample because the water in the pitcher has more particles than the water in the glass.

#### temperature

a measure of how hot (or cold) something is; specifically, a measure of the average kinetic energy of the particles in an object

# Topic Link

Refer to the "Matter and Energy" chapter for a discussion of heat, temperature, the Celsius scale, and the Kelvin scale.



#### Figure 3

The boiling in a kettle on a stove shows several physical and chemical processes: a combustion reaction, conduction, and a change of state.

#### enthalpy

the sum of the internal energy of a system plus the product of the system's volume multiplied by the pressure that the system exerts on its surroundings **Figure 3** shows a good example of the relationship between heat and temperature. The controlled combustion in the burner of a gas stove transfers energy as heat to the metal walls of the kettle. The temperature of the kettle walls increases. As a result, the hot walls of the kettle transfer energy to the cool water in the kettle. This energy transferred as heat raises the water's temperature to 100°C. The water boils, and steam exits from the kettle's spout. If the burner on the stove was turned off, the burner would no longer transfer energy to the kettle. Eventually, the kettle and the water would have equal temperatures, and the kettle would not transfer energy as heat to the water.

# A Substance's Energy Can Be Measured by Enthalpy

All matter contains energy. Measuring the total amount of energy present in a sample of matter is impossible, but changes in energy content can be determined. These changes are determined by measuring the energy that enters or leaves the sample of matter. If 73 J of energy enter a piece of silver and no change in pressure occurs, we know that the enthalpy of the silver has increased by 73 J. **Enthalpy**, which is represented by the symbol *H*, is the total energy content of a sample. If pressure remains constant, the enthalpy increase of a sample of matter equals the energy as heat that is received. This relationship remains true even when a chemical reaction or a change of state occurs.

# A Sample's Enthalpy Includes the Kinetic Energy of Its Particles

The particles in a sample are in constant motion. In other words, these particles have kinetic energy. You know that the enthalpy of a sample is the energy that a sample has. So, the enthalpy of a sample also includes the total kinetic energy of its particles.

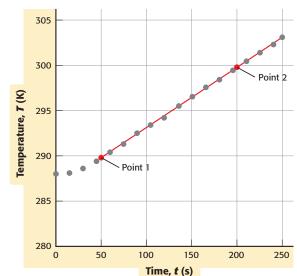
Imagine a gold ring being cooled. As the ring transfers energy as heat to its surroundings, there is a decrease in the motions of the atoms that make up the gold ring. The kinetic energies of the atoms decrease. As the total kinetic energy decreases, the enthalpy of the ring decreases. This decrease in the kinetic energy is observed as a decrease in temperature.

You may think that all the atoms in the ring have the same kinetic energy. However, some of the atoms of the gold ring move faster than other atoms in the ring. Therefore, both the total and average kinetic energies of a substance's particles are important to chemistry, because these quantities account for every particle's kinetic energy.

What happens to the motions of the gold atoms if the ring is cooled to absolute zero (T = 0.00 K)? The atoms still move! However, the average and total kinetic energies of the atoms at 0.00 K are the *minimum* average and total kinetic energies these atoms can have. This idea is true of any substance and its particles. The minimum average and total kinetic energies that make up a substance occur at 0.00 K.

How can the enthalpy change of a sample be calculated? Enthalpy changes can be calculated by using several different methods. The next section discusses molar heat capacity, which will be used to determine the enthalpy change of a sample.

**b Change in Water Temperature on Heating** 



### Figure 4

a This figure shows apparatus used for determining the molar heat capacity of water by supplying energy at a known constant rate and recording the temperature rise. **b** The graph shows the data points from the experiment. The red points are not data points; they were used in the calculation of the line's slope.

# **Molar Heat Capacity**

а

The *molar heat capacity* of a pure substance is the energy as heat needed to increase the temperature of 1 mol of the substance by 1 K. Molar heat capacity has the symbol C and the unit J/K•mol. Molar heat capacity is accurately measured only if no other process, such as a chemical reaction, occurs.

The following equation shows the relationship between heat and molar heat capacity, where q is the heat needed to increase the temperature of n moles of a substance by  $\Delta T$ .

$$q = nC\Delta T$$

heat = (amount in moles)(molar heat capacity)(change in temperature)

Experiments and analyses that are similar to **Figure 4** determine molar heat capacity. **Figure 4a** shows 20.0 mol of water, a thermometer, and a 100 W heater in a beaker. The temperature of the water is recorded every 15 s for 250 s. The data are graphed in **Figure 4b**.

The slope of the straight line that is drawn to closely match the data points can be used to determine water's molar heat capacity. During 150 s, the interval between t = 50 s and t = 200 s, the temperature of the water increased by 9.9 K. The value of the slope is calculated below.

slope = 
$$\frac{y_2 - y_1}{x_2 - x_1} = \frac{\Delta T}{\Delta t} = \frac{9.9 \text{ K}}{150 \text{ s}} = 0.066 \text{ K/s}$$

To calculate the molar heat capacity of water, you need to know the heater's power rating multiplied by the amount of time the heater warmed the water. This is because watts are equal to joules per second. So, *C* for  $H_2O$  can be determined by using the following equation. Also notice that  $\Delta t$  divided by  $\Delta T$  is the inverse of the slope calculated above.

$$C = \frac{q}{n\Delta T} = \frac{1.00 \times 10^2 \text{ J/s}}{n(slope)} = \frac{1.00 \times 10^2 \text{ J/s}}{(20.0 \text{ mol})(0.066 \text{ K/s})} = 76 \text{ J/K} \cdot \text{mol}$$



# SAMPLE PROBLEM A

# **Calculating the Molar Heat Capacity of a Sample**

Determine the energy as heat needed to increase the temperature of 10.0 mol of mercury by 7.5 K. The value of C for mercury is  $27.8 \text{ J/K} \cdot \text{mol.}$ 

# 1 Gather information.

The amount of mercury is 10.0 mol. C for Hg = 27.8 J/K•mol  $\Delta T$  = 7.5 K

# 2 Plan your work.

Use the values that are given in the problem and the equation  $q = nC\Delta T$  to determine q.

# **3** Calculate.

```
q = nC\Delta T

q = (10.0 \text{ mol})(27.8 \text{ J/K} \cdot \text{mol})(7.5 \text{ K})

q = 2085 \text{ J}
```

The answer should only have two significant figures, so it is reported as 2100 J or  $2.1\times10^3$  J.

# **4** Verify your results.

The calculation yields an energy as heat with the correct unit, *joules*. This result supports the idea that the answer is the energy as heat needed to raise 10.0 mol Hg 7.5 K.

# PRACTICE



- The molar heat capacity of tungsten is 24.2 J/K•mol. Calculate the energy as heat needed to increase the temperature of 0.40 mol of tungsten by 10.0 K.
- 2 Suppose a sample of NaCl increased in temperature by 2.5 K when the sample absorbed  $1.7 \times 10^2$  J of energy as heat. Calculate the number of moles of NaCl if the molar heat capacity is 50.5 J/K•mol.
- 3 Calculate the energy as heat needed to increase the temperature of 0.80 mol of nitrogen, N<sub>2</sub>, by 9.5 K. The molar heat capacity of nitrogen is 29.1 J/K•mol.

A 0.07 mol sample of octane,  $C_8H_{18}$ , absorbed  $3.5 \times 10^3$  J of energy. Calculate the temperature increase of octane if the molar heat capacity of octane is 254.0 J/K •mol.

#### Always convert temperatures to the Kelvin scale before carrying out calculations in this chapter. Notice that in molar heat capacity problems, you will never multiply heat by molar heat capacity. If you did multiply, the joules would not cancel.

PRACTICE HINT

Table 1         Molar Heat Capacities of Elements and Compounds			
Element	C (J/K∙mol)	Compound	C (J/K•mol)
Aluminum, Al(s)	24.2	Aluminum chloride, $AlCl_3(s)$	92.0
Argon, $Ar(g)$	20.8	Barium chloride, BaCl <sub>2</sub> (s)	75.1
Helium, He(g)	20.8	Cesium iodide, CsI(s)	51.8
Iron, $Fe(s)$	25.1	Octane, $C_8H_{18}(l)$	254.0
Mercury, $Hg(l)$	27.8	Sodium chloride, NaCl(s)	50.5
Nitrogen, $N_2(g)$	29.1	Water, $H_2O(g)$	36.8
Silver, Ag(s)	25.3	Water, $H_2O(l)$	75.3
Tungsten W(s)	24.2	Water, $H_2O(s)$	37.4

 Table 1
 Molar Heat Capacities of Elements and Compounds

### **Molar Heat Capacity Depends on the Number of Atoms**

The molar heat capacities of a variety of substances are listed in **Table 1**. One mole of tungsten has a mass of 184 g, while one mole of aluminum has a mass of only about 27 g. So, you might expect that much more heat is needed to change the temperature of 1 mol W than is needed to change the temperature of 1 mol W than is needed to change the temperature of 1 mol Al. This is not true, however. Notice that the molar heat capacities of all of the metals are nearly the same. The temperature of 1 mol of *any* solid metal is raised 1 K when the metal absorbs about 25 J of heat. The reason the temperature is raised is that the energy is absorbed by increasing the kinetic energy of the atoms in the metal, and every metal has exactly the same number of atoms in one mole.

Notice in **Table 1** that the same "about 25 joule" rule also applies to the molar heat capacities of solid ionic compounds. One mole barium chloride has three times as many ions as atoms in 1 mol of metal. So, you expect the molar heat capacity for  $BaCl_2$  to be  $C = 3 \times 25$  J/K•mol. The value in **Table 1**, 75.1 J/K•mol, is similar to this prediction.

### Molar Heat Capacity Is Related to Specific Heat

The specific heat of a substance is represented by  $c_p$  and is the energy as heat needed to raise the temperature of one gram of substance by one kelvin. Remember that molar heat capacity of a substance, C, has a similar definition except that molar heat capacity is related to moles of a substance not to the mass of a substance. Because the molar mass is the mass of 1 mol of a substance, the following equation is true.

M (g/mol) ×  $c_p$  (J/K•g) = C (J/K•mol) (molar mass)(specific heat) = (molar heat capacity)



Refer to the "Matter and Energy" chapter for a discussion of specific heat.

### **Heat Results in Disorderly Particle Motion**

When a substance receives energy in the form of heat, its enthalpy increases and the kinetic energy of the particles that make up the substance increases. The direction in which any particle moves is not related to the direction in which its neighboring particles move. The motions of these particles are *random*.

Suppose the substance was a rubber ball and you kicked the ball across a field. The energy that you gave the ball produces a different result than heat because the energy caused the particles in the ball to move together and in the same direction. The kinetic energy that you gave the particles in the ball is not random but is *concerted*.

Do you notice any relationships between energy and motion? Heat often produces disorderly particle motion. Other types of energy can produce orderly motion or orderly positioning of particles.

## **O** Section Review

### **UNDERSTANDING KEY IDEAS**

- **1.** What is heat?
- 2. What is temperature?
- 3. How does temperature differ from heat?
- **4.** What is the enthalpy of a substance?
- **5.** Define *molar heat capacity*.
- **6.** How does molar heat capacity differ from specific heat?
- **7.** How is the Kelvin temperature scale different from the Celsius and Fahrenheit scales?

### **PRACTICE PROBLEMS**

- 8. Calculate the molar heat capacity of diamond, given that 63 J were needed to heat a 1.2 g of diamond by  $1.0 \times 10^2$  K.
- 9. Use the molar heat capacity for aluminum from Table 1 to calculate the amount of energy needed to raise the temperature of 260.5 g of aluminum from 0°C to 125°C.
- 10. Use the molar heat capacity for iron fromTable 1 to calculate the amount of energy needed to raise the temperature of 260.5 g of iron from 0°C to 125°C.

- 11. A sample of aluminum chloride increased in temperature by 3.5 K when the sample absorbed  $1.67 \times 10^2$  J of energy. Calculate the number of moles of aluminum chloride in this sample. Use **Table 1**.
- 12. Use Table 1 to determine the final temperature when  $2.5 \times 10^2$  J of energy as heat is transferred to 0.20 mol of helium at 298 K.
- **13.** Predict the final temperature when 1.2 kJ of energy as heat is transferred from  $1.0 \times 10^2$  mL of water at 298 K.
- **14.** Use **Table 1** to determine the specific heat of silver.
- **15.** Use **Table 1** to determine the specific heat of sodium chloride.

### **CRITICAL THINKING**

- **16.** Why is a temperature difference the same in Celsius and Kelvin?
- 17. Predict the molar heat capacities of PbS(s) and Ag<sub>2</sub>S(s).
- **18.** Use **Table 1** to predict the molar heat capacity of  $FeCl_3(s)$ .
- **19.** Use your answer from item 18 to predict the specific heat of  $\text{FeCl}_3(s)$ .



### **Using Enthalpy**

### **Key Terms**

thermodynamics

### **O**BJECTIVES

**Define** thermodynamics.

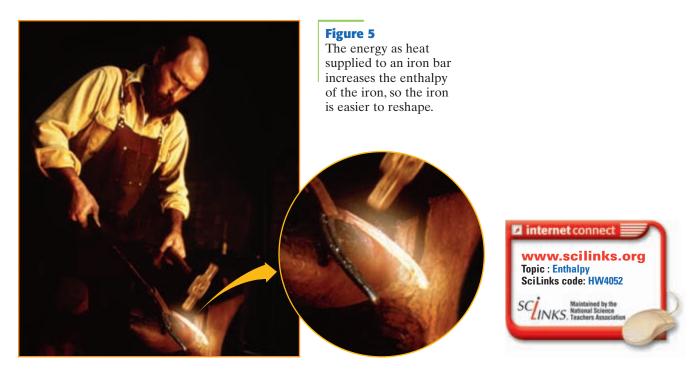
**Calculate** the enthalpy change for a given amount of substance for a given change in temperature.

### **Molar Enthalpy Change**

Because enthalpy is the total energy of a system, it is an important quantity. However, the only way to measure energy is through a change. In fact, there's no way to determine the true value of H. But  $\Delta H$  can be measured as a change occurs. The enthalpy change for one mole of a pure substance is called *molar enthalpy change*. The blacksmith in **Figure 5** is causing a molar enthalpy change by heating the iron horseshoe. Though describing a physical change by a chemical equation is unusual, the blacksmith's work could be described as follows.

 $Fe(s, 300 \text{ K}) \longrightarrow Fe(s, 1100 \text{ K}) \quad \Delta H = 20.1 \text{ kJ/mol}$ 

This equation indicates that when 1 mol of solid iron is heated from 27°C to 827°C, its molar enthalpy increases by 20 100 joules.



### **Molar Heat Capacity Governs the Changes**

The iron that the blacksmith uses does not change state and is not involved in a chemical reaction. So, the change in enthalpy of the iron horseshoe represents only a change in the kinetic energy of the iron atoms. When a pure substance is only heated or cooled, the amount of heat involved is the same as the enthalpy change. In other words,  $\Delta H = q$  for the heating or cooling of substances. So the molar enthalpy change is related to the molar heat capacity by the following equation.

molar enthalpy change =  $C\Delta T$ 

molar enthalpy change = (molar heat capacity)(temperature change)

Note that this equation does not apply to chemical reactions or changes of state.

### SAMPLE PROBLEM B

### **Calculating Molar Enthalpy Change for Heating**

How much does the molar enthalpy change when ice warms from -5.4 °C to -0.2 °C?

### 1 Gather information.

 $T_{\text{initial}} = -5.4 \text{ °C} = 267.8 \text{ K}$  and  $T_{\text{final}} = -0.2 \text{ °C} = 273.0 \text{ K}$ For H<sub>2</sub>O(s), C = 37.4 J/K • mol.

### 2 Plan your work.

**3** Calculate.

The change in temperature is  $\Delta T = T_{\text{final}} - T_{\text{initial}} = 5.2$  K. Because there is no reaction and the ice does not melt, you can use the equation below to determine the molar enthalpy change.

$$\Delta H = C \Delta T$$

### **PRACTICE HINT**

Remember that molar enthalpy change has units of kJ/mol.

$$\Delta H = C(\Delta T) = \left(37.4 \text{ } \frac{\text{J}}{\text{K} \cdot \text{mol}}\right)(5.2 \text{ K}) = 1.9 \times 10^2 \text{ } \frac{\text{J}}{\text{mol}}$$

The molar enthalpy change is 0.19 kJ/mol.

### **4** Verify your results.

The *C* of ice is about 40 J/K•mol and its temperature change is about 5 K, so you should expect a molar enthalpy increase of about 200 J/mol, which is close to the calculated answer.

### PRACTICE



Calculate the molar enthalpy change of  $H_2O(l)$  when liquid water is heated from 41.7°C to 76.2°C.

- **2** Calculate the  $\Delta H$  of NaCl when it is heated from 0.0°C to 100.0°C.
- **3** Calculate the molar enthalpy change when tungsten is heated by 15 K.

### SAMPLE PROBLEM C

### **Calculating the Molar Enthalpy Change for Cooling**

Calculate the molar enthalpy change when an aluminum can that has a temperature of 19.2°C is cooled to a temperature of 4.00°C.

### **1** Gather information.

For Al,  $C = 24.2 \text{ J/K} \cdot \text{mol.}$  $T_{\text{initial}} = 19.2 \,^{\circ}\text{C} = 292 \text{ K}$  $T_{\text{final}} = 4.00 \,^{\circ}\text{C} = 277 \text{ K}$ 

### 2 Plan your work.

The change in temperature is calculated by using the following equation.

$$\Delta T = T_{\text{final}} - T_{\text{initial}} =$$
  
277 K - 292 K = -15 K

To determine the molar enthalpy change, use the equation  $\Delta H = C\Delta T$ .

### **3** Calculate.

 $\Delta H = C\Delta T$  $\Delta H = (24.2 \text{ J/K} \cdot \text{mol})(-15 \text{ K}) = -360 \text{ J/mol}$ 

### Verify your results.

The calculation shows the molar enthalpy change has units of joules per mole. The enthalpy value is negative, which indicates a cooling process.

### PRACTICE

- The molar heat capacity of Al(s) is 24.2 J/K•mol. Calculate the molar enthalpy change when Al(s) is cooled from 128.5°C to 22.6°C.
- 2 Lead has a molar heat capacity of 26.4 J/K•mol. What molar enthalpy change occurs when lead is cooled from 302°C to 275°C?
- 3 Calculate the molar enthalpy change when mercury is cooled 10 K. The molar heat capacity of mercury is 27.8 J/K•mol.

### **Enthalpy Changes of Endothermic or Exothermic Processes**

Notice the molar enthalpy change for **Sample Problem B.** This enthalpy change is positive, which means that the heating of a sample requires energy. So, the heating of a sample is an endothermic process. In contrast, the cooling of a sample releases energy or has a negative enthalpy change and is an exothermic process, such as the process in **Sample Problem C.** In fact, you can use enthalpy changes to determine if a process is endothermic or exothermic. Processes that have positive enthalpy changes are endothermic and processes that have negative enthalpy changes are exothermic.

### PRACTICE HINT

Remember that the  $\Delta$  notation always represents initial value subtracted from the final value, even if the initial value is larger than the final value.



### **Enthalpy of a System of Several Substances**

You have read about how a substance's enthalpy changes when the substance receives energy as heat. Enthalpy changes can be found for a system of substances, such as the reaction shown in Figure 6. In this figure, hydrogen gas reacts with bromine liquid to form the gas hydrogen bromide, HBr, and to generate energy as heat. Energy transfers out of this system in the form of heat because the enthalpy of the product 2HBr is less than the enthalpy of the reactants H<sub>2</sub> and Br<sub>2</sub>. Or, the enthalpy of 2HBr is less than the enthalpy of  $H_2$  and  $Br_2$ , so the enthalpy change is negative for this reaction. This negative enthalpy change reveals that the reaction is exothermic.

Enthalpy is the first of three thermodynamic properties that you will encounter in this chapter. **Thermodynamics** is a science that examines various processes and the energy changes that accompany the processes. By studying and measuring thermodynamic properties, chemists have learned to predict whether a chemical reaction can occur and what kind of energy change it will have.



### thermodynamics

the branch of science concerned with the energy changes that accompany chemical and physical changes

#### **Figure 6**

When hydrogen gas and bromine liquid react, hydrogen bromide gas is formed and energy is released.

### Writing Equations for Enthalpy Changes

Do you remember the equation that represents the molar enthalpy change when the iron horseshoe is heated?

$$Fe(s, 300 \text{ K}) \longrightarrow Fe(s, 1100 \text{ K}) \quad \Delta H = 20.1 \text{ kJ/mol}$$

Just as an equation can be written for the enthalpy change in the blacksmith's iron, an equation can be written for the enthalpy change that occurs during a change of state or a chemical reaction. The thermodynamics of changes of state are discussed in the chapter entitled "States and Intermolecular Forces." An example of an equation for a chemical reaction is the following equation for the hydrogen and bromine reaction.

 $H_2(g, 298 \text{ K}) + Br_2(l, 298 \text{ K}) \longrightarrow 2HBr(g, 298 \text{ K}) \quad \Delta H = -72.8 \text{ kJ}$ 

Notice that the enthalpy change for this reaction and other chemical reactions are written using the symbol  $\Delta H$ . Also, notice that the negative enthalpy change indicates the reaction is exothermic. Enthalpy changes that are involved in chemical reactions are the subject of section three of this chapter.



### **UNDERSTANDING KEY IDEAS**

- **1.** Name and define the quantity represented by *H*.
- **2.** During a heating or cooling process, how are changes in enthalpy and temperature related?
- **3.** What is thermodynamics?

### **PRACTICE PROBLEMS**

- **4.** A block of ice is cooled from  $-0.5^{\circ}$ C to  $-10.1^{\circ}$ C. Calculate the temperature change,  $\Delta T$ , in degrees Celsius and in kelvins.
- **5.** Calculate the molar enthalpy change when a block of ice is heated from -8.4 °C to -5.2 °C.
- **6.** Calculate the molar enthalpy change when  $H_2O(l)$  is cooled from 48.3°C to 25.2°C.

- 7. The molar heat capacity of benzene,  $C_6H_6(l)$ , is 136 J/K•mol. Calculate the molar enthalpy change when the temperature of  $C_6H_6(l)$  changes from 19.7°C to 46.8°C.
- **8.** The molar heat capacity of diethyl ether,  $(C_2H_5)_2O(l)$ , is 172 J/K•mol. What is the temperature change if the molar enthalpy change equals -186.9 J/mol?
- **9.** If the enthalpy of 1 mol of a compound decreases by 428 J when the temperature decreases by 10.0 K, what is the compound's molar heat capacity?

### **CRITICAL THINKING**

- **10.** Under what circumstances could the enthalpy of a system be increased without the temperature rising?
- **11.** What approximate enthalpy increase would you expect if you heated one mole of a solid metal by 40 K?

### S E C T I O N

### Changes in Enthalpy During Chemical Reactions

**Key Terms** 

- calorimetry
- calorimeter
- Hess's law



Refer to the "Science of Chemistry" chapter for a discussion of endothermic and exothermic reactions.

### **O**BJECTIVES

- **Explain** the principles of calorimetry.
  - **Use** Hess's law and standard enthalpies of formation to calculate  $\Delta H$ .

### **Changes in Enthalpy Accompany Reactions**

Changes in enthalpy occur during reactions. A change in enthalpy during a reaction depends on many variables, but temperature is one of the most important variables. To standardize the enthalpies of reactions, data are often presented for reactions in which both reactants and products have the *standard thermodynamic temperature* of 25.00°C or 298.15 K.

Chemists usually present a thermodynamic value for a chemical reaction by using the chemical equation, as in the example below.

$$\frac{1}{2}$$
H<sub>2</sub>(g) +  $\frac{1}{2}$ Br<sub>2</sub>(l)  $\longrightarrow$  HBr(g)  $\Delta H = -36.4$  kJ


This equation shows that when 0.5 mol of  $H_2$  reacts with 0.5 mol of  $Br_2$  to produce 1 mol HBr and all have a temperature of 298.15 K, the enthalpy decreases by 36.4 kJ.

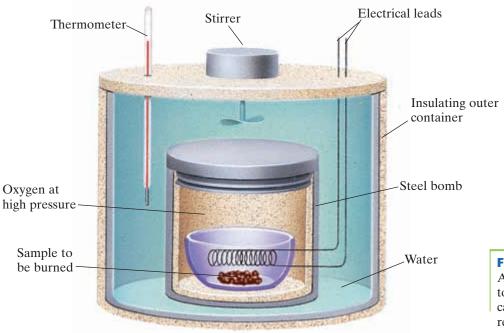
Remember that reactions that have negative enthalpy changes are exothermic, and reactions that have positive enthalpy changes are endothermic.



#### Figure 7

The combustion of charcoal generates energy as heat and cooks the food on the grill.





#### **Figure 8**

A bomb calorimeter is used to measure enthalpy changes caused by combustion reactions.

### **Chemical Calorimetry**

For the  $H_2$  and  $Br_2$  reaction, in which  $\Delta H$  is negative, the total energy of the reaction decreases. Energy cannot disappear, so what happens to the energy? The energy is released as heat by the system. If the reaction was endothermic, energy in the form of heat would be absorbed by the system and the enthalpy would increase.

The experimental measurement of an enthalpy change for a reaction is called **calorimetry**. Combustion reactions, such as the reaction in **Figure 7**, are always exothermic. The enthalpy changes of combustion reactions are determined using a bomb **calorimeter**, such as the one shown in **Figure 8**. This instrument is a sturdy, steel vessel in which the sample is ignited electrically in the presence of high-pressure oxygen. The energy from the combustion is absorbed by a surrounding water bath and by other parts of the calorimeter. The water and the other parts of the calorimeter have known specific heats. So, a measured temperature increase can be used to calculate the energy released in the combustion reaction and then the enthalpy change. In **Figure 7**, the combustion of 1.00 mol of carbon yields 393.5 kJ of energy.

$$C(s) + O_2(g) \longrightarrow CO_2(g) \quad \Delta H = -393.5 \text{ kJ}$$

### **Nutritionists Use Bomb Calorimetry**

Inside the pressurized oxygen atmosphere of a bomb calorimeter, most organic matter, including food, fabrics, and plastics, will ignite easily and burn rapidly. Some samples of matter may even explode, but the strong walls of the calorimeter contain the explosions. Sample sizes are chosen so that there is excess oxygen during the combustion reactions. Under these conditions, the reactions go to completion and produce carbon dioxide, water, and possibly other compounds.

#### calorimetry

the measurement of heat-related constants, such as specific heat or latent heat

#### calorimeter

a device used to measure the heat absorbed or released in a chemical or physical change

### Figure 9

Nutritionists work with bomb-calorimeter data for a recipe's ingredients to determine the food-energy content of meals.



Nutritionists, such as the nutritionist shown in **Figure 9**, use bomb calorimetry to measure the energy content of foods. To measure the energy, nutritionists assume that all the combustion energy is available to the body as we digest food. For example, consider table sugar,  $C_{12}H_{22}O_{11}$ , also known as sucrose. Its molar mass is 342.3 g/mol. When 342.3 grams of sugar are burned in a bomb calorimeter, the 1.505 kg of the calorimeter's water bath increased in temperature by  $3.524^{\circ}$ C. The enthalpy change can be calculated and is shown below.

$$C_{12}H_{22}O_{11}(s) + 12O_2(g) \longrightarrow 12CO_2(g) + 11H_2O(l) \quad \Delta H = -2226 \text{ kJ}$$

When enthalpy changes are reported in this way, a coefficient in the chemical equation indicates the number of moles of a substance. So, the equation above describes the enthalpy change when 1 mol of sucrose reacts with 12 mol of oxygen to produce 12 mol of carbon dioxide and 11 mol of liquid water, at 298.15 K.

Calorimetric measurements can be made with very high precision. In fact, most thermodynamic quantities are known to many significant figures.

### **Adiabatic Calorimetry Is Another Strategy**

Instead of using a water bath to absorb the energy generated by a chemical reaction, *adiabatic calorimetry* uses an insulating vessel. The word *adiabatic* means "not allowing energy to pass through." So, no energy can enter or escape this type of vessel. As a result, the reaction mixture increases in temperature if the reaction is exothermic or decreases in temperature if the reaction is endothermic. If the system's specific heat is known, the reaction enthalpy can be calculated. Adiabatic calorimetry is used for reactions that are not ignited, such as for reactions in aqueous solution.



### **Hess's Law**

Any two processes that both start with the same reactants in the same state and finish with the same products in the same state will have the same enthalpy change. This statement is the basis for **Hess's law**, which states that the overall enthalpy change in a reaction is equal to the sum of the enthalpy changes for the individual steps in the process.

Consider the following reaction, the synthesis of 4 mol of phosphorus pentachloride, PCl<sub>5</sub>, when phosphorus is burned in excess chlorine.

$$P_4(s) + 10Cl_2(g) \longrightarrow 4PCl_5(g) \quad \Delta H = -1596 \text{ kJ}$$

Phosphorus pentachloride may also be prepared in a two-step process.

Step 1: 
$$P_4(s) + 6Cl_2(g) \rightarrow 4PCl_3(g) \quad \Delta H = -1224 \text{ kJ}$$
  
Step 2:  $PCl_3(g) + Cl_2(g) \rightarrow PCl_5(g) \quad \Delta H = -93 \text{ kJ}$ 


However, the second reaction must take place four times for each occurrence of the first reaction in the two-step process. This two-step process is more accurately described by the following equations.

$$P_4(s) + 6Cl_2(g) \longrightarrow 4PCl_3(g) \quad \Delta H = -1224 \text{ kJ}$$
$$4PCl_3(g) + 4Cl_2(g) \longrightarrow 4PCl_5(g) \quad \Delta H = 4(-93 \text{ kJ}) = -372 \text{ kJ}$$

So, the total change in enthalpy by the two-step process is as follows:

$$(-1224 \text{ kJ}) + (-372 \text{ kJ}) = -1596 \text{ kJ}$$

This enthalpy change,  $\Delta H$ , for the two-step process is the same as the enthalpy change for the direct route of the formation of PCl<sub>5</sub>. This example is in agreement with Hess's law.



#### Hess's law

the law that states that the amount of heat released or absorbed in a chemical reaction does not depend on the number of steps in the reaction

### Figure 10

In football, as in Hess's law, only the initial and final conditions matter. If a quarterback drops back 5 yards and passes the ball a total of 10 yards, the net gain is only 5 yards.

### **Using Hess's Law and Algebra**

Chemical equations can be manipulated using rules of algebra to get a desired equation. When equations are added or subtracted, enthalpy changes must be added or subtracted. And when equations are multiplied by a constant, the enthalpy changes must also be multiplied by that constant. For example, the enthalpy of the formation of CO, when  $CO_2$  and solid carbon are reactants, is found using the equations below.

$$2C(s) + O_2(g) \longrightarrow 2CO(g) \quad \Delta H = -221 \text{ kJ}$$
$$C(s) + O_2(g) \longrightarrow CO_2(g) \quad \Delta H = -393 \text{ kJ}$$

You cannot simply add these equations because  $CO_2$  would not be a reactant. But if you subtract or reverse the second equation, carbon dioxide will be on the correct side of the equation. This process is shown below.

$$-C(s) - O_2(g) \longrightarrow -CO_2(g) \quad \Delta H = -(-393 \text{ kJ})$$
$$CO_2(g) \longrightarrow C(s) + O_2(g) \quad \Delta H = 393 \text{ kJ}$$

So, reversing an equation causes the enthalpy of the new reaction to be the negative of the enthalpy of the original reaction. Now add the two equations to get the equation for the formation of CO by using  $CO_2$  and C.

$$\frac{2C(s) + O_2(g) \longrightarrow 2CO(g) \quad \Delta H = -221 \text{ kJ}}{CO_2(g) \longrightarrow C(s) + O_2(g) \quad \Delta H = 393 \text{ kJ}}$$
$$\frac{2C(s) + O_2(g) + CO_2(g) \longrightarrow 2CO(g) + C(s) + O_2(g) \quad \Delta H = 172 \text{ kJ}}{\Delta H = 172 \text{ kJ}}$$

Oxygen and carbon that appear on both sides of the equation can be canceled. So, the final equation is as shown below.

$$C(s) + CO_2(g) \longrightarrow 2CO(g) \quad \Delta H = 172 \text{ kJ}$$

### **Standard Enthalpies of Formation**

The enthalpy change in forming 1 mol of a substance from elements in their standard states is called the *standard enthalpy of formation* of the substance,  $\Delta H_f^0$ . Many values of  $\Delta H_f^0$  are listed in **Table 2.** Note that the values of the standard enthalpies of formation for elements are 0. From a list of standard enthalpies of formation, the enthalpy change of any reaction for which data is available can be calculated. For example, the following reaction can be considered to take place in four steps.

$$SO_2(g) + NO_2(g) \longrightarrow SO_3(g) + NO(g) \quad \Delta H = ?$$

Two of these steps convert the reactants into their elements. Notice that the reverse reactions for the formations of  $SO_2$  and  $NO_2$  are used. So, the standard enthalpies of formation for these reverse reactions are the negative of the standard enthalpies of formation for  $SO_2$  and  $NO_2$ .

$$SO_2(g) \longrightarrow \frac{1}{8}S_8(s) + O_2(g) \quad \Delta H = -\Delta H_f^0 = -(-296.8 \text{ kJ/mol})$$
$$NO_2(g) \longrightarrow \frac{1}{2}N_2(g) + O_2(g) \quad \Delta H = -\Delta H_f^0 = -(33.1 \text{ kJ/mol})$$

Table 2Standard Enthalpies of Formation				
Substance	∆ <i>H<sup>o</sup>(</i> kJ/mol)	Substance	∆ <i>H<sup>o</sup></i> (kJ/mol)	
$Al_2O_3(s)$	-1676.0	$H_2O(g)$	-241.8	
$CaCO_3(s)$	-1206.9	$H_2O(l)$	-285.8	
CaO(s)	-634.9	$Na^+(g)$	609.4	
$Ca(OH)_2(s)$	-985.2	NaBr(s)	-361.1	
$C_2H_6(g)$	-83.8	$Na_2CO_3(s)$	-1130.7	
$CH_4(g)$	-74.9	NO(g)	90.3	
$\mathrm{CO}(g)$	-110.5	$NO_2(g)$	33.1	
$CO_2(g)$	-393.5	Pb(s)	0	
$Fe_2O_3(s)$	-825.5	$SO_2(g)$	-296.8	
$H_2(g)$	0	$SO_3(g)$	-395.8	
$\operatorname{Hg}(l)$	0	ZnO(s)	-348.3	

Table 2 Standard Enthalpies of Formation

Refer to Appendix A for more standard enthalpies of formation.

The two other steps, which are listed below reform those elements into the products.

$$\frac{1}{8}S_8(s) + \frac{3}{2}O_2(g) \longrightarrow SO_3(g) \quad \Delta H_f^0 = -395.8 \text{ kJ/mol}$$
$$\frac{1}{2}N_2(g) + \frac{1}{2}O_2(g) \longrightarrow NO(g) \quad \Delta H_f^0 = 90.3 \text{ kJ/mol}$$

In fact, the enthalpy change of any reaction can be determined in the same way—the reactants can be converted to their elements, and the elements can be recombined into the products. Why? Hess's law states that the overall enthalpy change of a reaction is the same, whether for a single-step process or a multiple step one. If you apply this rule, the exothermic reaction that forms sulfur trioxide and nitrogen oxide has the enthalpy change listed below.

$$SO_2(g) + NO_2(g) \longrightarrow SO_3(g) + NO(g)$$
  

$$\Delta H = (\Delta H_{f, NO}^0 + \Delta H_{f, SO_3}^0) + (-\Delta H_{f, NO_2}^0 - \Delta H_{f, SO_2}^0)$$
  

$$\Delta H = (90.3 \text{ kJ/mol} - 395.8 \text{ kJ/mol}) + (-33.1 \text{ kJ/mol} + 296.8 \text{ kJ/mol}) = -41.8 \text{ kJ/mol}$$

When using standard enthalpies of formation to determine the enthalpy change of a chemical reaction, remember the following equation.

$$\Delta H_{\text{reaction}} = \Delta H_{\text{products}} - \Delta H_{\text{reactants}}$$

### SAMPLE PROBLEM D

### **Calculating a Standard Enthalpy of Formation**

Calculate the standard enthalpy of formation of pentane,  $C_5H_{12}$ , using the given information.

(1) 
$$C(s) + O_2(g) \longrightarrow CO_2(g) \quad \Delta H_f^0 = -393.5 \text{ kJ/mol}$$
  
(2)  $H_2(g) + \frac{1}{2}O_2(g) \longrightarrow H_2O(l) \quad \Delta H_f^0 = -285.8 \text{ kJ/mol}$   
(3)  $C_5H_{12}(g) + 8O_2(g) \longrightarrow 5CO_2(g) + 6H_2O(l) \quad \Delta H = -3535.6 \text{ kJ/mol}$ 

### Gather information.

The equation for the standard enthalpy of formation is

$$5C(s) + 6H_2(g) \longrightarrow C_5H_{12}(g) \quad \Delta H_f^0 = ?$$

### Plan your work.

 $C_5H_{12}$  is a product, so reverse the equation (3) and the sign of  $\Delta H$ . Multiply equation (1) by 5 to give 5C as a reactant. Multiply equation (2) by 6 to give  $6H_2$  as a reactant.

### 3 Calculate.

(1)  $5C(s) + 5O_2(g) \longrightarrow 5CO_2(g) \quad \Delta H = 5(-393.5 \text{ kJ/mol})$ (2)  $6H_2(g) + 3O_2(g) \longrightarrow 6H_2O(l) \quad \Delta H = 6(-285.8 \text{ kJ/mol})$ (3)  $5CO_2(g) + 6H_2O(l) \longrightarrow C_5H_{12}(g) + 8O_2(g) \quad \Delta H = 3536.6 \text{ kJ/mol}$  $5C(s) + 6H_2(g) \longrightarrow C_5H_{12}(g) \quad \Delta H_f^0 = -145.7 \text{ kJ/mol}$ 

### **4** Verify your results.

The unnecessary reactants and products cancel to give the correct equation.

### PRACTICE



Calculate the enthalpy change for the following reaction.

$$NO(g) + \frac{1}{2}O_2(g) \longrightarrow NO_2(g)$$

2 Calculate the enthalpy change for the combustion of methane gas,  $CH_4$ , to form  $CO_2(g)$  and  $H_2O(l)$ .

### SAMPLE PROBLEM E

### **Calculating a Reaction's Change in Enthalpy**

Calculate the change in enthalpy for the reaction below by using data from **Table 2.** 

 $2H_2(g) + 2CO_2(g) \longrightarrow 2H_2O(g) + 2CO(g)$ 

Then, state whether the reaction is exothermic or endothermic.

### PRACTICE HINT

A positive  $\Delta H$  means that the reaction has absorbed energy or that the reaction is endothermic. A negative  $\Delta H$ means that the reaction has released energy or that the reaction is exothermic.

### 1 Gather information.

Standard enthalpies of formation for the products are as follows: For H<sub>2</sub>O(*g*),  $\Delta H_f^0 = -241.8$  kJ/mol. For CO(*g*),  $\Delta H_f^0 = -110.5$  kJ/mol. Standard enthalpies of formation for the reactants are as follows: For H<sub>2</sub>(*g*),  $\Delta H_f^0 = 0$  kJ/mol. For CO<sub>2</sub>(*g*),  $\Delta H_f^0 = -393.5$  kJ/mol.

### 2 Plan your work.

The general rule is  $\Delta H = \Delta H(\text{products}) - \Delta H(\text{reactants})$ . So,  $\Delta H = (\text{mol H}_2\text{O}(g)) \Delta H_f^0 (\text{for H}_2\text{O}(g)) + (\text{mol CO}(g)) \Delta H_f^0 (\text{for CO}(g)) - (\text{mol H}_2(g)) \Delta H_f^0 (\text{for H}_2(g)) - (\text{mol CO}_2(g)) \Delta H_f^0 (\text{for CO}_2(g)).$ 

### **3** Calculate.

 $\Delta H = (2 \text{ mol})(-241.8 \text{ kJ/mol}) + (2 \text{ mol})(-110.5 \text{ kJ/mol}) - (2 \text{ mol})(0 \text{ kJ/mol}) - (2 \text{ mol})(-393.5 \text{ kJ/mol}) = 82.4 \text{ kJ}$ Because the enthalpy change is positive, the reaction is endothermic.

### **4** Verify your results.

The enthalpy of the reactants, -787 kJ, is more negative than that of the products, -704.6 kJ, and shows that the total energy of the reaction increases by 82.4 kJ.

### PRACTICE

**1** Use data from **Table 2** to calculate  $\Delta H$  for the following reaction.

$$C_2H_6(g) + \frac{1}{2}O_2(g) \longrightarrow 2CO_2(g) + 3H_2O(g)$$

2 The exothermic reaction known as lime slaking is  $CaO(s) + H_2O(l) \rightarrow Ca(OH)_2(s)$ . Calculate  $\Delta H$  from the data in **Table 2.** 

### **PRACTICE HINT**

Always be sure to check the states of matter when you use standard enthalpy of formation data.  $H_2O(g)$  and  $H_2O(l)$  have different values.



## **Section Review**

### **UNDERSTANDING KEY IDEAS**

- **1.** What is the standard thermodynamic temperature?
- 2. Why are no elements listed in Table 2?
- **3.** How do bomb calorimetry and adiabatic calorimetry differ?

### **PRACTICE PROBLEMS**

**4.** Use **Table 2** to calculate  $\Delta H$  for the decomposition of calcium carbonate into

calcium oxide and carbon dioxide.

5. What enthalpy change accompanies the reaction  $2Al(s) + 3H_2O(l) \rightarrow$ 

 $Al_2O_3(s) + 3H_2(g)?$ 

### **CRITICAL THINKING**

- **6. Table 2** includes two entries for water. What does the difference between the two values represent?
- **7.** What general conclusion can you draw from observing that most standard enthalpies of formation are negative?

### S E C T I O N



### **Order and Spontaneity**

### **Key Terms**

- entropy
- Gibbs energy

internet connect

Topic: Entropy SciLinks code: HW4053

www.scilinks.org

INKS Teachers Assess

a measure of the randomness or disorder of a system

d by the

### **OBJECTIVES**

- **Define** *entropy*, and discuss the factors that influence the sign and magnitude of  $\Delta S$  for a chemical reaction.
- **Describe** Gibbs energy, and discuss the factors that influence the sign and magnitude of  $\Delta G$ .
- **Indicate** whether  $\Delta G$  values describe spontaneous or nonspontaneous reactions.

### Entropy

Some reactions happen easily, but others do not. For example, sodium and chlorine react when they are brought together. However, nitrogen and oxygen coexist in the air you breathe without forming poisonous nitrogen monoxide, NO. One factor you can use to predict whether reactions will occur is enthalpy. A reaction is more likely to occur if it is accompanied by a *decrease in enthalpy* or if  $\Delta H$  is negative.

But a few processes that are endothermic can occur easily. Why? Another factor known as entropy can determine if a process will occur. **Entropy,** *S*, is a measure of the disorder in a system and is a thermodynamic property. Entropy is not a form of energy and has the units joules per kelvin, J/K. A process is more likely to occur if it is accompanied by an *increase in entropy*; that is,  $\Delta S$  is positive.

#### Figure 11

entropy

**a** Crystals of potassium permanganate, KMnO<sub>4</sub>, are dropped into a beaker of water and dissolve to produce the  $K^+(aq)$ and  $MnO^-_4(aq)$  ions.





**b** Diffusion causes entropy to increase and leads to a uniform solution.

Reaction	Entropy change, $\Delta S$ (J/K)
$CaCO_3(s) + 2H_3O^+(aq) \longrightarrow Ca^{2+}(aq) + CO_2(g) + 3H_2O(l)$	138
$\operatorname{NaCl}(s) \longrightarrow \operatorname{Na}^+(aq) + \operatorname{Cl}^-(aq)$	43
$N_2(g) + O_2(g) \longrightarrow 2NO(g)$	25
$\operatorname{CH}_4(g) + 2\operatorname{O}_2(g) \longrightarrow \operatorname{CO}_2(g) + 2\operatorname{H}_2\operatorname{O}(g)$	-5
$2\operatorname{Na}(s) + \operatorname{Cl}_2(g) \longrightarrow 2\operatorname{NaCl}(s)$	-181
$2\mathrm{NO}_2(g) \longrightarrow \mathrm{N}_2\mathrm{O}_4(g)$	-176

### Table 3 Standard Entropy Changes for Some Reactions

### **Factors That Affect Entropy**

If you scatter a handful of seeds, you have dispersed them. You have created a more disordered arrangement. In the same way, as molecules or ions become dispersed, their disorder increases and their entropy increases. In **Figure 11**, the intensely violet permanganate ions,  $MnO_4^-(aq)$  are initially found only in a small volume of solution. But they gradually spread until they occupy the whole beaker. You can't see the potassium  $K^+(aq)$  ions because these ions are colorless, but they too have dispersed. This process of dispersion is called *diffusion* and causes the increase in entropy.

Entropy also increases as solutions become more dilute or when the pressure of a gas is reduced. In both cases, the molecules fill larger spaces and so become more disordered. Entropies also increase with temperature, but this effect is not great unless a phase change occurs.

The entropy can change during a reaction. The entropy of a system can increase when the total number of moles of product is greater than the total number of moles of reactant. Entropy can increase in a system when the total number of particles in the system increases. Entropy also increases when a reaction produces more gas particles, because gases are more disordered than liquids or solids.

**Table 3** lists the entropy changes of some familiar chemical reactions. Notice that entropy decreases as sodium chloride forms: 2 mol of sodium combine with 1 mol of chlorine to form 2 mol of sodium chloride.

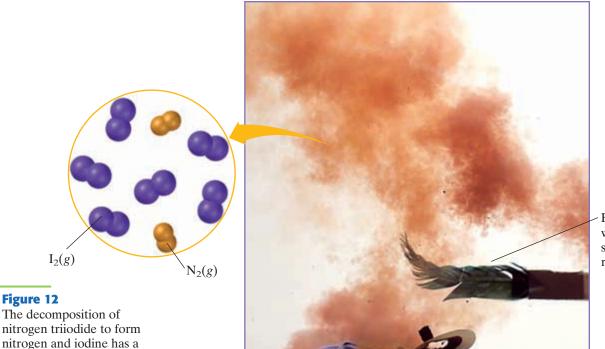
 $2Na(s) + Cl_2(g) \longrightarrow 2NaCl(s) \quad \Delta S = -181 \text{ J/K}$ 

This decrease in entropy is because of the order present in crystalline sodium chloride.

Also notice that the entropy increases when 1 mol of sodium chloride dissolves in water to form 1 mol of aqueous sodium ions and 1 mol of aqueous chlorine ions.

$$\operatorname{NaCl}(s) \longrightarrow \operatorname{Na}^+(aq) + \operatorname{Cl}^-(aq) \quad \Delta S = 43 \text{ J/K}$$

This increase in entropy is because of the order lost when a crystalline solid dissociates to form ions.



Feather, which starts reaction

### **Hess's Law Also Applies to Entropy**

The decomposition of nitrogen triiodide to form nitrogen and iodine in **Figure 12** creates 4 mol of gas from 2 mol of a solid.

$$2NI_3(s) \longrightarrow N_2(g) + 3I_2(g)$$

This reaction has such a large entropy increase that the reaction proceeds once the reaction is initiated by a mechanical shock.

Molar entropy has the same unit, J/K•mol, as molar heat capacity. In fact, molar entropies can be calculated from molar heat capacity data.

Entropies can also be calculated by using Hess's law and entropy data for other reactions. This statement means that you can manipulate chemical equations using rules of algebra to get a desired equation. But remember that when equations are added or subtracted, entropy changes must be added or subtracted. And when equations are multiplied by a constant, the entropy changes must also be multiplied by that constant. Finally, atoms and molecules that appear on both sides of the equation can be canceled.

The *standard entropy* is represented by the symbol  $S^0$  and some standard entropies are listed in **Table 4.** The standard entropy of the substance is the entropy of 1 mol of a substance at a standard temperature, 298.15 K. Unlike having standard enthalpies of formation equal to 0, elements can have standard entropies that have values other than zero. You should also know that most standard entropies are positive; this is not true of standard enthalpies of formation.

The entropy change of a reaction can be calculated by using the following equation.

$$\Delta S_{\text{reaction}} = S_{\text{products}} - S_{\text{reactants}}$$

### Table 4StandardEntropies of SomeSubstances

large entropy increase.

Substance	S <sup>o</sup> (J/K∙mol)
C(s) (graphite)	5.7
$\mathrm{CO}(g)$	197.6
$CO_2(g)$	213.8
$H_2(g)$	130.7
$H_2O(g)$	188.7
$H_2O(l)$	70.0
$Na_2CO_3(s)$	135.0
$O_2(g)$	205.1

Refer to Appendix A for more standard entropies.

### SAMPLE PROBLEM F

### **Hess's Law and Entropy**

Use **Table 4** to calculate the entropy change that accompanies the following reaction.

$$\frac{1}{2}\mathrm{H}_{2}(g) + \frac{1}{2}\mathrm{CO}_{2}(g) \longrightarrow \frac{1}{2}\mathrm{H}_{2}\mathrm{O}(g) + \frac{1}{2}\mathrm{CO}(g)$$

### 1 Gather information.

Products:  $H_2O(g) + CO(g)$ Reactants:  $H_2(g) + CO_2(g)$ 

### 2 Plan your work.

The general rule is  $\Delta S = \Delta S(\text{products}) - \Delta S(\text{reactants})$ . So,  $\Delta S = (\text{mol } \text{H}_2\text{O}(g)) S^{0}$  (for  $\text{H}_2\text{O}(g)) + (\text{mol } \text{CO}(g)) S^{0}$ (for  $\text{CO}(g)) - (\text{mol } \text{H}_2(g)) S^{0}$  (for  $\text{H}_2(g)) - (\text{mol } \text{CO}_2(g)) S^{0}$  (for  $\text{CO}_2(g)$ ). The standard entropies from **Table 4** are as follows: For  $\text{H}_2\text{O}$ ,  $S^{0} = 188.7 \text{ J/K} \cdot \text{mol}$ . For  $\text{CO}_2, S^{0} = 197.6 \text{ J/K} \cdot \text{mol}$ . For  $\text{H}_2, S^{0} = 130.7 \text{ J/K} \cdot \text{mol}$ . For  $\text{CO}_2, S^{0} = 213.8 \text{ J/K} \cdot \text{mol}$ .

### **3** Calculate.

Substitute the values into the equation for  $\Delta S$ .

 $\Delta S = \left[ \left(\frac{1}{2} \text{ mol}\right) (188.7 \text{ J/K} \cdot \text{mol}) + \left(\frac{1}{2} \text{ mol}\right) (197.6 \text{ J/K} \cdot \text{mol}) - \left(\frac{1}{2} \text{ mol}\right) (130.7 \text{ J/K} \cdot \text{mol}) - \left(\frac{1}{2} \text{ mol}\right) (213.8 \text{ J/K} \cdot \text{mol}) \right] = 94.35 \text{ J/K} + 98.8 \text{ J/K} - 65.35 \text{ J/K} - 106.9 \text{ J/K} = 193.1 \text{ J/K} - 172.2 \text{ J/K} = 20.9 \text{ J/K}$ 

### Verify your results.

The sum of the standard entropies of gaseous water and carbon monoxide is larger than the sum of the standard entropies of gaseous hydrogen and carbon dioxide. So, the  $\Delta S$  for this reaction should be positive.

### PRACTICE

Find the change in entropy for the reaction below by using Table 4 and that  $S^0$  for CH<sub>3</sub>OH(*l*) is 126.8 J/K•mol.

$$CO(g) + 2H_2(g) \longrightarrow CH_3OH(l)$$

2 What is the entropy change for

$$\frac{1}{2}$$
CO(g) + H<sub>2</sub>(g)  $\rightarrow \frac{1}{2}$ CH<sub>3</sub>OH(l)?

**3** Use data from **Table 3** to calculate the entropy change for the following reaction:

$$2Na(s) + Cl_2(g) \longrightarrow 2Na^+(aq) + 2Cl^-(aq)$$

### **PRACTICE HINT**

Always check the signs of entropy values. Standard entropies are almost always positive, while standard entropies of formation are positive and negative.



### **Gibbs Energy**

You have learned that the tendency for a reaction to occur depends on both  $\Delta H$  and  $\Delta S$ . If  $\Delta H$  is negative and  $\Delta S$  is positive for a reaction, the reaction will likely occur. If  $\Delta H$  is positive and  $\Delta S$  is negative for a reaction, the reaction will *not* occur. How can you predict what will happen if  $\Delta H$  and  $\Delta S$  are both positive or both negative?

Josiah Willard Gibbs, a professor at Yale University, answered that question by proposing another thermodynamic quantity, which now bears his name. **Gibbs energy** is represented by the symbol G and is defined by the following equation.

$$G = H - TS$$

Another name for Gibbs energy is *free energy*.

### **Gibbs Energy Determines Spontaneity**

When the term *spontaneous* is used to describe reactions, it has a different meaning than the meaning that we use to describe other events. A spontaneous reaction is one that does occur or is likely to occur without continuous outside assistance, such as input of energy. A nonspontaneous reaction will never occur without assistance. The avalanche shown in **Figure 13** is a good example of a spontaneous process. On mountains during the winter, an avalanche may or may not occur, but it always *can* occur. The return of the snow from the bottom of the mountain to the mountaintop is a nonspontaneous event, because this event will not happen without aid.

A reaction is spontaneous if the Gibbs energy change is negative. If a reaction has a  $\Delta G$  greater than 0, the reaction is nonspontaneous. If a reaction has a  $\Delta G$  of exactly zero, the reaction is at equilibrium.



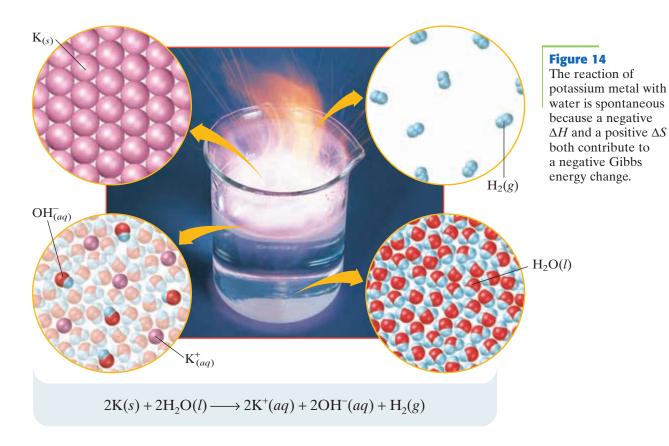
Figure 13

An avalanche is a spontaneous process driven by an increase in disorder and a decrease in energy.

**Gibbs energy** 

available for work

the energy in a system that is



### **Entropy and Enthalpy Determine Gibbs Energy**

Reactions that have large negative  $\Delta G$  values often release energy and increase disorder. The vigorous reaction of potassium metal and water shown in **Figure 14** is an example of this type of reaction. The reaction is described by the following equation.

$$2K(s) + 2H_2O(l) \longrightarrow 2K^+(aq) + 2OH^-(aq) + H_2(g)$$
$$\Delta H = -392 \text{ kJ} \quad \Delta S = 0.047 \text{ kJ/K}$$

The change in Gibbs energy for the reaction above is calculated below.

$$\Delta G = \Delta H - T\Delta S =$$
  
-392 kJ - (298.15 K)(0.047 kJ/K) = -406 kJ

Notice that the reaction of potassium and water releases energy and increases disorder. This example and **Sample Problem G** show how to determine  $\Delta G$  values at 25°C by using  $\Delta H$  and  $\Delta S$  data. However, you can calculate  $\Delta G$  in another way because lists of standard Gibbs energies of formation exist, such as **Table 5**.

The standard Gibbs energy of formation,  $\Delta G_f^0$ , of a substance is the change in energy that accompanies the formation of 1 mol of the substance from its elements at 298.15 K. These standard Gibbs energies of formation can be used to find the  $\Delta G$  for any reaction in exactly the same way that  $\Delta H_f^0$  data were used to calculate the enthalpy change for any reaction. Hess's law also applies when calculating  $\Delta G$ .

$$\Delta G_{\text{reaction}} = \Delta G_{\text{products}} - \Delta G_{\text{reactants}}$$

## Table 5StandardGibbs Energies ofFormation

Substance	∆ <i>G</i> <sup>o</sup> (kJ/mol)
Ca(s)	0
$CaCO_3(s)$	-1128.8
CaO(s)	-604.0
$CaCl_2(s)$	-748.1
$CH_4(g)$	-50.7
$CO_2(g)$	-394.4
$\mathrm{CO}(g)$	-137.2
$H_2(g)$	0
$H_2O(g)$	-228.6
$H_2O(l)$	-237.2

### SAMPLE PROBLEM G

### Calculating a Change in Gibbs Energy from $\Delta {\pmb H}$ and $\Delta {\pmb S}$

Given that the changes in enthalpy and entropy are -139 kJ and 277 J/K respectively for the reaction given below, calculate the change in Gibbs energy. Then, state whether the reaction is spontaneous at 25°C.

 $C_6H_{12}O_6(aq) \longrightarrow 2C_2H_5OH(aq) + 2CO_2(g)$ 

This reaction represents the fermentation of glucose into ethanol and carbon dioxide, which occurs in the presence of enzymes provided by yeast cells. This reaction is used in baking.

### **1** Gather information.

 $\Delta H = -139 \text{ kJ}$   $\Delta S = 277 \text{ J/K}$   $T = 25^{\circ}\text{C} = (25 + 273.15) \text{ K} = 298 \text{ K}$  $\Delta G = ?$ 

### 2 Plan your work.

The equation  $\Delta G = \Delta H - T\Delta S$  may be used to find  $\Delta G$ . If  $\Delta G$  is positive, the reaction is nonspontaneous. If  $\Delta G$  is negative, the reaction is spontaneous.

### **3** Calculate.

 $\Delta G = \Delta H - T \Delta S = (-139 \text{ kJ}) - (298 \text{ K})(277 \text{ J/K})$ 

= (-139 kJ) - (298 K)(0.277 kJ/K)

= (-139 kJ) - (83 kJ) = -222 kJ

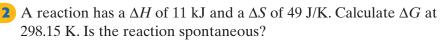
The negative sign of  $\Delta G$  shows that the reaction is spontaneous.

### **4** Verify your results.

The calculation was not necessary to prove the reaction is spontaneous, because each requirement for spontaneity—a negative  $\Delta H$  and a positive  $\Delta S$ —was met. In addition, the reaction occurs in nature without a source of energy, so the reaction must be spontaneous.

### PRACTICE

A reaction has a  $\Delta H$  of -76 kJ and a  $\Delta S$  of -117 J/K. Is the reaction spontaneous at 298.15 K?



The gas-phase reaction of H<sub>2</sub> with CO<sub>2</sub> to produce H<sub>2</sub>O and CO has a  $\Delta H = 11$  kJ and a  $\Delta S = 41$  J/K. Is the reaction spontaneous at 298.15 K? What is  $\Delta G$ ?

### PRACTICE HINT

Enthalpies and Gibbs energies are generally expressed in kilojoules, but entropies are usually stated in joules (not kilojoules) per kelvin. Remember to divide all entropy values expressed in joules by 1000.

### SAMPLE PROBLEM H

### Calculating a Gibbs Energy Change Using $\Delta G_f^o$ Values

Use **Table 5** to calculate  $\Delta G$  for the following water-gas reaction.

 $C(s) + H_2O(g) \longrightarrow CO(g) + H_2(g)$ 

Is this reaction spontaneous?

### 1 Gather information.

For H<sub>2</sub>O(g),  $\Delta G_f^0 = -228.6$  kJ/mol. For CO(g),  $\Delta G_f^0 = -137.2$  kJ/mol. For H<sub>2</sub>(g),  $\Delta G_f^0 = 0$  kJ/mol. For C(s) (graphite),  $\Delta G_f^0 = 0$  kJ/mol.

### 2 Plan your work.

The following simple relation may be used to find the total change in Gibbs energy.

 $\Delta G = \Delta G(\text{products}) - \Delta G(\text{reactants})$ 

If  $\Delta G$  is positive, the reaction is nonspontaneous. If  $\Delta G$  is negative, the reaction is spontaneous.

### 3 Calculate.

 $\Delta G = \Delta G(\text{products}) - \Delta G(\text{reactants}) = [(\text{mol } \text{CO}(g))(\Delta G_f^{\,0} \text{ for } \text{CO}(g)) + (\text{mol } \text{H}_2(g))(\Delta G_f^{\,0} \text{ for } \text{H}_2(g))] - [(\text{mol } \text{C}(s))(\Delta G_f^{\,0} \text{ for } \text{C}(s)) + (\text{mol } \text{H}_2\text{O}(g))(\Delta G_f^{\,0} \text{ for } \text{H}_2\text{O}(g))] = [(1 \text{ mol})(-137.2 \text{ kJ/mol}) + (1 \text{ mol})(0 \text{ kJ/mol})] - [(1 \text{ mol})(0 \text{ kJ/mol}) - (1 \text{ mol})(-228.6 \text{ kJ/mol})] = (-137.2 + 228.6) \text{ kJ} = 91.4 \text{ kJ}$ The reaction is nonspontaneous under standard conditions.

### Verify your results.

The  $\Delta G_f^0$  values in this problem show that water has a Gibbs energy that is 91.4 kJ lower than the Gibbs energy of carbon monoxide. Therefore, the reaction would increase the Gibbs energy by 91.4 kJ. Processes that lead to an increase in Gibbs energy never occur spontaneously.

### PRACTICE

Use **Table 5** to calculate the Gibbs energy change that accompanies the following reaction.

$$C(s) + O_2(g) \longrightarrow CO_2(g)$$

Is the reaction spontaneous?

**2** Use **Table 5** to calculate the Gibbs energy change that accompanies the following reaction.

$$CaCO_3(s) \longrightarrow CaO(s) + CO_2(g)$$

Is the reaction spontaneous?

### **PRACTICE HINT**

Because many thermodynamic data are negative, it is easy to use the incorrect signs while performing calculations. Pay attention to signs, and check them frequently.

The  $\Delta G_f^0$  values for elements are always zero.



Table 6         Relating Enthalpy and Entropy Changes to Spontaneity			
Δ <b>H</b>	Δ <b>S</b>	∆ <b>G</b>	Is the reaction spontaneous?
Negative	positive	negative	yes, at all temperatures
Negative	negative	either positive or negative	only if $T < \Delta H / \Delta S$
Positive	positive	either positive or negative	only if $T > \Delta H / \Delta S$
Positive	negative	positive	never

### **Predicting Spontaneity**

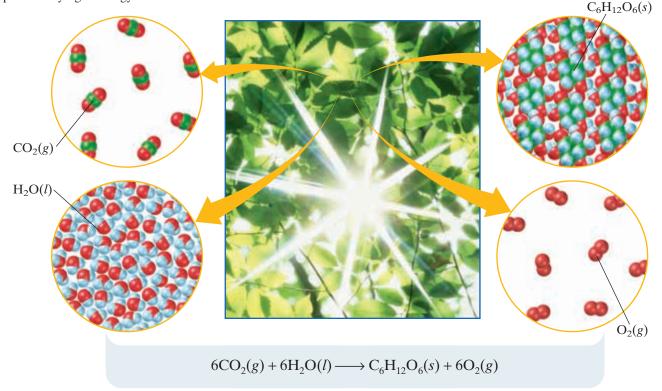
Does temperature affect spontaneity? Consider the equation for  $\Delta G$ .

$$\Delta G = \Delta H - T \Delta S$$

The terms  $\Delta H$  and  $\Delta S$  change very little as temperature changes, but the presence of T in the equation for  $\Delta G$  indicates that temperature may greatly affect  $\Delta G$ . **Table 6** summarizes the four possible combinations of enthalpy and entropy changes for any chemical reaction. Suppose a reaction has both a positive  $\Delta H$  value and a positive  $\Delta S$  value. If the reaction occurs at a low temperature, the value for  $T\Delta S$  will be small and will have little impact on the value of  $\Delta G$ . The value of  $\Delta G$  will be similar to the value of  $\Delta H$  and will have a positive value. But when the same reaction proceeds at a high enough temperature,  $T\Delta S$  will be larger than  $\Delta H$  and  $\Delta G$  will be negative. So, increasing the temperature of a reaction can make a nonspontaneous reaction spontaneous.

#### Figure 15

Photosynthesis, the nonspontaneous conversion of carbon dioxide and water into carbohydrate and oxygen, is made possible by light energy.



Can a nonspontaneous reaction ever occur? A nonspontaneous reaction cannot occur unless some form of energy is added to the system. **Figure 15** shows that the nonspontaneous reaction of photosynthesis occurs with outside assistance. During photosynthesis, light energy from the sun is used to drive the nonspontaneous process. This reaction is described by the equation below.

 $6\text{CO}_2(g) + 6\text{H}_2\text{O}(l) \longrightarrow \text{C}_6\text{H}_{12}\text{O}_6(s) + 6\text{O}_2(g) \quad \Delta H = 2870 \text{ kJ/mol}$ 

## A Section Review

### **UNDERSTANDING KEY IDEAS**

- **1.** What aspect of a substance contributes to a high or a low entropy?
- 2. What is diffusion? Give an example.
- **3.** Name three thermodynamic properties, and give the relationship between them.
- **4.** What signs of  $\Delta H$ ,  $\Delta S$ , and  $\Delta G$  favor spontaneity?
- **5.** What signs of  $\Delta H$ ,  $\Delta S$ , and  $\Delta G$  favor nonspontaneity?
- **6.** How can the Gibbs energy change of a reaction can be calculated?

### **PRACTICE PROBLEMS**

7. The standard entropies for the following substances are 210.8 J/K • mol for NO(g), 240.1 J/K • mol for NO<sub>2</sub>(g), and 205.1 J/K • mol for O<sub>2</sub>(g). Determine the entropy for the reaction below.

 $2NO(g) + O_2(g) \longrightarrow 2NO_2(g)$ 

- **8.** Suppose  $X(s) + 2Y_2(g) \longrightarrow XY_4(g)$  has a  $\Delta H = -74.8$  kJ and a  $\Delta S = -80.8$  J/K. Calculate  $\Delta G$  for this reaction at 298.15 K.
- **9.** Use **Table 5** to determine whether the reaction below is spontaneous.

 $CaCl_2(s) + H_2O(g) \longrightarrow CaO(s) + 2HCl(g)$ 

The standard Gibbs energy of formation for HCl(g) is -95.3 kJ/mol.

- **10.** Calculate the Gibbs energy change for the reaction  $2CO(g) \rightarrow C(s) + CO_2(g)$ . Is the reaction spontaneous?
- **11.** Calculate the Gibbs energy change for the reaction  $CO(g) \rightarrow \frac{1}{2}C(s) + \frac{1}{2}CO_2(g)$ ? How does this result differ from the result in item 10?

### **CRITICAL THINKING**

- **12.** A reaction is endothermic and has a  $\Delta H = 8$  kJ. This reaction occurs spontaneously at 25°C. What must be true about the entropy change?
- 13. You are looking for a method of making chloroform, CHCl<sub>3</sub>(*l*). The standard Gibbs energy of formation for HCl(g) is -95.3 kJ/mol and the standard Gibbs energy of formation for CHCl<sub>3</sub>(*l*) is -73.66 kJ/mol. Use Table 5 to decide which of the following reactions should be investigated.

$$2\mathrm{C}(s) + \mathrm{H}_2(g) + 3\mathrm{Cl}_2(g) \longrightarrow 2\mathrm{CHCl}_3(l)$$

 $C(s) + HCl(g) + Cl_2(g) \longrightarrow CHCl_3(l)$ 

 $CH_4(g) + 3Cl_2(g) \longrightarrow CHCl_3(l) + 3HCl(g)$ 

 $CO(g) + 3HCl(g) \longrightarrow CHCl_3(l) + H_2O(l)$ 

- **14.** If the reaction  $X \rightarrow Y$  is spontaneous, what can be said about the reaction  $Y \rightarrow X$ ?
- **15.** At equilibrium, what is the relationship between  $\Delta H$  and  $\Delta S$ ?
- **16.** If both  $\Delta H$  and  $\Delta S$  are negative, how does temperature affect spontaneity?



## SCIENCE AND TECHNOLOGY

#### CAREER APPLICATION



### Engineer

Engineers design, construct, or maintain equipment, buildings, other structures, and transportation. In fact, engineers helped to develop hydrogen-powered cars and the fuel cells. Engineers have also designed and built transportation. such as space shuttles and space stations. And engineers have built structures that you encounter every day, such as your school, your home, and the bridge you cross to get home from school. Most engineers study chemistry in college. There is even a branch of engineering called *chemical engineering*. Some engineers only use computers and paper to create or improve things. Other engineers actually build and maintain equipment or structures. However, the goal of all engineers is to produce items that people use.



### Hydrogen-Powered Cars

### Hydrogen As Fuel

When you think of fuel, you probably

Fuel cells that use hydrogen are

used to power cars, such as the

car in the photo.

think of gasoline or nuclear fuel. But did you know that scientists have been studying ways to use the energy generated by the following reaction?

$$H_2(g) + \frac{1}{2}O_2(g) \longrightarrow H_2O(l) \Delta H_f^0 = -285.8 \text{ kJ/mol}$$

Engineers use fuel cells that drive an electrochemical reaction, which converts hydrogen or hydrogen-containing materials and oxygen into water, electrical energy, and energy as heat. Fuel cells have already been used by NASA to provide space crews with electrical energy and drinking water. In the future, electrical energy for buildings, ships, submarines, and vehicles may be obtained using the reaction of hydrogen and oxygen to form water.

### **Cars That Are Powered by Hydrogen Fuel Cells**

Many car manufacturers are researching ways to mass produce vehicles that are powered by hydrogen fuel cells. Some hydrogen-powered cars that manufacturers have already developed can reach speeds of over 150 km/h (90 mi/h). These types of cars will also travel 400 to 640 km (250 to 400 mi) before refueling.

These cars have many benefits. Fuel cells have an efficiency of 50 to 60%, which is about twice as efficient as internal combustion engines. These cells are also safe for the environment because they can produce only water as a by product. Unfortunately, fuel cells are expensive because they contain expensive materials, such as platinum.

### Questions

- **1.**Research electrical energy and its sources. Which source is the most environmentally safe? Which source is the cheapest? Which source is the most efficient?
- **2.**Research your favorite type of car. How does this car run? How far can this car travel before refueling? What pollutants does this car produce?

## CHAPTER HIGHLIGHTS

### **KEY TERMS**

temperature

heat enthalpy

#### KEY IDEAS

### **SECTION ONE** Energy Transfer

- Heat is energy transferred from a region at one temperature to a region at a lower temperature.
- Temperature depends on the average kinetic energy of the atoms.
- The molar heat capacity of an element or compound is the energy as heat needed to increase the temperature of 1 mol by 1 K.

### **SECTION TWO** Using Enthalpy

- The enthalpy of a system can be its total energy.
- When *only* temperature changes, the change in molar enthalpy is represented by  $\Delta H = C\Delta T$ .

### SECTION THREE Changes in Enthalpy During Reactions

- Calorimetry measures the enthalpy change, which is represented by  $\Delta H$ , during a chemical reaction.
- Reactions that have positive  $\Delta H$  are endothermic; reactions that have negative  $\Delta H$  are exothermic.
- Hess's law indicates that the thermodynamic changes for any particular process are the same, whether the changes are treated as a single reaction or a series of steps.

 $\Delta H_{\text{reaction}} = \Delta H_{\text{products}} - \Delta H_{\text{reactants}}$ 

### SECTION FOUR Order and Spontaneity

- entropy The Gibbs energy
- The entropy of a system reflects the system's disorder.

 $\Delta S_{\rm reaction} = S_{\rm products} - S_{\rm reactants}$ 

- Gibbs energy is defined by G = H TS.
- The sign of  $\Delta G$  determines spontaneity.

 $\Delta G_{\text{reaction}} = \Delta G_{\text{products}} - \Delta G_{\text{reactants}}$ 

### **KEY SKILLS**

**Calculating the Molar Heat Capacity of a Sample** Sample Problem A p. 342

**Calculating Molar Enthalpy Change for Heating** Sample Problem B p. 346 **Calculating the Molar Enthalpy Change for Cooling** Sample Problem C p. 347

**Calculating a Standard Enthalpy of Formation** Sample Problem D p. 356 **Calculating a Reaction's Change in Enthalpy** Sample Problem E p. 356

**Hess's Law and Entropy** Sample Problem F p. 361 **Calculating Changes in Gibbs Energy** Sample Problem G p. 364 Sample Problem H p. 365

thermodynamics

calorimetry calorimeter Hess's law



### **USING KEY TERMS**

- **1.** What is dependent on the average kinetic energy of the atoms in a substance?
- 2. Define *heat*.
- **3.** Name a device used for measuring enthalpy changes.
- **4.** What is a spontaneous reaction?
- **5.** What is entropy?
- **6.** Define *Gibbs energy*, and explain its usefulness.

### **UNDERSTANDING KEY IDEAS**

### **Energy Transfer**

- 7. Distinguish between heat and temperature.
- **8.** How can you tell which one of two samples will release energy in the form of heat when the two samples are in contact?
- **9.** What is molar heat capacity, and how can it be measured?

### **Using Enthalpy**

- **10.** What is molar enthalpy change?
- **11.** What influences the changes in molar enthalpy?
- **12.** Name two processes for which you could determine an enthalpy change.

### **Changes in Enthalpy During Reactions**

- **13.** Explain the meanings of H,  $\Delta H$ , and  $\Delta H_f^0$ .
- 14. State Hess's law. How is it used?
- **15.** Which thermodynamic property of a food is of interest to nutritionists? Why?

**16.** What is adiabatic calorimetry?

### **Order and Spontaneity**

- **17.** Why is entropy described as an extensive property?
- 18. Explain how a comprehensive table of standard Gibbs energies of formation can be used to determine the spontaneity of any chemical reaction.
- **19.** What information is needed to be certain that a chemical reaction is nonspontaneous?

### PRACTICE PROBLEMS

### Sample Problem A Calculating the Molar Heat Capacity of a Substance

- **20.** You need 70.2 J to raise the temperature of 34.0 g of ammonia,  $NH_3(g)$ , from 23.0°C to 24.0°C. Calculate the molar heat capacity of ammonia.
- **21.** Calculate *C* for indium metal given that 1.0 mol In absorbs 53 J during the following process.

 $In(s, 297.5 \text{ K}) \longrightarrow In(s, 299.5 \text{ K})$ 

### Sample Problem B Calculating the Molar Enthalpy Change for Heating

- **22.** Calculate  $\Delta H$  when 1.0 mol of nitrogen is heated from 233 K to 475 K.
- **23.** What is the change in enthalpy when 11.0 g of liquid mercury is heated by 15°C?

### Sample Problem C Calculating the Molar Enthalpy Change for Cooling

**24.** Calculate  $\Delta H$  when 1.0 mol of argon is cooled from 475 K to 233 K.

**25.** What enthalpy change occurs when 112.0 g of barium chloride experiences a change of temperature from  $15^{\circ}$ C to  $-30^{\circ}$ C.

### Sample Problem D Calculating a Standard Enthalpy of Formation

**26.** The diagram below represents an interpretation of Hess's law for the following reaction.

$$\operatorname{Sn}(s) + 2\operatorname{Cl}_2(g) \longrightarrow \operatorname{Sn}\operatorname{Cl}_4(l)$$

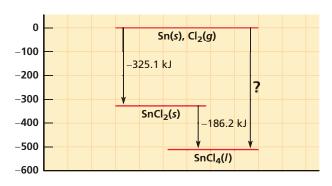
Use the diagram to determine  $\Delta H$  for each step and the net reaction.

 $\operatorname{Sn}(s) + \operatorname{Cl}_2(g) \longrightarrow \operatorname{Sn}\operatorname{Cl}_2(l) \qquad \Delta H = ?$ 

 $\operatorname{SnCl}_2(s) + \operatorname{Cl}_2(g) \longrightarrow \operatorname{SnCl}_4(l) \qquad \Delta H = ?$ 

 $\Delta H = ?$ 

 $\operatorname{Sn}(s) + 2\operatorname{Cl}_2(g) \longrightarrow \operatorname{Sn}\operatorname{Cl}_4(l)$ 



### **Sample Problem E** Calculating a Reaction's Change in Enthalpy

- **27.** Use tabulated values of standard enthalpies of formation to calculate the enthalpy change accompanying the reaction  $4Al(s) + 6H_2O(l) \rightarrow 2Al_2O_3(s) + 6H_2(g)$ . Is the reaction exothermic?
- **28.** The reaction  $2Fe_2O_3(s) + 3C(s) \rightarrow 4Fe(s) + 3CO_2(g)$  is involved in the smelting of iron. Use  $\Delta H_f^0$  values to calculate the enthalpy change during the production of 1 mol of iron.
- **29.** For glucose,  $\Delta H_f^0 = -1263$  kJ/mol. Calculate the enthalpy change when 1 mol of  $C_6H_{12}O_6(s)$  combusts to form  $CO_2(g)$  and  $H_2O(l)$ .

### Sample Problem F Hess's Law and Entropy

**30.** Given the entropy change for the first two reactions below, calculate the entropy change for the third reaction below.

$$S_8(s) + 8O_2(g) \longrightarrow 8SO_2(g) \Delta S = 89 \text{ J/K}$$

$$2\mathrm{SO}_2(s) + \mathrm{O}_2(g) \longrightarrow 2\mathrm{SO}_3(g) \ \Delta S = -188 \ \mathrm{J/K}$$

$$S_8(s) + 12O_2(g) \longrightarrow 8SO_3(g) \Delta S = 2$$

31. The standard entropies for the following substances are 26.9 J/K • mol for MgO(s), 213.8 J/K • mol for CO<sub>2</sub>(g), and 65.7 J/K • mol for MgCO<sub>3</sub>(s). Determine the entropy for the reaction below.

 $MgCO_3(s) \longrightarrow MgO(s) + CO_2(g)$ 

### Sample Problem G, Sample Problem H Calculating Changes in Gibbs Energy

- **32.** A reaction has  $\Delta H = -356$  kJ and  $\Delta S = -36$  J/K. Calculate  $\Delta G$  at 25°C to confirm that the reaction is spontaneous.
- **33.** A reaction has  $\Delta H = 98$  kJ and  $\Delta S = 292$  J/K. Investigate the spontaneity of the reaction at room temperature. Would increasing the temperature have any effect on the spontaneity of the reaction?
- **34.** The sugars glucose,  $C_6H_{12}O_6(aq)$ , and sucrose,  $C_{12}H_{22}O_{11}(aq)$ , have  $\Delta G_f^0$  values of -915 kJ and -1551 kJ respectively. Is the hydrolysis reaction,  $C_{12}H_{22}O_{11}(aq) +$  $H_2O(l) \longrightarrow 2C_6H_{12}O_6(aq)$ , likely to occur?

### **MIXED REVIEW**

- **35.** How are the coefficients in a chemical equation used to determine the change in a thermodynamic property during a chemical reaction?
- **36.** Is the following reaction exothermic? The standard enthalpy of formation for  $CH_2O(g)$  is approximately -109 kJ/mol.

 $CH_2O(g) + CO_2(g) \longrightarrow H_2O(g) + 2CO(g)$ 

**37.** Predict whether  $\Delta S$  is positive or negative for the following reaction.

 $\operatorname{Ag}^+(aq) + \operatorname{Cl}^-(aq) \longrightarrow \operatorname{AgCl}(s)$ 

- **38.** Explain why AlCl<sub>3</sub> has a molar heat capacity that is approximately four times the molar heat capacity of a metallic crystal.
- **39.** At high temperatures, does enthalpy or entropy have a greater effect on a reaction's Gibbs energy?
- **40.** Calculate the enthalpy of formation for sulfur dioxide, SO<sub>2</sub>, from its elements, sulfur and oxygen. Use the balanced chemical equation and the following information.

 $S(s) + \frac{3}{2}O_2(g) \longrightarrow SO_3(g) \quad \Delta H = -395.8 \text{ kJ/mol}$  $2SO_2(g) + O_2(g) \longrightarrow 2SO_3(g) \quad \Delta H = -198.2 \text{ kJ/mol}$ 

**41.** Using the following values, compute the  $\Delta G$  value for each reaction and predict whether they will occur spontaneously.

Reaction	∆ <i>H</i> (kJ)	Temperature	∆ <b>S (J/K)</b>
1	+125	293 K	+35
2	-85.2	127 K	+125
3	-275	500°C	+45

**42.** Hydrogen gas can be prepared for use in cars in several ways, such as by the decomposition of water or hydrogen chloride.

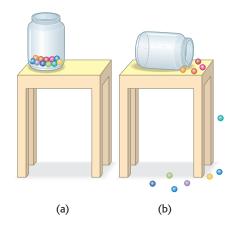
 $2H_2O(l) \longrightarrow 2H_2(g) + O_2(g)$  $2HCl(g) \longrightarrow H_2(g) + Cl_2(g)$ 

Use the following data to determine whether these reactions can occur spontaneously at 25°C. Assume that  $\Delta H$  and  $\Delta S$  are constant.

Substance	H <sup>o</sup> <sub>f</sub> (kJ/mol)	S <sup>o</sup> (J/K∙mol)
$H_2O(l)$	-285.8	+70.0
$H_2(g)$	0	+130.7
$O_2(g)$	0	+205.1
HCl(g)	-95.3	+186.9
$\operatorname{Cl}_2(g)$	0	+223.1

### **CRITICAL THINKING**

- **43.** Why are the specific heats of  $F_2(g)$  and  $Br_2(g)$  very different, whereas their molar heat capacities are very similar?
- **44.** Look at the two pictures below this question. Which picture appears to have more order? Why? Are there any similarities between the order of marbles and the entropy of particles?



- **45.** Why must nutritionists make corrections to bomb calorimetric data if a food contains cellulose or other indigestible fibers?
- 46. Give examples of situations in which (a) the entropy is low; (b) the entropy is high.

### **ALTERNATIVE ASSESSMENT**

**47.** Design an experiment to measure the molar heat capacities of zinc and copper. If your teacher approves the design, obtain the materials needed and conduct the experiment. When you are finished, compare your experimental values with those from a chemical handbook or other reference source.

### **CONCEPT MAPPING**



**48.** Use the following terms to create a concept map: *calorimeter*, *enthalpy*, *entropy*, *Gibbs energy*, and *Hess's Law* 



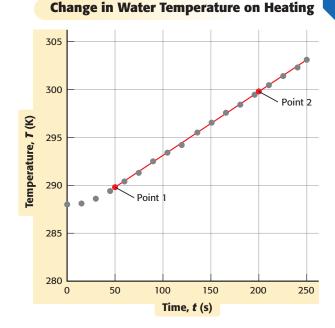
Study the graph below, and answer the questions that follow. For help in interpreting graphs, see Appendix B, "Study Skills for Chemistry."

- **49.** How would the slope differ if you were to cool the water at the same rate that graph shows the water was heated?
- **50.** What would a slope of zero indicate about the temperature of water during heating?
- **51.** Calculate the slope given the following data.

$y_2 = 3.3 \text{ K}$	$x_2 = 50 \text{ s}$
$y_1 = 5.6 \text{ K}$	$x_1 = 30 \text{ s}$

**52.** Calculate the slope given the following data.

$y_2 = 63.7 \text{ mL}$	$x_2 = 5 s$
$v_1 = 43.5 \text{ mL}$	$x_1 = 2 s$



### TECHNOLOGY AND LEARNING

### **53. Graphing Calculator**

### Calculating the Gibbs-Energy Change

The graphing calculator can run a program that calculates the Gibbs-energy change, given the temperature, *T*, change in enthalpy,  $\Delta H$ , and change in entropy,  $\Delta S$ . Given that the temperature is 298 K, the change in enthalpy is 131.3 kJ/mol, and the change in entropy is 0.134 kJ/(mol•K), you can calculate Gibbs-energy change in kilojoules per mole. Then use the program to make calculations.

**Go to Appendix C.** If you are using a TI-83 Plus, you can download the program **ENERGY** data and run the application as directed. If you are using another calculator, your teacher will provide you with keystrokes and data sets to use. After you have run the program, answer the following questions.

- a. What is the Gibbs-energy change given a temperature of 300 K, a change in enthalpy of 132 kJ/mol, and a change in entropy of 0.086 kJ/(mol•K)?
- b. What is the Gibbs-energy change given a temperature of 288 K, a change in enthalpy of 115 kJ/mol, and a change in entropy of 0.113 kJ/(mol•K)?
- **c.** What is the Gibbs-energy change given a temperature of 298 K, a change in enthalpy of 181 kJ/mol, and a change in entropy of 0.135 kJ/(mol•K)?

## STANDARDIZED TEST PREP



### UNDERSTANDING CONCEPTS

Directions (1-3): For each question, write on a separate sheet of paper the letter of the correct answer.

- 1 Which of these thermodynamic values can be determined using an adiabatic calorimeter?
  - A.  $\Delta G$ **C.**  $\Delta S$
  - **Β.** ΔΗ **D.** ΔT
- 2 Which of these statements about the temperature of a substance is true?
  - **F.** Temperature is a measure of the entropy of the substance.
  - **G.** Temperature is a measure of the total kinetic energy of its atoms.
  - **H.** Temperature is a measure of the average kinetic energy of its atoms.
  - **I.** Temperature is a measure of the molar heat capacity of the substance.
  - Which of the following pairs of conditions will favor a spontaneous reaction?
  - **A.** a decrease in entropy and a decrease in enthalpy
  - **B.** a decrease in entropy and an increase in enthalpy
  - **C.** an increase in entropy and a decrease in enthalpy
  - **D.** an increase in entropy and an increase in enthalpy

### Directions (4-6): For each question, write a short response.



What is the standard enthalpy of formation of  $N_2$ ?

5 What are the circumstances that cause a nonspontaneous reaction to occur?

6 Based on changes in entropy and enthalpy, predict whether this reaction is spontaneous or nonspontaneous:  $2AB(s) \longrightarrow A_2(g) + B_2(g) = 799 \text{ kJ}$ 

### **READING SKILLS**

### Directions (7–9): Read the passage below. Then answer the questions.

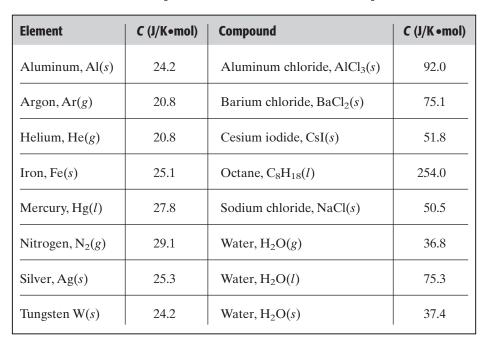
Almost all of the organisms on Earth rely on the process of photosynthesis to provide the energy needed for the functions of living. During photosynthesis carbon dioxide and water combine to form glucose and oxygen. The photosynthesis reaction is represented by the chemical equation:  $6CO_2(g) + 6H_2O(l) +$ energy  $\rightarrow C_6H_{12}O_6(s) + 6O_2(g)$ . The source of energy for the reaction is light from the sun.

- 7 If the absolute value of  $T\Delta S$  is smaller than the absolute value of  $\Delta H$ , is photosynthesis a spontaneous reaction? Explain your answer.
- 8 Based on the nature of the reactants and products, what can be deduced about the entropy change during photosynthesis?
  - **F.** Entropy increases because one of the products is an element.
  - **G.** Entropy decreases because there are substantially fewer molecules of product than of reactants.
  - H. Entropy increases because one of the products is a solid while one of the reactants is a liquid.
  - **I.** Entropy does not change because both sides have the same number of atoms.
- 9 If a manufacturing process was developed to make glucose from carbon dioxide and water, using heat as the energy source, how would the amount of energy required compare to that of the process that plants use?

### **INTERPRETING GRAPHICS**

Directions (10-13): For each question below, record the correct answer on a separate sheet of paper.

The table below shows molar heat capacities (joules per kelvins  $\times$  mole) of elements and compounds. Use it to answer questions 10 through 13.



### **Molar Heat Capacities of Elements and Compounds**



10 What is the specific heat of aluminum chloride, which has a molar mass of 133.4?

Α.	−1.45 J/K•g	С.	0.69 J/K•g
В.	−0.69 J/K•g	D.	1.45 J/K•g

What is the relationship between the number of atoms per unit of an ionic compound and its molar heat capacity?

12 Which of these statements **best** describes the general relationship of molar heat capacity of two different metals?

- **F.** The molar heat capacity of the two metals is about the same.
- **G.** The difference in molar heat capacity of two metals depends on the temperature.
- **H.** The molar heat capacity of the metal with the lower atomic mass is generally smaller.
- I. The molar heat capacity of the metal with the higher atomic mass is generally smaller.
- 13 How many joules of heat are required to raise the temperature of one mole of liquid water by 2.00°C?



Sometimes only a portion of a graph or table is needed to answer a question. Focus only on the necessary information to avoid confusion.



CHAPTER

1

# STATES OF MATTER AND INTERMOLECULAR FORCES

where does a snowflake's elegant structure come from? Snowflakes may not look exactly alike, but all are made up of ice crystals that have a hexagonal arrangement of molecules. This arrangement is due to the shape of water molecules and the attractive forces between them. Water molecules are very polar and form a special kind of attraction, called a *hydrogen bond*, with other water molecules. Hydrogen bonding is just one of the *intermolecular forces* that you will learn about in this chapter.

### START-UPACTIVITY

### **Heating Curve for Water**

### PROCEDURE

1. Place several ice cubes in a 250 mL beaker. Fill the beaker halfway with water. Place the beaker on a hot plate. Using a ring stand, clamp a thermometer so that it is immersed in the ice water but not touching the bottom or sides of the beaker. Record the temperature of the ice water after the temperature has stopped changing.

SAFETY PRECAUTIONS

- **2.** Turn on the hot plate and heat the ice water. Using a **stirring rod**, carefully stir the water as the ice melts.
- **3.** Observe the water as it is heated. Continue stirring. Record the temperature of the water every 30 s. Note the time at which the ice is completely melted. Also note when the water begins to boil.
- **4.** Allow the water to boil for several minutes, and continue to record the temperature every 30 s. Turn off the hot plate, and allow the beaker of water to cool.
- **5.** Is your graph a straight line? If not, where does the slope change?

### **ANALYSIS**

- **1.** Make a graph of temperature as a function of time.
- **2.** What happened to the temperature of the ice water as you heated the beaker?
- **3.** What happened to the temperature of the water after the water started boiling?

### **Pre-Reading Questions**

- (1) Name two examples each of solids, liquids, and gases.
  - What happens when you heat an ice cube?
  - What force is there between oppositely charged objects?



### SECTION 1 States and State Changes

SECTION 2 Intermolecular Forces

SECTION 3 Energy of State Changes

<u>SECTION 4</u> Phase Equilibrium



### S E C T I O N

### **States and State Changes**

### **Key Terms**

- surface tension
- evaporation
- boiling point
- condensation
- melting
- melting point
- freezing
- freezing point
- sublimation

### **Topic Link**

Refer to the chapter "The Science of Chemistry" for a discussion of states of matter.

### **O**BJECTIVES


- **Relate** the properties of a state to the energy content and particle arrangement of that state of matter.
- **Explain** forces and energy changes involved in changes of state.

### **States of Matter**

Have you ever had candy apples like those shown in **Figure 1**? Or have you had strawberries dipped in chocolate? When you make these treats, you can see a substance in two states. The fruit is dipped into the liquid candy or chocolate to coat it. But the liquid becomes solid when cooled. However, the substance has the same identity—and delicious taste—in both states. Most substances, such as the mercury shown in **Figure 2**, can be in three states: solid, liquid, and gas. The physical properties of each state come from the arrangement of particles.


### **Solid Particles Have Fixed Positions**

The particles in a solid are very close together and have an orderly, fixed arrangement. They are held in place by the attractive forces that are between all particles. Because solid particles can vibrate only in place and do not break away from their fixed positions, solids have fixed volumes and shapes. That is, no matter what container you put a solid in, the solid takes up the same amount of space. Solids usually exist in crystalline form. Solid crystals can be very hard and brittle, like salt, or they can be very soft, like lead. Another example of a solid is ice, the solid state of water.



### Figure 1

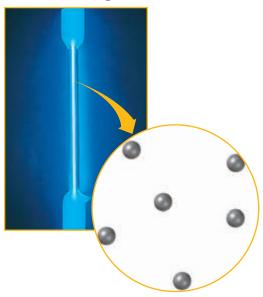
When you make candy apples, you see a substance in two states. The warm liquid candy becomes a solid when cooled. Solid Hg



Liquid Hg







#### Liquid Particles Can Move Easily Past One Another

If you add energy as heat to ice, the ice will melt and become liquid water. In other words, the highly ordered crystals of ice will break apart to form the random arrangement of liquid particles. Liquid particles are also held close together by attractive forces. Thus, the density of a liquid substance is similar to that of the solid substance. However, liquid particles have enough energy to be able to move past each other readily, which allows liquids to flow. That is, liquids are fluids. Some liquids can flow very readily, such as water or gasoline. Other liquids, such as molasses, are thicker and very *viscous* and flow very slowly. Like solids, liquids have fixed volumes. However, while solids keep the same shape no matter the container, liquids flow to take the shape of the lower part of a container. Because liquid particles can move past each other, they are noticeably affected by forces between particles, which gives them special properties.

#### Liquid Forces Lead to Surface Wetting and Capillary Action

Why does water bead up on a freshly waxed car? Liquid particles can have *cohesion*, attraction for each other. They can also have *adhesion*, attraction for particles of solid surfaces. The balance of these forces determines whether a liquid will wet a solid surface. For example, water molecules have a high cohesion for each other and a low adhesion to particles in car wax. Thus, water drops tend to stick together rather than stick to the car wax.

Water has a greater adhesion to glass than to car wax. The forces of adhesion and cohesion will pull water up a narrow glass tube, called a *capillary tube*, shown in **Figure 3**. The adhesion of the water molecules to the molecules that make up the glass tube pulls water molecules up the sides of the tube. The molecules that are pulled up the glass pull other water molecules with them because of cohesion. The water rises up the tube until the weight of the water above the surface level balances the upward force caused by adhesion and cohesion.

#### Figure 2

Mercury is the only metal that is a liquid at room temperature, but when cooled below  $-40^{\circ}$ C, it freezes to a solid. At 357°C, it boils and becomes a gas.



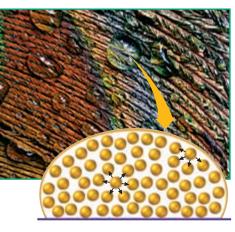
Refer to the "lons and lonic Compounds" chapter for a discussion of crystal structure.



#### Figure 3

Capillary action, which moves water up through a narrow glass tube, also allows water to move up the roots and stems of plants.

**a** Water does not wet the feather, because the water's particles are not attracted to the oily film on the feather's surface.



**b** A drop of water on a surface has particles that are attracted to each other.

#### surface tension

the force that acts on the surface of a liquid and that tends to minimize the area of the surface

#### **Liquids Have Surface Tension**

Why are water drops rounded? Substances are liquids instead of gases because the cohesive forces between the particles are strong enough to pull the particles together so that they are in contact. Below the surface of the liquid, the particles are pulled equally in all directions by these forces. However, particles at the surface are pulled only sideways and downward by neighboring particles, as shown in the model of a water drop in **Figure 4**.

The particles on the surface have a net force pulling them down into the liquid. It takes energy to oppose this net force and increase the surface area. Energy must be added to increase the number of particles at the surface. Liquids tend to decrease energy by decreasing surface area. The tendency of liquids to decrease their surface area to the smallest size possible is called **surface tension**. Surface tension accounts for many liquid properties. Liquids tend to form spherical shapes, because a sphere has the smallest surface area for a given volume. For example, rain and fog droplets are spherical.

#### **Gas Particles Are Essentially Independent**

Gas particles are much farther apart than the particles in solids and liquids. They must go far before colliding with each other or with the walls of a container. Because gas particles are so far apart, the attractive forces between them do not have a great effect. They move almost independently of one another. So, unlike solids and liquids, gases fill whatever container they are in. Thus, the shape, volume, and density of an amount of gas depend on the size and shape of the container.

Because gas particles can move around freely, gases are fluids and can flow easily. When you breathe, you can feel how easily the gases that make up air can flow to fill your lungs. Examples of gases include carbon dioxide, a gas that you exhale, and helium, a gas that is used to fill balloons. You will learn more about gases in the "Gases" chapter.



### Wetting a Surface

#### PROCEDURE

- 1. Wash plastic, steel, and glass plates well by using dilute detergent, and rinse them completely. Do not touch the clean surfaces.
- **2.** Using a **toothpick**, put a small drop of **water** on each

plate. Observe the shape of the drops from the side.

#### ANALYSIS

- **1.** On which surface does the water spread the most?
- **2.** On which surface does the water spread the least?

#### SAFETY PRECAUTIONS



- **3.** What can you conclude about the adhesion of water for plastic, steel, and glass?
- **4.** Explain your observations in terms of wetting.

#### **Changing States**

The hardening of melted candy on an apple is just one example of how matter changes states. *Freezing* is the change of state in which a liquid becomes a solid. You can observe freezing when you make ice cubes in the freezer. *Melting* is the change of state in which a solid becomes a liquid. For example, a solid wax candle melts when it is lit.

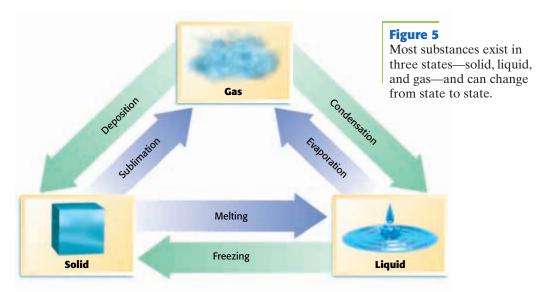
*Evaporation*—the change of state in which a liquid becomes a gas—takes place when water boils in a pot or evaporates from damp clothing. Gases can become liquids. *Condensation* is the change of state in which a gas becomes a liquid. For example, water vapor in the air can condense onto a cold glass or onto grass as dew in the morning.

But solids can evaporate, too. A thin film of ice on the edges of a windshield can become a gas by *sublimation* as the car moves through the air. Gases become solids by a process sometimes called *deposition*. For example, frost can form on a cold, clear night from water vapor in the air. **Figure 5** shows these six state changes. All state changes are physical changes, because the identity of the substance does not change, while the physical form of the substance does change.

#### **Temperature, Energy, and State**

All matter has energy related to the energy of the rapid, random motion of atom-sized particles. This energy of random motion increases as temperature increases. The higher the temperature is, the greater the average kinetic energy of the particles is. As temperature increases, the particles in solids vibrate more rapidly in their fixed positions. Like solid particles, liquid particles vibrate more rapidly as temperature increases, but they can also move past each other more quickly. Increasing the temperature of a gas causes the free-moving particles to move more rapidly and to collide more often with one another.

Generally, adding energy to a substance will increase the substance's temperature. But after a certain point, adding more energy will cause a substance to experience a change of state instead of a temperature increase.







of exertion. As sweat evaporates, the body is cooled.

#### evaporation

the change of a substance from a liquid to a gas

#### **boiling point**

the temperature and pressure at which a liquid and a gas are in equilibrium

#### condensation

the change of state from a gas to a liquid

#### **Figure 7**

On a cool night, when humidity is high, water vapor condenses to the liquid state.

A runner sweats when the body heats as a result

#### Liquid Evaporates to Gas

If you leave an uncovered pan of water standing for a day or two, some of the water disappears. Some of the molecules have left the liquid and gone into the gaseous state. Because even neutral particles are attracted to each other, energy is required to separate them. If the liquid particles gain enough energy of movement, they can escape from the liquid. But where does the energy come from? The liquid particles gain energy when they collide with each other. Sometimes, a particle is struck by several particles at once and gains a large amount of energy. This particle can then leave the liquid's surface through **evaporation.** Because energy must be added to the water, evaporation is an endothermic process. This is why people sweat when they are hot and when they exercise, as shown in Figure 6. The evaporation of sweat cools the body.

You may have noticed that a puddle of water on the sidewalk evaporates more quickly on a hot day than on a cooler day. The reason is that the hotter liquid has more high-energy molecules. These high-energy molecules are more likely to gain the extra energy needed to become gas particles more rapidly.

Think about what happens when you place a pan of water on a hot stove. As the liquid is heated, its temperature rises and it evaporates more rapidly. Eventually, it reaches a temperature at which bubbles of vapor rise to the surface, and the temperature of the liquid remains constant. This temperature is the **boiling point.** Why doesn't all of the liquid evaporate at once at the boiling point? The answer is that it takes a large amount of energy to move a molecule from the liquid state to the gaseous state.

#### **Gas Condenses to Liquid**

Now, think about what happens if you place a glass lid over a pan of boiling water. You will see liquid form on the underside of the lid. Instead of escaping from the closed pan, the water vapor formed from boiling hits the cooler lid and forms liquid drops through **condensation**. Energy is transferred as heat from the gas particles to the lid. The gas particles no longer have enough energy to overcome the attractive forces between them, so they go into the liquid state. Condensation takes place on a cool night and forms dew on plants, as shown in Figure 7. Because energy is released from the water, condensation is an exothermic process.





When the temperature drops below freezing, farmers spray water on the orange trees. Energy is released by water as the water freezes, which warms the oranges and keeps the crop from freezing.

#### **Solid Melts to Liquid**

As a solid is heated, the particles vibrate faster and faster in their fixed positions. Their energy of random motion increases. Eventually, a temperature is reached such that some of the molecules have enough energy to break out of their fixed positions and move around. At this point, the solid is **melting.** That is, the solid is becoming a liquid. As long as both the newly formed liquid and the remaining solid are in contact, the temperature will not change. This temperature is the **melting point** of the solid. The energy of random motion is the same for both states. Energy must be absorbed for melting to happen, so melting is endothermic.

#### **Liquid Freezes to Solid**

The opposite process takes place when **freezing**, shown in **Figure 8**, takes place. As a liquid is cooled, the movement of particles becomes slower and slower. The particles' energy of random motion decreases. Eventually, a temperature is reached such that the particles are attracted to each other and pulled together into the fixed positions of the solid state, and the liquid crystallizes. This exothermic process releases energy—an amount equal to what is added in melting. As long as both states are present, the temperature will not change. This temperature is the **freezing point** of the liquid. Note that the melting point and freezing point are the same for pure substances.

#### **Solid Sublimes to Gas**

The particles in a solid are constantly vibrating. Some particles have higher energy than others. Particles with high enough energy can escape from the solid. This endothermic process is called **sublimation**. Sublimation is similar to evaporation. One difference is that it takes more energy to move a particle from a solid into a gaseous state than to move a particle from a liquid into a gaseous state. A common example of sublimation takes place when mothballs are placed in a chest, as shown on the next page in **Figure 9**. The solid naphthalene crystals in mothballs sublime to form naphthalene gas, which surrounds the clothing and keeps moths away.

#### melting

the change of state in which a solid becomes a liquid by adding heat or changing pressure

#### melting point

the temperature and pressure at which a solid becomes a liquid

#### freezing

the change of state in which a liquid becomes a solid as heat is removed

#### freezing point

the temperature at which a liquid substance freezes

#### sublimation

the process in which a solid changes directly into a gas (the term is sometimes also used for the reverse process)

Molecules of naphthalene sublime from the surface of the crystals in the mothball.



#### **Gas Deposits to Solid**

The reverse of sublimation is often called *deposition*. Molecules in the gaseous state become part of the surface of a crystal. Energy is released in the exothermic process. The energy released in deposition is equal to the energy required for sublimation. A common example of deposition is the formation of frost on exposed surfaces during a cold night when the temperature is below freezing. In a laboratory, you may see iodine gas deposit as solid crystals onto the surface of a sealed container.

# **O** Section Review

#### **UNDERSTANDING KEY IDEAS**

- **1.** Describe what happens to the shape and volume of a solid, a liquid, and a gas when you place each into separate, closed containers.
- **2.** What is surface tension?
- **3.** You heat a piece of iron from 200 to 400 K. What happens to the atoms' energy of random motion?
- **4.** When water boils, bubbles form at the base of the container. What gas has formed?
- **5.** What two terms are used to describe the temperature at which solids and liquids of the same substance exist at the same time?
- **6.** How are sublimation and evaporation similar?
- **7.** Describe an example of deposition.

#### **CRITICAL THINKING**

- **8.** The densities of the liquid and solid states of a substance are often similar. Explain.
- **9.** How could you demonstrate evaporation?
- **10.** How could you demonstrate boiling point?
- **11.** You are boiling potatoes on a gas stove, and your friend suggests turning up the heat to cook them faster. Will this idea work?
- **12.** A dehumidifier takes water vapor from the air by passing the moist air over a set of cold coils to perform a state change. How does a dehumidifier work?
- Water at 50°C is cooled to −10°C. Describe what will happen.
- 14. How could you demonstrate melting point?
- **15.** Explain why changes of state are considered physical transitions and not chemical processes.

#### SECTION



## **Intermolecular Forces**

#### **Key Terms**

- intermolecular forces
- dipole-dipole forces
- hydrogen bond
- London dispersion force

#### **OBJECTIVES**

- **Contrast** ionic and molecular substances in terms of their physical characteristics and the types of forces that govern their behavior.
- **Describe** dipole-dipole forces.
- **Explain** how a hydrogen bond is different from other dipole-dipole forces and how it is responsible for many of water's properties.
- Describe London dispersion forces, and relate their strength to other types of attractions.

#### **Comparing Ionic and Covalent Compounds**

Particles attract each other, so it takes energy to overcome the forces holding them together. If it takes high energy to separate the particles of a substance, then it takes high energy to cause that substance to go from the liquid to the gaseous state. The boiling point of a substance is a good measure of the strength of the forces that hold the particles together. Melting point also relates to attractive forces between particles. Most covalent compounds melt at lower temperatures than ionic compounds do. As shown in **Table 1**, ionic substances with small ions tend to be solids that have high melting points, and covalent substances tend to be gases and liquids or solids that have low melting points.

Table 1         Comparing Ionic and Molecular Substances					
Type of substance	Common use	State at room temperature	Melting point (°C)	Boiling point (°C)	
Ionic substances					
Potassium chloride, KCl	salt substitute	solid	770	sublimes at 1500	
Sodium chloride, NaCl	table salt	solid	801	1413	
Calcium fluoride, CaF <sub>2</sub>	water fluoridation	solid	1423	2500	
Covalent substances					
Methane, CH <sub>4</sub>	natural gas	gas	-182	-164	
Ethyl acetate, CH <sub>3</sub> COOCH <sub>2</sub> CH <sub>3</sub>	fingernail polish	liquid	-84	77	
Water, H <sub>2</sub> O	(many)	liquid	0	100	
Heptadecane, C <sub>17</sub> H <sub>36</sub>	wax candles	solid	22	302	

#### Topic Link

Refer to the "Ions and Ionic Compounds" chapter for a discussion of crystal lattices.

#### intermolecular forces

the forces of attraction between molecules

#### dipole-dipole forces

interactions between polar molecules

#### Topic Link

Refer to the "Covalent Compounds" chapter for a discussion of dipoles.

#### **Oppositely Charged Ions Attract Each Other**

Ionic substances generally have much higher forces of attraction than covalent substances. Recall that ionic substances are made up of separate ions. Each ion is attracted to all ions of opposite charge. For small ions, these attractions hold the ions tightly in a crystal lattice that can be disrupted only by heating the crystal to very high temperatures.

The strength of ionic forces depends on the size of the ions and the amount of charge. Ionic compounds with small ions have high melting points. If the ions are larger, then the distances between them are larger and the forces are weaker. This effect helps explain why potassium chloride, KCl, melts at a lower temperature than sodium chloride, NaCl, does. Now compare ions that differ by the amount of charge they have. If the ions have larger charges, then the ionic force is larger than the ionic forces of ions with smaller charges. This effect explains why calcium fluoride,  $CaF_2$  melts at a higher temperature than NaCl does.

#### **Intermolecular Forces Attract Molecules to Each Other**

For covalent substances, forces that act between molecules are called **intermolecular forces.** They can be dipole-dipole forces or London dispersion forces. Both forces are short-range and decrease rapidly as molecules get farther apart. Because the forces are effective only when molecules are near each other, they do not have much of an impact on gases. A substance with weak attractive forces will be a gas because there is not enough attractive force to hold molecules together as a liquid or a solid.

The forces that hold the molecules together act only between neighboring molecules. The forces may be weak; some molecular substances boil near absolute zero. For example, hydrogen gas, H<sub>2</sub>, boils at  $-252.8^{\circ}$ C. The forces may be strong; some molecular substances have very high boiling points. For example, coronene, C<sub>24</sub>H<sub>12</sub>, boils at 525°C.

#### **Dipole-Dipole Forces**

In **dipole-dipole forces,** the positive end of one molecule attracts the negative end of a neighboring molecule. Bonds are polar because atoms of differing electronegativity are bonded together. The greater the difference in electronegativity in a diatomic molecule, the greater the polarity is.

#### **Dipole-Dipole Forces Affect Melting and Boiling Points**

When polar molecules get close and attract each other, the force is significant if the degree of polarity is fairly high. When molecules are very polar, the dipole-dipole forces are very significant. Remember that the boiling point of a substance tells you something about the forces between the molecules. For example, **Table 2** shows that the polar compound 1-propanol,  $C_3H_7OH$ , boils at 97.4°C. The less polar compound of similar size, 1-propanethiol,  $C_3H_7SH$ , boils at 67.8°C. However, the nonpolar compound butane,  $C_4H_{10}$ , also of similar size, boils at -0.5°C. The more polar the molecules are, the stronger the dipole-dipole forces between them, and thus, the higher the boiling point.

Substance	Boiling point (°C)	Polarity	State at room temperature	Structure
1-propanol, C <sub>3</sub> H <sub>7</sub> OH	97.4	polar	liquid	$\begin{array}{ccccc} H & H & H \\   &   &   \\ H - C - C - C - C - O - H \\   &   &   \\ H & H & H \end{array}$
1-propanethiol, C <sub>3</sub> H <sub>7</sub> SH	67.8	less polar	liquid	H H H       H-C-C-C-S-H       H H H
Butane, C <sub>4</sub> H <sub>10</sub>	-0.5	nonpolar	gas	$\begin{array}{cccccc} H & H & H & H \\ & &   &   &   &   \\ H - C - C - C - C - C - H \\ &   &   &   &   \\ H & H & H & H \end{array}$
Water, H <sub>2</sub> O	100.0	polar	liquid	Н
Hydrogen sulfide, H <sub>2</sub> S	-60.7	less polar	gas	HHH
Ammonia, NH <sub>3</sub>	-33.35	polar	gas	$_{\mathrm{H-N-H}}^{\mathrm{H}}$
Phosphine, PH <sub>3</sub>	-87.7	less polar	gas	H H—P—H

#### Table 2 Comparing Dipole-Dipole Forces

#### **Hydrogen Bonds**

Compare the boiling points of  $H_2O$  and  $H_2S$ , shown in **Table 2.** These molecules have similar sizes and shapes. However, the boiling point of  $H_2O$  is much higher than that of  $H_2S$ . A similar comparison of  $NH_3$  with  $PH_3$  can be made. The greater the polarity of a molecule, the higher the boiling point is. However, when hydrogen atoms are bonded to very electronegative atoms, the effect is even more noticeable.

Compare the boiling points and electronegativity differences of the hydrogen halides, shown in **Table 3.** As the electronegativity difference increases, the boiling point increases. The boiling points increase somewhat from HCl to HBr to HI but increase a lot more for HF. What accounts for this jump? The answer has to do with a special form of dipole-dipole forces, called a **hydrogen bond.** 

Table 3Boiling Points of the Hydrogen Halides						
Substance	HF	HCI	HBr	HI		
Boiling point (°C)	20	-85	-67	-35		
Electronegativity difference	1.8	1.0	0.8	0.5		

#### hydrogen bond

the intermolecular force occurring when a hydrogen atom that is bonded to a highly electronegative atom of one molecule is attracted to two unshared electrons of another molecule



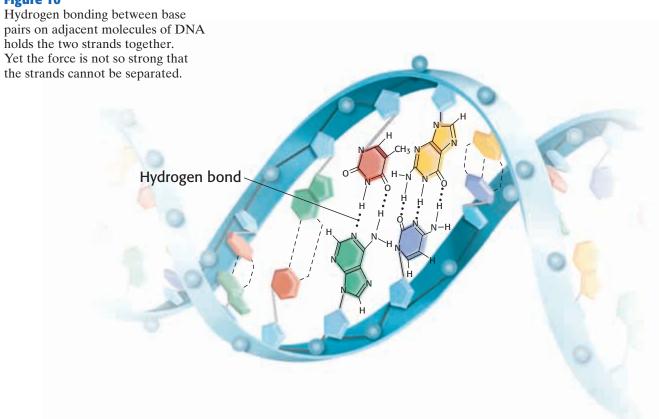
#### Hydrogen Bonds Form with Electronegative Atoms

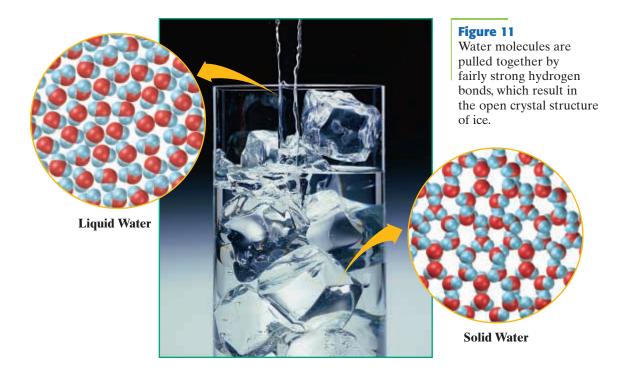
Strong hydrogen bonds can form with a hydrogen atom that is covalently bonded to very electronegative atoms in the upper-right part of the periodic table: nitrogen, oxygen, and fluorine. When a hydrogen atom bonds to an atom of N, O, or F, the hydrogen atom has a large, partially positive charge. The partially positive hydrogen atom of polar molecules can be attracted to the unshared pairs of electrons of neighboring molecules. For example, the hydrogen atoms in the H–N and H–O bonds of one DNA strand to the unshared pairs of electrons in the complementary DNA strand. These hydrogen bonds hold together the complementary strands of DNA, which contain the body's genetic information.

#### Hydrogen Bonds Are Strong Dipole-Dipole Forces

It is not just electronegativity difference that accounts for the strength of hydrogen bonds. One reason that hydrogen bonds are such strong dipoledipole forces is because the hydrogen atom is small and has only one electron. When that electron is pulled away by a highly electronegative atom, there are no more electrons under it. Thus, the single proton of the hydrogen nucleus is partially exposed. As a result, hydrogen's proton is strongly attracted to the unbonded pair of electrons of other molecules. The combination of the large electronegativity difference (high polarity) and hydrogen's small size accounts for the strength of the hydrogen bond.

#### Figure 10





#### **Hydrogen Bonding Explains Water's Unique Properties**

The energy of hydrogen bonds is lower than that of normal chemical bonds but can be stronger than that of other intermolecular forces. Hydrogen bonding can account for many properties. **Figure 11** shows an example of hydrogen bonding that involves oxygen. Water has unique properties. These unique properties are the result of hydrogen bonding.

Water is different from most other covalent compounds because of how much it can participate in strong hydrogen bonding. In water, two hydrogen atoms are bonded to oxygen by polar covalent bonds. Each hydrogen atom can form hydrogen bonds with neighboring molecules. Because of the water molecule's ability to form multiple hydrogen bonds at once, the intermolecular forces in water are strong.

Another different characteristic of water results from hydrogen bonding and the shape of a water molecule. Unlike most solids, which are denser than their liquids, solid water is less dense than liquid water and floats in liquid water. The angle between the two H atoms in water is 104.5°. This angle is very close to the tetrahedral angle of 109.5°. When water forms solid ice, the angle in the molecules causes the special geometry of molecules in the crystal shown in **Figure 11**. Ice crystals have large amounts of open space, which causes ice to have a low density.

The unusual density difference between liquid and solid water explains many important phenomena in the natural world. For example, because ice floats on water, ponds freeze from the top down and not from the bottom up. Thus, fish can survive the winter in water under an insulating layer of ice. Because water expands when it freezes, water seeping into the cracks of rock or concrete can cause considerable damage due to fracturing. You should never freeze water-containing foods in glass containers, which may break when the water freezes and expands.



The nonpolar molecules in gasoline are held together by London dispersion forces, so it is not a gas at room temperature.

#### London dispersion force

the intermolecular attraction resulting from the uneven distribution of electrons and the creation of temporary dipoles



Temporary dipoles in molecules cause forces of attraction between the molecules.

**a** Nonpolar molecules can become momentarily polar.

Table 4	Boiling	<b>Points</b>	of the	Noble	Gases
---------	---------	---------------	--------	-------	-------

Substance	Не	Ne	Ar	Kr	Xe	Rn
Boiling point (°C)	-269	-246	-186	-152	-107	-62
Number of electrons	2	10	18	36	54	86

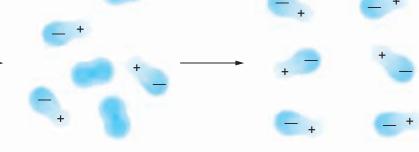
#### **London Dispersion Forces**

Some compounds are ionic, and forces of attraction between ions of opposite charge cause the ions to stick together. Some molecules are polar, and dipole-dipole forces hold polar compounds together. But what forces of attraction hold together nonpolar molecules and atoms? For example, gasoline, shown in **Figure 12**, contains nonpolar octane,  $C_8H_{10}$ , and is a liquid at room temperature. Why isn't octane a gas? Clearly, some sort of intermolecular force allows gasoline to be a liquid.

In 1930, the German chemist Fritz W. London came up with an explanation. Nonpolar molecules experience a special form of dipole-dipole force called **London dispersion force.** In dipole-dipole forces, the negative part of one molecule attracts the positive region of a neighboring molecule. However, in London dispersion forces, there is no special part of the molecule that is always positive or negative.

#### **London Dispersion Forces Exist Between Nonpolar Molecules**

In general, the strength of London dispersion forces between nonpolar particles increases as the molar mass of the particles increases. This is because generally, as molar mass increases, so does the number of electrons in a molecule. Consider the boiling point of the noble gases, as shown in **Table 4.** Generally, as boiling point increases, so does the number of electrons in the atoms. For groups of similar atoms and molecules, such as the noble gases or hydrogen halides, London dispersion forces are roughly proportional to the number of electrons present.



**b** The instantaneous dipoles that form cause adjacent molecules to polarize.

**c** These London dispersion forces cause the molecules to attract each other.

#### **London Dispersion Forces Result from Temporary Dipoles**

How do electrons play a role in London dispersion forces? The answer lies in the way that electrons move and do not stay still. The electrons in atoms and molecules can move. They not only move about in orbitals but also can move from one side of an atom to the other. When the electrons move toward one side of an atom or molecule, that side becomes momentarily negative and the other side becomes momentarily positive. If the positive side of a momentarily charged molecule moves near another molecule, the positive side can attract the electrons in the other molecule. Or the negative side of the momentarily charged molecule can push the electrons of the other molecule away. The temporary dipoles that form attract each other, as shown in **Figure 13**, and make temporary dipoles form in other molecules. When molecules are near each other, they always exert an attractive force because electrons can move.

#### **Properties Depend on Types of Intermolecular Force**

Compare the properties of an ionic substance, NaCl, with those of a nonpolar substance,  $I_2$ , as shown in **Figure 14.** The differences in the properties of the substances are related to the differences in the types of forces that act within each substance. Because ionic, polar covalent, and nonpolar covalent substances are different in electron distribution, they are different in the types of attractive forces that they experience.

While nonpolar molecules can experience only London dispersion forces, polar molecules experience both dipole-dipole forces and London dispersion forces. Determining how much each force adds to the overall force of attraction between polar molecules is not easy. London dispersion forces also exist between ions in ionic compounds, but they are quite small relative to ionic forces and can almost always be overlooked.

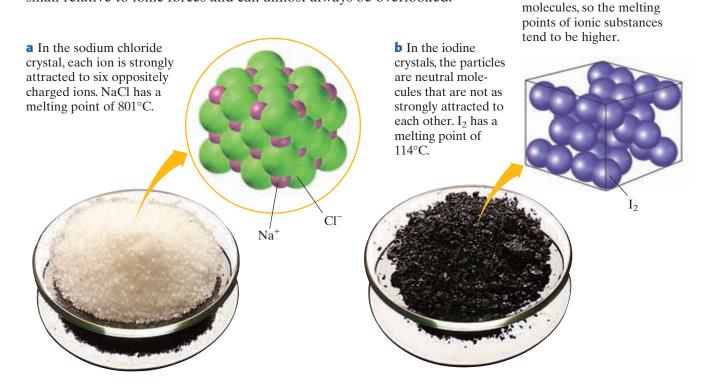
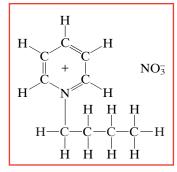


Figure 14

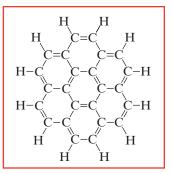
Forces between ions are

generally much stronger than the forces between

**a** The polyatomic ionic compound 1-butylpyridinium nitrate is a liquid solvent at room temperature. The large size of the cations keeps the ionic forces from having a great effect.



**b** A molecule of coronene,  $C_{24}H_{12}$ , is very large, yet its flat shape allows it to have relatively strong London dispersion forces.



#### **Particle Size and Shape Also Play a Role**

Dipole-dipole forces are generally stronger than London dispersion forces. However, both of these forces between molecules are usually much weaker than ionic forces in crystals. There are exceptions. One major factor is the size of the atoms, ions, or molecules. The larger the particles are, the farther apart they are and the smaller the effects of the attraction are. If an ionic substance has very large ions—especially if the ions are not symmetrical—the ionic substance's melting point can be very low. A few ionic compounds are even liquid at room temperature, such as 1-butylpyridinium nitrate, shown in **Figure 15**.

The shape of the particles can also play a role in determining the strength of attraction. For example, coronene molecules,  $C_{24}H_{12}$ , are very large. However, they are flat, so they can come close together and the attractive forces have a greater effect. Thus, the boiling point of nonpolar coronene is almost as high as that of some ionic compounds.



#### **UNDERSTANDING KEY IDEAS**

- 1. What force holds NaCl units together?
- 2. Describe dipole-dipole forces.
- **3.** What force gives water unique properties?
- **4.** Why does ice have a lower density than liquid water does?
- **5.** Explain why oxygen, nitrogen, and fluorine are elements in molecules that form strong hydrogen bonds.
- **6.** How is the strength of London dispersion forces related to the number of electrons?
- **7.** How do intermolecular forces affect whether a substance is a solid at room temperature?

#### **CRITICAL THINKING**

- **8. a.** Which is nonpolar:  $CF_4$  or  $CH_2F_2$ ?
  - **b.** Which substance likely has a higher boiling point? Explain your answer.
- **9.** Are the London dispersion forces between water molecules weaker or stronger than the London dispersion forces between molecules of hydrogen sulfide, H<sub>2</sub>S?
- **10.** NH<sub>3</sub> has a much higher boiling point than PH<sub>3</sub> does. Explain.
- **11.** Why does argon boil at a higher temperature than neon does?
- **12.** Which will have the higher melting point, KF or KNO<sub>3</sub>? Explain your answer.

#### S E C T I O N

## **Energy of State Changes**

#### **O**BJECTIVES

**Define** the molar enthalpy of fusion and the molar enthalpy of vaporization, and **identify** them for a substance by using a heating curve.

- **Describe** how enthalpy and entropy of a substance relate to state.
- **Predict** whether a state change will take place by using Gibbs energy.
- **Calculate** melting and boiling points by using enthalpy and entropy.
- **Explain** how pressure affects the entropy of a gas and affects changes between the liquid and vapor states.

#### Enthalpy, Entropy, and Changes of State

Adding enough energy to boil a pan of water takes a certain amount of time. Removing enough energy to freeze a tray of ice cubes also takes a certain amount of time. At that rate, you could imagine that freezing the water that makes up the iceberg in **Figure 16** would take a *very* long time.

Enthalpy is the total energy of a system. Entropy measures a system's disorder. The energy added during melting or removed during freezing is called the *enthalpy of fusion*. (Fusion means melting.) Particle motion is more random in the liquid state, so as a solid melts, the entropy of its particles increases. This increase is the *entropy of fusion*. As a liquid evaporates, a lot of energy is needed to separate the particles. This energy is the *enthalpy of vaporization*. (Vaporization means evaporation.) Particle motion is much more random in a gas than in a liquid. A substance's *entropy of vaporization* is much larger than its entropy of fusion.

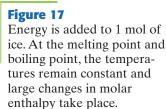


**Topic Link** 

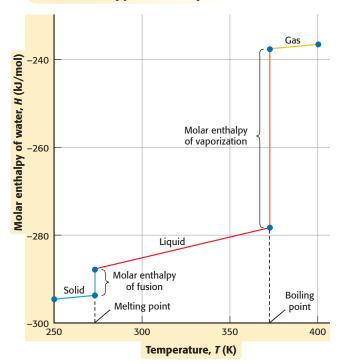
Refer to the "Causes of Change" chapter for a discussion of enthalpy and entropy.



**Figure 16** Melting an iceberg would take a great amount of enthalpy of fusion.



Molar Enthalpy Versus Temperature for Water



#### **Enthalpy and Entropy Changes for Melting and Evaporation**

Enthalpy and entropy change as energy in the form of heat is added to a substance, as shown with water in **Figure 17.** The graph starts with 1 mol of solid ice at 250 K ( $-23^{\circ}$ C). The ice warms to 273.15 K. The enthalpy, *H*, increases slightly during this process. At 273.15 K, the ice begins to melt. As long as both ice and liquid water are present, the temperature remains at 273.15 K. The energy added is the *molar enthalpy of fusion* ( $\Delta H_{fus}$ ), which is 6.009 kJ/mol for ice.  $\Delta H_{fus}$  is the difference in enthalpy between solid and liquid water at 273.15 K as shown in the following equation:

 $\Delta H_{fus} = H_{(\text{liquid at melting point)}} - H_{(\text{solid at melting point)}}$ 

After the ice melts, the temperature of the liquid water increases as energy is added until the temperature reaches 373.15 K.

At 373.15 K, the water boils. If the pressure remains constant, so does the temperature as long as the two states (liquid and gas) are present. The energy added is the *molar enthalpy of vaporization* ( $\Delta H_{vap}$ ), 40.67 kJ/mol.  $\Delta H_{vap}$  is the difference in enthalpy between liquid and gaseous water at 373.15 K and is defined in the following equation:

 $\Delta H_{vap} = H_{(vapor at boiling point)} - H_{(liquid at boiling point)}$ 

After all of the liquid water has evaporated, the energy added increases the temperature of the water vapor.

Like water, almost all substances can be in the three common states of matter. **Table 5** lists the molar enthalpies and entropies of fusion and vaporization for some elements and compounds. Because intermolecular forces are not significant in the gaseous state, most substances have similar values for *molar entropy of vaporization*,  $\Delta S_{vap}$ .

Table 5Molar Enthalpies and Entropies of Fusion and Vaporization						
Substance	<i>Т<sub>тр</sub></i> (К)	∆ <i>H<sub>fus</sub></i> (kJ/mol)	∆S <sub>fus</sub> (J/mol•K)	<i>Т<sub>ьр</sub></i> (К)	∆ <i>H<sub>vap</sub></i> (kJ/mol)	∆S <sub>vap</sub> (J/mol•K)
Nitrogen, N <sub>2</sub>	63	0.71	11.3	77	5.6	72.2
Hydrogen sulfide, H <sub>2</sub> S	188	23.8	126.6	214	18.7	87.4
Bromine, Br <sub>2</sub>	266	10.57	39.8	332	30.0	90.4
Water, H <sub>2</sub> O	273	6.01	22.0	373	40.7	108.8
Benzene, C <sub>6</sub> H <sub>6</sub>	279	9.95	35.7	353	30.7	87.0
Lead, Pb	601	4.77	7.9	2022	179.5	88.8

#### **Gibbs Energy and State Changes**

As you have learned, the relative values of H and S determine whether any process, including a state change, will take place. The following equation describes a change in Gibbs energy.

$$\Delta G = \Delta H - T \Delta S$$

You may recall that a process is spontaneous if  $\Delta G$  is negative. That is, the process can take place with a decrease in Gibbs energy. If  $\Delta G$  is positive, then a process will not take place unless an outside source of energy drives the process. If  $\Delta G$  is zero, then the system is said to be in a state of *equilibrium*. At equilibrium, the forward and reverse processes are happening at the same rate. For example, when solid ice and liquid water are at equilibrium, ice melts at the same rate that water freezes. You will learn more about equilibrium in the next section.

#### **Enthalpy and Entropy Determine State**

At normal atmospheric pressure, water freezes at 273.15 K (0.00°C). At this pressure, pure water will not freeze at any temperature above 273.15 K. Likewise, pure ice will not melt at any temperature below 273.15 K. This point may be proven by looking at  $\Delta G$  just above and just below the normal freezing point of water. At the normal freezing point, the enthalpy of fusion of ice is 6.009 kJ/mol, or 6009 J/mol. For changes in state that take place at constant temperature, the entropy change,  $\Delta S$ , is  $\Delta H/T$ . Thus,  $\Delta S$  is (6009 J/mol)/(273.15 K) = 22.00 J/mol•K for the melting of ice.

Now let us calculate the Gibbs energy change for the melting of ice at 273.00 K. For this change,  $\Delta H$  is positive (energy is absorbed), and  $\Delta S$  is also positive (greater degree of disorder).

$$\Delta G = \Delta H - T\Delta S = +6009 \text{ J/mol} - (273.00 \text{ K} \times +22.00 \text{ J/mol} \cdot \text{K})$$
  
= +6009 J/mol - 6006 J/mol = +3 J/mol

Because  $\Delta G$  is positive, the change will not take place on its own. The ordered state of ice is preferred at this temperature, which is below the normal freezing point.

Similarly, think about the possibility of water freezing at 273.30 K. The  $\Delta H$  is now negative (energy is released). The  $\Delta S$  is also negative (greater degree of order in the crystal).

$$\Delta G = \Delta H - T\Delta S = -6009 \text{ J/mol} - (273.30 \text{ K} \times -22.00 \text{ J/mol} \cdot \text{K})$$
  
= -6009 J/mol - 6013 J/mol = +4 J/mol

 $\Delta G$  is positive, so the water will not freeze. The disordered state of liquid water is preferred at 273.30 K, which is above the melting point.

#### **Determining Melting and Boiling Points**

For a system at the melting point, a solid and a liquid are in equilibrium, so  $\Delta G$  is zero. Thus,  $\Delta H = T\Delta S$ . Rearranging the equation, you get the following relationship, in which *mp* means melting point and *fus* means fusion.

$$T_{mp} = \frac{\Delta H_{fus}}{\Delta S_{fus}}$$

In other words, the melting point of a solid,  $T_{mp}$ , is equal to molar enthalpy of fusion,  $\Delta H_{fus}$ , divided by molar entropy of fusion,  $\Delta S_{fus}$ . Boiling takes place when the drive toward disorder overcomes the tendency to lose energy. Condensation, shown in **Figure 18**, takes place when the tendency to lose energy overcomes the drive to increase disorder. In other words, when  $\Delta H_{vap} > T\Delta S_{vap}$ , the liquid state is favored. The gas state is preferred when  $\Delta H_{vap} < T\Delta S_{vap}$ .

The same situation happens at the boiling point.  $\Delta G$  is zero when liquid and gas are in equilibrium, so  $\Delta H_{vap} = T\Delta S_{vap}$ . Thus, given that *bp* stands for boiling point and *vap* stands for vaporization, the following equation is true.

**a** Water condenses on the wings of the dragonfly when  $\Delta H_{vap} > T\Delta S_{vap}$ . **b** Water freezes on the flower when  $\Delta H_{fus} > T\Delta S_{fus}$ .

$$T_{bp} = \frac{\Delta H_{vap}}{\Delta S_{vap}}$$

In other words, the boiling point of a liquid,  $T_{bp}$ , is equal to molar enthalpy of vaporization,  $\Delta H_{vap}$ , divided by molar entropy of vaporization,  $\Delta S_{vap}$ .





#### SAMPLE PROBLEM A

#### **Calculating Melting and Boiling Points**

The enthalpy of fusion of mercury is 11.42 J/g, and the molar entropy of fusion is 9.79 J/mol•K. The enthalpy of vaporization at the boiling point is 294.7 J/g, and the molar entropy of vaporization is 93.8 J/mol•K. Calculate the melting point and the boiling point.

#### **1** Gather information.

- molar mass of Hg = 200.59 g/mol
- enthalpy of fusion = 11.42 J/g
- molar entropy of fusion = 9.79 J/mol•K
- enthalpy of vaporization = 294.7 J/g
- molar entropy of vaporization = 93.8 J/mol•K
- melting point,  $T_{mp} = ?$
- boiling point,  $T_{bp} = ?$

#### **2** Plan your work.

First calculate the molar enthalpy of fusion and molar enthalpy of vaporization, which have units of J/mol. Use the molar mass of mercury to convert from J/g to J/mol.

$$\Delta H_{fus} = 11.42 \text{ J/g} \times 200.59 \text{ g/mol} = 2291 \text{ J/mol}$$
  
 $\Delta H_{vap} = 294.7 \text{ J/g} \times 200.59 \text{ g/mol} = 59 110 \text{ J/mol}$ 

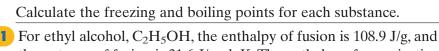
Set up the equations for determining  $T_{mp}$  and  $T_{bp}$ .

#### **3** Calculate.

$$T_{mp} = \Delta H_{fus} / \Delta S_{fus} = \frac{2291 \text{ J/mol}}{9.79 \text{ J/mol} \cdot \text{K}} = 234 \text{ K}$$
$$T_{bp} = \Delta H_{vap} / \Delta S_{vap} = \frac{59110 \text{ J/mol}}{93.8 \text{ J/mol} \cdot \text{K}} = 630 \text{ K}$$

#### 4 Verify your result.

Mercury is a liquid at room temperature, so the melting point must be below 298 K (25°C). Mercury boils well above room temperature, so the boiling point must be well above 298 K. These facts fit the calculation.



- the entropy of fusion is 31.6 J/mol•K. The enthalpy of vaporization at the boiling point is 837 J/g, and the molar entropy of vaporization is 109.9 J/mol•K.
- <sup>2</sup> For sulfur dioxide, the molar enthalpy of fusion is 8.62 kJ/mol, and the molar entropy of fusion is 43.1 J/mol•K.  $\Delta H_{vap}$  is 24.9 kJ/mol, and the molar entropy of vaporization at the boiling point is 94.5 J/mol•K.
- **3** For ammonia,  $\Delta H_{fus}$  is 5.66 kJ/mol, and  $\Delta S_{fus}$  is 29.0 J/mol•K.  $\Delta H_{vap}$  is 23.33 kJ/mol, and  $\Delta S_{vap}$  is 97.2 J/mol•K.

#### PRACTICE HINT

When setting up your equations, use the correct conversion factors so that you get the desired units when canceling. But be careful to keep values for vaporization together and separate from those for fusion. Keep track of your units! You may have to convert from joules to kilojoules or vice versa.



PRACTICE

#### **Pressure Can Affect Change-of-State Processes**

Boiling points are pressure dependent because pressure has a large effect on the entropy of a gas. When a gas is expanded (pressure is decreased), its entropy increases because the degree of disorder of the molecules increases. At sea level, water boils at 100°C. In Denver, Colorado, where the elevation is 1.6 km, atmospheric pressure is about 0.84 times the pressure at sea level. At that elevation, water boils at about 95°C. On Pike's Peak, where the elevation is 4.3 km, water boils at about 85°C. People often use pressure cookers at that altitude to increase the boiling point of water.

Liquids and solids are almost incompressible. Therefore, changes of atmospheric pressure have little effect on the entropy of substances in liquid or solid states. Ordinary changes in pressure have essentially no effect on melting and freezing. Although the elevation is high and atmospheric pressure is very low, water on Pike's Peak still freezes at 273.15 K. You will learn more about pressure effects on state changes in the next section.

# **Section Review**

#### **UNDERSTANDING KEY IDEAS**

- **1.** What is the molar enthalpy of fusion?
- 2. What is the molar enthalpy of vaporization?
- **3.** Compare the sizes of the entropy of fusion and entropy of vaporization of a substance.
- **4.** Explain why liquid water at 273.3 K will not freeze in terms of Gibbs energy.
- **5.** The following process has a  $\Delta G$  equal to zero at 77 K and standard pressure. In how many states can nitrogen be present at this temperature and pressure?

 $N_2(l) \longrightarrow N_2(g)$ 

- **6. a.** How does atmospheric pressure affect the boiling point of a liquid?
  - **b.** How does atmospheric pressure affect the melting point of a liquid?

#### **PRACTICE PROBLEMS**

7. The enthalpy of fusion of bromine is 10.57 kJ/mol. The entropy of fusion is 39.8 J/mol•K. Calculate the freezing point.

- 8. Calculate the boiling point of bromine given the following information:  $Br_2(l) \rightarrow Br_2(g)$  $\Delta H_{vap} = 30.0 \text{ kJ/mol}$  $\Delta S_{vap} = 90.4 \text{ J/mol} \cdot \text{K}$
- 9. The enthalpy of fusion of nitric acid, HNO<sub>3</sub>, is 167 J/g. The entropy of fusion is 45.3 J/mol•K. Calculate the melting point.

#### **CRITICAL THINKING**

- **10.** In terms of enthalpy and entropy, when does melting take place?
- **11.** Why is the enthalpy of vaporization of a substance always much greater than the enthalpy of fusion?
- **12.** Why is the gas state favored when

$$T > \frac{\Delta H_{vap}}{\Delta S_{vap}} ?$$

**13.** Determine the change-of-state process described by each of the following:

**a.** 
$$\Delta H_{vap} > T\Delta S_{vap}$$
 **c.**  $\Delta H_{vap} < T\Delta S_{vap}$   
**b.**  $\Delta H_{fus} < T\Delta S_{fus}$  **d.**  $\Delta H_{fus} > T\Delta S_{fus}$ 

#### S E C T I O N



### **Phase Equilibrium**

#### **Key Terms**

- phase
- equilibrium
- vapor pressure
- phase diagram
- triple point
- critical point

#### **O**BJECTIVES

- **Identify** systems that have multiple phases, and determine whether they are at equilibrium.
- **Understand** the role of vapor pressure in changes of state between a liquid and a gas.
- **Interpret** a phase diagram to identify melting points and boiling points.

#### **Two-Phase Systems**

A system is a set of components that are being studied. Within a system, a **phase** is a region that has the same composition and properties throughout. The lava lamp in **Figure 19** is a system that has two phases, each of which is liquid. The two phases in a lava lamp are different from each other because their chemical compositions are different. A glass of water and ice cubes is also a system that has two phases. This system has a solid phase and a liquid phase. However, the two phases have the same chemical composition. What makes the two phases in ice water different from each other is that they are different states of the same substance, water.

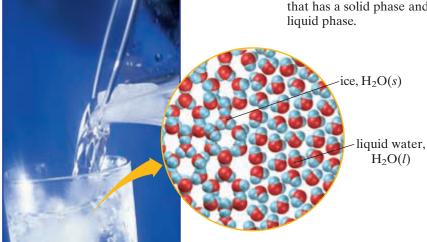
Phases do not need to be pure substances. If some salt is dissolved in the glass of water with ice cubes, there are still two phases: a liquid phase (the solution) and a solid phase (the pure ice). In this chapter, we will consider only systems like the ice water, that is, systems that contain one pure substance whose phases are different only by state. phase


a part of matter that is uniform

#### Figure 19

The lava lamp is a system that has two liquid phases, and the ice water is a system that has a solid phase and a liquid phase.







#### equilibrium

the state in which a chemical process and the reverse chemical process occur at the same rate such that the concentrations of reactants and products do not change

#### vapor pressure

the partial pressure exerted by a vapor that is in equilibrium with its liquid state at a given temperature

#### Figure 21

A few molecules of a liquid have enough energy to overcome intermolecular forces and escape from the surface into the gas phase, which is in equilibrium with the liquid.



#### **Equilibrium Involves Constant Interchange of Particles**

If you open a bottle of rubbing alcohol, you can smell the alcohol. Some molecules of alcohol have escaped into the gas phase. When you put the cap back on, an equilibrium is quickly reached. A dynamic **equilibrium** exists when particles are constantly moving between two or more phases yet no net change in the amount of substance in either phase takes place. Molecules are escaping from the liquid phase into a gas at the same rate that other molecules are returning to the liquid from the gas phase. That is, the rate of evaporation equals the rate of condensation.

Similarly, if you keep a glass of ice water outside on a  $0^{\circ}$ C day, a constant interchange of water molecules between the solid ice and the liquid water will take place. The system is in a state of equilibrium. Figure 20 shows a system that has a solid and a gas at equilibrium.

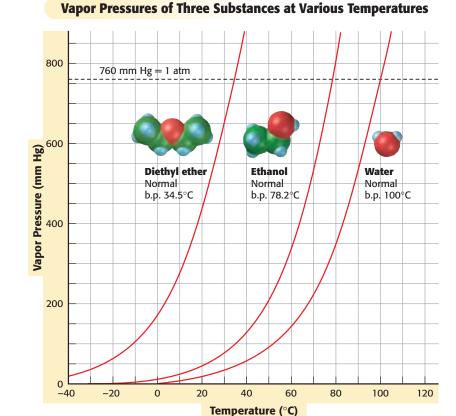
#### **Vapor Pressure Increases with Temperature**

A closed container of water is a two-phase system in which molecules of water are in a gas phase in the space above the liquid phase. Moving randomly above the liquid, some of these molecules strike the walls and some go back into the liquid, as shown in **Figure 21**. An equilibrium, in which the rate of evaporation equals the rate of condensation, is soon created. The molecules in the gas exert pressure when they strike the walls of the container. The pressure exerted by the molecules of a gas, or vapor, phase in equilibrium with a liquid is called the **vapor pressure**. You can define boiling point as the temperature at which the vapor pressure equals the external pressure.

As the temperature of the water increases, the molecules have more kinetic energy, so more of them can escape into the gas phase. Thus, as temperature increases, the vapor pressure increases. This relationship is shown for water in **Table 6.** At 40°C, the vapor pressure of water is 55.3 mm Hg. If you increase the temperature to 80°C, the vapor pressure will be 355.1 mm Hg.

Table	6 Water Press	'-Vapor ure
Temp. (°C)	Pressure (mm Hg)	Pressure (kPa)
0.0	4.6	0.61
10.0	9.2	1.23
20.0	17.5	2.34
30.0	31.8	4.25
40.0	55.3	7.38
50.0	92.5	12.34
60.0	19.9	19.93
70.0	233.7	31.18
80.0	355.1	47.37
90.0	525.8	70.12
100.0	760.0	101.32

Refer to Appendix A to find more values for water-vapor pressure.

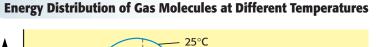


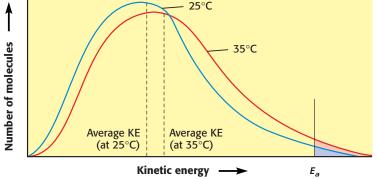
At 100°C, the vapor pressure has risen to 760.0 mm Hg, which is standard atmospheric pressure, 1 atm (101.32 kPa). The vapor pressure equals the external pressure, and water boils at 100°C. When you increase the temperature of a system to the point at which the vapor pressure of a substance is equal to standard atmospheric pressure—shown as a dotted line in **Figure 22**—you have reached the substance's *normal boiling point*.

The average kinetic energy of molecules increases about 3% for a 10°C increase in temperature, yet the vapor pressure about doubles or triples. The reason is that the fraction of very energetic molecules that can escape about doubles or triples for a 10°C increase in temperature. You can see this relationship at the high energy part of the curves in **Figure 23**.



The dotted line shows standard atmospheric pressure. The point at which the red line crosses the dotted line is the normal boiling point for each substance.





#### Figure 23

For a 10°C rise in temperature, the average random kinetic energy of molecules increases slightly, but the fraction of molecules that have very high energy (> $E_a$ ) increases greatly, as shown by the shaded areas to the right.

#### **Phase Diagrams**

You know that a substance's state depends on temperature and that pressure affects state changes. To get a complete picture of how temperature, pressure, and states are related for a particular substance, you can look at a **phase diagram.** A phase diagram has three lines. One line is a vapor pressure curve for the liquid-gas equilibrium. A second line is for the liquid-solid equilibrium, and a third line is for the solid-gas equilibrium. All three lines meet at the **triple point.** The triple point is the only temperature and pressure at which three states of a substance can be in equilibrium.

#### Phase Diagrams Relate State, Temperature, and Pressure

The x-axis of **Figure 24** shows temperature, and the y-axis shows pressure. For any given point (x, y), you can see in what state water will be. For example, at 363 K ( $x = 90^{\circ}$ C) and standard pressure (y = 101.3 kPa), you know that water is a liquid. If you look at the point for these coordinates, it in fact falls in the region labeled "Liquid."

#### **Gas-Liquid Equilibrium**

Phase Diagram for H<sub>2</sub>O

0.61

n

В

0 0.01

Look at point E on the line AD, where gas and liquid are in equilibrium at 101.3 kPa. If you increase the temperature slightly, liquid will evaporate and only vapor will remain. If you decrease the temperature slightly, vapor condenses and only water remains. Liquid exists to the left of line AD, and vapor exists to the right of AD. Along line AD, the vapor pressure is increasing, so the density of the vapor increases. The liquid decreases in density. At a temperature and pressure called the **critical point**, the liquid and vapor phases of a substance are identical. Above this point, the substance is called a *supercritical fluid*. A supercritical fluid is the state that a substance is in when the liquid and vapor phases are indistinguishable.



phase diagram

triple point

a graph of the relationship

between the physical state of a substance and the temperature

and pressure of the substance

the temperature and pressure

conditions at which the solid,

liquid, and gaseous phases of a

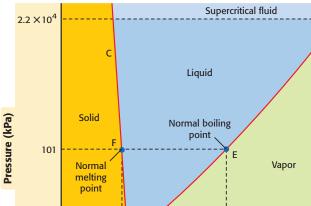
substance coexist at equilibrium

the temperature and pressure at which the gas and liquid states of a substance become identical and form one phase

#### Figure 24

The phase diagram for water shows the physical states of water at different temperatures and pressures. (Note that the diagram is not drawn to scale.)





Triple point

100

Temperature (°C)

374

Critical

point

#### **Solid-Liquid Equilibrium**

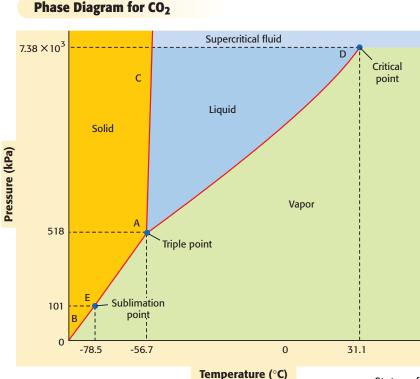
If you move to the left (at constant pressure) along the line EF, you will find a temperature at which the liquid freezes. The line AC shows the temperatures and pressures along which solid and liquid are in equilibrium but no vapor is present. If the temperature is decreased further, all of the liquid freezes. Therefore, only solid is present to the left of AC. Water is an unusual substance: the solid is less dense than the liquid. If the pressure is increased at point F, at constant temperature, water will melt. The line AC has a slightly negative slope, which is very rare in phase diagrams of other substances. If the pressure on this system is increased and you move up the line AC, you can see that pressure has very little effect on the melting point, so the decrease in temperature is very small.

#### **Solid-Gas Equilibrium**

Along the line *AB*, solid is in equilibrium with vapor. If the pressure is decreased below the line *AB*, the solid will sublime. This relationship is the basis of freeze-drying foods, such as those shown in **Figure 25**. The food is frozen, and then a vacuum is applied. Water sublimes, which dehydrates the food very quickly. The food breaks down less when water is removed at the low temperature than when water evaporates at normal temperatures.

#### **Phase Diagrams Are Unique to a Particular Substance**

Each pure substance has a unique phase diagram, although the general structure is the same. Each phase diagram has three lines and shows the liquid-solid, liquid-gas, and solid-gas equilibria. These three lines will intersect at the triple point. The triple point is characteristic for each substance and serves to distinguish the substance from other substances.





#### Figure 25

Freeze-drying uses the process of sublimation of ice below the freezing point to dry foods. Many meals prepared for astronauts include freeze-dried foods.

#### Figure 26

The phase diagram for carbon dioxide shows the physical states of  $CO_2$  at different temperatures and pressures. (Note that the diagram is not drawn to scale.)

The temperature at which the solid and liquid are in equilibrium—the melting point—is affected little by changes in pressure. Therefore, this line is very nearly vertical when pressure is plotted on the *y*-axis and temperature is plotted on the *x*-axis. Again, water is different in that the solid is less dense than the liquid. Therefore, an increase in pressure decreases the melting point. Most substances, such as carbon dioxide, shown in **Figure 26**, experience a slight increase in melting point when the pressure increases. However, the effect of pressure on boiling point is much greater.

#### SAMPLE PROBLEM B

#### How to Draw a Phase Diagram

The triple point of carbon dioxide is at -56.7 °C and 518 kPa. The critical point is at 31.1 °C and  $7.38 \times 10^3$  kPa. Vapor pressure above solid carbon dioxide is 101.3 kPa at -78.5 °C. Solid carbon dioxide is denser than liquid carbon dioxide. Sketch the phase diagram.

#### Gather information.

- triple point of  $CO_2 = -56.7$  °C, 518 kPa
- critical point of  $CO_2 = 31.1^{\circ}C$ ,  $7.38 \times 10^3$  kPa
- The vapor pressure of the solid is 101.3 kPa (1 atm) at -78.5°C.

#### 2 Plan your work.

- Label the *x*-axis "Temperature" and the *y*-axis "Pressure."
- The vapor pressure curve of the liquid goes from the triple point to the critical point.
- The vapor pressure curve of the solid goes from the triple point through -78.5°C and 101.3 kPa.
- The line for the equilibrium between solid and liquid begins at the triple point, goes upward almost vertically, and has a slightly positive slope.

#### **3** Draw the graph.

The graph that results is shown in Figure 26.

#### PRACTICE

- a. The triple point of sulfur dioxide is at −73°C and 0.17 kPa. The critical point is at 158°C and 7.87 × 10<sup>3</sup> kPa. The normal boiling point of sulfur dioxide is −10°C. Solid sulfur dioxide is denser than liquid sulfur dioxide. Sketch the phase diagram of sulfur dioxide.
  - **b.**What state is sulfur dioxide in at 200 kPa and -100°C?
  - c. What state is sulfur dioxide in at 1 kPa and 80°C?
  - **d.**What happens as you increase the temperature of a sample of sulfur dioxide at 101.3 kPa from -20°C to 20°C?
  - e. What happens as you increase the pressure on a sample of sulfur dioxide at −11°C from 150 kPa to 300 kPa?

#### **PRACTICE HINT**

In each phase diagram, the necessary data are triple point, critical point, vapor pressure of the solid or liquid at 1 atm (101.3 kPa), and relative densities of the solid and the liquid. The rough graphs that you draw will be helpful in making predictions but will lack accuracy for most of the data.



The phase diagram for carbon dioxide is similar to that for water, but there are differences. In the phase diagram for carbon dioxide, the horizontal line at 101.3 kPa does not intersect the solid-liquid line. Thus, carbon dioxide is never a liquid at standard pressure. In fact, if you set dry ice, which is solid carbon dioxide, in a room temperature environment, you can see that it sublimes, or changes directly from a solid to a gas.

The horizontal line at 101.3 kPa intersects the vapor pressure curve for the solid at -78.5 °C. Therefore, solid carbon dioxide sublimes at this temperature. This sublimation point is equivalent to the normal boiling point of a liquid such as water. Because dry ice is at equilibrium with carbon dioxide gas at -78.5 °C, it is frequently used to provide this low temperature in the laboratory.

# A Section Review

#### **UNDERSTANDING KEY IDEAS**

- **1.** A glass of ice water has several ice cubes. Describe the contents of the glass in terms of phase?
- **2.** How is the melting point of a substance defined?
- **3.** What is the connection between vapor pressure and boiling point?
- 4. What is a supercritical fluid?
- **5.** What happens when dry ice is warmed at 1 atm of pressure?

#### **PRACTICE PROBLEMS**

- **6.** Describe what happens if you start with water vapor at 0°C and 0.001 kPa and gradually increase the pressure. Assume constant temperature.
- 7. a. The triple point of benzene is at  $5.5^{\circ}$ C and 4.8 kPa. The critical point is at  $289^{\circ}$ C and  $4.29 \times 10^3$  kPa. Vapor pressure above solid benzene is 101.3 kPa at 80.1°C. Solid benzene is denser than liquid benzene. Sketch the phase diagram of benzene.
  - **b.** In what state is benzene at 200 kPa and 80°C?
  - **c.** In what state is benzene at 10 kPa and 100°C?

- **d.** What happens as you increase the temperature of a sample of benzene at 101.3 kPa from 0°C to 20°C?
- **e.** What happens as you decrease the pressure on a sample of benzene at 80°C from 150 kPa to 100 kPa?

#### **CRITICAL THINKING**

- **8.** Look at the normal boiling point of diethyl ether in **Figure 22.** What do you think would happen if you warmed a flask of diethyl ether with your hand? (Hint: Normal body temperature is 37°C.)
- **9.** Most rubbing alcohol is isopropyl alcohol, which boils at 82°C. Why does rubbing alcohol have a cooling effect on the skin?
- **10. a.** Atmospheric pressure on Mount Everest is 224 mm Hg. What is the boiling point of water there?
  - **b.** What is the freezing point of water on Mount Everest?
- **11.** Why is the triple point near the normal freezing point of a substance?
- 12. You place an ice cube in a pot of boiling water. The water immediately stops boiling. For a moment, there are three phases of water present: the melting ice cube, the hot liquid water, and the water vapor that formed just before you added the ice. Is this three-phase system in equilibrium? Explain.



# **SCIENCE AND TECHNOLOGY**

C<sub>8</sub>H<sub>10</sub>N<sub>4</sub>O<sub>2</sub>

#### CAREER APPLICATION



#### **Food Scientist**

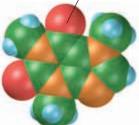
Food science is the study of the chemistry, microbiology, and processing of foods. Food technicians are responsible for testing foods for quality and acceptability in carefully controlled taste tests. Microbiologists in the food industry monitor the safety of food products. Food analysts work in laboratories to monitor the composition of foods and the presence of pesticides. Some food scientists create new food products or food ingredients, such as artificial sweeteners. During their course of study, college students in the field of food science can gain valuable experience by working for food manufacturers and government agencies, such as the U.S. Food and Drug Administration. This experience can help students find jobs after graduation.



406 Chapter 11

### **Supercritical Fluids New Uses for Carbon Dioxide**

If the temperature and pressure of a substance are above the critical point, that substance is a supercritical fluid. Many supercritical fluids are used for their very



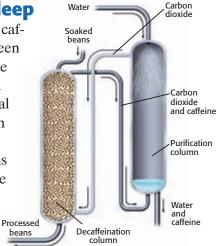
Caffeine gives coffee its bitter taste and some people a feeling of restlessness.

effective and selective ability to dissolve other substances. This is very true of carbon dioxide. CO2 can be made into a supercritical fluid at a relatively low temperature and pressure, so little energy is used in preparing it. Supercritical CO<sub>2</sub> is cheap, nontoxic, and nonflammable and is easy to remove.

#### **Getting a Good Night's Sleep**

Supercritical CO<sub>2</sub> is used to remove caffeine from coffee beans. First, the green coffee beans are soaked in water. The beans are then placed in the top of a column that is 70 ft high. Supercritical CO<sub>2</sub> fluid at about 93°C and 250 atm enters at the bottom of the column. The caffeine diffuses out of the beans and into the CO<sub>2</sub>. The beans near the bottom of the column mix with almost pure CO<sub>2</sub>, which dissolves the last caffeine from the beans. It takes about five hours for fresh beans to move out of the column.

The decaffeinated beans are removed from the bottom, dried,



One process used to remove the caffeine from coffee dissolves the caffeine in supercritical CO<sub>2</sub>.

and roasted as usual. The caffeine-rich  $CO_2$  is removed at the top and passed upward through another column. Drops of water fall through the supercritical CO<sub>2</sub> and dissolve the caffeine. The water solution of caffeine is removed and sold to make soft-drinks. The pure  $CO_2$ , is recirculated to be used again.

#### Questions

- **1.** Research advantages of using supercritical  $CO_2$  as a solvent.
- 2. Research and report on other uses of supercritical fluids.

# CHAPTER HIGHLIGHTS

#### **KEY TERMS**

surface tension evaporation boiling point condensation melting melting point freezing freezing point sublimation

intermolecular forces dipole-dipole forces hydrogen bond London dispersion force KEY IDEAS

#### SECTION ONE States and State Changes

- Solid particles vibrate in fixed positions. Thus, solids have a definite shape, volume, and density.
- Liquid particles can move past each other. Thus, liquids change shape and have a definite volume and density.
- Gas particles are far apart from each other. Thus, gases can change shape, volume, and density.
- Solids, liquids, and gases convert from one state to another through freezing, melting, evaporation, condensation, sublimation, and deposition.

#### SECTION TWO Intermolecular Forces

- The strongest force attracting particles together is the ionic force.
- All ions, atoms, and molecules are attracted by London dispersion forces.
- Polar molecules experience the dipole-dipole force. The dipole-dipole force is usually significant only when the molecules are quite polar.
- Hydrogen bonds are stronger dipole-dipole forces.
- Water's unique properties are due to the combination of the shape of a water molecule and the ability of water to form multiple hydrogen bonds.

#### SECTION THREE Energy of State Changes

- Energy is needed to change solid to liquid, solid to gas, and liquid to gas. Thus, melting, sublimation, and evaporation are endothermic processes.
- For a given substance, the endothermic state change with the greatest increase in energy is sublimation. Evaporation has a slightly smaller increase in energy, and melting has a much smaller increase in energy.
- The molar enthalpy of fusion of a substance is the energy required to melt 1 mol of the substance at the melting point. The molar enthalpy of vaporization of a substance is the energy required to vaporize 1 mol of the substance.

#### SECTION FOUR Phase Equilibrium

- A phase diagram shows all of the equilibria between the three states of a substance at various temperatures and pressures.
- On a phase diagram, the triple point is where three phases are in equilibrium. Above the critical point, a substance is a supercritical fluid.
- Water is unique in that increased pressure lowers the freezing point.

#### **KEY SKILLS**

phase equilibrium

vapor pressure

phase diagram

triple point

critical point

**Calculating Melting and Boiling Points** Sample Problem A p. 397 **How to Draw a Phase Diagram** Sample Problem B p. 404



#### **USING KEY TERMS**

- **1.** Most substances can be in three states. What are they?
- **2.** Explain how solid naphthalene in mothballs is distributed evenly through clothes in a drawer.
- **3.** What is the freezing point of a substance?
- **4.** Carbon tetrachloride, CCl<sub>4</sub>, is nonpolar. What forces hold the molecules together?
- **5.** Compare dipole-dipole forces and hydrogen bonds.
- **6.** What is the difference between the terms *state* and *phase*?
- **7.** Define *boiling point* in terms of vapor pressure.
- **8.** What is a triple point?

#### **UNDERSTANDING KEY IDEAS**

#### **States and State Changes**

- **9.** Compare the arrangement and movement of particles in the solid, liquid, and gas states of matter.
- **10.** What is surface tension?
- A small drop of water assumes an almost spherical form on a Teflon<sup>™</sup> surface. Explain why.
- **12.** What is happening when water is heated from 25°C to 155°C?
- **13.** Give an example of deposition.

#### **Intermolecular Forces**

- **14.** Contrast ionic and molecular substances in terms of the types of attractive forces that govern their behavior.
- **15.** Is the melting point of CaCl<sub>2</sub> higher than that of NaCl or lower? Explain your answer.
- **16.** A fellow student says, "All substances experience London dispersion forces of attraction between particles." Is this statement true? Explain your answer.
- **17.** Which has larger London dispersion forces between its molecules, CF<sub>4</sub> or CCl<sub>4</sub>?
- **18.** Of the three forces, ionic, dipole-dipole, and London dispersion forces, which is the strongest?
- **19.** Why does ice float in water even though most solids sink in the pure liquid?
- **20.** Why does  $CBr_4$  boil at a higher temperature than  $CCl_4$  does?

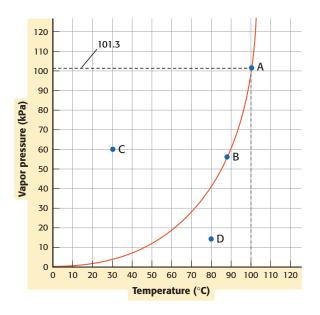
#### **Energy of State Changes**

- **21.** The molar enthalpy of fusion of water is 6.009 kJ/mol at 0°C. Explain what this statement means.
- **22.** Why is the molar enthalpy of vaporization of a substance much higher than the molar enthalpy of fusion?
- **23.** How do you calculate the entropy change during a change of state at equilibrium?
- **24.** Why is the entropy of a substance higher in the liquid state than in the solid state?
- **25.** At 100°C, the enthalpy change for condensation of water vapor to liquid is negative. Is the entropy change positive, or is it negative?

- **26.**  $\Delta H$  for a process is positive, and  $\Delta S$  is negative. What can you conclude about the process?
- **27.** Explain why liquid water at 273.0 K will not melt in terms of Gibbs energy.
- **28** What thermodynamic values do you need to know to calculate a substance's melting point?
- **29.** How does pressure affect the entropy of a gas?
- **30.** How does pressure affect changes between the liquid and vapor states?

#### **Phase Equilibrium**

- **31.** You have sweetened iced tea with sugar, and ice cubes are present. How many phases are present?
- **32.** The term *vapor pressure* almost always means the equilibrium vapor pressure. What physical arrangement is needed to measure vapor pressure?
- **33.** What is meant by the statement that a liquid and its vapor in a closed container are in a state of equilibrium?
- **34.** As the temperature of a liquid increases, what happens to the vapor pressure?



- **35.** Use the above graph of the vapor pressure of water versus temperature to answer the following questions.
  - **a.** At what point(s) does water boil at standard atmospheric pressure?
  - **b.** At what point(s) is water only in the liquid phase?
  - **c.** At what point(s) is water only in the vapor phase?
  - **d.** At what point(s) is liquid water in equilibrium with water vapor?
- **36.** What two fixed points are on all phase diagrams?

#### PRACTICE PROBLEMS



### **Sample Problem A** Calculating Melting and Boiling Points

Calculate the temperatures for the following phase changes. (Liquids are at the normal boiling point.)

- 37. The enthalpy of fusion of chlorine, Cl<sub>2</sub>, is 6.40 kJ/mol, and the entropy of fusion is 37.2 J/mol•K.
- 38. The enthalpy of fusion of sulfur trioxide is 8.60 kJ/mol, and the entropy of fusion is 29.7 J/mol•K.
- 39. The enthalpy of vaporization of butane, C<sub>4</sub>H<sub>10</sub>, is 22.44 kJ/mol, and the entropy of vaporization is 82.2 J/mol•K.
- **40.**  $\Delta H_{vap}$  for silicon tetrachloride is 28.7 kJ/mol, and  $\Delta S_{vap}$  is 86.7 J/mol•K.

### Sample Problem B How to Draw a Phase Diagram

41. The critical point for krypton is at -64°C and a pressure of 5.5 × 10<sup>3</sup> kPa. The triple point is at -157.4°C and a pressure of 73.2 kPa. At -172°C, the vapor pressure is 13 kPa. The normal boiling point is -152°C. Sketch the phase diagram.

**42.** The critical point for carbon tetrachloride is at  $283^{\circ}$ C and  $4.5 \times 10^{3}$  kPa. The triple point is at  $-87.0^{\circ}$ C and 28.9 kPa. The normal boiling point is  $76.7^{\circ}$ C. Sketch the phase diagram.

#### **MIXED REVIEW**

- **43.** Calculate the melting point of acetic acid at standard pressure. The enthalpy of fusion of acetic acid is 11.54 kJ/mol, and the entropy of fusion is 39.8 J/mol•K.
- **44.**  $\Delta H_{vap}$  for gold is 324 kJ/mol, and  $\Delta S_{vap}$  is 103.5 J/mol•K. Calculate the boiling point of gold.
- **45.** The critical point for HBr is at 90°C and  $8.56 \times 10^3$  kPa. The triple point is at -87.0°C and 29 kPa. The normal boiling point is -66.5°C. Sketch the phase diagram.

#### **CRITICAL THINKING**

- **46.** How can water be made to evaporate rapidly at room temperature?
- **47.** How does a pressure cooker work?
- **48.** Which would have the higher boiling point: chloroform, CHCl<sub>3</sub>, or bromoform, CHBr<sub>3</sub>?
- **49.** You know that the enthalpy change for vaporizing water is  $\Delta H_{vap} = H_{gas} H_{liq}$ . What is the Gibbs energy change for this process?
- **50.** Explain why steam produces much more severe burns than the same amount of boiling water does.
- **51.** Chloroethane  $(T_{bp} = -13^{\circ}\text{C})$  has been used as a local anesthetic. When the liquid is sprayed onto the skin, it cools the skin enough to freeze and numb the skin. Explain the cooling effect of this liquid.
- **52.** Is it possible to have *only* liquid water present in a container at 0.00°C? Explain.

- 53. Consider a system composed of water vapor and liquid at equilibrium at 100°C. Do the molecules of H<sub>2</sub>O in the vapor have more kinetic energy than molecules in the liquid do? Explain.
- **54.** Look at the phase diagram for carbon dioxide. How can CO<sub>2</sub> be made to boil?

#### ALTERNATIVE ASSESSMENT

- 55. Liquid crystals are substances that have properties of both liquids and crystals. Write a report on these substances and their various uses.
- **56.** Some liquids lose all viscosity when cooled to extremely low temperatures—a phenomenon called *superfluidity*. Find out more about the properties of superfluid substances.
- **57.** Many scientists think that more than 99% of the known matter in the universe is made of a fourth state of matter called plasma. Research plasmas, and report your findings to the class.
- **58.** Prepare a report about the adjustments that must be made when cooking and baking at high elevations. Collect instructions for high-elevation adjustments from packages of prepared food mixes. Explain why changes must be made in recipes that will be prepared at high elevations. Check your library for cookbooks that contain information about food preparation at high elevations.

#### **CONCEPT MAPPING**

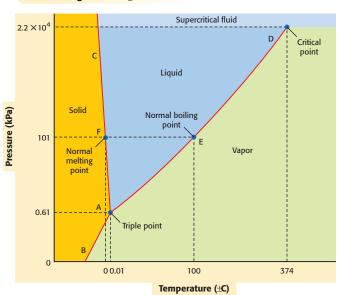


**59.** Use the following terms to create a concept map: *boiling point, liquids, vapor pressure, gases, melting point, states,* and *equilibrium.* 



Study the graph below, and answer the questions that follow. For help in interpreting graphs, see Appendix B, "Study Skills for Chemistry."

- **60.** What is the normal boiling point of water?
- **61.** Give the coordinates for a point at which only liquid water is present.
- **62.** Give the coordinates for a point at which liquid water is in equilibrium with vapor.
- **63.** Give the coordinates for a point at which only vapor is present.
- **64.** What is the vapor pressure of water at point E?
- **65.** What will happen if the vapor at point D is cooled at constant pressure?



#### Phase Diagram for H<sub>2</sub>O

## TECHNOLOGY AND LEARNING

#### **66. Graphing Calculator**

#### Calculating Vapor Pressure by Using a Table

The graphing calculator can run a program that calculates a table for the vapor pressure in atmospheres at different temperatures (K) given the number of moles of a gas and the volume of the gas (V). Given a 0.50 mol gas sample with a volume of 10 L, you can calculate the pressure at 290 K by using a table. Use this program to make the table. Next, use the table to perform the calculations.

**Go to Appendix C.** If you are using a TI-83 Plus, you can download the program VAPOR and data and run the application as directed. If you are using another calculator, your teacher will provide you with keystrokes and data sets to use. After you have run the program, answer the questions.

- **a.** What is the pressure for 1.3 mol of a gas with a volume of 8.0 L and a temperature of 320 K?
- **b.** What is the pressure for 1.5 mol of a gas with a volume of 10.0 L and a temperature of 340 K?
- **c.** Two gases are measured at 300 K. One has an amount of 1.3 mol and a volume of 7.5 L, and the other has an amount of 0.5 mol and a volume of 10.0 L. Which gas has the lesser pressure?

# **STANDARDIZED TEST PREP**



#### UNDERSTANDING CONCEPTS

Directions (1-3): For each question, write on a separate sheet of paper the letter of the correct answer.

1 Which of the following has the greatest force between particles?

Α.	$Cl_2$	С.	HOCl
В.	HCl	D.	NaCl

- Water boils at 100°C. Ethyl alcohol boils at 78.5°C. Which of these statements is **true**?
- **F.** Vapor pressure is not related to boiling point.
- **G.** Water has a higher vapor pressure at a temperature of 78.5°C.
- **H.** Ethyl alcohol has a higher vapor pressure at a temperature of 78.5°C.
- **I.** Water and ethyl alcohol have the same vapor pressure at a temperature of 78.5°C.

Which of the following forms the strongest hydrogen bonds?

<b>A</b> .	$CH_4$	С.	$H_2O$
В.	$C_2H_6$	D.	H <sub>2</sub> Se

#### Directions (4-6): For each question, write a short response.



4 As a covalent compound melts, heat energy is added and enthalpy increases, but the temperature does not change. What is the effect on the molecules of the added energy?



5 In what way can all forces between particles be considered polar in nature?

6 How does the process of sublimation demonstrate that solids as well as liquids have a vapor pressure?

#### **READING SKILLS**

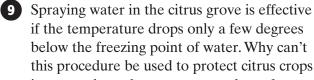
Directions (7–9): Read the passage below. Then answer the questions.

If the temperature in a citrus orchard drops below –2°C for several hours, the fruit will freeze and be destroyed. Citrus growers spray tiny droplets of heated water to protect the crop if a freeze is predicted. Part of the protection comes from the heat released as the heated water cools. However, much of the heat that protects trees from freezing is released as the water freezes. The phase change from liquid to solid releases 6.01 kilojoules of energy for each mole of water. Creating a layer of ice on the tree actually prevents it from freezing.

- 7 How is the enthalpy of fusion of water involved in protecing citrus crops from freezing?
  - **F.** Heat is released as water changes from gas to liquid.
  - **G.** Heat is released as water changes from liquid to gas.
  - **H.** Heat is released as water changes from liquid to solid.
  - I. Heat is released as water changes from solid to liquid.

8 How much heat energy is provided to a tree branch by the formation of 36 grams of ice?

Α.	−12.02 kJ	С.	6.01 kJ
B.	-6.01 kJ	D.	12.02 kJ



if the temperature drops only a few degrees below the freezing point of water. Why can't this procedure be used to protect citrus crops in areas where the temperature drops far below freezing?

#### **INTERPRETING GRAPHICS**

*Directions (10–14):* For *each* question below, record the correct answer on a separate sheet of paper.

10 A phase diagram for a substance one intersection of temperature and pressure known as a triple point. What condition only exists at the triple point?

The illustration below represents a closed system containing a substance in both liquid and gas states. Use the illustration below to answer questions 11 through 14.

#### Substance in a Closed System

**11** Which phrase below **best** describes the system shown above?

- **F.** a system that is not in equilibrium
- **G.** a system in which the rate of condensation is equal to the rate of evaporation
- **H.** a system in which the rate of condensation is greater than the rate of evaporation
- I. a system in which the concentration of the gas equals the concentration of the liquid

12 What would be the effect on this system if temperature were increased? **A.** more of the particles will be in the gas phase

**B.** more of the particles will be in the liquid phase

**C.** the ratio of particles in the gas and liquid phases does not change

**D.** depending on intermolecular forces, the ratio of particles in the two phases can increase or decrease

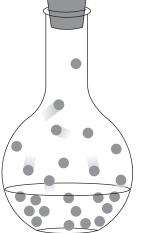


**13** In which phase is the entropy higher?

14 If the flask contains water at one atmosphere pressure, what is the maximum temperature in kelvins of the flask?



Pay close attention to words such as not, only, rather, and some that appear in questions.





### CHAPTER



he hot-air balloon pictured here is being filled with hot air. Hot air expands, so the air in the balloon will be less dense. The balloon will be lifted up by the cooler, denser air outside it. The hot-air balloon demonstrates some important facts about gases: gases expand when heated, they have weight, and they have mass.

# START-UPACTIVITY

# **Pressure Relief**

# **PROCEDURE**



**2.** Put the round part of the balloon inside a **PET bottle.** Roll the neck of the balloon over the mouth of the bottle, and secure the neck of the balloon with a **rubber band** so that it dangles into the bottle.

**SAFETY PRECAUTIONS** 

- 3. Try to blow up the balloon. Record the results.
- 4. Answer the first two analysis questions below.
- **5.** Design a modification to the balloon-in-a-bottle apparatus that will allow the balloon to inflate. Answer the third analysis question below.
- 6. If your teacher approves of your design, try it out.

# **ANALYSIS**

- **1.** What causes the balloon to expand?
- **2.** What happens to air that is trapped in the bottle when you blow into the balloon?
- **3.** Describe your design modification, and include a sketch, if applicable. Explain why your design works.

# **Pre-Reading Questions**

- 1) Among the states of matter, what is unique about gases?
- Do gases have mass and weight? How can you tell?
- **3** Gases are considered fluids. Why?



# SECTION 1 Characteristics of Gases

#### **SECTION 2**

The Gas Laws

# **SECTION 3**

Molecular Composition of Gases



# SECTION

# **Characteristics of Gases**

#### **Key Terms**

- pressure
- newton
- pascal
- standard temperature and pressure
- kinetic-molecular theory

#### **OBJECTIVES**

- **Describe** the general properties of gases.
  - **Define** pressure, give the SI unit for pressure, and convert between standard units of pressure.
  - **Relate** the kinetic-molecular theory to the properties of an ideal gas.

# **Properties of Gases**


Each state of matter has its own properties. Gases have unique properties because the distance between the particles of a gas is much greater than the distance between the particles of a liquid or a solid. Although liquids and solids seem very different from each other, both have small intermolecular distances. Gas particles, however, are much farther apart from each other than liquid and solid particles are. In some ways, gases behave like liquids; in other ways, they have unique properties.


# **Gases Are Fluids**

Gases are considered *fluids*. People often use the word *fluid* to mean "liquid." However, the word *fluid* actually means "any substance that can flow." Gases are fluids because they are able to flow. Gas particles can flow because they are relatively far apart and therefore are able to move past each other easily. In Figure 1, a strip of copper is reacting with nitric acid to form nitrogen dioxide, a brown gas. Like all gases, nitrogen dioxide is a fluid. The gas flows over the sides of the beaker.

#### Figure 1

The reaction in the beaker in this photo has formed  $NO_2$ , a brown gas, which flows out of the container.





#### **Gases Have Low Density**

Gases have much lower densities than liquids and solids do. Because of the relatively large distances between gas particles, most of the volume occupied by a gas is empty space. As shown in **Figure 2**, particles in solids and liquids are almost in contact with each other, but gas particles are much farther apart. This distance between particles shows why a substance in the liquid or solid state always has a much greater density than the same substance in the gaseous state does. The low density of gases also means that gas particles travel relatively long distances before colliding with each other.

#### **Gases Are Highly Compressible**

Suppose you completely fill a syringe with liquid and try to push the plunger in when the opening is plugged. You cannot make the space the liquid takes up become smaller. It takes very great pressure to reduce the volume of a liquid or solid. However, if only gas is in the syringe, with a little effort you can move the plunger down and compress the gas. As shown in **Figure 3**, gas particles can be pushed closer together. The space occupied by the gas particles themselves is very small compared with the total volume of the gas. Therefore, applying a small pressure will move the gas particles closer together and will decrease the volume.

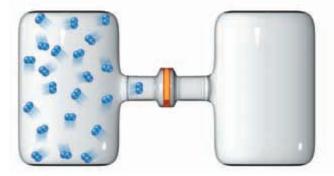
#### Figure 2

Particles of sodium in the solid, liquid, and gas phases are shown. The atoms of gaseous sodium are much farther apart, as in a sodium vapor street lamp.

#### Figure 3

The volume occupied by a gas can be reduced because gas molecules can move closer together.





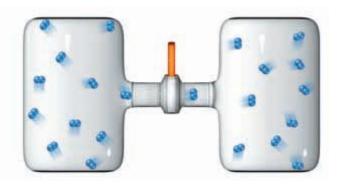
#### Figure 4

When the partition between the gas and the empty container (vacuum) is removed, the gas flows into the empty container and fills the entire volume of both containers.



#### Figure 5

Gas molecules in the atmosphere collide with Earth's surface, creating atmospheric pressure.

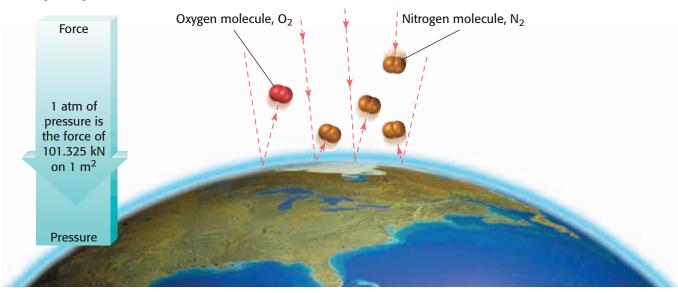


# **Gases Completely Fill a Container**

A solid has a certain shape and volume. A liquid has a certain volume but takes the shape of the lower part of its container. In contrast, a gas completely fills its container. This principle is shown in **Figure 4.** One of the containers contains a gas, and the other container is empty. When the barrier between the two containers is removed, the gas rushes into the empty container until it fills both containers equally. Gas particles are constantly moving at high speeds and are far apart enough that they do not attract each other as much as particles of solids and liquids do. Therefore, a gas expands to fill the entire volume available.

# **Gas Pressure**

Gases are all around you. Earth's atmosphere, commonly known as *air*, is a mixture of gases: mainly nitrogen and oxygen. Because you cannot always feel air, you may have thought of gases as being weightless, but all gases have mass; therefore, they have weight in a gravitational field. As gas molecules are pulled toward the surface of Earth, they collide with each other and with the surface of Earth more often, as shown in **Figure 5.** Collisions of gas molecules are what cause *air pressure*.



You may have noticed that your ears sometimes "pop" when you ascend to high altitudes or fly in an airplane. This popping happens because the density of the air changes when you change altitudes. The atmosphere is denser as you move closer to Earth's surface because the weight of atmospheric gases at any elevation compresses the gases below. Less-dense air exerts less pressure. Your ears pop when the air inside your ears changes to the same pressure as the outside air.

#### **Measuring Pressure**

The scientific definition of **pressure** is "force divided by area." To find pressure, you need to know the force and the area over which that force is exerted.

The unit of force in SI units is the **newton.** One newton is the force that gives an acceleration of  $1 \text{ m/s}^2$  to an object whose mass is 1 kg.

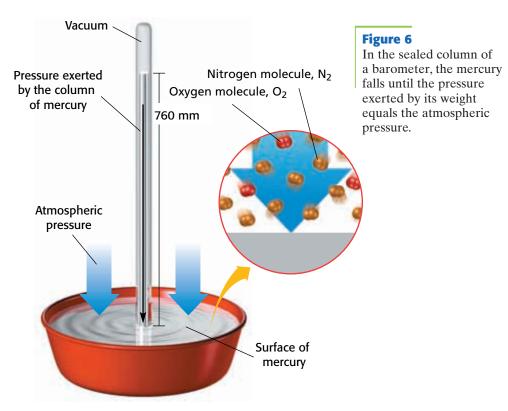
$$1 \text{ newton} = 1 \text{ kg} \times 1 \text{ m/s}^2 = 1 \text{ N}$$

The SI unit of pressure is the **pascal**, Pa, which is the force of one newton applied over an area of one square meter.

$$1 \text{ Pa} = 1 \text{ N}/1 \text{ m}^2$$

One pascal is a small unit of pressure. It is the pressure exerted by a layer of water that is 0.102 mm deep over an area of one square meter.

Atmospheric pressure can be measured by a barometer, as shown in **Figure 6.** The atmosphere exerts pressure on the surface of mercury in the dish. This pressure goes through the fluid and up the column of mercury. The mercury settles at a point where the pressure exerted downward by its weight equals the pressure exerted by the atmosphere.



#### pressure

the amount of force exerted per unit area of surface

#### newton

the SI unit for force; the force that will increase the speed of a 1 kg mass by 1 m/s each second that the force is applied (abbreviation, N)

#### pascal

the SI unit of pressure; equal to the force of 1 N exerted over an area of 1  $m^2$  (abbreviation, Pa)

Table 1         Pressure Units			
Unit	Abbreviation	Equivalent number of pascals	
Atmosphere	atm	1 atm = 101 325 Pa	
Bar	bar	1 bar = 100 025 Pa	
Millimeter of mercury	mm Hg	1 mm Hg = 133.322 Pa	
Pascal	Ра	1	
Pounds per square inch	psi	1 psi = $6.892 \ 86 \times 10^3 \ Pa$	
Torr	torr	1 torr = 133.322 Pa	

At sea level, the atmosphere keeps the mercury in a barometer at an average height of 760 mm, which is 1 atmosphere. One millimeter of mercury is also called a *torr*, after Evangelista Torricelli, the Italian physicist who invented the barometer. Other units of pressure are listed in **Table 1**.

# standard temperature and pressure

for a gas, the temperature of 0°C and the pressure 1.00 atmosphere

In studying the effects of changing temperature and pressure on a gas, one will find a standard for comparison useful. Scientists have specified a set of standard conditions called **standard temperature and pressure**, or STP, which is equal to 0°C and 1 atm.

# SAMPLE PROBLEM A

# **Converting Pressure Units**

Convert the pressure of 1.000 atm to millimeters of mercury.

# **1** Gather information.

From **Table 1**, 1 atmosphere = 101 325 Pa, 1 mm Hg = 133.322 Pa

# 2 Plan your work.

Both units of pressure can be converted to pascals, so use pascals to convert atmospheres to millimeters of mercury.

The conversion factors are  $\frac{101\ 325\ \text{Pa}}{1\ \text{atm}}$  and  $\frac{1\ \text{mm}\ \text{Hg}}{133.322\ \text{Pa}}$ .

# **3** Calculate.

$$1.000 \text{ atm} \times \frac{101\ 325\ \text{Pa}}{1\ \text{atm}} \times \frac{1\ \text{mm}\ \text{Hg}}{133.322\ \text{Pa}} = 760.0\ \text{mm}\ \text{Hg}$$

# **4** Verify your results.

By looking at **Table 1**, you can see that about 100 000 pascals equal one atmosphere, and the number of pascals that equal 1 mm Hg is just over 100. Therefore, the number of millimeters of mercury equivalent to 1 atm is just below 1000 (100 000 divided by 100). The answer is therefore reasonable.

# **PRACTICE HINT**

Remember that millimeters of mercury is actually a unit of pressure, so it cannot be canceled by a length measurement.

# PRACTICE

- **1** The critical pressure of carbon dioxide is 72.7 atm. What is this value in units of pascals?
- 2) The vapor pressure of water at 50.0°C is 12.33 kPa. What is this value in millimeters of mercury?
- **3** In thermodynamics, the standard pressure is 100.0 kPa. What is this value in units of atmospheres?
- 4 A tire is inflated to a gauge pressure of 30.0 psi (Which must be added to the atmospheric pressure of 14.7 psi to find the total pressure in the tire). Calculate the total pressure in the tire in pascals.

# **The Kinetic-Molecular Theory**

The properties of gases stated earlier are explained on the molecular level in terms of the **kinetic-molecular theory.** The kinetic-molecular theory is a model that is used to predict gas behavior.

The kinetic-molecular theory states that gas particles are in constant rapid, random motion. The theory also states that the particles of a gas are very far apart relative to their size. This idea explains the fluidity and compressibility of gases. Gas particles can easily move past one another or move closer together because they are farther apart than liquid or solid particles.

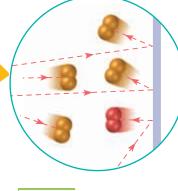
Gas particles in constant motion collide with each other and with the walls of their container. The kinetic-molecular theory states that the pressure exerted by a gas is a result of collisions of the molecules against the walls of the container, as shown in Figure 7. The kinetic-molecular theory considers collisions of gas particles to be perfectly elastic; that is, energy is completely transferred during collisions. The total energy of the system, however, remains constant.

#### kinetic-molecular theory

a theory that explains that the behavior of physical systems depends on the combined actions of the molecules constituting the system







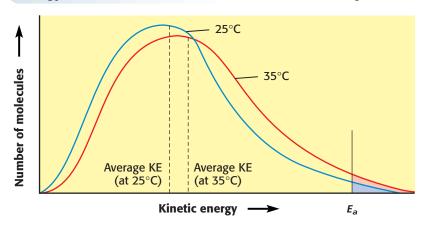
**Figure 7** Gas molecules travel far, relative to their size, in straight lines until they collide with other molecules or the walls of the container.



#### Figure 8

Increasing the temperature of a gas shifts the energy distribution in the direction of greater average kinetic energy.

**Energy Distribution of Gas Molecules at Different Temperatures** 



# Gas Temperature Is Proportional to Average Kinetic Energy

Molecules are always in random motion. The average kinetic energy of random motion is proportional to the absolute temperature, or temperature in kelvins. Heat increases the energy of random motion of a gas.

But not all molecules are traveling at the same speed. As a result of multiple collisions, the molecules have a range of speeds. **Figure 8** shows the numbers of molecules at various energies. For a 10°C rise in temperature from STP, the average energy increases about 3%, while the number of very high-energy molecules approximately doubles or triples.

# O Section Review

#### **UNDERSTANDING KEY IDEAS**

- **1.** What characteristic of gases makes them different from liquids or solids?
- **2.** Why are gases considered fluids?
- **3.** What happens to gas particles when a gas is compressed?
- **4.** What is the difference between force and pressure?
- **5.** What is the SI unit of pressure, and how is it defined?
- **6.** How does the kinetic-molecular theory explain the pressure exerted by gases?
- **7.** How is a gas's ability to fill a container different from that of a liquid or a solid?

# **PRACTICE PROBLEMS**

- **8.** The atmospheric pressure on top of Mount Everest is 58 kPa. What is this pressure in atmospheres?
- **9.** The vapor pressure of water at 0°C is 4.579 mm Hg. What is this pressure in pascals?
- **10.** A laboratory high-vacuum system may operate at  $1.0 \times 10^{-5}$  mm Hg. What is this pressure in pascals?

# **CRITICAL THINKING**

- **11.** How does the kinetic-molecular theory explain why atmospheric pressure is greater at lower altitudes than at higher altitudes?
- **12.** Molecules of hydrogen escape from Earth, but molecules of oxygen and nitrogen are held to the surface. Why?

# S E C T I O N



# The Gas Laws

#### **Key Terms**

- Boyle's law
- Charles's law
- Gay-Lussac's law
- Avogadro's law

#### **O**BJECTIVES

- **State** Boyle's law, and use it to solve problems involving pressure and volume.
- **State** Charles's law, and use it to solve problems involving volume and temperature.
- **State** Gay-Lussac's law, and use it to solve problems involving pressure and temperature.
- **State** Avogadro's law, and explain its importance in determining the formulas of chemical compounds.

# **Measurable Properties of Gases**

In this section, you will study the relationships between the measurable properties of a gas, represented by the variables shown below.

- P = pressure exerted by the gas
- T = temperature in kelvins of the gas
- V = total volume occupied by the gas n = number of moles of the gas

# **Pressure-Volume Relationships**

---

As you read in the last section, gases have pressure, and the space that they take up can be made smaller. In 1662, the English scientist Robert Boyle studied the relationship between the volume and the pressure of a gas. He found that as pressure on a gas increases in a closed container, the volume of the gas decreases. In fact, the product of the pressure and volume, *PV*, remains almost constant if the temperature remains the same. **Table 2** shows data for experiments similar to Boyle's.



Table 2         Pressure-Volume Data for a Sample of Gas at Constant Temperature		
Pressure (kPa)	Volume (L)	<i>PV</i> (kPa × L)
150	0.334	50.1
200	0.250	50.0
250	0.200	50.0
300	0.167	50.1

#### Figure 9



**a** Gas molecules in a car-engine cylinder spread apart to fill the cylinder.



**b** As the cylinder's volume decreases, there are more molecular collisions, and the pressure of the gas increases.

#### **Boyle's Law**

Figure 9 shows what happens to the gas molecules in a car cylinder as it compresses. As the volume decreases, the concentration, and therefore pressure, increases. This concept is shown in graphical form in Figure 10. The inverse relationship between pressure and volume is known as **Boyle's law.** The third column of **Table 2** shows that at constant temperature, the product of the pressure and volume of a gas is constant.

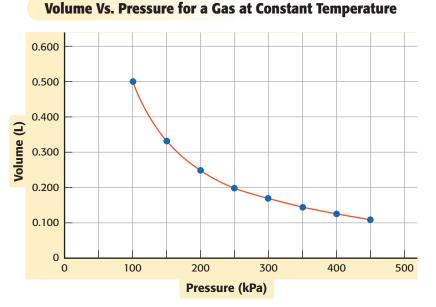
#### PV = k

If the temperature and number of particles are not changed, the PV product remains the same, as shown in the equation below.

$$P_1V_1 = P_2V_2$$

#### Figure 10

This pressure-volume graph shows an inverse relationship: as pressure increases, volume decreases.



# Boyle's law

the law that states that for a fixed amount of gas at a constant temperature, the volume of the gas increases as the pressure of the gas decreases and the volume of the gas decreases as the pressure of the gas increases

# SAMPLE PROBLEM B

# **Solving Pressure-Volume Problems**

A given sample of gas occupies 523 mL at 1.00 atm. The pressure is increased to 1.97 atm, while the temperature remains the same. What is the new volume of the gas?

#### **1** Gather information.

The initial volume and pressure and the final pressure are given. Determine the final volume.

$P_1 = 1.00 \text{ atm}$	$V_1 = 523 \text{ mL}$
$P_2 = 1.97$ atm	$V_2 = ?$

#### **2** Plan your work.

Place the known quantities into the correct places in the equation relating pressure and volume.

$$P_1V_1 = P_2V_2$$
  
(1.00 atm)(523 mL) = (1.97 atm) $V_2$ 

**3** Calculate.

$$V_2 = \frac{(1.00 \text{ atm})(523 \text{ mL})}{1.97 \text{ atm}} = 265 \text{ mL}$$

#### **4** Verify your results.

The pressure was almost doubled, so the new volume should be about one-half the initial volume. The answer is therefore reasonable.

# PRACTICE

- A sample of oxygen gas has a volume of 150.0 mL at a pressure of 0.947 atm. What will the volume of the gas be at a pressure of 1.000 atm if the temperature remains constant?
- 2 A sample of gas in a syringe has a volume of 9.66 mL at a pressure of 64.4 kPa. The plunger is depressed until the pressure is 94.6 kPa. What is the new volume, assuming constant temperature?
- 3 An air mass of volume  $6.5 \times 10^5$  L starts at sea level, where the pressure is 775 mm Hg. It rises up a mountain where the pressure is 622 mm Hg. Assuming no change in temperature, what is the volume of the air mass?
- A balloon has a volume of 456 mL at a pressure of 1.0 atm. It is taken under water in a submarine to a depth where the air pressure in the submarine is 3.3 atm. What is the volume of the balloon? Assume constant temperature.

#### PRACTICE HINT

It does not matter what units you use for pressure and volume when using Boyle's law as long as they are the same on both sides of the equation.



#### **Temperature-Volume Relationships**

Heating a gas makes it expand. Cooling a gas makes it contract. This principle is shown in **Figure 11.** As balloons are dipped into liquid nitrogen, the great decrease in temperature makes them shrink. When they are removed from the liquid nitrogen, the gas inside the balloons warms up, and the balloons expand to their original volume.

In 1787, the French physicist Jacques Charles discovered that a gas's volume is directly proportional to the temperature on the Kelvin scale if the pressure remains the same.

#### **Charles's Law**

The direct relationship between temperature and volume is known as **Charles's law.** The kinetic-molecular theory states that gas particles move faster on average at higher temperatures, causing them to hit the walls of their container with more force. Repeated strong collisions cause the volume of a flexible container, such as a balloon, to increase. Likewise, gas volume decreases when the gas is cooled, because of the lower average kinetic energy of the gas particles at the lower temperature. If the absolute temperature is reduced by half, then the average kinetic energy is reduced by half, and the particles will strike the walls with half of the energy they had at the higher temperature. In that case, the volume of the gas will be reduced to half of the original volume if the pressure remains the same.

The direct relationship between volume and temperature is shown in **Figure 12**, in which volume-temperature data are graphed using the Kelvin scale. If you read the line in **Figure 12** all the way down to 0 K, it looks as though the gas's volume becomes zero. Does a gas volume really become zero at absolute zero? No. Before this temperature is reached, the gas becomes a liquid and then freezes to a solid, each of which has a certain volume.

#### Figure 11



**a** Air-filled balloons are dipped into liquid nitrogen.

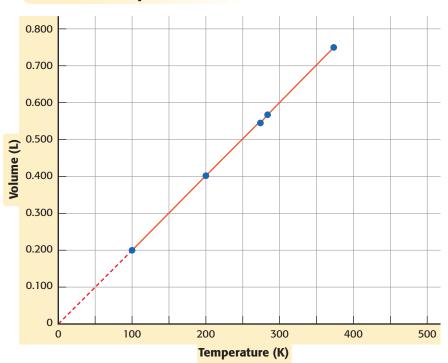


**b** The extremely low temperature of the nitrogen causes them to shrink in volume.



**c** When the balloons are removed from the liquid nitrogen, the air inside them quickly warms, and the balloons expand to their original volume.

the law that states that for a fixed amount of gas at a constant pressure, the volume of the gas increases as the temperature of the gas increases and the volume of the gas decreases as the temperature of the gas decreases



#### Volume Vs. Temperature for a Gas at Constant Pressure

Figure 12 When the temperature scale is in kelvins, the graph shows a direct proportion between volume of a sample of gas and the temperature.

Data for an experiment of the type carried out by Charles are given in Table 3. At constant pressure, the volume of a sample of gas divided by its absolute temperature is a constant, k. Charles's law can be stated as the following equation.

$$\frac{V}{T} = k$$

If all other conditions are kept constant, V/T will remain the same. Therefore, Charles's law can also be expressed as follows.

$$\frac{V_1}{T_1} = \frac{V_2}{T_2}$$

Table 3Volume-Temperature Data for a Sample of Gas at a Constant Pressure			
Volume (mL)	Temperature (K)	<i>V/T</i> (mL/K)	
748	373	2.01	
567	283	2.00	
545	274	1.99	
545	273	2.00	
546	272	2.01	
402	200	2.01	
199	100	1.99	

# SAMPLE PROBLEM C

# **Solving Volume-Temperature Problems**

A balloon is inflated to 665 mL volume at  $27^{\circ}$ C. It is immersed in a dry-ice bath at  $-78.5^{\circ}$ C. What is its volume, assuming the pressure remains constant?

#### 1 Gather information.

The initial volume and temperature and the final temperature are given. Determine the final volume.

$V_1 = 665 \text{ mL}$	$T_1 = 27^{\circ}\mathrm{C}$
$V_2 = ?$	$T_2 = -78.5^{\circ}\text{C}$

#### 2 Plan your work.

Convert the temperatures from degrees Celsius to kelvins:

$$T_1 = 27^{\circ}\text{C} + 273 = 300 \text{ K}$$
  $T_2 = -78.5^{\circ}\text{C} + 273 = 194.5 \text{ K}$ 

Place the known quantities into the correct places in the equation relating volume and temperature.

$$\frac{V_1}{T_1} = \frac{V_2}{T_2}$$

$$\frac{665 \text{ mL}}{300 \text{ K}} = \frac{V_2}{194.5 \text{ K}}$$

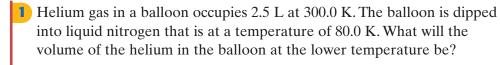
3 Calculate.

$$V_2 = \frac{(665 \text{ mL})(194.5 \text{ K})}{300 \text{ K}} = 431 \text{ mL}$$

#### **4** Verify your results.

Charles's law tells you that volume decreases as temperature decreases. The temperature decreased by about one-third, and according to the calculation, so did the volume. The answer is therefore reasonable.

# PRACTICE



- 2 A sample of neon gas has a volume of 752 mL at 25.0°C. What will the volume at 50.0°C be if pressure is constant?
- A helium-filled balloon has a volume of 2.75 L at 20.0°C. The volume of the balloon changes to 2.46 L when placed outside on a cold day. What is the temperature outside in degrees Celsius?
- When 1.50 × 10<sup>3</sup> L of air at 5.00°C is injected into a household furnace, it comes out at 30.0°C. Assuming the pressure is constant, what is the volume of the heated air?

#### PRACTICE HINT

In gas law problems, always convert temperatures to kelvins. The gas law equations do not work for temperatures expressed in the Celsius or Fahrenheit scales.



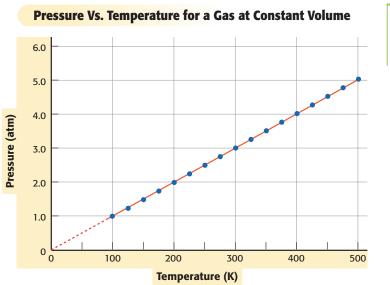


#### Figure 13

As the temperature of a gas increases, the average kinetic energy of the molecules increases. This means that at constant volume, pressure increases with temperature.

#### **Temperature-Pressure Relationships**

As you have learned, pressure is the result of collisions of particles with the walls of the container. You also know that the average kinetic energy of particles is proportional to the sample's average absolute temperature. Therefore, if the absolute temperature of the gas particles is doubled, their average kinetic energy is doubled. If there is a fixed amount of gas in a container of fixed volume, the collisions will have twice the energy, so the pressure will double, as shown in **Figure 13**. The French scientist Joseph Gay-Lussac is given credit for discovering this relationship in 1802. **Figure 14** shows a graph of data for the change of pressure with temperature in a gas of constant volume. The graph is a straight line with a positive slope, which indicates that temperature and pressure have a directly proportional relationship.



#### Figure 14

This graph shows that gas pressure is directly proportional to Kelvin temperature, at constant volume.

#### **Gay-Lussac's Law**

Gay-Lussac's law

the law that states that the pressure of a gas at a constant volume is directly proportional to the absolute temperature The direct relationship between temperature and pressure is known as **Gay-Lussac's law.** Because the pressure of a gas is proportional to its absolute temperature, the following equation is true for a sample of constant volume.

P = kT

This equation can be rearranged to the following form.

$$\frac{P}{T} = k$$

At constant volume, the following equation applies.

$$\frac{P_1}{T_1} = \frac{P_2}{T_2}$$

If any three of the variables in the above equation are known, then the unknown fourth variable can be calculated.

# SAMPLE PROBLEM D

# **Solving Pressure-Temperature Problems**

An aerosol can containing gas at 101 kPa and 22°C is heated to 55°C. Calculate the pressure in the heated can.

#### 1 Gather information.

The initial pressure and temperature and the final temperature are given. Determine the final pressure.

$$P_1 = 101 \text{ kPa}$$
 $T_1 = 22^{\circ}\text{C}$ 
 $P_2 = ?$ 
 $T_2 = 55^{\circ}\text{C}$ 

#### 2 Plan your work.

Convert the temperatures from degrees Celsius to kelvins:

$$T_1 = 22^{\circ}\text{C} + 273 = 295 \text{ K}$$
  $T_2 = 55^{\circ}\text{C} + 273 = 328 \text{ K}$ 

Use the equation relating temperature and pressure.

$$\frac{P_1}{T_1} = \frac{P_2}{T_2}$$
$$\frac{101 \text{ kPa}}{295 \text{ K}} = \frac{P_2}{328 \text{ K}}$$

**3** Calculate.

$$P_2 = \frac{(101 \text{ kPa})(328 \text{ K})}{295 \text{ K}} = 113 \text{ kPa}$$

#### **4** Verify your results.

The temperature of the gas increases by about 10%, so the pressure should increase by the same proportion.

#### **PRACTICE HINT**

When solving gas problems, be sure to identify which variables (P, V, n, T) remain constant and which change. That way you can pick the right equation to use.

# At 122°C the pressure of a sample of nitrogen is 1.07 atm. What will the pressure be at 205°C, assuming constant volume?

- 2 The same sample of nitrogen as in item 1 starts at 122°C and 1.07 atm. After cooling, the pressure is measured to be 0.880 atm. What is the new temperature?
- 3 A sample of helium gas is at 122 kPa and 22°C. Assuming constant volume, what will the temperature be when the pressure is 203 kPa?
- The air in a steel-belted tire is at a gauge pressure of 29.8 psi at a temperature of 20°C. After the tire is driven fast on a hot road, the temperature in the tire is 48°C. What is the tire's new gauge pressure?

# **Volume-Molar Relationships**

Hydrogen molecule, H<sub>2</sub>

In 1811, the Italian scientist Amadeo Avogadro proposed the idea that equal volumes of all gases, under the same conditions, have the same number of particles. This idea is shown in **Figure 15**, which shows equal numbers of molecules of the gases  $H_2$ ,  $O_2$ , and  $CO_2$ , each having the same volume. A result of this relationship is that molecular masses can be easily determined. Unfortunately, Avogadro's insight was not recognized right away, mainly because scientists at the time did not know the difference between atoms and molecules. Later, the Italian chemist Stanislao Cannizzaro used Avogadro's principle to determine the true formulas of several gaseous compounds.

Oxygen molecule,  $O_2$ 

#### Figure 15

Carbon dioxide molecule, CO<sub>2</sub>

At the same temperature and pressure, balloons of equal volume contain equal numbers of molecules, regardless of which gas they contain.



PRACTICE

#### Avogadro's law

the law that states that equal volumes of gases at the same temperature and pressure contain equal numbers of molecules

internet connect

www.scilinks.org

hed by the

SciLinks code: HW4137

INKS National Sc.

#### **Avogadro's Law**

Avogadro's idea turned out to be correct and is now known as **Avogadro's law.** With this knowledge, chemists gained insight into the formulas of chemical compounds for the first time. In 1858, Cannizzaro used Avogadro's law to deduce that the correct formula for water is  $H_2O$ . This important discovery will be discussed in more detail in the next section.

Avogadro's law also means that gas volume is directly proportional to the number of moles of gas at the same temperature and pressure. This relationship is expressed by the equation below, in which k is a proportionality constant.

V = kn

But volumes of gases change with changes in temperature and pressure. A set of conditions has been defined for measuring volumes of gases. For example, we know that argon exists as single atoms, and that its atomic mass is 39.95 g/mol. It has been determined that 22.41 L of argon at 0°C and 1 atm have a mass of 39.95 g. *Therefore, 22.41 L is the volume of 1 mol of any gas at STP*. The mass of 22.41 L of a gas at 0°C and a pressure of 1 atm will be equal to the gas's molecular mass.



# **UNDERSTANDING KEY IDEAS**

- **1.** What is the name of the gas law relating pressure and volume, and what does it state?
- **2.** What is the name of the gas law relating volume and absolute temperature, and what does it state?
- **3.** What is the name of the gas law relating pressure and absolute temperature, and what does it state?
- **4.** What relationship does Avogadro's law express?

# **PRACTICE PROBLEMS**

- **5.** A sample of gas occupies 1.55 L at 27.0°C and 1.00 atm pressure. What will the volume be if the pressure is increased to 50.0 atm, but the temperature is kept constant?
- **6.** A sample of nitrogen gas occupies 1.55 L at 27°C and 1.00 atm pressure. What will the volume be at -100°C and the same pressure?

- **7.** A 1.0 L volume of gas at 27.0°C exerts a pressure of 85.5 kPa. What will the pressure be at 127°C? Assume constant volume.
- **8.** A sample of nitrogen has a volume of 275 mL at 273 K. The sample is heated and the volume becomes 325 mL. What is the new temperature in kelvins?
- **9.** A small cylinder of oxygen contains 300.0 mL of gas at 15 atm. What will the volume of this gas be when released into the atmosphere at 0.900 atm?

# **CRITICAL THINKING**

- **10.** A student has the following data:  $V_1 = 822 \text{ mL}$ ,  $T_1 = 75^{\circ}\text{C}$ ,  $T_2 = -25^{\circ}\text{C}$ . He calculates  $V_2$  and gets -274 mL. Is this correct? Explain why or why not.
- **11.** Aerosol cans have a warning not to dispose of them in fires. Why?
- **12.** What volume of carbon dioxide contains the same number of molecules as 20.0 mL of oxygen at the same conditions?

# S E C T I O N



# **Molecular Composition of Gases**

#### **Key Terms**

- ideal gas
- ideal gas law
- diffusion
- effusion
- Graham's law of diffusion
- Gay-Lussac's law of combining volumes
- partial pressure
- Dalton's law of partial pressure

#### **O**BJECTIVES

- Solve problems using the ideal gas law.
- **Describe** the relationships between gas behavior and chemical formulas, such as those expressed by Graham's law of diffusion, Gay-Lussac's law of combining volumes, and Dalton's law of partial pressures.
- **Apply** your knowledge of reaction stoichiometry to solve gas stoichiometry problems.

# The Ideal Gas Law

You have studied four different gas laws, which are summarized in **Table 4.** Boyle's law states the relationship between the pressure and the volume of a sample of gas. Charles's law states the relationship between the volume and the absolute temperature of a gas. Gay-Lussac's law states the relationship between the pressure and the temperature of a gas. Avogadro's law relates volume to the number of moles of gas.

3

No gas perfectly obeys all four of these laws under all conditions. Nevertheless, these assumptions work well for most gases and most conditions. As a result, one way to model a gas's behavior is to assume that the gas is an **ideal gas** that perfectly follows these laws. An ideal gas, unlike a real gas, does not condense to a liquid at low temperatures, does not have forces of attraction or repulsion between the particles, and is composed of particles that have no volume.

Table 4         Summary of the Basic Gas Laws		
Boyle's law	$P_1V_1 = P_2V_2$	
Charles's law	$\frac{V_1}{T_1} = \frac{V_2}{T_2}$	
Gay-Lussac's law	$\frac{P_1}{T_1} = \frac{P_2}{T_2}$	
Avogadro's law	V = kn	

#### ideal gas

an imaginary gas whose particles are infinitely small and do not interact with each other



# ORGANIZING THE GAS LAWS

You can use **Table 4** as a reference to help you learn and understand the gas laws.

 You may want to make a more elaborate table in which you write down each law's name, a brief explanation of its meaning, its mathematical representation, and the variable that is kept constant.

#### The Ideal Gas Law Relates All Four Gas Variables

In using the basic gas laws, we have made use of four variables: pressure, P, volume, V, absolute temperature, T, and number of moles, n. Boyle's law, Charles's law, Gay-Lussac's law, and Avogadro's law can be combined into one equation that gives the relationship between all four variables, P, V, T, and n, for any sample of gas. This relationship is called the **ideal gas law**. When any three variables are given, the fourth can be calculated. The ideal gas law is represented mathematically below.

PV = nRT

R is a proportionality constant. The value for R used in any calculation depends on the units used for pressure and volume. In this text, we will normally use units of kilopascals and liters when using the ideal gas law, so the value you will use for R is as follows.

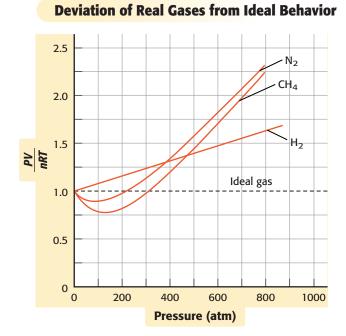
$$R = \frac{8.314 \text{ L} \cdot \text{kPa}}{\text{mol} \cdot \text{K}}$$

If the pressure is expressed in atmospheres, then the value of *R* is 0.0821  $(L \cdot atm)/(mol \cdot K)$ .

The ideal gas law describes the behavior of real gases quite well at room temperature and atmospheric pressure. Under those conditions, the volume of the particles themselves and the forces of attraction between them can be ignored. The particles behave in ways that are similar enough to an ideal gas that the ideal gas law gives useful results. However, as the volume of a real gas decreases, the particles attract one another more strongly, and the volume is less than the ideal gas law would predict. At extremely high pressures, the volume of the particles themselves is close to the total volume, so the actual volume will be higher than calculated. This relationship is shown in **Figure 16**.

#### Figure 16

For an ideal gas, the ratio of PV/nRT is 1, which is represented by the dashed line. Real gases deviate somewhat from the ideal gas law and more at very high pressures.



#### ideal gas law

the law that states the mathematical relationship of pressure (*P*), volume (*V*), temperature (*T*), the gas constant (*R*), and the number of moles of a gas (*n*); PV = nRT

# SAMPLE PROBLEM E

# **Using the Ideal Gas Law**

How many moles of gas are contained in 22.41 liters at 101.325 kPa and  $0^{\circ}$ C?

#### **1** Gather information.

Three variables for a gas are given, so you can use the ideal gas law to compute the value of the fourth.

<i>V</i> = 22.41 L	$T = 0^{\circ} C$
P = 101.325 kPa	n = ?

#### **2** Plan your work.

Convert the temperature to kelvins.

$$0^{\circ}C + 273 = 273 K$$

Place the known quantities into the correct places in the equation relating the four gas variables, PV = nRT.

$$(101.325 \text{ kPa})(22.41 \text{ L}) = n \left(\frac{8.314 \text{ L} \cdot \text{kPa}}{\text{mol} \cdot \text{K}}\right)(273 \text{ K})$$

#### **3** Calculate.

Solve for the unknown, *n*.

$$n = \frac{(101.325 \text{ kPa})(22.41 \text{ L})}{\left(\frac{8.314 \text{ L} \cdot \text{kPa}}{\text{mol} \cdot \text{K}}\right)(273 \text{ K})} = 1.00 \text{ mol}$$

#### **4** Verify your results.

The product of pressure and volume is a little over 2000, and the product of R and the temperature is a little over 2000, so one divided by the other should be about 1. Also, recall that at STP the volume of 1 mol of gas is 22.41 L. The calculated result agrees with this value.

# PRACTICE

- How many moles of air molecules are contained in a 2.00 L flask at 98.8 kPa and 25.0°C?
- 2 How many moles of gases are contained in a can with a volume of 555 mL and a pressure of 600.0 kPa at 20°C?
- 3 Calculate the pressure exerted by 43 mol of nitrogen in a 65 L cylinder at 5°C.
- What will be the volume of 111 mol of nitrogen in the stratosphere, where the temperature is -57°C and the pressure is 7.30 kPa?

#### PRACTICE HINT

When using the ideal gas law, be sure that the units of P and V match the units of the value of R that is used.



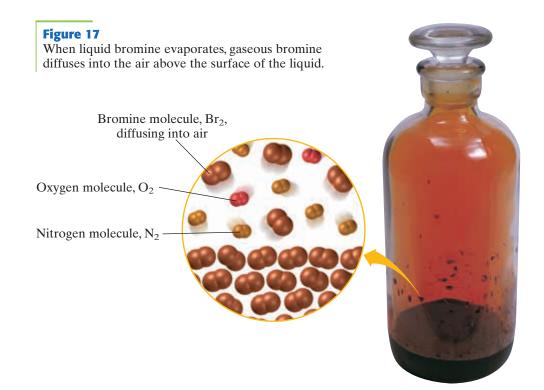
# **Gas Behavior and Chemical Formulas**

So far we have dealt only with the general behavior of gases. No calculation has depended on knowing which gas was involved. For example, in **Sample Problem E**, we determined the number of moles of a gas. The calculation would have been the same no matter which gas or mixture of gases was involved. Now we will consider situations in which it is necessary to know more about a gas, such as its molar mass.

# Diffusion


Household ammonia is a solution of ammonia gas, NH<sub>3</sub>, in water. When you open a bottle of household ammonia, the odor of ammonia gas doesn't take long to fill the room. Gaseous molecules, including molecules of the compounds responsible for the smell, travel at high speeds in all directions and mix quickly with molecules of gases in the air in a process called **diffusion**. Gases diffuse through each other at a very rapid rate. Even if the air in the room was very still, it would only be a matter of minutes before ammonia molecules were evenly distributed throughout the room. During diffusion, a substance moves from a region of high concentration to a region of lower concentration. Eventually, the mixture becomes homogeneous, as seen in the closed bottle of bromine gas in **Figure 17.** Particles of low mass diffuse faster than particles of higher mass.

The process of diffusion involves an increase in entropy. Entropy can be thought of as a measure of randomness. One way of thinking of randomness is to consider the probability of finding a particular particle at a particular location. This probability is much lower in a mixture of gases than in a pure gas. Diffusion of gases is a way in which entropy is increased.



#### diffusion

the movement of particles from regions of higher density to regions of lower density



#### Effusion

The passage of gas particles through a small opening is called **effusion**. An example of effusion is shown in **Figure 18**. In a tire with a very small leak, the air in the tire effuses through the hole. The Scottish scientist Thomas Graham studied effusion in detail. He found that at constant temperature and pressure, the rate of effusion of a gas is inversely proportional to the square root of the gas's molar mass, *M*. This law also holds when one compares rates of diffusion, and molecular speeds in general. The molecular speeds,  $v_A$  and  $v_B$ , of gases A and B can be compared according to **Graham's law of diffusion**, shown below.

$$\frac{v_A}{v_B} = \sqrt{\frac{M_B}{M_A}}$$

For example, compare the speed of effusion of  $H_2$  with that of  $O_2$ .

$$\frac{v_{\rm H_2}}{v_{\rm O_2}} = \sqrt{\frac{M_{\rm O_2}}{M_{\rm H_2}}} = \sqrt{\frac{32 \text{ g/mol}}{2 \text{ g/mol}}} = \sqrt{16} = 4$$

Hydrogen gas effuses four times as fast as oxygen. Particles of low molar mass travel faster than heavier particles.

According to the kinetic-molecular theory, gas particles that are at the same temperature have the same average kinetic energy. Therefore, the kinetic energy of two gases that are at the same temperature is

$$\frac{1}{2}M_A v_A{}^2 = \frac{1}{2}M_B v_B{}^2$$

Solving this equation for the ratio of speeds between  $v_A$  and  $v_B$  gives Graham's law of diffusion.

#### effusion

the passage of a gas under pressure through a tiny opening

#### Graham's law of diffusion

the law that states that the rate of diffusion of a gas is inversely proportional to the square root of the gas's density



# SAMPLE PROBLEM F

# **Comparing Molecular Speeds**

Oxygen molecules have an average speed of about 480 m/s at room temperature. At the same temperature, what is the average speed of molecules of sulfur hexafluoride,  $SF_6$ ?

#### 1 Gather information.

 $v_{O_2} = 480 \text{ m/s}$ 

$$v_{SF_6} = ? m/s$$

#### Plan your work.

This problem can be solved using Graham's law of diffusion, which compares molecular speeds.

$$\frac{v_{\rm SF_6}}{v_{\rm O_2}} = \sqrt{\frac{M_{\rm O_2}}{M_{\rm SF_6}}}$$

You need molar masses of  $O_2$  and  $SF_6$ . Molar mass of  $O_2 = 2(16.00 \text{ g/mol}) = 32.00 \text{ g/mol}$ Molar mass of  $SF_6 = 32.07 \text{ g/mol} + 6(19.00 \text{ g/mol}) = 146 \text{ g/mol}$ 

#### **3** Calculate.

Place the known quantities into the correct places in Graham's law of diffusion.

$$\frac{v_{\rm SF_6}}{480 \text{ m/s}} = \sqrt{\frac{32 \text{ g/mol}}{146 \text{ g/mol}}}$$

Solve for the unknown,  $v_{SF_6}$ .

$$v_{\rm SF_6} = (480 \text{ m/s}) \sqrt{\frac{32 \text{ g/mol}}{146 \text{ g/mol}}} = 480 \text{ m/s} \times 0.47 = 220 \text{ m/s}$$

# **4** Verify your results.

SF<sub>6</sub> has a mass about 4 times that of O<sub>2</sub>. The square root of 4 is 2, and the inverse of 2 is  $\frac{1}{2}$ . SF<sub>6</sub> should travel about half as fast as O<sub>2</sub>. The answer is therefore reasonable.


# PRACTICE



- 1 At the same temperature, which molecule travels faster, O<sub>2</sub> or N<sub>2</sub>? How much faster?
- 2 At room temperature, Xe atoms have an average speed of 240 m/s. At the same temperature, what is the speed of  $H_2$  molecules?
- 3 What is the molar mass of a gas if it diffuses 0.907 times the speed of argon gas?
- 4 Uranium isotopes are separated by effusion. What is the relative rate of effusion for  $^{235}$ UF<sub>6</sub> (*M* = 349.03 g/mol ) and  $^{238}$ UF<sub>6</sub> (*M* = 352.04 g/mol)?

#### PRACTICE HINT

If you get confused, remember that molecular speeds and molar masses are inversely related, so the more massive particle will move at a slower speed.



# Gas Reactions Allow Chemical Formulas to Be Deduced

In 1808, Joseph Gay-Lussac made an important discovery: if the pressure and temperature are kept constant, gases react in volume proportions that are whole numbers. This is called **Gay-Lussac's law of combining volumes.** Consider the formation of gaseous hydrogen chloride from the reaction of hydrogen gas and chlorine gas. Gay-Lussac showed in an experiment that one volume of hydrogen gas reacts with one volume of chlorine gas to form two volumes of hydrogen chloride gas. **Figure 19** illustrates the volume ratios in the reaction in the form of a model. Let us use Avogadro's law and assume that two molecules of hydrogen chloride are formed, one in each of the two boxes on the right in **Figure 19**. Therefore, we must start with two atoms of hydrogen and two atoms of chlorine. Each box must contain one molecule of hydrogen and one molecule of chlorine, so there must be two atoms in each of these molecules.

Using several other reactions, such as the reaction of gaseous hydrogen and gaseous oxygen to form water vapor, the Italian chemist Stanislao Cannizzaro was able to deduce that oxygen is also diatomic and that the formula for water is  $H_2O$ . Dalton had guessed that the formula for water was HO, because this seemed the most likely combination of atoms for such a common compound. Before knowing atomic masses, chemists had only a set of relative weights. For example, it was known that 1 g of hydrogen can react with 8 g of oxygen to form water, so it was assumed that an oxygen atom was eight times as heavy as a hydrogen atom. It was not until the mid 1800s, just before the Civil War, that chemists knew the correct formula for water.

#### **Dalton's Law of Partial Pressure**

In 1805, John Dalton showed that in a mixture of gases, each gas exerts a certain pressure as if it were alone with no other gases mixed with it. The pressure of each gas in a mixture is called the **partial pressure**. The total pressure of a mixture of gases is the sum of the partial pressures of the gases. This principle is known as **Dalton's law of partial pressure**.

$$P_{\text{total}} = P_A + P_B + P_C$$

 $P_{\text{total}}$  is the total pressure, and  $P_A$ ,  $P_B$ , and  $P_C$  are the partial pressures of each gas.

How is Dalton's law of partial pressure explained by the kineticmolecular theory? All the gas molecules are moving randomly, and each has an equal chance to collide with the container wall. Each gas exerts a pressure proportional to its number of molecules in the container. The presence of other gas molecules does not change this fact.

#### Figure 19

Hydrogen molecules combine with chlorine molecules in a 1:1 volume ratio to produce twice the volume of hydrogen chloride.

#### Gay-Lussac's law of combining volumes

the law that states that the volumes of gases involved in a chemical change can be represented by the ratio of small whole numbers

#### partial pressure

the pressure of each gas in a mixture

# Dalton's law of partial pressure

the law that states that the total pressure of a mixture of gases is equal to the sum of the partial pressures of the component gases

# **Gas Stoichiometry**

The ideal gas law relates amount of gaseous substance in moles, n, with the other gas variables: pressure, volume, and temperature. Now that you have learned how to use the ideal gas law, an equation that relates the number of moles of gas to its volume, you can use it in calculations involving gases that react.

# **Gas Volumes Correspond to Mole Ratios**

Ratios of gas volumes will be the same as mole ratios of gases in balanced equations. Avogadro's law shows that the mole ratio of two gases at the same temperature and pressure is the same as the volume ratio of the two gases. This greatly simplifies the calculation of the volume of products or reactants in a chemical reaction involving gases. For example, consider the following equation for the production of ammonia.

$$3H_2(g) + N_2(g) \longrightarrow 2NH_3(g)$$


Consequently, 3 L of  $H_2$  react with 1 L of  $N_2$  to form 2 L of  $NH_3$ , and no  $H_2$  or  $N_2$  is left over (assuming an ideal situation of 100% yield).

Consider the electrolysis of water, a reaction expressed by the following chemical equation.

$$2H_2O(l) + electricity \rightarrow 2H_2(g) + O_2(g)$$

The volume of hydrogen gas produced will be twice the volume of oxygen gas, because there are twice as many moles of hydrogen as there are moles of oxygen. As you can see in **Figure 20**, the volume of hydrogen gas produced is, in fact, twice as large as the volume of oxygen produced.

Furthermore, if we know the number of moles of a gaseous substance, we can use the ideal gas law to calculate the volume of that gas. **Skills Toolkit 1** on the following page shows how to find the volume of product given the mass of one of the reactants.

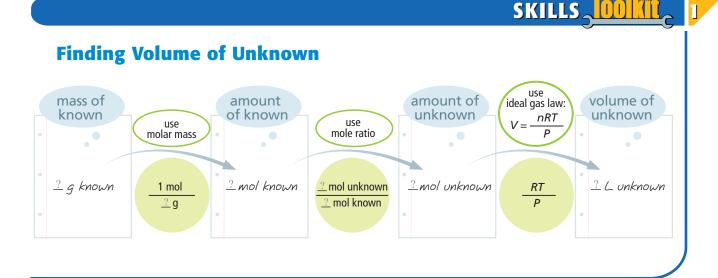


#### Topic Link

Refer to the "Stoichiometry" chapter for a discussion of stoichiometry.

#### Figure 20

In the electrolysis of water, the volume of hydrogen is twice the volume of oxygen, because the mole ratio between the two gases is two to one.



# SAMPLE PROBLEM G

# Using the Ideal Gas Law to Solve Stoichiometry Problems

How many liters of hydrogen gas will be produced at 280.0 K and 96.0 kPa if 1.74 mol of sodium react with excess water according to the following equation?

 $2Na(s) + 2H_2O(l) \longrightarrow 2NaOH(aq) + H_2(g)$ 

#### **1** Gather information.

T = 280.0 K P = 96.0 kPa  $R = 8.314 \text{ L} \cdot \text{kPa/mol} \cdot \text{K}$ n = ? mol V = ? L

#### **2** Plan your work.

Use the mole ratio from the equation to compute moles of  $H_2$ .

$$1.74 \text{ mol Na} \times \frac{1 \text{ mol H}_2}{2 \text{ mol Na}} = 0.870 \text{ mol H}_2$$

Rearrange the ideal gas law to solve for the volume of hydrogen gas.

$$V = \frac{nRT}{P}$$

#### **3** Calculate.

Substitute the three known values into the rearranged equation.

$$V = \frac{(0.870 \text{ mol } \text{H}_2) \left(\frac{8.314 \text{ L} \cdot \text{kPa}}{\text{mol} \cdot \text{K}}\right) (280.0 \text{ K})}{(96.0 \text{ kPa})} = 21.1 \text{ L H}_2$$

# Verify your results.

Recall that 1 mol of gas at 0°C and 1 atm occupies 22.4 L. The conditions in this problem are close to this, so the volume should be near 22.4 L.

Practice problems on next page

#### PRACTICE HINT

Whenever you can relate the given information to moles, you can solve stoichiometry problems. In this case, the ideal gas law is the bridge that you need to get from moles to the answer.

# PRACTICE

PROBLEM SOLVING SUCCL What volume of oxygen, collected at 25°C and 101 kPa, can be prepared by decomposition of 37.9 g of potassium chlorate?

$$2\text{KClO}_3(s) \longrightarrow 2\text{KCl}(s) + 3\text{O}_2(g)$$

2 Liquid hydrogen and oxygen are burned in a rocket. What volume of water vapor, at 555°C and 76.4 kPa, can be produced from 4.67 kg of H<sub>2</sub>?

$$2H_2(l) + O_2(l) \longrightarrow 2H_2O(g)$$

3 How many grams of sodium are needed to produce 2.24 L of hydrogen, collected at 23°C and 92.5 kPa?

$$2Na(s) + 2H_2O(l) \rightarrow 2NaOH(aq) + H_2(g)$$



# **UNDERSTANDING KEY IDEAS**

- **1.** What gas laws are combined in the ideal gas law?
- 2. State the ideal gas law.
- **3.** What is the relationship between a gas's molecular weight and speed of effusion?
- **4.** How did Gay-Lussac's experiment allow the chemical formulas of hydrogen gas and chlorine gas to be deduced?
- **5.** How does the total pressure of a mixture of gases relate to the partial pressures of the individual gases in a mixture?
- **6.** In gas stoichiometry problems, what is the "bridge" between amount in moles and volume?

# **PRACTICE PROBLEMS**

- **7.** How many moles of argon are there in 20.0 L, at 25°C and 96.8 kPa?
- **8.** A sample of carbon dioxide has a mass of 35.0 g and occupies 2.5 L at 400.0 K. What pressure does the gas exert?

- **9.** How many moles of SO<sub>2</sub> gas are contained in a 4.0 L container at 450 K and 5.0 kPa?
- **10.** Two gases effuse through a hole. Gas A has nine times the molecular mass of gas B. What is the ratio of the two molecular speeds?
- **11.** What volume of ammonia can be produced from the reaction of 22.5 L of hydrogen with nitrogen?

 $N_2(g) + 3H_2(g) \longrightarrow 2NH_3(g)$ 

12. What will be the volume, at 115 kPa and 355 K, of the nitrogen from the decomposition of 35.8 g of sodium azide, NaN<sub>3</sub>?

 $2NaN_3(s) \longrightarrow 2Na(s) + 3N_2(g)$ 

# **CRITICAL THINKING**

- **13.** Explain why helium-filled balloons deflate over time faster than air-filled balloons do.
- **14.** Nitrous oxide is sometimes used as a source of oxygen gas:

$$2N_2O(g) \longrightarrow 2N_2(g) + O_2(g)$$

What volume of each product will be formed from 2.22 L  $N_2O$ ? At STP, what is the density of the product gases when mixed? (Hint: Keep in mind Avogadro's law.)

#### NITROGEN

#### Where Is N?

Earth's crust: <0.01% by mass Air: 75% by mass

Sea water: 0.0016% by mass



# **Nitrogen** 14.0067 [He]2s<sup>2</sup>2p<sup>3</sup>

# Nitrogen

Nitrogen gas is the most abundant gas in the atmosphere. Nitrogen is important for making the proteins, nucleic acids, vitamins, enzymes, and hormones needed by plants and animals to live. However, nitrogen gas is too unreactive for plants and animals to use directly. Nitrogen-fixing bacteria convert atmospheric nitrogen into substances that green plants absorb from the soil. Animals then eat these plants or eat other animals that feed on these plants. When the animals and plants die and decay, the nitrogen in the decomposed organic matter returns as nitrogen gas to the atmosphere and as compounds to the soil. The nitrogen cycle then starts all over again.

# **Industrial Uses**

- Nitrogen is used in the synthesis of ammonia.
- Ammonia, NH<sub>3</sub>, is used to produce fertilizer, explosives, nitric acid, urea, hydrazine, and amines.
- Liquid nitrogen is used in superconductor research and as a cryogenic supercoolant for storing biological tissues.
- Nitrogen gas is used as an inert atmosphere for storing and processing reactive substances.
- Nitrogen gas, usually mixed with argon, is used for filling incandescent light bulbs.

**Real-World Connection** The atmosphere contains almost  $4 \times 10^{18}$  kg of N<sub>2</sub>. That's more than the mass of 10 000 typical mountains!



Legumes, such as this soybean plant, have nitrogen-fixing bacteria on their roots. These bacteria can convert atmospheric nitrogen into compounds that can be used by plants in the formation of proteins.

1909: Fritz Haber, a German chemist, discovers a 1774-1777: Antoine method for synthesizing ammonia from hydrogen Lavoisier determines that gas and nitrogen gas. The method is still used **A Brief History** today and is called the Haber-Bosch process. nitrogen is an element. 1600 1700 1800 1900 1772: Nitrogen is discovered by Daniel Rutherford in Scotland, Joseph Priestley and Henry Cavendish in England, and Carl Scheele in Sweden. internet connect Questions www.scilinks.org

- **1.** Name three nitrogen-containing products you come into contact with regularly.
- **2.** Research the historical impacts of the invention of the Haber-Bosch process, which is mentioned in the timeline above.



# CHAPTER HIGHLIGHTS

#### **KEY IDEAS**

#### **SECTION ONE** Characteristics of Gases

- Gases are fluids, have low density, and are compressible, because of the relatively large intermolecular distances between gas particles.
- Gases expand to fill their entire container.
- Gases exert pressure in all directions.
- The kinetic-molecular theory states that gas particles are in constant random motion, are relatively far apart, and have volumes that are negligible when compared with the total volume of a gas.
- The average kinetic energy of a gas is proportional to its absolute temperature.

#### SECTION TWO The Gas Laws

- Pressure and volume of a gas at constant temperature are inversely proportional.
- The volume of a gas at constant pressure is proportional to the absolute temperature.
- The pressure of a gas at constant volume is proportional to the absolute temperature.
- Equal volumes of gas under the same conditions contain an equal number of moles of gas.

#### **SECTION THREE** Molecular Composition of Gases

- The ideal gas law is the complete statement of the relations between *P*, *V*, *T*, and *n* in a quantity of gas.
- Gases diffuse rapidly into each other.
- The rate of diffusion of a gas is inversely proportional to the square root of its molar mass.
- Each gas in a mixture produces a pressure as if it were alone in a container.
- Gay-Lussac's law of combining volumes can be used to deduce the chemical formula of a gas through observation of volume changes in a chemical reaction.

#### **KEY TERMS**

pressure newton pascal standard temperature and pressure kinetic-molecular theory

Boyle's law Charles's law Gay-Lussac's law Avogadro's law

ideal gas ideal gas law diffusion effusion Graham's law of diffusion Gay-Lussac's law of combining volumes partial pressure Dalton's law of partial pressure

#### **KEY SKILLS**

**Converting Pressure Units** Sample Problem A p. 420

Solving Pressure-Volume Problems Sample Problem B p. 425 Solving Volume-Temperature Problems Sample Problem C p. 428 Solving Pressure-Temperature Problems

Sample Problem D p. 430

**Using the Ideal Gas Law** Sample Problem E p. 435

**Comparing Molecular Speeds** Sample Problem F p. 438 Using the Ideal Gas Law to Solve Stoichiometry Problems Skills Toolkit 1 p. 441 Sample Problem G p. 441



#### **USING KEY TERMS**

- **1.** What is the definition of *pressure*?
- **2.** What is a newton?
- **3.** Write a paragraph that describes how the kinetic-molecular theory explains the following properties of a gas: fluidity, compressibility, and pressure.
- 4. How do pascals relate to newtons?
- 5. What relationship does Boyle's law express?
- **6.** What relationship does Charles's law express?
- **7.** What relationship does Gay-Lussac's law express?
- 8. What gas law combines the basic gas laws?
- 9. What are two characteristics of an ideal gas?
- **10.** Describe in your own words the process of diffusion.

#### **UNDERSTANDING KEY IDEAS**

#### **Characteristics of Gases**

- **11.** How does wind illustrate that gases are fluids?
- **12.** Using air, water, and a syringe, how can you show the difference in compressibility of liquids and gases?
- **13.** When you drive a car on hot roads, the pressure in the tires increases. Explain.
- **14.** As you put more air in a car tire, the pressure increases. Explain.
- **15.** When you expand your lungs, air flows in. Explain.

- **16.** Even when there is air in bicycle tires, you can still push down on the handle of the pump rather easily. Explain.
- **17.** When you put air in a completely flat bicycle tire, the entire tire expands. Explain.
- **18.** What assumptions does the kinetic-molecular theory make about the nature of a gas?
- **19.** How does the average kinetic energy of a gas relate to its temperature?

#### **The Gas Laws**

- **20.** How are the volume and pressure of a gas related, if its temperature is kept constant?
- **21.** Explain why pressure increases as a gas is compressed into a smaller volume.
- **22.** How are the absolute temperature and volume of a gas related, at constant pressure?
- **23.** Explain Charles's law in terms of the kinetic-molecular theory.
- **24.** How is a gas's pressure related to its temperature, at constant volume?
- **25.** Explain Gay-Lussac's law in terms of the kinetic-molecular theory.
- **26.** What does Avogadro's law state about the relationship between gas volumes and amounts in moles?

#### **Molecular Composition of Gases**

- **27.** When using the ideal gas law, what is the proportionality constant, and in what units is it usually expressed?
- **28.** Ammonia, NH<sub>3</sub>, and alcohol,  $C_2H_6O$ , are released together across a room. Which will you smell first?

- **29.** How can Gay-Lussac's law of combining volumes be used to deduce chemical formulas?
- **30.** Write the equation that expresses Dalton's law of partial pressures.

# **PRACTICE PROBLEMS**



#### **Sample Problem A Converting Pressure Units**

- **31.** The standard pressure at sea level is 101 325 pascals. What force is being exerted on each square meter of Earth's surface?
- **32.** The vapor pressure of hydrogen peroxide is 100.0 torr at 97.9°C. What is this pressure in kPa?
- 33. The gauge pressure in a tire is 28 psi, which adds to atmospheric pressure of 14.0 psi. What is the internal tire pressure in kPa?
- **34.** The weather bureau reports the atmospheric pressure as 925 millibars. What is this pressure in kPa?

# Sample Problem B Solving Pressure-Volume Problems

- **35.** A gas sample has a volume of 125 mL at 91.0 kPa. What will its volume be at 101 kPa?
- **36.** A 125 mL sample of gas at 105 kPa has its volume reduced to 75.0 mL. What is the new pressure?
- **37.** A diver at a depth of  $1.0 \times 10^2$  m, where the pressure is 11.0 atm, releases a bubble with a volume of 100.0 mL. What is the volume of the bubble when it reaches the surface? Assume a pressure of 1.00 atm at the surface.
- **38.** In a deep-sea station  $2.0 \times 10^2$  m below the surface, the pressure in the module is 20.0 atm. How many liters of air at sea level are needed to fill the module with  $2.00 \times 10^7$  L of air?
- **39.** The pressure on a 240.0 mL sample of helium gas is increased from 0.428 atm to 1.55 atm. What is the new volume, assuming constant temperature?

**40.** A sample of air with volume  $6.6 \times 10^7$  L changes pressure from 99.4 kPa to 88.8 kPa. Assuming constant temperature, what is the new volume?

# Sample Problem C Solving Volume-Temperature Problems

- **41.** Use Charles's law to solve for the missing value in the following.  $V_1 = 80.0 \text{ mL}, T_1 = 27^{\circ}\text{C}, T_2 = 77^{\circ}\text{C}, V_2 = ?$
- **42.** A balloon filled with helium has a volume of 2.30 L on a warm day at 311 K. It is brought into an air-conditioned room where the temperature is 295 K. What is its new volume?
- **43.** The balloon in item 42 is dipped into liquid nitrogen at -196°C. What is its new volume?
- **44.** A gas at 65°C occupies 4.22 L. At what Celsius temperature will the volume be 3.87 L, at the same pressure?
- **45.** A person breathes 2.6 L of air at -11°C into her lungs, where it is warmed to 37°. What is its new volume?
- **46.** A scientist warms 26 mL of gas at 0.0°C until its volume is 32 mL. What is its new temperature in degrees Celsius?

#### Sample Problem D Solving Pressure-Temperature Problems

- **47.** Use Gay-Lussac's law to solve for the unknown. *P*<sub>1</sub> = 111 kPa, *T*<sub>1</sub> = 273 K, *T*<sub>2</sub> = 373 K, *P*<sub>2</sub> = ?
- **48.** A sample of hydrogen exerts a pressure of 0.329 atm at 47°C. What will the pressure be at 77°C, assuming constant volume?
- **49.** A sample of helium exerts a pressure of 101 kPa at 25°C. Assuming constant volume, what will its pressure be at liquid nitrogen temperature, -196°C?
- **50.** The pressure inside a tire is 39 psi at 20°C. What will the pressure be after the tire is driven at high speed on a hot highway, when the temperature in the tire is 48°C?

**51.** A tank of oxygen for welding is at  $31^{\circ}$ C and 11 atm. What is the pressure when it is taken to the South Pole, where the temperature is  $-41^{\circ}$ C?

#### Sample Problem E Using the Ideal Gas Law

- **52.** How many moles of argon are there in 20.0 L, at 25°C and 96.8 kPa?
- **53.** How many moles of air are in 1.00 L at -23°C and 101 kPa?
- **54.** A 4.44 L container holds 15.4 g of oxygen at 22.55°C. What is the pressure?
- 55. A polyethylene plastic weather balloon contains 65 L of helium, which is at 20.0°C and 94.0 kPa. How many moles of helium are in the balloon?
- **56.** What will be the volume of the balloon in item 56 in the stratosphere at  $-61^{\circ}$ C and  $1.1 \times 10^{3}$  Pa?

# Sample Problem F Comparing Molecular Speeds

- **57.** An unknown gas effuses at a speed onequarter of that of helium. What is the molar mass of the unknown gas? It is either sulfur dioxide or sulfur trioxide. Which gas is it?
- **58.** An unknown gas effuses at one half the speed of oxygen. What is the molar mass of the unknown? It is either HBr or HI. Which gas is it?
- **59.** Oxygen molecules have an average speed of  $4.80 \times 10^2$  m/s at 25°C. What is the average speed of H<sub>2</sub> molecules at the same temperature?

# **Sample Problem G** Using the Ideal Gas Law to Solve Stoichiometry Problems

**60.** How many liters of hydrogen gas can be produced at 300.0 K and 104 kPa if 20.0 g of sodium metal is reacted with water according to the following equation?

 $2Na(s) + 2H_2O(l) \longrightarrow 2NaOH(aq) + H_2(g)$ 

**61.** Magnesium will burn in oxygen to form magnesium oxide as represented by the following equation.

 $2Mg(s) + O_2(g) \longrightarrow 2MgO(s)$ 

What mass of magnesium will react with 500.0 mL of oxygen at 150.0°C and 70.0 kPa?

62. Suppose a certain automobile engine has a cylinder with a volume of 500.0 mL that is filled with air (21% oxygen) at a temperature of 55°C and a pressure of 101.0 kPa. What mass of octane must be injected to react with all of the oxygen in the cylinder?

#### $2\mathrm{C}_8\mathrm{H}_{18}(l) + 25\mathrm{O}_2(g) \longrightarrow 16\mathrm{CO}_2(g) + 18\mathrm{H}_2\mathrm{O}(g)$


- 63. Methanol, CH<sub>3</sub>OH, is made by using a catalyst to react carbon monoxide with hydrogen at high temperature and pressure. Assuming that 450.0 mL of CO and 825 mL of H<sub>2</sub> are allowed to react, answer the following questions. (Hint: First write the balanced chemical equation for this reaction.)
  a. Which reactant is in excess?
  - **b.** How much of that reactant remains when the reaction is complete?
  - **c.** What volume of  $CH_3OH(g)$  is produced?
- **64.** What volume of oxygen, measured at 27°C and 101.325 kPa, is needed for the combustion of 1.11 kg of coal? (Assume coal is 100% carbon.)

$$C(s) + O_2(g) \longrightarrow CO_2(g)$$

# MIXED REVIEW

- **65.** How many liters of hydrogen are obtained from the reaction of 4.00 g calcium with excess water, at 37°C and 0.962 atm?
- **66.** How many grams of carbon dioxide are contained in 1.000 L of the gas, at 25.0°C and 101.325 kPa? What is the density of the gas at these conditions? What would the density of oxygen be at these conditions?

**67.** Below is a diagram showing the effects of pressure on a column of mercury and on a column of water. Which system is under a higher pressure? Explain your choice.



**68.** Solid LiOH can be used in spacecraft to remove  $CO_2$  from the air.

 $2\text{LiOH}(s) + \text{CO}_2(g) \longrightarrow \text{Li}_2\text{CO}_3(s) + \text{H}_2\text{O}(l)$ 

What mass of LiOH must be used to absorb the carbon dioxide that exerts a partial pressure of 5.0 kPa at 15°C in a spacecraft with volume of  $8.0 \times 10^4$  L?

- **69.** How many grams of oxygen gas must be in a 10.0 L container to exert a pressure of 97.0 kPa at a temperature of 25°C?
- **70.** Explain in terms of the kinetic-molecular theory why increasing the temperature of a gas at constant volume increases the pressure of the gas.
- 71. Above 100°C and at constant pressure, two volumes of hydrogen react with one volume of oxygen to form two volumes of gaseous water. Set up a diagram for this reaction that is similar to Figure 19, and that shows how the molecular formulas for oxygen and water can be determined.

# **CRITICAL THINKING**

**72.** Clean rooms, used for sterile biological research, are sealed tightly and operate under high air pressure. Explain why.

- **73.** The partial pressure of oxygen in the air is 0.21 atm at sea level, where the total pressure is 1.00 atm. What is the partial pressure of oxygen when this air rises to where the total pressure is 0.86 atm?
- **74.** You have a 1 L container of a gas at 20°C and 1 atm. Without opening the container, how could you tell whether the gas is chlorine or fluorine?
- **75.** Gas companies often store their fuel supplies in liquid form and in large storage tanks. Liquid nitrogen is used to keep the temperature low enough for the fuel to remain condensed in liquid form. Although continuous cooling is expensive, storing a condensed fuel is more economical than storing the fuel as gas. Suggest a reason that storing a liquid is more economical than storing a gas.
- 76. How would the shape of a curve showing the kinetic-energy distribution of gas molecules at 50°C compare with the blue and red curves in Figure 8?

# **ALTERNATIVE ASSESSMENT**

- **77.** The air pressure of car tires should be checked regularly for safety reasons and to prevent uneven tire wear. Find out the units of measurement on a typical tire gauge, and determine how gauge pressure relates to atmospheric pressure.
- **78.** Find a local hot-air balloon group, and discuss with group members how they use the gas laws to fly their balloons. The group may be willing to give a demonstration. Report your experience to the class.

# CONCEPT MAPPING

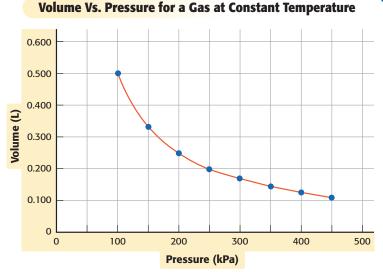


**79.** Use the following terms to create a concept map: *amount in moles, ideal gas law, pressure, temperature,* and *volume.* 

# FOCUS ON GRAPHING

Study the graph below, and answer the questions that follow. For help in interpreting graphs, see Appendix B, "Study Skills for Chemistry."

- **80.** What variable decreases as you go down the *y*-axis of the graph?
- **81.** What is the volume of the gas at a pressure of 150 kPa?
- **82.** What is the pressure of the gas at a volume of 0.200 L?
- **83.** Describe in your own words the relationship this graph illustrates.
- 84. List the values of volume and pressure that correspond to any two points on the graph, and show why they demonstrate Boyle's law.
- **85.** Explain why you feel resistance if you try to compress a sample of gas inside a plugged syringe.



# TECHNOLOGY AND LEARNING

#### 86. Graphing Calculator

#### Calculating Pressure Using the Ideal Gas Law

The graphing calculator can run a program that calculates the pressure in atmospheres, given the number of moles of a gas (n), volume (V), and temperature (T).

**Go to Appendix C.** If you are using a TI-83 Plus, you can download the program **IDEAL** and run the application as directed. If you are using another calculator, your teacher will provide you with keystrokes and data sets to use. Use the program on your calculator to answer these questions.

- **a.** What is the pressure for a gas with an amount of 1.3 mol, volume of 8.0 L, and temperature of 293 K?
- **b.** What is the pressure for a gas with an amount of 2.7 mol, volume of 8.5 L, and temperature of 310 K?
- **c.** A gas with an amount of 0.75 mol and a volume of 6.0 L is measured at two different temperatures: 300 K and 275 K. At which temperature is the pressure greater?

# **STANDARDIZED TEST PREP**



# **UNDERSTANDING CONCEPTS**

*Directions (1–3):* For *each* question, write on a separate sheet of paper the letter of the correct answer.

- A sample of oxygen gas has a volume of 150 milliliters when its pressure is 0.947 atmosphere. If the pressure is increased to 0.987 atmosphere and the temperature remains constant, what will the new volume be?
  - **A.** 140 mL **B.** 160 mL
- **C.** 200 mL **D.** 240 mL
  - What does the kinetic-molecular theory state about ideal gas molecules?
    - **F.** They have weight and take up space.
    - **G.** They are in constant, rapid, random motion.
    - **H.** They have high densities compared to liquids and solids.
    - **I.** They exert forces of attraction and repulsion on one another.

3 Gases that have properties like those stated in the kinetic molecular theory are said to be ideal. Which of the following gases is **most** nearly ideal?

A. heliumC. oxygenB. hydrogenD. xenon

# *Directions (4–6):* For *each* question, write a short response.



What is the final volume when the temperature of 100 mL of a gas is raised from 200 K to 400 K, while the pressure changes from 100 kPa to 200 kPa? Explain your answer.

5 Why can you quickly smell perfume if someone opens a bottle on the other side of the room, even when there is no noticeable movement of air? 6 Why does carbon dioxide gas, which has a sublimation point of -79°C, cool enough to become solid as it leaves a fire extinguisher at room temperature?

# **READING SKILLS**

# *Directions (7–9):* Read the passage below. Then answer the questions.

Hot air balloonists use large fans to force air into their balloons. When the balloon is about three quarters full, they turn off the fan and heat the air inside the balloon using a propane burner. As the air is heated, the balloon rises. Once airborne, the balloonist can turn off the burner and just use it occasionally to keep the balloon aloft. The heating of the air in the balloon is a practical application of the gas laws.

If the volume of the balloon is 3 000 cubic meters (m<sup>3</sup>) at 27°C, what is its volume at 52°C, assuming a constant pressure?

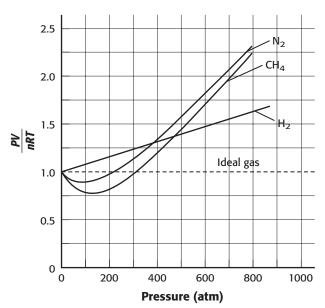
F.	2 750 m <sup>3</sup>	Н.	$4 500 \text{ m}^3$
G.	$3 250 \text{ m}^3$	I.	$6\ 250\ \mathrm{m}^3$

- 8 As the balloon rises in altitude, the pressure outside the balloon decreases. How does this change in altitude affect the volume of the balloon, assuming the temperature does not change rapidly?
  - **A.** The balloon's volume becomes smaller because the pressure decreases.
  - **B.** The balloon's volume is not affected by changes in the ouside pressure.
  - **C.** The balloon's volume increases as its pressure matches the outside pressure.
  - **D.** The balloon's volume change cannot be predicted without more information.
- 9 Why does the balloonist only fill the balloon to three quarters of its volume before heating it?

# **INTERPRETING GRAPHICS**

# *Directions (10–13):* For *each* question below, record the correct answer on a separate sheet of paper.

As shown in the illustration below, the behavior of real gases deviates from that predicted by the ideal gas law. The amount of variation depends on the nature of the gas and the specific conditions of temperature and pressure. Use this graph to answer questions 10 through 13.



# **Deviation of Real Gases from Ideal Behavior**



Under what pressure conditions is the ideal gas law useful for predicting the behavior of real gases?

- **F.** about one atmosphere
- **G.** about 200 atmospheres
- **H.** equally useful at all pressures
- **I.** pressures close to the value of R

Why does the value of PV/nRT for methane and nitrogen drop below the value predicted by the ideal gas law?

- **A.** The ratio is a function of mass of the molecules.
- **B.** Interaction between molecules reduces the volume.
- **C.** There is an inverse relationship between pressure and PV/nRT.
- **D.** The temperature of the gas is reduced as pressure is increased.

Based on information from the graph, which of these characteristics of a gas appears to have the greatest effect on the deviation at high pressures?

- **F.** mass of the molecule
- **G.** polarity of the molecule
- **H.** number of atoms per molecule
- I. number of molecules per mole of the gas
- At what pressure (atm) does the behavior of methane **most** resemble that of an ideal gas?



When analyzing a graph, pay attention to its title. The title should tell you what is plotted on the graph and provide some context for the data. CHAPTER

# SOLUTIONS

Cean water is an excellent example of a solution. A solution is a homogeneous mixture of two or more substances. *Homogeneous* means that the solution looks the same throughout, even under a microscope. In this case, water is the solvent—the substance in excess. Many substances are dissolved in the water. The most abundant substance is ordinary table salt, NaCl, which is present as the ions Na<sup>+</sup> and Cl<sup>-</sup>. Other ions present include Mg<sup>2+</sup>, Ca<sup>2+</sup>, and Br<sup>-</sup>. Oxygen gas is dissolved in the water. Without oxygen, the fish could not live. Because humans do not have gills like fish do, the diver needs scuba gear.

# START-UPACTIVITY

# **Exploring Types of Mixtures**



SAFETY PRECAUTIONS

# PROCEDURE

- Prepare five mixtures in five different 250 mL beakers. Each should contain about 200 mL of water and one of the following substances:
   12 g of sucrose, 3 g of soluble starch, 5 g of clay, 2 mL of food coloring, and 20 mL of cooking oil.
- **2.** Observe the five mixtures and their characteristics. Record the appearance of each mixture after stirring.
- Note which mixtures do not separate after standing. Transfer 10 mL of each of these mixtures to an individual test tube. Shine a flashlight through each mixture in a darkened room. Make a note of the mixture(s) in which the path of the light beam is visible.

# **ANALYSIS**

- **1.** What characteristic did the mixture(s) that separated after stirring share?
- **2.** How do you think the mixture(s) in which the light's path was visible differed from those in which it was not?

# **Pre-Reading Questions**

- **1** Give three examples of solutions you find in everyday life.
- What main components do these solutions consist of?
- How do you know that each of these examples is actually a solution?

# CONTENTS 13

# SECTION 1 What Is a Solution?

# SECTION 2

**Concentration and Molarity** 

# **SECTION 3**

Solubility and the Dissolving Process

# **SECTION 4**

Physical Properties of Solutions



# S E C T I O N

# What Is a Solution?

# **Key Terms**

- solution
- suspension
- solvent
- solute
- colloid

#### solution

a homogeneous mixture of two or more substances uniformly dispersed throughout a single phase

#### suspension

a mixture in which particles of a material are more or less evenly dispersed throughout a liquid or gas

# Topic Link

Refer to the "The Science of Chemistry" chapter for a discussion of the classification of mixtures.

# **O**BJECTIVES

- **Distinguish** between solutions, suspensions, and colloids.
- Describe some techniques chemists use to separate mixtures.

# **Mixtures**


You have learned about the difference between pure substances and mixtures. Mixtures can either be *heterogeneous* or *homogeneous*. The particles of a heterogeneous mixture are large enough to see under a microscope. In a homogeneous mixture, however, the particles are molecule-sized, so the mixture appears uniform, even under a microscope. A homogenous mixture is also known as a **solution**.

# **Suspensions Are Temporary Heterogeneous Mixtures**

The potter shown in **Figure 1** uses water to help sculpt the sides of a clay pot. As he dips his clay-covered fingers into a container of water, the water turns brown. The clay-water mixture appears uniform. However, if the container sits overnight, the potter will see a layer of mud on the bottom and clear water on top. The clay does not dissolve in water. The clay breaks up into small pieces that are of such low mass that, for a while, they remain suspended in the water. This type of mixture, in which the different parts spontaneously separate over time, is called a **suspension**. In a suspension, the particles may remain mixed with the liquid while the liquid is being stirred, but later they settle to the bottom.

#### Figure 1


Clay particles suspended in water form a suspension.





**Before settling** 





Salt water solution

# **Solutions Are Stable Homogeneous Mixtures**

A student working in a pet shop is asked to prepare some water for a salt water aquarium. She prepares a bucket of fresh water. Then she adds a carefully measured quantity of salt crystals to the water, as shown in **Figure 2**, and stirs the water. These crystals consist of a mixture of salts which, when dissolved in water, will produce a solution with the same composition as sea water. After stirring, the student can no longer see any grains of salt in the water. The salt has dissolved in the water to form a stable homogeneous mixture. The particles are evenly distributed throughout the mixture, making it a true solution. The dissolved particles, which are ions in this case, are close to the size of the water molecules and are not clustered together.

# Solution Is a Broad Term

Any mixture that is homogeneous on a microscopic level is a solution. According to that definition, air is a gaseous solution. However, when most people use the word *solution*, they are usually referring to a homogeneous *liquid* mixture. A homogeneous liquid mixture has one main component—a liquid—as well as one or more additional ingredients that are usually present in smaller amounts. The primary ingredient in a solution is called the **solvent**, and the other ingredients are the **solutes** and are said to be dissolved in the solvent. Water is the most common solvent. Although it is a very common substance, water is a unique solvent because so many substances can dissolve in it. Solutions in which water is the solvent are called *aqueous* solutions.

#### **Figure 2**


Fresh water is stable and homogeneous. The saltwater mixture is also stable and homogeneous because mixing occurs between molecules and ions.

#### solvent

in a solution, the substance in which the solute is dissolved

# solute

in a solution, the substance that is dissolved in the solvent

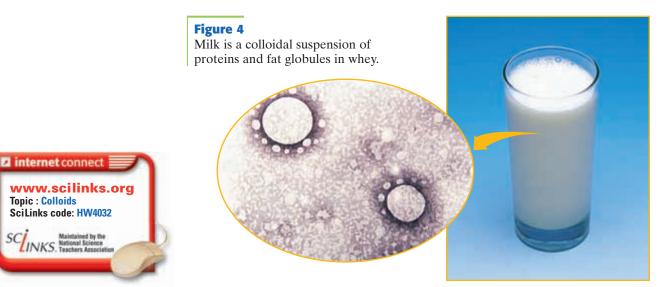


Another type of solution involves one solid mixed with another solid. Examples include solid alloys, such as brass, bronze, and steel. Brass, shown in Figure 3, is a mixture of copper and zinc. Brass is widely used in musical instruments because it is harder and more resistant to corrosion than pure copper.

# **Colloids Are Stable Heterogeneous Mixtures**

Milk appears to be homogeneous. But as Figure 4 shows, under a microscope you see that milk contains globules of fat and small lumps of the protein casein dispersed in a liquid called *whey*. Milk is actually a **colloid**, and not a solution. The particles of casein do not settle out after standing.

The particles in a colloid usually have an electric charge. These likecharged particles repel each other, so they do not collect into larger particles that would settle out. If you added acid to milk, the acid would neutralize the charge, and the particles would coagulate and settle to the bottom of the container.





a mixture consisting of tiny particles that are intermediate in size between those in solutions and those in suspensions and that are suspended in a liquid, solid, or gas

**Topic : Colloids** 

INKS.

# **Separating Mixtures**

There are many ways to separate mixtures into their components. The best method to use in a particular case depends on the kind of mixture and on the properties of the ingredients. The methods shown in **Figure 5** rely on the physical properties of the ingredients to separate them. Notice that some of these methods can be used outside a laboratory. In fact, you may use one or more of these methods in your own home. For example, you may use filtration to make coffee or evaporation when you cook. Centrifuges are used in dairies to separate the cream from the milk to make fat-free milk.

### Figure 5



**a** Decanting separates a liquid from solids that have settled. To decant a mixture, carefully pour off the liquid to leave the solids behind.



**b** A centrifuge is used to separate substances of different densities. The centrifuge spins rapidly, and the denser substances collect at the bottom of the tube.




**c** Ground coffee is separated from liquid coffee by filtration. The filtrate—the liquid and whatever passes through the filter—collects in the coffeepot. The solid grounds stay on the filter.



**d** In saltwater ponds such as this one, sea water evaporates, and salts, mainly sodium chloride, are left behind.

### Figure 6

By using paper chromatography, you can separate different dyes mixed together in a product.



# **Chromatography Separates by Differences in Attraction**

You may have noticed that stains stick to some fabrics more than other fabrics. Also, different processes are used to remove different stains. This illustrates the principles used in *chromatography*. Chromatography separates components of a mixture based on how quickly molecules dissolved in a *mobile phase* solvent move along a *solid phase*.

Paper chromatography is a powerful technique for separating solutions. For example, it can be used to separate the dyes in ink. The dyes are blotted onto the paper (solid phase), and a solvent such as water (mobile phase) travels up the paper. The solvent dissolves the ink as it travels up the paper. Dyes that are attracted more strongly to the paper than other dyes travel more slowly along the paper. The right-hand photo in **Figure 6** shows the separation of dyes that make up different colors of ink.



# **Design Your Own Lab: The Colors of Candies**

In this activity you will investigate whether the colors of candy-coated chocolates are single dyes or mixtures of dyes.

#### PROCEDURE

Design an experiment that uses candy-coated chocolates, chromatography paper, small beakers, and 0.1% NaCl developing solution to determine whether the dyes in the candies are mixtures of dyes or are single dyes. For example, is the green color a result of mixing two rimary colors? Are the other colors mixtures?

# SAFETY PRECAUTIONS



#### ANALYSIS

- 1. Prepare a report that includes your experimental procedure, a data table that summarizes your results, and the experimental evidence.
- **2.** Be sure to answer the questions posed in the procedure.

# **Distillation Separates by Differences in Boiling Point**

Sometimes mixtures of liquids need to be purified or have their components separated. If the boiling points of the components are different, *distillation* can separate them based on their boiling points. As one component reaches its boiling point, it evaporates from the mixture and is allowed to cool and condense. This process continues until all the desired components have been separated from the mixture. For example, fermentation produces a solution of alcohol in water. If this is placed in a pot and boiled, the alcohol boils first. This alcohol-rich *distillate* can be collected by a distilling column. The distilling column is a cooler surface upon which the distillate recondenses, and can be collected as a liquid.

In some places where fresh water is scarce, distillation is used to obtain drinking water from sea water. However, because distillation requires a lot of energy, the process is expensive. Distillation is also used in the petroleum industry to separate crude oil into fractions according to their boiling points. The first fractions to distill are fluids with low boiling points, used as raw material in the plastics industry. Next comes gasoline, then at higher temperatures diesel fuel, then heating oil, then kerosene distill. What remains is the basis for lubricating greases.



# **UNDERSTANDING KEY IDEAS**

- **1.** Explain why a suspension is considered a heterogeneous mixture.
- **2.** Classify the following mixtures as homogeneous or heterogeneous:
  - **a.** lemon juice **c.** blood
  - **b.** tap water **d.** house paint
- **3.** In a solution, which component is considered the solvent? Which is the solute?
- **4.** Name the solvent and solute(s) in the following solutions:
  - **a.** carbonated water **c.** coffee
  - **b.** apple juice **d.** salt water
- **5.** Does a solution have to involve a liquid? Explain your answer.
- **6.** How is a colloid distinguished from a solution or a suspension?

- **7.** What is the basic physical principle that chromatography is based upon?
- **8.** How can distillation be used to prepare pure water from tap water?

# **CRITICAL THINKING**

- **9.** Explain how you could determine that brass is a solution, and not a colloid or suspension.
- **10.** Explain why fog is a colloid.
- 11. You get a stain on a table cloth. Soapy water will not take the stain out, but rubbing alcohol will. How does this relate to chromatography?
- **12.** If you allow a container of sea water to sit in the sun, the liquid level gets lower and lower, and finally crystals appear. What is happening?

# S E C T I O N



# **Concentration and Molarity**

**Key Terms** 

concentration

concentration

of a solution

the amount of a particular substance in a given quantity

molarity

# **OBJECTIVES**

- **Calculate** concentration using common units.
- **Define** molarity, and calculate the molarity of a solution.
  - Describe the procedure for preparing a solution of a certain molarity.
- **Use** molarity in stoichiometric calculations.

# Concentration

In a solution, the solute is distributed evenly throughout the solvent. This means that any part of a solution has the same ratio of solute to solvent as any other part of the solution. This ratio is the **concentration** of the solution. Some common ways of expressing concentration are given in **Table 1**.

# **Calculating Concentration**

Concentrations can be expressed in many forms. One unit of concentration used in pollution measurements that involve very low concentrations is *parts per million*, or ppm. Parts per million is the number of grams of solute in 1 million grams of solution. For example, the concentration of lead in drinking water may be given in parts per million.

When you want to express concentration, you will begin with analytical data which may be expressed in units other than the units you want to use. In that case, each value must be converted into the appropriate units. Then, you must be sure to express the concentration in the correct ratio. **Sample Problem A** shows a typical calculation.

Name	Abbreviation or symbol	Units	Areas of application
Molarity	М	mol solute L solution	in solution stoichiometry calculations
Molality	т	mol solute kg solvent	with calculation of properties such as boiling- point elevation and freezing-point depression
Parts per million	ppm	g solute 1000 000 g solution	to express small concentrations

# Table 1 Some Measures of Concentration

#### See Appendix A for additional units of concentration.

# SAMPLE PROBLEM A

# **Calculating Parts per Million**

A chemical analysis shows that there are 2.2 mg of lead in exactly 500 g of water. Convert this measurement to parts per million.

# 1 Gather information.

mass of solute: 2.2 mg mass of solvent: 500 g parts per million = ?

2 Plan your work.

First, change 2.2 mg to grams:

$$2.2 \text{ mg} \times \frac{1 \text{ g}}{1000 \text{ mg}} = 2.2 \times 10^{-3} \text{ g}.$$

Divide this by 500 g to get the amount of lead in 1 g water, then multiply by 1000 000 to get the amount of lead in 1000 000 g water.

**3** Calculate.

 $\frac{0.0022 \text{ g Pb}}{500 \text{ g H}_2\text{O}} \times \frac{1000 \text{ 000 parts}}{1 \text{ million}} = 4.4 \text{ ppm (parts Pb per million parts H}_2\text{O})$ 

# 4 Verify your results.

Work backwards. If you divide 4.4 by 1000 000 you get  $4.4 \times 10^{-6}$ . This result is the mass in grams of lead found per gram of water in the sample. Multiply by 500 g to find the total amount of lead in the sample. The result is  $2.2 \times 10^{-3}$ , which is the given number of grams of lead in the sample.

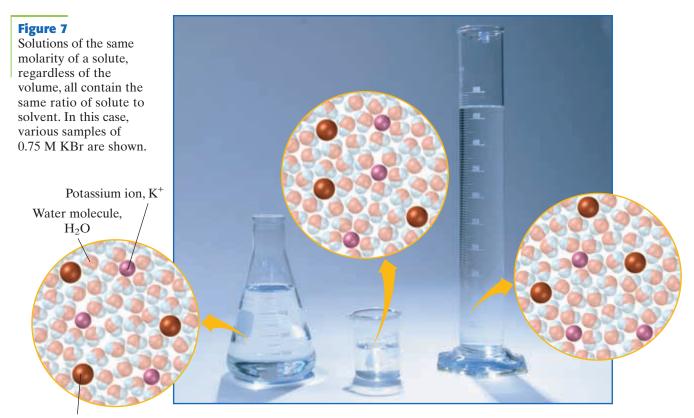
# PRACTICE

- Helium gas,  $3.0 \times 10^{-3}$  g, is dissolved in 200.0 g of water. Express this concentration in parts per million.
- 2 A sample of 300.0 g of drinking water is found to contain 38 mg Pb. What is this concentration in parts per million?
- 3 A solution of lead sulfate contains 0.425 g of lead sulfate in 100.0 g of water. What is this concentration in parts per million?
- A 900.0 g sample of sea water is found to contain  $6.7 \times 10^{-3}$  g Zn. Express this concentration in parts per million.
- 5 A 365.0 g sample of water, contains 23 mg Au. How much gold is present in the sample in parts per million?
- 6 A 650.0 g hard-water sample contains 101 mg Ca. What is this concentration in parts per million?
- 7 An 870.0 g river water sample contains 23 mg of cadmium. Express the concentration of cadmium in parts per million.

# PRACTICE HINT

Be sure to keep track of units in all concentration calculations. In the case of mass-to-mass ratios, such as parts per million, the masses of solute and solvent must be expressed in the same units to obtain a correct ratio.





Bromine ion, Br

#### molarity

a concentration unit of a solution expressed as moles of solute dissolved per liter of solution

# Topic Link

Refer to the "The Mole and Chemical Composition" chapter for a discussion of the use of the mole to express chemical amounts.

# Molarity

It is often convenient for chemists to discuss concentrations in terms of the number of solute particles in solution rather than the mass of particles in solution. Since the mole is the unit chemists use to measure the number of particles, they often specify concentrations using **molarity.** Molarity describes how many moles of solute are in each liter of solution.

Suppose that 0.30 moles of KBr are present in 0.40 L of solution. The molarity of the solution is calculated as follows:

 $\frac{0.30 \text{ mol KBr}}{0.40 \text{ L solution}} = 0.75 \text{ M KBr}$ 

The symbol M is read as "molar" or as "moles per liter." Any amount of this solution has the same ratio of solute to solution, as shown in **Figure 7.** 

Chemists often refer to the molarity of a solution by placing the formula for the solute in brackets. For example,  $[CuSO_4]$  would be read as "the molarity of copper sulfate."

# **Preparing a Solution of Specified Molarity**

Note that molarity describes concentration in terms of *volume of solution*, not volume of solvent. If you simply added 1.000 mol solute to 1.000 L solvent, the solution would not be 1.000 M. The added solute will change the volume, so the solution would not have a concentration of 1.000 M. The solution must be made to have exactly the specified volume of solution. The process of preparing a solution of a certain molarity is described in **Skills Toolkit 1**.

# Preparing 1.000 L of a 0.5000 M Solution



Copper(II) sulfate, CuSO<sub>4</sub>, is one of the compounds used to produce the chemiluminescence in light sticks. To make a 0.5000 M CuSO<sub>4</sub> solution, you need 0.5000 mol of the hydrate, CuSO<sub>4</sub>•5H<sub>2</sub>O, for each liter of solution. To convert this amount of CuSO<sub>4</sub>•5H<sub>2</sub>O to a mass, multiply by the molar mass of CuSO<sub>4</sub>•5H<sub>2</sub>O (mass of CuSO<sub>4</sub>•5H<sub>2</sub>O = 0.5000 mol × 249.68 g/mol = 124.8 g).



Add some solvent (water) to the calculated mass of solute in the beaker to dissolve it, and then pour the solution into a 1.000 L volumetric flask.



Rinse the beaker with more water several times, and each time pour the rinse water into the flask until the solution almost reaches the neck of the flask.



SKILLS

Stopper the flask, and swirl thoroughly until all of the solid is dissolved.



Carefully fill the flask with water to the 1.000 L mark.



Restopper the flask, and invert the flask at least 10 more times to ensure complete mixing.



The solution that results has  $0.5000 \text{ mol of } \text{CuSO}_4$  dissolved in 1.000 L of solution—a 0.5000 M concentration.

# **Calculating with Molarity**

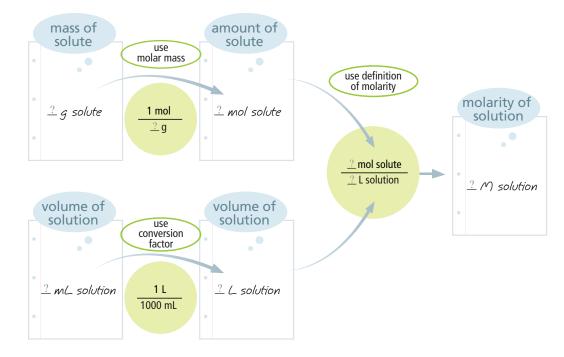
In working with solutions in chemistry, you will find that numerical calculations often involve molarity. The key to all such calculations is the definition of molarity, which is stated as an equation below.

molarity =  $\frac{\text{moles of solute}}{\text{liters of solution}}$ 

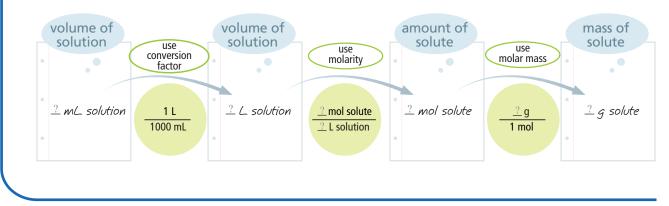
**Skills Toolkit 2,** below, shows how to use this equation in two common types of problems.

2 SKILLS 2001

**1. Calculating the molarity of a solution when given the mass of solute and volume of solution** 



2. Calculating the mass of solute when given the molarity and volume of solution



# SAMPLE PROBLEM B

# **Calculating Molarity**

What is the molarity of a potassium chloride solution that has a volume of 400.0 mL and contains 85.0 g KCl?

# 1 Gather information.

volume of solution = 400.0 mL mass of solute = 85.0 g KCl molarity of KCl solution = ?

# **2** Plan your work.

Convert the mass of KCl into moles of KCl by using the molar mass:

85.0 g KCI × 
$$\frac{1 \text{ mol}}{74.55 \text{ g KCI}}$$
 = 1.14 mol KCl

Convert the volume in milliliters into volume in liters:

$$400.0 \text{ mL} \times \frac{1 \text{ L}}{1000 \text{ mL}} = 0.4000 \text{ L}$$

# **3** Calculate.

Molarity is moles of solute divided by volume of solution:

$$\frac{1.14 \text{ mol KCl}}{0.4000 \text{ L}} = 2.85 \text{ mol/L} = 2.85 \text{ M KCl}$$

# Verify your results.

As a rough estimate, 85 g divided by 75 g/mol is about 1 mol. If you divide 1 mol by 0.4 L you get 2.5 M. This approximation agrees with the answer of 2.85 M.

# PRACTICE

- Vinegar contains 5.0 g of acetic acid, CH<sub>3</sub>COOH, in 100.0 mL of solution. Calculate the molarity of acetic acid in vinegar.
- 2 If 18.25 g HCl is dissolved in enough water to make 500.0 mL of solution, what is the molarity of the HCl solution?
- 3 If  $20.0 \text{ g H}_2\text{SO}_4$  is dissolved in enough water to make 250.0 mL of solution, what is the molarity of the sulfuric acid solution?
- A solution of AgNO<sub>3</sub> contains 29.66 g of solute in 100.0 mL of solution. What is the molarity of the solution?
- 5 A solution of barium hydroxide, Ba(OH)<sub>2</sub>, contains 4.285 g of barium hydroxide in 100.0 mL of solution. What is the molarity of the solution?
- 6 What mass of KBr is present in 25 mL of a 0.85 M solution of potassium chloride?
- 7 If all the water in 430.0 mL of a 0.45 M NaCl solution evaporates, what mass of NaCl will remain?

# PRACTICE HINT

Remember to check that any solution volumes are converted to liters before you begin calculations that involve molarity.

# Topic Link

Refer to the "Stoichiometry" chapter for a discussion of stoichiometric calculations.

# **Using Molarity in Stoichiometric Calculations**

There are many instances in which solutions of known molarity are used in chemical reactions in the laboratory. Instead of starting with a known mass of reactants or with a desired mass of product, the process involves a solution of known molarity. The substances are measured out by volume, instead of being weighed on a balance. An example of such an application in stoichiometry is shown in **Sample Problem C**.

# SAMPLE PROBLEM C

# **Solution Stoichiometry**

What volume (in milliliters) of a 0.500 M solution of copper(II) sulfate,  $CuSO_4$ , is needed to react with an excess of aluminum to provide 11.0 g of copper?

# 1 Gather information.

[CuSO<sub>4</sub>] = 0.500 M mass of product = 11.0 g Cu solution volume = ? L

# 2 Plan your work.

Write the balanced chemical equation for the reaction:

$$3CuSO_4(aq) + 2Al(s) \longrightarrow 3Cu(s) + Al_2(SO_4)_3(aq)$$

Look up the molar mass of Cu:

molar mass of Cu = 63.55 g/mol

Convert the mass of Cu to moles, and then use the mole ratio of CuSO<sub>4</sub>:Cu from the balanced chemical equation to determine the number of moles of CuSO<sub>4</sub> needed. The moles of CuSO<sub>4</sub> can be converted into volume of solution using the reciprocal of molarity.

$$g \operatorname{Cu} \times \frac{1 \operatorname{mol} \operatorname{Cu}}{g \operatorname{Cu}} \times \frac{\operatorname{mol} \operatorname{CuSO}_4}{\operatorname{mol} \operatorname{Cu}} \times \frac{L \operatorname{solution}}{\operatorname{mol} \operatorname{CuSO}_4} = L \operatorname{CuSO}_4$$

# **3** Calculate.

Substitute the values given:

$$11.0 \text{ g-Cu} \times \frac{1 \text{ mol-Cu}}{63.55 \text{ g-Cu}} \times \frac{3 \text{ mol-CuSO}_4}{3 \text{ mol-Cu}} \times \frac{1 \text{ L-solution}}{0.500 \text{ mol-CuSO}_4} \times \frac{1000 \text{ mL solution}}{1 \text{ L-solution}} = 346 \text{ mL CuSO}_4 \text{ solution}$$

# **4** Verify your results.

Work backwards. A volume of 0.346 L of a 0.500 M CuSO<sub>4</sub> solution contains 0.173 mol CuSO<sub>4</sub> (0.346 L × 0.500 M = 0.173 mol). A 0.173 mol sample of CuSO<sub>4</sub> contains 0.173 mol Cu, which has a mass of 11.0 g, so the answer is correct.

# **PRACTICE HINT**

As in all stoichiometry problems, the mole ratio is the key. In solution stoichoimetry, molarity provides the bridge between volume of solution and amount of solute.

# PRACTICE

- Commercial hydrochloric acid, HCl, is 12.0 molar. Calculate the mass of HCl in 250.0 mL of the solution.
- 2 An excess of zinc is added to 125 mL of 0.100 M HCl solution. What mass of zinc chloride is formed?

 $Zn + 2HCl \longrightarrow ZnCl_2 + H_2$ 

3 Yellow CdS pigment is prepared by reacting ammonium sulfide with cadmium nitrate. What mass of CdS can be prepared by mixing 2.50 L of a 1.25 M Cd(NO<sub>3</sub>)<sub>2</sub> solution with an excess of (NH<sub>4</sub>)<sub>2</sub>S?

 $Cd(NO_3)_2(aq) + (NH_4)_2S(aq) \longrightarrow CdS(s) + 2NH_4NO_3(aq)$ 



# **2** Section Review

# **UNDERSTANDING KEY IDEAS**

- **1.** Why did chemists develop the concept of molarity?
- **2.** In what units is molarity expressed?
- **3.** Describe in your own words how to prepare 100.0 mL of a 0.85 M solution of sodium chloride.
- **4.** If you dissolve 2.00 mol KI in 1.00 L of water, will you get a 2.00 M solution? Explain your answer.

# **PRACTICE PROBLEMS**

- **5.** A sample of 400.0 g of water is found to contain 175 mg Cd. What is this concentration in parts per million?
- 6. If  $1.63 \times 10^{-4}$  g of helium dissolves in 100.0 g of water, what is the concentration in parts per million?
- **7.** A standard solution of NaOH is 1.000 M. What mass of NaOH is present in 100.0 mL of the solution?
- **8.** A 32 g sample of LiCl is dissolved in water to form 655 mL of solution. What is the molarity of the solution?

- **9.** Most household bleach contains sodium hypochlorite, NaOCl. A 2.84 L bottle contains 177 g NaOCl. What is the molarity of the solution?
- **10.** What mass of AgNO<sub>3</sub> is needed to prepare 250.0 mL of a 0.125 M solution?
- Calcium phosphate used in fertilizers can be made in the reaction described by the following equation:

 $2H_3PO_4(aq) + 3Ca(OH)_2(aq) \longrightarrow$  $Ca_3(PO_4)_2(s) + 6H_2O(aq)$ 

What mass in grams of each product would be formed if 7.5 L of 5.00 M phosphoric acid reacted with an excess of calcium hydroxide?

# **CRITICAL THINKING**

- **12.** You have 1 L of 1 M NaCl, and 1 L of 1 M KCl. Which solution has the greater mass of solute?
- 13. Under what circumstances might it be easier to express solution concentrations in terms of molarity? in terms of parts per million?
- 14. One solution contains 55 g NaCl per liter, and another contains 55 g KCl per liter. Which solution has the higher molarity? How can you tell?

# S E C T I O N



# **Key Terms**

- solubility
- miscible
- immiscible
- dissociation
- hydration
- saturated solution
- unsaturated solution
- supersaturated solution
- solubility equilibrium
- Henry's law

#### solubility

the ability of one substance to dissolve into another at a given temperature and pressure; expressed in terms of the amount of solute that will dissolve in a given amount of solvent to produce a saturated solution



### Figure 8

**a** The most common form of vitamin C is ascorbic acid, which is shown here.

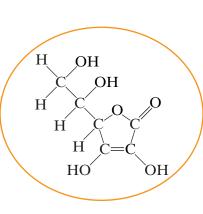
# OBJECTIVES

- **Identify** applications of solubility principles, and relate them to polarity and intermolecular forces.
- **Explain** what happens at the particle level when a solid compound dissolves in a liquid.
- **Predict** the solubility of an ionic compound by using a solubility table.
- **Describe** solutions in terms of their degree of saturation.
- **Describe** factors involved in the solubility of gases in liquids.

# **Solubility and Polarity**

Some pairs of liquids form a solution when they are mixed. For example, any amount of ethylene glycol, a common antifreeze, mixes with any amount of water to form antifreeze solutions in radiators. These two compounds are both very polar and have 100% **solubility** with each other.

Oils, such as cooking oil, do not mix with water. An oil is nonpolar, and water is polar. However, paint thinner is soluble with the oil in oil-based paints. Both the paint and paint thinner are nonpolar. Polar compounds tend to dissolve in other polar compounds, and nonpolar compounds tend to dissolve in other nonpolar compounds.



**b** Because ascorbic acid is polar, it is very soluble in water but insoluble in fats and oils.



**c** Lemons, oranges, grapefruits, and limes are good sources of vitamin C.

# Vitamin C Is a Water-Soluble Vitamin

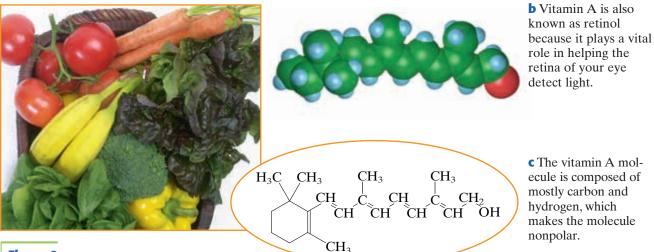
The human body cannot make its own vitamin C; it must be obtained from external sources. Vitamin C also cannot be stored in the body. The disease scurvy, caused by a lack of vitamin C, has always been a threat to people with a limited diet. In 1747, Dr. James Lind studied the effect of diet on sailors who had scurvy. Those whose diet included citrus fruits recovered. In 1795, long before people knew that citrus fruits were rich in vitamin C, the British navy began to distribute lime juice during long sea voyages. For this reason, British sailors were often called "limeys."

Vitamin C was isolated and identified in the early 1930s by American chemists. The most important function of vitamin C is in the synthesis of collagen, a protein that makes up tendons and that enables muscle movements. **Figure 8** on the previous page shows that vitamin C has several –OH groups. These –OH groups form strong hydrogen bonds with the –OH groups in water, so vitamin C is very soluble in water. At room temperature, 33 g of vitamin C will dissolve in 100 g of water. Any excess in the diet is quickly eliminated by the kidneys. It is almost impossible to overdose on vitamin C.

# Vitamin A Is a Fat-Soluble Vitamin

Vitamin A also must be obtained in food, especially yellow vegetables. It has many functions in the body, and is essential for good vision. Vitamin A is also needed for the respiratory tract, skin, and for normal growth of bones. Fortunately, vitamin A is fairly abundant in foods.

Vitamin A has a long, nonpolar carbon-hydrogen chain, as shown in **Figure 9.** Consequently, it has very low solubility in water. Its nonpolarity makes it very soluble in fats and oils, which are also nonpolar. Any excess of vitamin A in the diet builds up in body fat and is not easily eliminated from the body. So much can accumulate in fat that the amount of vitamin A may become toxic. So, as with other fat-soluble vitamins, it is possible to take too much vitamin A.



#### **Figure 9**

**a** Sources of vitamin A include dark green leafy vegetables, carrots, broccoli, tomatoes, and egg yolks.





#### Figure 10

**a** The nonpolar hydrocarbons in paint dissolve in the nonpolar oil in the paint thinner.

**b** Oil and water do not mix because oil is nonpolar and water is very polar.

# The Rule Is "Like Dissolves Like"

In nonpolar molecules, such as vitamin A, London forces are the only forces of attraction between molecules. When nonpolar molecules are mixed with other nonpolar molecule, the intermolecular forces of the molecules easily match. Thus, nonpolar molecules are generally soluble with each other, as shown in **Figure 10a.** This is one part of the rule "like dissolves like": liquids that are completely soluble with each other are described as being **miscible** in each other.

If molecules are sufficiently polar, there is an additional electrical force pulling them toward each other. The negative partial charge on one side of a polar molecule attracts the positive partial charge on the other side of the next polar molecule. If you add polar molecules to other polar molecules, such as water, the attraction between the two is strong. An example is vitamin C dissolving in water. This is another part of the rule "like dissolves like": polar molecules dissolve other polar molecules.

However, if you try to mix oil and water, the nonpolar oil molecules do not mix with the polar water molecules. The two liquids are **immiscible**. They form two layers, as shown in **Figure 10b**. The polar water molecules attract each other, so they cannot be pushed apart by the nonpolar oil molecules to form a solution.

Miscibility can be difficult to determine for some substances. Ethyl alcohol,  $CH_3CH_2OH$ , is sufficiently polar to be completely miscible with water. But the alcohol octanol,  $CH_3CH_2CH_2CH_2CH_2CH_2CH_2CH_2OH$ , has a long nonpolar tail which causes it to be only slightly soluble in water.

#### miscible

describes two or more liquids that are able to dissolve into each other in various proportions

# Topic Link

Refer to the "States of Matter and Intermolecular Forces" chapter for a discussion of intermolecular forces.

#### immiscible

describes two or more liquids that do not mix with each other

# **Solubilities of Solid Compounds**

Even two polar liquids placed in the same container may not dissolve in each other rapidly. Their strong intermolecular forces can only act on nearby molecules—not between molecules at the top of the container and those at the bottom.

The speed of the process can be increased by shaking the mixture. This action breaks the two liquids into small droplets and thereby increases the amount of contact between the surfaces of the liquids. This process works because the only place that dissolving can occur is at the surface between the two liquids, where the different molecules are near each other.

Similarly, in considering the solubility of solids in liquids, the only place where dissolution can occur is at the surface of the solid particles. The solid must be broken into smaller particles and then into molecules or ions, which can form a solution with the solvent molecules.


# **Greater Surface Area Speeds Up the Dissolving Process**

As the discussion above indicated, the only place where dissolving can take place is at the surfaces where solute and solvent molecules are in contact. So if a solid has been broken into small particles, the surface area is much greater and the rate of the dissolving process is increased.

This is illustrated in **Figure 11.** The sugar granules dissolve more quickly than the sugar cubes. Because the sugar granules have more surface area, more of their molecules are directly exposed to the solvent and the dissolving process takes place faster. In the case of sugar cubes, most of the sugar molecules are inside the cubes and cannot dissolve until after the molecules at the outside of the cubes are dissolved.

### Figure 11

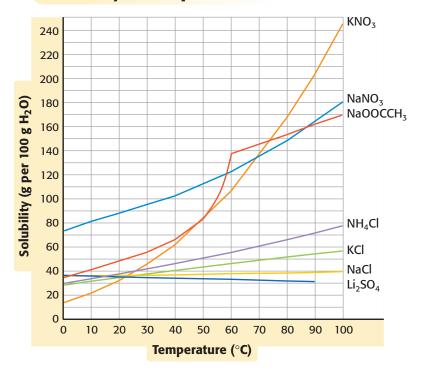
Sugar granules dissolve in water more quickly than sugar cubes, because sugar granules have more surface area than sugar cubes.



### Figure 12

The effect of temperature on the solubility of some ionic solids is graphed here.





# Solubilities of Solids Generally Increase with Temperature

Another way to make most solids dissolve more and faster is to increase the temperature. Increasing the temperature is effective because, in general, solvent molecules with greater kinetic energy can dissolve more solute particles. **Figure 12** shows how an increase in temperature affects the solubility of several ionic compounds. In most cases, such as in the case of KNO<sub>3</sub>, the solubility increases with temperature. However, temperature has little effect on the solubility of NaCl. The solubility of  $Li_2SO_4$  actually decreases slightly as temperature increases.

# Both Enthalpy and Entropy Affect the Solubility of Salts

Until now, we have not made a distinction between the dissolving process of a covalent solid, such as sugar, and that of an ionic solid, such as table salt. Surface area and temperature affect both covalent and ionic solids. However, the dissolving of an ionic compound involves a unique factor: the separation of ions from the lattice into individual dissolved ions. This process, called **dissociation**, can be represented as an equation.

$$\operatorname{NaCl}(s) \longrightarrow \operatorname{Na}^+(aq) + \operatorname{Cl}^-(aq)$$

If water is the solvent, as above, dissociation involves **hydration**, the surrounding of the dissociated ions by water molecules.

The actual process of dissociation, however, is more complex. It takes a large amount of energy to separate the ions. The separation requires a large positive enthalpy change,  $\Delta H$ . The polar ends of the water molecules approach the ions and release energy, and this  $\Delta H$  is very negative. The  $\Delta H$  changes nearly cancel.

# Topic Link

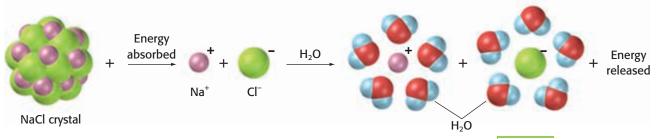
Refer to the "Causes of Change" chapter for a discussion of enthalpy and entropy.

#### dissociation

the separating of a molecule into simpler molecules, atoms, radicals, or ions

#### hydration

the strong affinity of water molecules for particles of dissolved or suspended substances that causes electrolytic dissociation



Entropy increases as the ions are scattered throughout the solution. On the other hand, there is a large decrease in entropy as the water molecules are structured around the ions. Smaller ions, such as the  $Na^+$  ions in **Figure 13**, have a greater decrease in entropy than larger ions. The net result of all of the enthalpy and entropy changes that accompany the dissolving process determines the solubility of an ionic solid.

# **Solubilities of Ionic Compounds**

Solubilities are difficult to predict because of the many factors involved, so they must be measured experimentally. From experimental results of ionic solubilities in water, some patterns emerge, as shown in **Table 2**. Categories such as *soluble* and *insoluble* can be useful in many cases. The solubility of  $Ba(OH)_2$  is 3.5 g per 100 g of water. It is described as slightly soluble. However, most substances are, at least to some extent, soluble in everything else. Even glass is very slightly soluble in water. In some delicate measurements, glass cannot be used as a container.

Table 2         Solubility Rules for Some Common Ionic Compounds			
Compounds containing these ions are soluble in water:			
<b>Acetates,</b> $CH_3CO_2^-$ , except that of $Fe^{3+}$			
Alkali metals (Group 1), except LiF			
Ammonium, NH <sub>4</sub> <sup>+</sup>			
<b>Bromides,</b> $Br^-$ , except those of $Ag^+$ , $Pb^{2+}$ , and $Hg_2^{2+}$			
<b>Chlorides,</b> $Cl^-$ , except those of $Ag^+$ , $Pb^{2+}$ , and $Hg_2^{2+}$			
Nitrates, NO <sub>3</sub>			
Sulfates, $SO_4^{2-}$ , except those of $Ca^{2+}$ , $Sr^{2+}$ , $Ba^{2+}$ , $Pb^{2+}$ , and $Hg_2^{2+}$			
Compounds containing these ions are insoluble in water:			
<b>Carbonates,</b> $CO_3^{2-}$ , except those of Group 1 and $NH_4^+$			
<b>Chromates,</b> $CrO_4^{2-}$ , except those of Group 1 and $NH_4^+$			
Hydroxides, OH <sup>-</sup> , except those of Group 1			
<b>Oxides,</b> $O^{2-}$ , except those of Group 1, $Ca^{2+}$ , $Sr^{2+}$ , and $Ba^{2+}$ (which form hydroxides)			
<b>Phosphates,</b> $PO_4^{3-}$ , except those of Group 1 and $NH_4^+$			
Sulfides, $S^{2-}$ , except those of Group 1, $Mg^{2+}$ , $Ca^{2+}$ , $Ba^{2+}$ , and $NH_4^+$			

For a more detailed solubility table, see Appendix A.

# Figure 13

Individual ions are separated from the solid lattice by absorbed energy before they are hydrated by water molecules. Energy is released when hydrated ions are removed from the lattice.

#### Figure 14

**a** When a solution is saturated, additional solute added to the solvent will remain undissolved.



**b** As long as a solution is unsaturated, more solute can be added to the solvent and be dissolved.

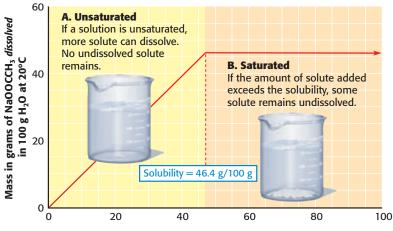
# **Saturation**

If you look in a chemistry handbook, or check the table in Appendix A, you will find that the solubility of potassium chloride, KCl, is 23.8 grams per 100 grams of water, at 20°C. This suggests some sort of limit.

When the maximum amount of solute, such as the 23.8 g of KCl mentioned above, is dissolved in a solution, the solution is said to be a **saturated solution.** As shown in **Figure 14a**, if a solution is saturated, any additional solute that is added collects at the bottom of the container. If more solute can be added to a solution and dissolve, as in **Figure 14b**, the solution is considered to be an **unsaturated solution**. **Figure 15** illustrates the relationship between solute added and solute dissolved.

The amount of solute that can dissolve depends on the forces between the solute particles and on forces between the solute particles and the solvent particles. When a solute is placed in contact with a solvent, molecules or ions of solute dissolve into the solvent. As soon as this happens, these same dissolved ions or molecules are capable of rejoining the undissolved solute. As the concentration of solute increases, the rate of return to the solute increases.





Mass in grams of NaOOCCH<sub>3</sub> added to 100 g H<sub>2</sub>O at 20°C

#### saturated solution

a solution that cannot dissolve any more solute under the given conditions

#### unsaturated solution

a solution that contains less solute than a saturated solution and that is able to dissolve additional solute

#### Figure 15

This graph shows the masses of solute that can be dissolved before saturation is reached. Any additional solute added beyond this point will remain undissolved.

# **Solubility Can Be Exceeded**

In a saturated solution, some excess solute remains undissolved, and the mass that dissolves is equal to the solubility value for that temperature. Under special conditions, **supersaturated solutions** can also exist. Super-saturated solutions have more solute dissolved than the solubility indicates would normally be possible, but only as long as there is no excess undissolved solute remaining.

Supersaturation is the reason why hand warmers, such as those shown in **Figure 16**, work. Inside the plastic pack, 60 g of sodium acetate, NaOOCCH<sub>3</sub>, has been combined with 100 mL of water. This amount of sodium acetate is more than the amount that can dissolve in 100 mL of water at 20°C. As shown in **Figure 12**, only about 48 g NaOOCCH<sub>3</sub> can dissolve in 100 mL of water. When the solution is heated to 100°C, all of it dissolves, as shown in **Figure 16a**. When the solution is allowed to cool to 20°C, crystals of solute should form. **Figure 16b** shows that crystals do not form. Instead, the solution becomes supersaturated. However, if you disturb the cooled solution by clicking the disk in the center of the pack, crystallization immediately occurs, as shown in **Figure 16c**. The recrystallization of sodium acetate is exothermic, so its reappearance in **Figure 16c** releases heat.

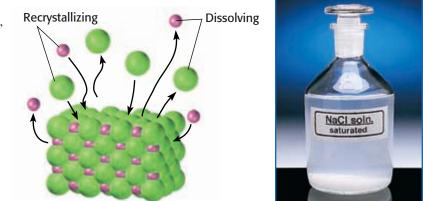
#### supersaturated solution

a solution holding more dissolved solute than what is required to reach equilibrium at a given temperature



# Figure 17

In a saturated solution, the solute is recrystallizing at the same rate that it is dissolving.




# Saturation Occurs at a Point of Solubility equilibrium

In a saturated solution, solute particles are dissolving and recrystallizing at the same rate. It is a state of *dynamic equilibrium*. There is constant exchange, yet there is no net change.

When the amount of solute added to a solvent has reached its solubility limit, it is understood that the particles of solute in solution are in dynamic equilibrium with excess solute. This is illustrated in **Figure 17**. Na<sup>+</sup> ions and Cl<sup>-</sup> ions are leaving the solid surface at the same rate as ions are also returning to the pile of excess solute at the bottom. These ions are considered to be in **solubility equilibrium**.

# **Gases Can Dissolve in Liquids**

When you first look at an unopened bottle of soda, you see very few bubbles. The liquid is homogeneous, as shown in **Figure 18a**. But when you open the bottle, you can hear gas escaping. Then you see many bubbles rising in the liquid, as pictured in **Figure 18b**. You probably know that the bubbles from soda are carbon dioxide, CO<sub>2</sub>.



#### solubility equilibrium

the physical state in which the opposing processes of dissolution and crystallization of a solute occur at equal rates

# **Gas Solubility Depends on Pressure and Temperature**

Because a gas escapes when you open the bottle, you know that there is gaseous carbon dioxide present above the solution. Eventually, almost all the gas escapes when the bottle is opened to the atmosphere. Why?

In a gas, there is low attraction between the molecules. Likewise, there is usually little attraction between molecules of a gas and molecules of a liquid solvent. **Henry's law** states that the solubility of a gas increases as the partial pressure of the gas on the surface of the liquid increases.

At the high pressure of  $CO_2$  in the unopened can, the gaseous  $CO_2$  is in equilibrium with the dissolved gas. Therefore, the solution is saturated. When the bottle is opened and the pressure is released, the solubility decreases, and  $CO_2$  bubbles escape. Finally, the dissolved  $CO_2$  comes to equilibrium with the carbon dioxide in the air. The solution is saturated, but at this lower pressure, it is at a much lower concentration.

Temperature also affects gas solubility. After the soda bottle is open and becomes warm, the soda forms fewer bubbles and tastes flat. Even if you compare the taste of a newly opened warm soda with that of a newly opened cold soda, you will find that the warm soda will taste somewhat flat. Warm soda tastes flat because there is less  $CO_2$  dissolved in it. Gases are less soluble in a liquid of higher temperature because the increased molecular motion in the solution allows gas molecules to escape their loose association with the solvent molecules.

#### Henry's law

the law that states that at constant temperature, the solubility of a gas in a liquid is directly proportional to the partial pressure of the gas on the surface of the liquid

# **Topic Link**

Refer to the "Gases" chapter for a definition and discussion of partial pressure.

# **3** Section Review

# **UNDERSTANDING KEY IDEAS**

- **1.** Why is it possible to overdose on Vitamin A, but not on Vitamin C?
- 2. Why is ethanol miscible in water?
- **3.** Why do sugar cubes dissolve more slowly than granulated sugar?
- **4.** What factors are involved in determining the solubility of an ionic salt?
- **5.** Would the compound MgSO<sub>4</sub> be considered soluble in water?
- **6.** Would the compound PbS be considered soluble in water?
- You keep adding sugar to a cold cup of coffee and stirring the coffee. Finally, solid sugar remains on the bottom of the cup. Explain why no more sugar dissolves.

**8.** What is the relation between supersaturation and the hand warmer in **Figure 16**?

# **CRITICAL THINKING**

- **9.** Ethylene glycol is represented by the formula HOCH<sub>2</sub>CH<sub>2</sub>OH. Is it likely to be soluble in water? in paint thinner? Explain your answer.
- 10. A solution of BaCl<sub>2</sub> is added to a solution of AgNO<sub>3</sub>. Use Table 2 to decide what reaction happens, and write a balanced equation.
- 11. Suppose a salt, when dissolving, has a positive  $\Delta H$  and a negative  $\Delta S$ . Is the solubility of the salt low or high?
- 12. A commercial "fizz saver" pumps helium under pressure into a soda bottle to keep gas from escaping. Will this keep  $CO_2$  in the soda bottle? Explain your answer.

# S E C T I O N



# **Physical Properties of Solutions**

# **Key Terms**

- conductivity
- electrolyte
- nonelectrolyte
- hydronium ion
- colligative property
- surfactant
- detergent
- soap
- emulsion

#### conductivity

the ability to conduct an electric current

#### electrolyte

a substance that dissolves in water to give a solution that conducts an electric current

# **O**BJECTIVES

- **Distinguish** between nonelectrolytes, weak electrolytes, and strong electrolytes.
- **Describe** how a solute affects the freezing point and boiling point of a solution.
- **Explain** how a surfactant stabilizes oil-in-water emulsions.

# **Electrical Conductivity in Solutions**

Some substances conduct electricity and some cannot. The **conductivity** of a substance depends on whether it contains charged particles, and these particles must be able to move. Electrons move freely within a metal, thus allowing it to conduct electricity. Solid NaCl contains ions, but they cannot move, so solid NaCl is a nonconductor by itself. But an aqueous solution of ionic compounds such as NaCl contains charged ions, which can move about. Solutions of ionic compounds conduct electricity. Pure water does not conduct electricity.

# **Electrolytes Provide Ions in Solution**

An **electrolyte** is a substance that dissolves in a liquid solvent and provides ions that conduct electricity. For example, sports drinks such as the one pictured in **Figure 19** contain electrolytes that your body needs replenished after strenuous physical activity. Electrolytes are considered to belong to one of two classes depending on their tendency to dissociate.

### Figure 19

A sports drink not only supplies water but also supplies electrolytes.



*Strong electrolytes* completely dissociate into ions and conduct electricity well. *Weak electrolytes* provide few ions in solution. Therefore, even in high concentrations, solutions of weak electrolytes conduct electricity weakly. Ionic compounds are usually strong electrolytes. Covalent compounds may be strong electrolytes, weak electrolytes, or nonconductors.

# **Electrical Conductivities Span a Wide Range**

As shown in **Figure 20**, the extent to which electrolytes dissociate into ions is indicated by the conductivity of their solutions. The apparatus shown has a light bulb attached to a battery, and there is a gap in the circuit between two electrodes. The electrodes are dipped in a solution. If the solution conducts electricity, the circuit is completed and the bulb lights. The amount of current that can be carried depends on the concentration of ions in the solution. A solution of a strong electrolyte has a high concentration of ions, so the bulb lights up brightly. A solution of a weak electrolyte has a low concentration of ions, so the bulb lights up dimly.

Virtually all of a strong electrolyte dissociates as it dissolves in a solvent. Sodium chloride, for example, ionizes completely in solution:

$$\operatorname{NaCl}(s) \longrightarrow \operatorname{Na}^+(aq) + \operatorname{Cl}^-(aq)$$

The ions in solution can move about. NaCl is a strong electrolyte, and a solution of NaCl can conduct electricity. The sugar sucrose, on the other hand, does not ionize at all in solution. It is a **nonelectrolyte**, and does not conduct electricity.

Acetic acid solution



#### nonelectrolyte


a liquid or solid substance that does not alow the flow of an electric current, either in solution or in its pure state, such as water or sucrose

#### Figure 20

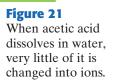
Sodium chloride solution

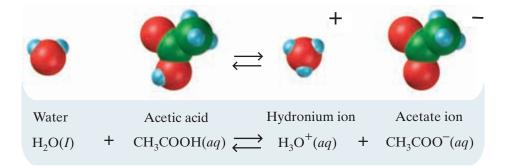
All four solutions have the same concentration. The brightness of the bulb indicates the degree of conduction and the degree of dissociation (ionization).

#### Hydrochloric acid solution



**Sucrose solution** 





#### hydronium ion

an ion consisting of a proton combined with a molecule of water;  $H_3 O^+$ 

Acids react with water to form the **hydronium ion**,  $H_3O^+$ . The reaction of acetic acid with water is shown in Figure 21. Acetic acid is a weak electrolyte. In water, only about 1% of acetic acid molecules ionize.

Hydrogen chloride dissolves in water to form a strongly conducting solution called *hydrochloric acid*. Hydrogen chloride is a strong electrolyte because it ionizes completely, as shown by the following equation:

 $HCl(g) + H_2O(l) \longrightarrow H_3O^+(aq) + Cl^-(aq)$ 

Keep in mind that the use of the terms *strong* and *weak* have nothing to do with concentration. The term *strong* means that the substance provides a high *proportion* of ions in solution. Hydrochloric acid is a strong electrolyte at any concentration.

# **Tap Water Conducts Electricity**

Have you wondered why you are warned not to use electrical appliances when you are near water? Have you wondered why you are also warned not to go swimming when a thunderstorm is near? The reason is because of the electrolytes in the water. Sea water, as shown in **Figure 22**, also conducts electricity.



Figure 22

The electricity from lightning is conducted through groundwater, ponds, or ocean water, which all contain electrolytes. If you collect rainwater in a relatively unpolluted area, you will discover that the rainwater is essentially a nonconductor of electricity. A small concentration of carbonic acid from the carbon dioxide in the air added to the rainwater causes the rain water to be a weak conductor. Pure rainwater conducts almost as poorly as distilled water. However, most of the water we use comes from wells, lakes, or rivers. This water has been in contact with soil and rocks, which contain ionic compounds that dissolve in the water. Consequently, tap water conducts electricity. The conduction is not high, but the water can conduct enough current to stop a person's heart. So, for example, a person should not use an electrical appliance when in the bathtub or shower.

You should also not seek shelter under a tree during a thunderstorm. The tree not only sticks up like a lightning rod, but the sap in the tree also contains electrolytes, and conducts the electricity. Lightning finds a path to the ground through the trunk of the tree.

# **Colligative Properties**

A solution made by dissolving a solute in a liquid, such as adding sulfuric acid to water, has particular chemical properties that the solvent alone did not have. The *physical properties* of water, such as how well the water mixes with other compounds, are also changed when substances dissolve in it.

As shown in **Figure 23**, salt can be added to icy sidewalks to melt the ice. The salt actually lowers the freezing point of water. Therefore, ice is able to melt at a lower temperature than it normally would. This change is called *freezing-point depression*. Nonvolatile solutes such as salt also increase the boiling point of a solvent. This change is called *boiling-point elevation*. For example, glycol in a car's radiator increases the boiling point of water in the radiator, which prevents overheating. It also lowers the freezing point, preventing freezing in cold weather.



#### Figure 23

Dissolved salt lowers the freezing point of water, causing it to melt at a lower temperature than it normally would.

#### colligative property

a property of a substance or system that is determined by the number of particles present in the system but independent of the properties of the particles themselves.

#### Figure 24

Colligative properties depend on the concentration of solute particles. Equal amounts in moles of sugar, table salt, and calcium chloride affect the solvent in different degrees because of the different numbers of particles they form when dissolved.

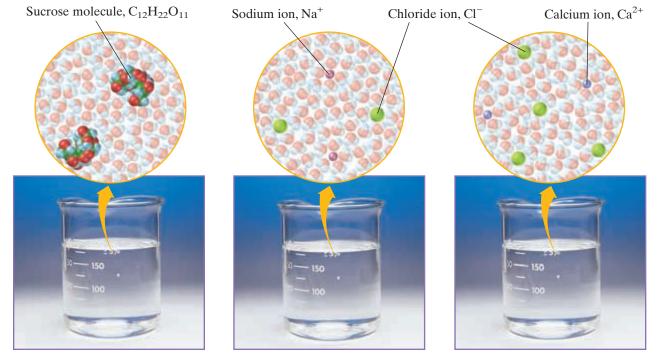
# **Only the Concentration of Dissolved Particles Is Important**

Any physical effect of the solute on the solvent is a **colligative property.** The lowering of the freezing point and the raising of the boiling point are examples of colligative properties. Only nonvolatile solutes have predictable effects on boiling point, but besides that requirement, the identity of the solute is relatively unimportant.

Any solute, whether an electrolyte or a nonelectrolyte, contributes to the colligative properties of the solvent. The degree of the effect depends on the concentration of solute particles (either molecules or ions) in a certain mass of solvent. The greater the particle concentration is, the greater the boiling-point elevation or the freezing-point depression is. For example, based on the number of moles of solute particles, 1 mol of sodium chloride, NaCl, is expected to give twice the amount of change as 1 mol of sucrose,  $C_{12}H_{22}O_{11}$ . This result occurs because NaCl dissolves to give two moles of particles per mole, and sucrose dissolves to give only one. Likewise, 1 mol of calcium chloride,  $CaCl_2$ , has about three times the effect as 1 mol of sucrose because  $CaCl_2$  dissolves to give three dissolved particles per mole. The following equations illustrate the logic.

$C_{12}H_{22}O_{11}(s) \longrightarrow C_{12}H_{22}O_{11}(aq)$	(1 dissolved particle)
$\operatorname{NaCl}(s) \longrightarrow \operatorname{Na}^+(aq) + \operatorname{Cl}^-(aq)$	(2 dissolved particles)
$\operatorname{CaCl}_2(s) \longrightarrow \operatorname{Ca}^{2+}(aq) + 2\operatorname{Cl}^-(aq)$	(3 dissolved particles)

**Figure 24,** below, illustrates the differing numbers of solute particles generated by equal concentrations of each compound in solution.



1.3 M Sodium chloride solution

1.3 M Calcium chloride solution

**1.3 M Sucrose solution** 

# **Dissolved Solutes Lower the Vapor Pressure of the Solvent**

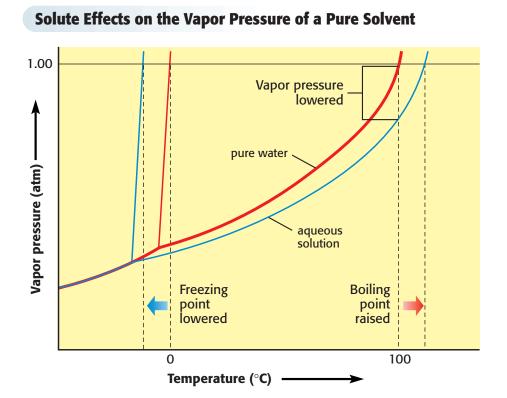
Colligative properties are all caused by a decrease in the vapor pressure of the solvent. Recall that all gases exert pressure, and vapor pressure is the pressure exerted by the vapor in equilibrium with its liquid state at a given temperature. The effect of a dissolved solute on the vapor pressure of a solvent can be understood when you consider the number of solvent particles in a solution. A solution has fewer solvent particles per volume than the pure solvent has, so fewer solvent particles are available to vaporize. Vapor pressure will therefore be decreased in proportion to the number of solute particles.

**Figure 25** illustrates the difference between water's boiling point and freezing point (red lines), and the boiling point and freezing point of an aqueous solution (blue lines). Recall that the boiling point of a liquid is the temperature at which the liquid's vapor pressure is equal to the atmospheric pressure above the liquid. Because the vapor pressure of the water is lowered by the addition of a nonvolatile solute, the solution must be heated to a higher temperature for its vapor pressure to reach atmospheric pressure, at which point the solution boils.

The freezing point is the temperature at which water and ice are in equilibrium. Ice has a vapor pressure that is indicated by the line down to the left in **Figure 25.** The freezing point of water is the temperature at which the vapor pressure of pure water and ice are equal. Because the vapor pressure of the solution is lower, the vapor pressure of the solution intersects the line for the vapor pressure of ice at a lower temperature. Ice and water in the solution are in equilibrium at a lower temperature. The freezing point of the solution is therefore lower than that of pure water.



Refer to the "States of Matter and Intermolecular Forces" chapter for a discussion of vapor pressure.



#### Figure 25

This is a modified phase diagram for pure water (red lines) and for an aqueous solution (blue lines). The addition of a solute has the effect of extending the range of the liquid phase.

# **Surfactants**


Have you ever tried to wash your hands when they were very dirty without using soap? You were probably not very successful. Perspiration contains water and oils. The water evaporates, but the oil remains behind and coats the dirt particles. Oil and water do not mix, so washing without soap does not clean very well. However, if you use soap, the cleaning process is much more successful. Why?

The action of scrubbing your skin breaks the oil into tiny droplets. Soap molecules contain long nonpolar hydrocarbon chains, which are soluble in the nonpolar oil. As shown in **Figure 26**, soap molecules also have negatively charged ends, which are soluble in the water just outside the oil droplet. The negatively charged droplets repel each other and are carried away from the skin, along with any dirt that was on your skin.

Soap belongs to a general class of substances called **surfactants.** A surfactant is a substance that concentrates at the interface between two phases, either the solid-liquid, liquid-liquid, or gas-liquid phase. A **detergent** is a surfactant that is used for cleaning purposes. Usually, when we speak of detergents, we are talking about *synthetic detergents*, substances that are not natural products. A **soap** is a particular type of detergent and one that is a natural product. Soaps are sodium or potassium salts of fatty acids with long hydrocarbon chains. The formula for a typical soap, sodium palmitate, is shown below.

# 

Soap is an emulsifying agent. An **emulsion** is made of colloid-sized droplets suspended in a liquid in which they would ordinarily be insoluble, unless stabilized by an *emulsifying agent*, such as a soap. Without an emulsifying agent, polar and nonpolar molecules remain separate, as pictured in **Figure 27** on the next page.



### surfactant

a compound that concentrates at the boundary surface between two immiscible phases, solidliquid, liquid-liquid, or liquid-gas

#### detergent

a water-soluble cleaner that can emulsify dirt and oil

### soap

a substance that is used as a cleaner and dissolves in water

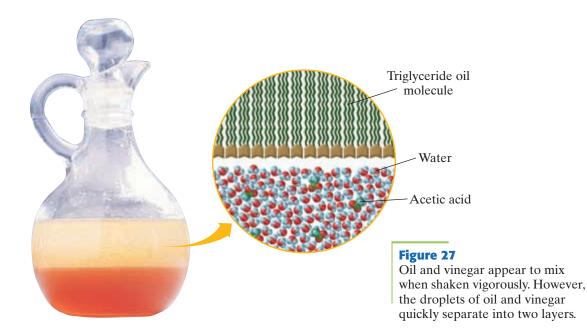
### emulsion

any mixture of two or more immiscible liquids in which one liquid is dispersed in the other

### Figure 26

When you wash with soap, you create an emulsion of oil droplets dispersed in water, and stabilized by the soap.





# Hard Water Limits Soap's Detergent Ability

Soaps are actually salts, although their physical properties are quite different from the salts you have studied so far. Like other salts, when dissolved, soaps form ions. Unlike other salts, the polyatomic anion of soap contains a long nonpolar part. It is this nonpolar hydrocarbon chain that is soluble with oils and dirt.

Soaps are not ideal cleansing agents because the salts of some of their anions are insoluble in water, especially salts of calcium, magnesium, and iron(II). Hard water has high concentrations of these cations, which react with anions such as the palmitate anion to form insoluble salts, such as the one shown in the following equation.

$$2C_{12}H_{25}COO^{-}(aq) + Ca^{2+}(aq) \longrightarrow (C_{12}H_{25}COO)_2Ca(s)$$

This is the type of substance responsible for bathtub rings. Before synthetic detergents were introduced for shampoos, some of the scum left over from soap would remain in people's hair after they washed it with soap. People would have to rinse their hair with vinegar to wash out the solid salts left over from the soap.

# **Synthetic Detergents Outperform Soaps in Hard Water**

As noted above, soaps form precipitates when used in hard water. In the 1930s, chemists developed synthetic detergents as a substitute for soap to avoid this problem. Synthetic detergents can be used in hard water without forming precipitates. Today, almost all laundry products and shampoos contain synthetic detergents.

The early synthetic detergents were not biodegradable, gradually collected in the groundwater, and caused a serious pollution problem in some regions. Streams going over waterfalls developed huge mounds of soap suds. Most synthetic detergents are now made to biodegrade when they are disposed of.



### Figure 28

The structure of sodium laurate (top), a typical soap, is shown here. Sodium dodecylbenzene sulfonate (bottom), is a synthetic detergent. It does not form an insoluble precipitate in hard water.

 $\begin{array}{c} & O \\ H_3C \\ \hline CH_2 \\ C$  $H_3C \overset{CH_2}{\underset{}{\overset{}}CH_2} \overset{CH_2}{\underset{}} \overset{CH_2}{\underset{}$ SO<sub>2</sub>Na<sup>+</sup>

The basic structure of a synthetic detergent is the same as the structure of a soap. However, the long nonpolar tail of the detergent is connected to the salt of a sulfonic acid, –SOOOH, instead of the organic acid, –COOH. The difference between the structures of a synthetic detergent and soap is shown in **Figure 28**. The hexagon represents a six-carbon benzene ring, which is also nonpolar. The sulfonate group is negatively charged, just as the anionic group on a typical soap is. However, the sulfonate group does not form precipitates with magnesium, calcium, and iron(II) ions, which are found in hard water. The carboxylate anion, –COO<sup>–</sup>, reacts with hard water ions to form salts that come out of solution, but the sulfonate anion, –SOOO<sup>–</sup>, does not.

# Section Review

# **UNDERSTANDING KEY IDEAS**

- **1.** What carries an electric current through a solution?
- 2. Is sugar an electrolyte? Why or why not?
- **3.** How is a *weak electrolyte* different from a *strong electrolyte*?
- **4.** Why does tap water conduct electricity, whereas distilled water does not?
- **5.** What effect does a solute have on the boiling point of a solvent?
- **6.** Why does spreading salt on an icy sidewalk cause the ice to melt?
- **7.** What is the difference between the meaning of the terms *detergent* and *soap*?
- 8. What is hard water?

- **9.** What is an emulsion?
- **10.** What is an emulsifying agent?

# **CRITICAL THINKING**

- **11.** Will 1 mol of sugar have the same effect as 1 mol of table salt in lowering the freezing point of water? Explain.
- **12.** Suppose you were taking a bath in distilled water but were using soap. Should you still worry about electric shock?
- **13.** Are soap and synthetic detergents equally good as emulsifiers? Explain your answer.
- **14.** A water softener removes calcium and magnesium ions from water. Why does a softening agent improve the cleansing ability of soap?
- **15.** Why is soap described as a detergent? Why is it described as a surfactant?

# CHAPTER HIGHLIGHTS

### **KEY TERMS**

solution suspension solvent solute colloid

concentration molarity

solubility miscible immiscible dissociation hydration saturated solution unsaturated solution supersaturated solution solubility equilibrium Henry's law

conductivity electrolyte nonelectrolyte hydronium ion colligative property surfactant detergent soap emulsion

### KEY IDEAS

### **SECTION ONE** What Is a Solution?

- A solution is a homogeneous mixture of a solute dissolved in a solvent.
- Several methods can be used to separate the components in a mixture.

### **SECTION TWO** Concentration and Molarity

- Units of concentration express the ratio of solute to solution, or solute to solvent, that is present throughout a solution.
- Molarity is moles of solute per liter of solution.

### SECTION THREE Solubility and the Dissolving Process

- Whether substances dissolve in each other depends on their chemical nature, on temperature, and on their ability to form hydrogen bonds.
- In general, polar dissolves in polar, and nonpolar dissolves in nonpolar.
- Ionic solubility can be roughly predicted using a table of ionic solubilities.
- A saturated solution has the solute in equilibrium with excess solute. A supersaturated solution has more dissolved solute than the equilibrium amount.
- Pressure and temperature affect the solubility of gases.

### **SECTION FOUR** Physical Properties of Solutions

- Ions are mobile in solution, so ionic solutions conduct electricity.
- Colligative properties involve the number of solute particles in solution.
- Surfactants make oil and water miscible.

### **KEY SKILLS**

**Calculating Parts per Million** Sample Problem A p. 461 **Preparing 1.000 L of a 0.5000 M Solution** Skills Toolkit 1 p. 463 **Calculating Molarity** Skills Toolkit 2 p. 464 Sample Problem B p. 465 **Solution Stoichiometry** Sample Problem C p. 466



### **USING KEY TERMS**

- **1.** What happens to a suspension when it is allowed to stand over a period of time?
- **2.** If sugar is dissolved in water, which component is the solute, and which component is the solvent?
- **3.** Explain why milk is a colloid.
- 4. What ratio does molarity express?
- **5.** Of the following three substances, which two are miscible with one another: oil, water, and ethanol?
- **6.** One solution is made by dissolving sucrose in water. Another solution is made by dissolving NaCl in water. Which of these dissolving processes involves dissociation?
- **7.** What mass of ammonium chloride can be added to 100 g of water at 20°C before the solution becomes saturated? (See Figure 12.)
- **8.** If 20 g KCl is dissolved in 100 g of water at 20°C, is the solution unsaturated, saturated, or supersaturated? (See Figure 12.)
- **9.** Write a paragraph explaining what happens to an ionic salt in the following steps: it is dis-



solved in water, more of it than its solubility amount is added to the solution, the solution is heated, the solution is cooled to room temperature, and the solution is disturbed by adding more solute.

- **10.** State Henry's law in your own words.
- **11.** Give an example of a nonelectrolyte.

- **12.** What kind of mixture is soap able to form in order to make oil and water soluble?
- **13.** Name two colligative properties.
- **14.** What is the formula of a hydronium ion?

### **UNDERSTANDING KEY IDEAS**

### Solutions, Suspensions, and Colloids

- **15.** What is a solution? How does it differ from a colloid?
- **16.** What are the two components of a solution, and how do they relate to each other?
- **17.** Explain how distillation can be used to obtain drinking water from sea water.
- **18.** Explain how paper chromatography separates the components in a solution.
- **19.** List these mixtures in order of increasing particle size: muddy water, sugar water, sand in water, and milk.
- **20.** A few drops of milk are added to a glass of water, producing a cloudy mixture. The water is still cloudy after standing in the refrigerator for a week. What is this mixture called?

### **Concentration and Molarity**

- **21.** Name a unit of concentration commonly used to express small concentrations.
- **22.** State the following expression in words: [K<sub>3</sub>PO<sub>4</sub>]
- **23.** A solution of NaCl is 1 M. Why is the concentration of particles 2 M?

**24.** Describe how you would prepare 250.0 mL of a 0.500 M solution of NaCl by using apparatus found in a chemistry lab.

### **Solubility and the Dissolving Process**

- **25.** Explain why vitamin C is soluble in water.
- **26.** Explain why gasoline is insoluble in water.
- **27.** Why do small solid crystals dissolve in liquid more quickly than large crystals?
- **28.** Would ammonium chloride be considered soluble in water?
- **29.** Would the compound BaSO<sub>4</sub> be considered soluble in water?
- **30.** Would the compound K<sub>2</sub>O be considered soluble in water?
- **31.** Why does warmer liquid dissolve less gas than colder liquid?

### **Physical Properties of Solutions**

- **32.** A solution of salt in water conducts electricity, but a solution of sugar does not. Explain why.
- 33. A 1 M solution of NaCl in water has a freezing point that is 3.7°C lower than pure water. Estimate what the freezing point would be for a 1 M solution of CaCl<sub>2</sub>.
- **34.** Explain why soap is a surfactant, a detergent, and an emulsifying agent.
- **35.** Explain why acetic acid is considered a weak electrolyte and why HCl is considered a strong electrolyte.
- **36.** Draw a diagram of an oil droplet suspended in soapy water.

**PRACTICE PROBLEMS** 



### Sample Problem A Calculating Parts per Million

**37.** A saturated solution of PbCO<sub>3</sub> contains 0.00011 g PbCO<sub>3</sub> in 100 g of water. What is this concentration in parts per million?

- 38. Community water supplies usually contain 1.0 ppm of sodium fluoride. A particular water supply contains 0.0016 g of NaF in 1.60 L of water. Does it have enough NaF?
- 39. Most community water supplies have0.5 ppm of chlorine added for purification.What mass of chlorine must be added to100.0 L of water to achieve this level?
- **40.** A 12.5 kg sample of shark meat contained 22 mg of methyl mercury,  $CH_3Hg^+$ . Is this amount within the legal limit of 1.00 ppm of methyl mercury in meat?

### Sample Problem B Calculating Molarity

- **41.** If 15.55 g NaOH are dissolved in enough water to make a 500.0 mL solution, what is the molarity of the solution?
- **42.** A solution contains 32.7 g  $H_3PO_4$  in 455 mL of solution. Calculate its molarity.
- **43.** How many moles of AgNO<sub>3</sub> are needed to prepare 0.50 L of a 4.0 M solution?
- **44.** What is the molarity of a solution that contains 20.0 g NaOH in 2.00 L of solution?
- **45.** Calculate the molarity of a  $H_3PO_4$  solution of 6.66 g in 555 mL of solution.
- **46.** Calculate the mass of NaOH in 65.0 mL of 2.25 M solution.
- **47.** What mass of HCl is contained in 645 mL of 0.266 M solution?
- **48.** What is the molarity of a hydrochloric acid solution that contains 18.3 g HCl in 100.0 mL of solution?
- **49.** A saturated solution of NaCl contains 36 g NaCl in 114 mL of solution. What is the molarity of the solution?
- **50.** Calculate the mass of LiF in 100.0 mL of 0.100 M solution.
- **51.** How many grams of glucose,  $C_6H_{12}O_6$ , are in 255 mL of a 3.55 M solution?

### Sample Problem C Solution Stoichiometry

**52.** You mix 1.00 L of 2.00 M BaCl<sub>2</sub> with 1.00 L of 2.00 M AgNO<sub>3</sub>. What compounds remain in solution, and what are their concentrations?

 $BaCl_{2}(aq) + 2AgNO_{3}(aq) \rightarrow 2AgCl(s) + Ba(NO_{3})_{2}(aq)$ 

- 53. How many milliliters of 18.0 M H<sub>2</sub>SO<sub>4</sub> are required to react with 250 mL of 2.50 M Al(OH)<sub>3</sub> if the products are aluminum sulfate and water?
- **54.** If 75.0 mL of an AgNO<sub>3</sub> solution reacts with enough Cu to produce 0.250 g Ag by single displacement, what is the molarity of the initial AgNO<sub>3</sub> solution if  $Cu(NO_3)_2$  is the other product?

### **MIXED REVIEW**

- **55.** How many milliliters of 1.0 M AgNO<sub>3</sub> are needed to provide 168.88 g of pure AgNO<sub>3</sub>?
- **56.** What is the mass of potassium chromate, K<sub>2</sub>CrO<sub>4</sub>, in 20.0 mL of 6.0 M solution?
- **57.** Sodium ions in blood serum normally are 0.145 M. How many grams of sodium ions are in 10.0 mL of serum?
- **58.** A package of compounds used to achieve rehydration in sick patients contains 20.0 g of glucose,  $C_6H_{12}O_6$ . When this material is diluted to 1.00 L, what is the molarity of glucose?

### **CRITICAL THINKING**

- 59. Calcium phosphate, Ca<sub>3</sub>(PO<sub>4</sub>)<sub>2</sub>, is quite cheap and causes few pollution problems. Why is it not used to de-ice sidewalks? (Hint: See Table 2 in Section 3.)
- **60.** A calculation shows that a salt will have a negative  $\Delta H$  and a positive  $\Delta S$  when it dissolves. Is it actually soluble?
- **61.** Imagine you are a sailor who must wash in sea water. Which is better to use, soap or synthetic detergent? Why?

- **62.** Air pressure in an airplane cabin while in flight is significantly lower than at sea level. Explain in terms of Henry's law how this affects the speed at which a carbonated beverage, after opening, loses its fizz.
- **63.** Why would a substance that contains only ionic bonds not work as an emulsifying agent?

### **ALTERNATIVE ASSESSMENT**

- 64. Design a solubility experiment that would identify an unknown substance that is either CsCl, RbCl, LiCl, NH<sub>4</sub>Cl, KCl, or NaCl. (Hint: You will need a solubility versus temperature graph for each of the salts.) If your instructor approves your design, get a sample from the instructor, and perform your experiment.
- **65.** Many reagent chemicals used in the lab are sold in the form of concentrated aqueous solutions, as shown in the table below. Different volumes are diluted to 1.00 L to make less-concentrated solutions. Create a computer spreadsheet that will calculate the volume of concentrated reagent needed to make 1.00 L solutions of any molar concentration that you enter.

Reagent	Concentration (M)		
H <sub>2</sub> SO <sub>4</sub>	18.0		
HCI	12.1		
HNO <sub>3</sub>	16.0		
H <sub>3</sub> PO <sub>4</sub>	14.8		
СН₃СООН	17.4		
NH <sub>3</sub>	15.0		

### **CONCEPT MAPPING**

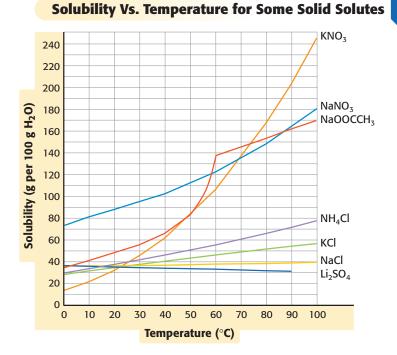


**66.** Use the following terms to create a concept map: *concentration, dissociates, electrical conductivity, solute,* and *solvent.* 

# FOCUS ON GRAPHING

Study the graph below, and answer the questions that follow. For help in interpreting graphs, see Appendix B, "Study Skills for Chemistry."

- **67.** What do the numbers on the *y*-axis represent?
- **68.** What does each curve on the graph represent?
- **69.** Are most of the substances represented on the graph more or less soluble at higher temperatures?
- **70.** Which salt is most soluble at 10°C? at 60°C? at 80°C?
- **71.** If you heat water to 80°C, what amount of NaCl could you dissolve in it as compared to water that is at 20°C?
- **72.** Which salt's solubility is most strongly affected by changes in temperature?



# TECHNOLOGY AND LEARNING

### 73. Graphing Calculator

### Predicting Solubility from Tabular Data

The graphing calculator can run a program that graphs solubility data. Given solubility measurements for KCl, you will use the data to predict its solubility at various temperatures.

**Go to Appendix C.** If you are using a TI-83 Plus, you can download the program and data sets and run the application as directed. Press the APPS key on your calculator, then choose the application CHEMAPPS. Press 3, then highlight ALL on the screen, press 1, then highlight LOAD and press 2 to load the data into your calculator. Press the keys 2nd and then QUIT, and then run the program SOLUBIL. For  $L_1$ , press 2nd and LIST, and choose TMP21. For  $L_2$ , press 2nd and LIST and choose SOL21.

If you are using another calculator, your teacher will provide you with keystrokes and data sets to use.

- **a.** At what temperature would you expect the solubility to be 48.9 g per 100 g  $H_2O$ ?
- **b.** At what temperature would you expect the solubility to be 35 g per 100 g  $H_2O$ ?
- **c.** What would you expect the solubility to be at a temperature of 100°C?

# **STANDARDIZED TEST PREP**



### **UNDERSTANDING CONCEPTS**

Directions (1-3): For each question, write on a separate sheet of paper the letter of the correct answer.

- 1 Which of the following types of compounds are **most** likely to be strong electrolytes?
  - **A.** covalent
  - **B.** ionic
  - **C.** nonpolar
  - **D.** polar

2 Why is acetic acid a weak electrolyte?

- **F.** It is miscible with water.
- **G.** It lowers the freezing point of water.
- **H.** It ionizes only slightly in aqueous solution.
- **I.** It forms hydronium and hydroxide ions in aqueous solution.
- 3 Of the following solutions, which will have the lowest freezing point?
  - **A.** 1 M CaCl<sub>2</sub>
  - **B.**  $1 \text{ M} \text{ MgSO}_4$
  - **C.** 1 M NaCl
  - **D.** 1 M sugar

### Directions (4–6): For each question, write a short response.

4 In some coastal areas where fresh water is not available, potable water is produced by distillation of seawater. How does this process work?



5 How does the rate of dissolution of a solute compare to the rate of its recrystallization in a saturated solution?

6 Explain the effect of pressure on the solubility of a gas in a liquid.

### **READING SKILLS**

Directions (7–9): Read the passage below. Then answer the questions.

Many cold water streams are habitats for abundant bacteria and animal life which relies on the oxygen dissolved in the water. As water temperature is raised from just above freezing to 30°C, the solubility of oxygen decreases by about half. At the same time chemical reactions. including those in living cells, proceed faster. Many industrial processes, such as power plants producing waste heat in the form of large volumes of hot water, now use cooling towers to cool water before it is discharged or reused.

Why is the discharge of hot water into a stream called thermal pollution even if the water is pure?

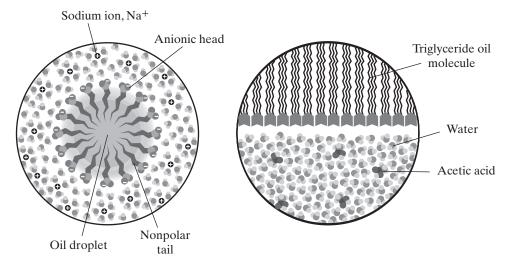
- **F.** Other pollutants become more soluble in warm water.
- **G.** The increased temperature of the stream is harmful to the environment.
- **H.** Heating the water increases the amount of oxygen in the stream.
- **I.** Anything that does not occur naturally, including hot water, is a pollutant.
- 8 Why would an increase in chemical reaction rates worsen thermal pollution?
  - **A.** It decreases the ability of organisms to use oxygen.
  - **B.** It increases the rate of production of chemical pollutants.
  - **C.** It increases the need for oxygen by speeding up reactions inside organisms.
  - **D.** It decreases water flow rate so organisms are unable to use dissolved oxygen.

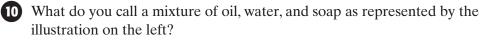
```
9 In a hot summer with little rainfall, the vol-
    ume of water flowing in streams is drastically
    reduced and many fish die. What is the cause
    of these fish kills?
```

### **INTERPRETING GRAPHICS**

### *Directions (10–13):* For *each* question below, record the correct answer on a separate sheet of paper.

The diagram below on the left shows what happens when you wash your hands with soap. The diagram below on the right shows what happens when you mix oil and vinegar. Use these diagrams to answer questions 10 through 13.





- **F.** a colligative mixture
- **G.** an emulsion
- **H.** a homogenous mixture
- **I.** a solution

**11** Why are oil and water immiscible liquids?

- **A.** Both are polar molecules.
- **B.** Both are nonpolar molecules.
- **C.** Oil is nonpolar and water is polar.
- **D.** Water is nonpolar and oil is polar.

12 Why does acetic acid remain in the water layer of the salad dressing?

- **F.** Acetic acid molecules are too large to dissolve in oil.
- **G.** Acetic acid ionizes completely and ions remain in the water layer.
- **H.** Acetic acid molecules are polar and interact with polar water molecules.
- I. Acetic acid molecules react with the water molecules to form a new compound.

After a vinegar and oil salad dressing is shaken (right illustration), it quickly separates into two layers, unlike the mixture of oil and water with soap. How does soap cause the oil to form droplets instead of layers?



When using an illustration that has labels to answer a question, read the labels carefully, and then check that the answer you choose matches your interpretation of the labels.

### CHAPTER



# CHEMICAL Equilibrium

Some marine animals use a salt called *calcium carbonate* to make their shells, such as the shell in the photo. You may think that these animals must constantly build up their shells so that their shells will not dissolve. Calcium carbonate, however, is not very soluble in water. So, even a shell that does not have an animal living in it will take a long time to dissolve. In this chapter, you will learn how to calculate the concentration of slightly soluble salts in water.

### **START-UPACTIVITY**

# Finding Equilibrium

### SAFETY PRECAUTIONS



- **1.** Label one **rectangular plastic bucket** as "Reactants," and fill the bucket with **water.**
- **2.** Label the other **rectangular plastic bucket** as "Products." Do not put any water in this bucket.
- 3. One student should be in charge of the "Reactants," and another student should be in charge of the "Products." Each student should use a 250 mL plastic beaker to dip into the other student's bucket and get as much water as possible in the beaker. Then the students should pour the water from their beakers into their own bucket.
- 4. The students should dip and pour at equal rates.

### **ANALYSIS**

- **1.** What happens to the amount of "Reactants"? What happens to the amount of "Products"?
- 2. Does the system reach a state in which the system does not change?
- **3.** How would the outcome of the experiment be different if the beakers had been of different sizes?

### **Pre-Reading Questions**

- **1** How do you know that a reaction has taken place?
- 2) How do reactants differ from products?
- 3
- What is a solution?



### SECTION 1

Reversible Reactions and Equilibrium

**SECTION 2** 

Systems at Equilibrium

### **SECTION 3**

Equilibrium Systems and Stress



### **SECTION**

# Reversible Reactions and Equilibrium

**Key Terms** 

- reversible reaction
- chemical equilibrium

### **O**BJECTIVES

- **Contrast** reactions that go to completion with reversible ones.
- **Describe** chemical equilibrium.
- **Give** examples of chemical equilibria that involve complex ions.

### **Completion Reactions and Reversible Reactions**

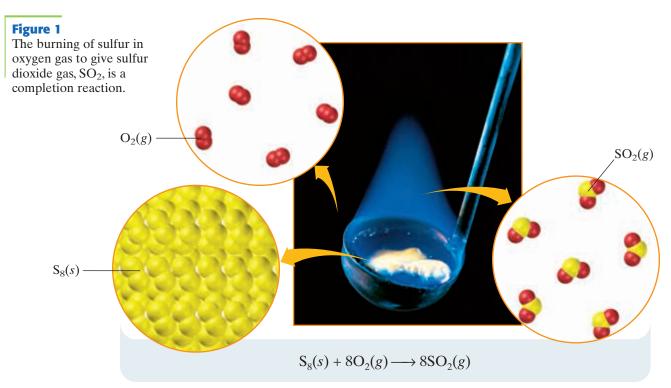


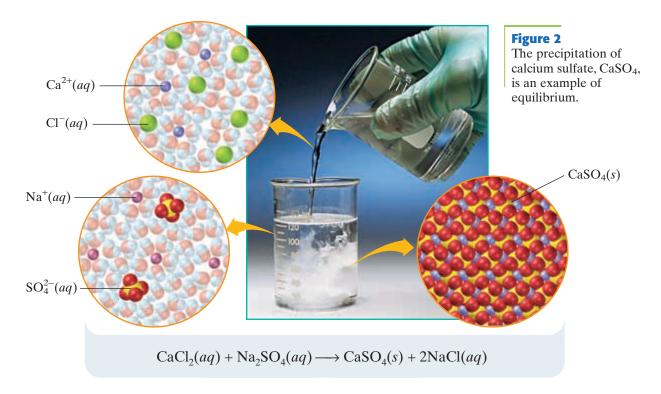
Refer to the "Chemical Equations and Reactions" chapter for a discussion of chemical reactions.

Do all reactants change into products during a reaction? Sometimes only a trace of reactants remains after the reaction is over. **Figure 1** shows an example of such a reaction. Oxygen gas reacts with sulfur to form sulfur dioxide, as shown in the following chemical equation:

$$S_8(s) + 8O_2(g) \longrightarrow 8SO_2(g)$$

If there is enough oxygen, almost all of the sulfur will react with it. In addition, the sulfur dioxide does not significantly break down into sulfur and oxygen. Reactions such as this one are called *completion reactions*. But in other reactions, the products can re-form reactants. Such reactions are called reversible reactions.





### **Reversible Reactions Reach Equilibrium**

An example of a **reversible reaction** is the formation of solid calcium sulfate by mixing solutions of calcium chloride and sodium sulfate, as shown in **Figure 2** and written below.

$$\operatorname{CaCl}_2(aq) + \operatorname{Na}_2\operatorname{SO}_4(aq) \longrightarrow \operatorname{CaSO}_4(s) + 2\operatorname{NaCl}(aq)$$

Because the chloride and sodium ions are spectator ions, the net ionic equation better describes what is happening.

$$\operatorname{Ca}^{2+}(aq) + \operatorname{SO}_{4}^{2-}(aq) \longrightarrow \operatorname{CaSO}_{4}(s)$$

Although solid calcium sulfate is the product, it can break down to make calcium ions and sulfate ions, as described below:

$$CaSO_4(s) \longrightarrow Ca^{2+}(aq) + SO_4^{2-}(aq)$$

This chemical equation is the reverse of the previous one. Another way to think about reversible reactions is that they form both products and reactants. Use arrows that point in opposite directions when writing a chemical equation for a reversible reaction.

 $\operatorname{Ca}^{2+}(aq) + \operatorname{SO}_{4}^{2-}(aq) \rightleftharpoons \operatorname{CaSO}_{4}(s)$ 

The forward and reverse reactions take place at the same time. Some  $Ca^{2+}$  and  $SO_4^{2-}$  ions form  $CaSO_4$ , while some  $CaSO_4$  is dissolving in water to form  $Ca^{2+}$  and  $SO_4^{2-}$  ions. The reactions occur at the same rate after the initial mixing of  $CaCl_2$  and  $Na_2SO_4$ . As one unit of  $CaSO_4$  forms, another unit of  $CaSO_4$  dissolves. Therefore, the amounts of the products and reactants do not change. Reactions in which the forward and reverse reaction rates are equal are at **chemical equilibrium**.

#### reversible reaction

a chemical reaction in which the products re-form the original reactants

#### chemical equilibrium

a state of balance in which the rate of a forward reaction equals the rate of the reverse reaction and the concentrations of products and reactants remain unchanged

### **Opposing Reaction Rates Are Equal at Equilibrium**

The reaction of hydrogen,  $H_2$ , and iodine,  $I_2$ , to form hydrogen iodide, HI, also reaches chemical equilibrium.

$$H_2(g) + I_2(g) \rightleftharpoons 2HI(g)$$

When equal amounts of  $H_2$  and  $I_2$  gases are mixed, only a very small fraction of the collisions between  $H_2$  and  $I_2$  result in the formation of HI.

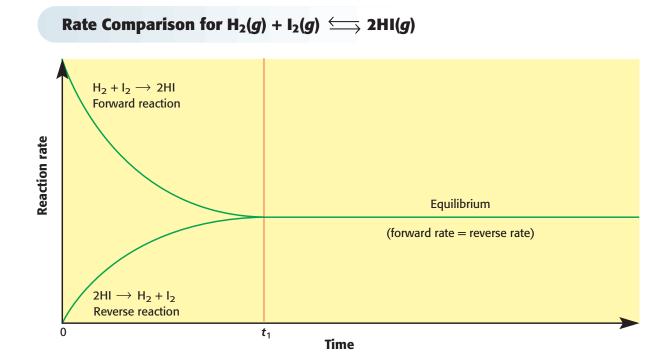
$$H_2(g) + I_2(g) \longrightarrow 2HI(g)$$

After some time, the concentration of HI in the gas mixture goes up. As a result, fewer collisions occur between  $H_2$  and  $I_2$  molecules, and the rate of the forward reaction drops. This decline in the forward reaction rate is shown in the upper curve of **Figure 3**. Similarly, in the beginning, few HI molecules exist in the system, so they rarely collide with each other. As more HI molecules are made, they collide more often. A few of these collisions form  $H_2$  and  $I_2$  by the reverse reaction.

$$2HI(g) \longrightarrow H_2(g) + I_2(g)$$

The greater the number of HI molecules that form, the more often the reverse reaction occurs, as the lower curve in the figure shows. When the forward rate and the reverse rate are equal, the system is at chemical equilibrium.

If you repeated this experiment at the same temperature, starting with a similar amount of pure HI instead of the  $H_2$  and  $I_2$ , the reaction would reach chemical equilibrium again. This equilibrium mixture would have exactly the same concentrations of each substance whether you started with HI or with a mixture of  $H_2$  and  $I_2$ !



### Figure 3

This graph shows how the forward and reverse rates of a reaction become equal at equilibrium.



### Figure 4

This moment during a hockey game, when some players leave the bench and others leave the ice, is an analogy for dynamic equilibrium.

### **Chemical Equilibria Are Dynamic**

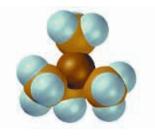
If you drop a small ball into a bowl, the ball will bounce around and then come to rest in the center of the bowl. The ball has reached static equilibrium. *Static equilibrium* is a state in which nothing changes.

Chemical equilibrium is different from static equilibrium because it is dynamic. In a *dynamic equilibrium*, there is no net change in the system. Two opposite changes occur at the same time in a dynamic equilibrium. A moment during a hockey game illustrates dynamic equilibrium shown in **Figure 4.** Even though 12 players are on the ice, the players are changing as some players enter the game and others return to the bench. In a chemical equilibrium, an atom may change from being a part of the products to being a part of the reactants many times. But the overall concentrations of products and reactants stay the same. For chemical equilibrium to be maintained, the rates of the forward and reverse reactions must be equal. Arrows of equal length also show equilibrium.

### reactants $\rightleftharpoons$ products

In some cases, the forward reaction is nearly done before the rate of the reverse reaction becomes large enough to create equilibrium. So, this equilibrium has a higher concentration of products than reactants. This type of equilibrium, also shown by using two arrows, is shown below. Notice that the forward reaction has a longer arrow to show that the products are favored.

reactants  $\xrightarrow{}$  products



**Figure 5** In this complex ion,  $[Cu(NH_3)_4]^{2+}$ , ammonia molecules bond to the central copper(II) ion.



Refer to the "Periodic Table" chapter for a discussion of transition metals.

### **More Examples of Equilibria**

Our environment has many examples of chemical equilibria. Even when systems are not in equilibrium, they are continuously changing in an effort to reach equilibrium. Equilibria control the composition of Earth's atmosphere, oceans, and lakes, as well as the composition of our body fluids. Even soot provides an example of an equilibrium.

Have you ever thought about how soot forms? Soot is the powdery form of carbon found in chimneys, around smoky candles, and often when combustion occurs. As you know, combustion produces carbon dioxide,  $CO_2$ , and poisonous carbon monoxide, CO. As carbon monoxide and carbon dioxide cool after combustion, a reversible reaction that produces soot occurs.

$$2CO(g) \rightleftharpoons C(s) + CO_2(g)$$

This reaction of gases and a solid will reach chemical equilibrium. Equilibria can involve any state of matter, including aqueous solutions.

### **Equilibria Involving Complex Ions**

*Complex ion*, or *coordination compound*, is the name given to any metal atom or ion that is bonded to more than one atom or molecule. Some of the most interesting ions have a metal ion surrounded by a number of ligands. *Ligands* are molecules, such as ammonia, NH<sub>3</sub>, or anions, such as cyanide,  $CN^-$ , that readily bond to metal ions. **Figure 5** shows a model of one complex ion,  $[Cu(NH_3)_4]^{2+}$ . Complex ions may be positively charged cations or negatively charged anions. Those formed from transition metals are often deeply colored, as **Table 1** shows. You can also see that the charge on the complex ion is the sum of the charges on the species from which the complex ion forms. For example, when the cobalt ion,  $Co^{2+}$ , bonds with four Cl<sup>-</sup> ligands, the total charge is (+2) + 4(-1) = -2. Note that metal ions and ligands can form complexes that have no charge, such as  $[Cu(NH_3)_2Cl_2]$ , but are not complex ions because they are not charged.

Complex ions often form in systems that reach equilibrium. The following equation represents zinc nitrate dissolving in water.

$$\operatorname{Zn}(\operatorname{NO}_3)_2(s) \longrightarrow \operatorname{Zn}^{2+}(aq) + 2\operatorname{NO}_3^-(aq)$$

Complex cation	Color	Complex anion	Color
$[Co(NH_3)_6]^{3+}$	yellow-orange	$\left[\mathrm{Co}(\mathrm{CN})_6\right]^{3-}$	pale yellow
$\left[\mathrm{Co}(\mathrm{NH}_3)_5\mathrm{Cl}\right]^{2+}$	violet	$[\text{CoCl}_4]^{2-}$	blue
$\left[\mathrm{Fe}(\mathrm{H}_{2}\mathrm{O})_{5}\mathrm{SCN}\right]^{2+}$	deep red	$\left[\mathrm{Fe}(\mathrm{CN})_{6}\right]^{3-}$	red
$[Cu(NH_3)_4]^{2+}$	blue-purple	$\left[\mathrm{Fe}(\mathrm{CN})_6\right]^{4-}$	yellow

 Table 1
 Examples of Complex Ions

Refer to Appendix A for more examples of complex ions.

Notice from the table that water molecules can be ligands. In the absence of other ligands, water molecules bond with zinc ions. So, a more accurate description of this reaction is

$$\operatorname{Zn}(\operatorname{NO}_3)_2(s) + 4\operatorname{H}_2\operatorname{O}(l) \rightleftharpoons [\operatorname{Zn}(\operatorname{H}_2\operatorname{O})_4]^{2+}(aq) + 2\operatorname{NO}_3^-(aq)$$

If another ligand, such as  $CN^-$ , is added, the new system will again reach chemical equilibrium. Both water molecules and cyanide ions "compete" to bond with zinc ions, as shown in the equation below.

$$\left[\operatorname{Zn}(\operatorname{H}_{2}\operatorname{O})_{4}\right]^{2+}(aq) + 4\operatorname{CN}^{-}(aq) \rightleftharpoons \left[\operatorname{Zn}(\operatorname{CN})_{4}\right]^{2-}(aq) + 4\operatorname{H}_{2}\operatorname{O}(l)$$

All of the ions in the previous equation are colorless, so you cannot see which complex ion has the greater concentration. However, in the following chemical equilibrium of nickel ions, ammonia, and water, the complex ions have different colors. Therefore, you can see which complex ion has the greater concentration.

 $[\operatorname{Ni}(\operatorname{H}_2\operatorname{O})_6]^{2+}(aq) + 6\operatorname{NH}_3(aq) \rightleftharpoons [\operatorname{Ni}(\operatorname{NH}_3)_6]^{2+}(aq) + 6\operatorname{H}_2\operatorname{O}(l)$ green blue-violet

The starting concentration of  $NH_3$  will determine which one will have the greater concentration.



### **UNDERSTANDING KEY IDEAS**

- **1.** Which of the following equations best represents a reaction that goes to completion?
  - **a.** reactants  $\longleftarrow$  products
  - **b.** reactants  $\rightleftharpoons$  products
  - **c.** reactants  $\rightarrow$  products
- **2.** At equilibrium, what is the relationship between the rates of the forward and reverse reactions?
- **3.** Explain what each reaction below shows. Describe the relationship between the amounts of products and reactants for each case.
  - **a.** reactants  $\rightleftharpoons$  products
  - **b.** reactants  $\xrightarrow{}$  products
- **4.** What is the difference between dynamic and static equilibria?

5. Write the formula and charge of the complex ion that forms when a copper ion, Cu<sup>2+</sup>, bonds with four chloride ligands.

### **CRITICAL THINKING**

- **6.** What evidence might lead you to believe that a chemical reaction was *not* at equilibrium?
- **7.** In what way are the number of players on the ice in a hockey game *not* like chemical equilibrium?
- 8. The final equation on this page describes a reaction in which all six water ligands are replaced by six ammonia molecules. Write the formula of a complex ion that would form if only two ligands were exchanged.
- **9.** Which of the following nitrogen compounds or ions, NH<sup>+</sup><sub>4</sub>, NH<sub>3</sub>, or NH<sup>-</sup><sub>2</sub>, cannot be a ligand? Why?

### S E C T I O N



# Systems at Equilibrium

### **Key Terms**

- equilibrium constant, Keq
- solubility product constant, *K*<sub>sp</sub>

### **OBJECTIVES**

- **Write**  $K_{eq}$  expressions for reactions in equilibrium, and perform calculations with them.
- **Write**  $K_{sp}$  expressions for the solubility of slightly soluble salts, and perform calculations with them.

### The Equilibrium Constant, Keq

Limestone caverns, shown in **Figure 6**, form over millions of years. They are made as rainwater, slightly acidified by  $H_3O^+$ , gradually dissolves rocks made of calcium carbonate. This reaction is still going today and is slowly enlarging caverns. The reverse reaction also takes place, and solid calcium carbonate is deposited as beautiful stalactites and stalagmites.

$$CaCO_3(s) + 2H_3O^+(aq) \rightleftharpoons Ca^{2+}(aq) + CO_2(g) + 3H_2O(l)$$



Figure 6

Stalactites and stalagmites in limestone caverns form because of a slight displacement of a reaction from equilibrium. When some  $CaCO_3$  first reacts with  $H_3O^+$ , the rate of the forward reaction is large. The rate of the reverse reaction is zero until some products form. As the reaction proceeds, the forward reaction rate slows as the reactant concentrations decrease. At the same time, the reverse rate increases as more products of the forward reaction form. When the two rates become equal, the reaction reaches chemical equilibrium. Because reaction rates depend on concentrations, there is a mathematical relationship between product and reactant concentrations at equilibrium. For the reaction of limestone and acidified water, the relationship is

$$K_{eq} = \frac{[\text{Ca}^{2+}][\text{CO}_2]}{[\text{H}_3\text{O}^+]^2}$$

where  $K_{eq}$  is a number called the **equilibrium constant** of the reaction. This expression has a specific numerical value that depends on temperature and must be found experimentally or from tables. The value of  $K_{eq}$ for this reaction is  $1.4 \times 10^{-9}$  at 25°C.

Notice that equilibrium constants are unitless. In addition, equilibrium constants apply only to systems in equilibrium. **Skills Toolkit 1** contains the rules for writing the equilibrium constant expression for *any* reaction, including the one above.

SKILLS

#### equilibrium constant, Keq

a number that relates the concentrations of starting materials and products of a reversible chemical reaction to one another at a given temperature

# Determining *K<sub>eq</sub>* for Reactions at Chemical Equilibrium

### 1. Write a balanced chemical equation.

• Make sure that the reaction is at equilibrium before you write a chemical equation.

### 2. Write an equilibrium expression.

- To write the expression, place the product concentrations in the numerator and the reactant concentrations in the denominator.
- The concentration of any solid or a pure liquid that takes part in the reaction is left out because these concentrations never change.
- For a reaction occurring in aqueous solution, water is omitted because the concentration of water is almost constant during the reaction.

### **3. Complete the equilibrium expression.**

• To complete the expression, raise each substance's concentration to the power equal to the substance's coefficient in the balanced chemical equation.

### SAMPLE PROBLEM A

### **Calculating** *K*<sub>*eq*</sub> **from Concentrations of Reactants and Products**

An aqueous solution of carbonic acid reacts to reach equilibrium as described below.

$$H_2CO_3(aq) + H_2O(l) \rightleftharpoons HCO_3^-(aq) + H_3O^+(aq)$$

The solution contains the following solute concentrations: carbonic acid,  $3.3 \times 10^{-2}$  mol/L; bicarbonate ion,  $1.19 \times 10^{-4}$  mol/L; and hydronium ion,  $1.19 \times 10^{-4}$  mol/L. Determine the  $K_{ea}$ .

### 1 Gather information.

 $[H_2CO_3] = 3.3 \times 10^{-2}, [HCO_3^-] = [H_3O^+] = 1.19 \times 10^{-4}$ 

### **2** Plan your work.

Write the equilibrium constant expression. For this reaction, the equilibrium constant expression is

$$K_{eq} = \frac{[\text{HCO}_{3}^{-}][\text{H}_{3}\text{O}^{+}]}{[\text{H}_{2}\text{CO}_{3}]}$$

### **3** Calculate.

Substitute the concentrations into the expression.

$$K_{eq} = \frac{[\text{HCO}_3][\text{H}_3\text{O}^+]}{[\text{H}_2\text{CO}_3]} = \frac{(1.19 \times 10^{-4}) \times (1.19 \times 10^{-4})}{(3.3 \times 10^{-2})} = 4.3 \times 10^{-7}$$

### **4** Verify your results.

The numerator of the expression is approximately  $1 \times 10^{-8}$ . The denominator is approximately  $3 \times 10^{-2}$ . The rough calculation below supports the value  $4.3 \times 10^{-7}$  for the  $K_{eq}$ .

$$K_{eq} \approx \frac{1 \times 10^{-8}}{3 \times 10^{-2}} = 3 \times 10^{-7}$$

### PRACTICE

- PROBLEM SOLVICE SULLL
- For the system involving N<sub>2</sub>O<sub>4</sub> and NO<sub>2</sub> at equilibrium at a temperature of 100°C, the product concentration of N<sub>2</sub>O<sub>4</sub> is  $4.0 \times 10^{-2}$  mol/L and the reactant concentration of NO<sub>2</sub> is  $1.4 \times 10^{-1}$  mol/L. What is the  $K_{eq}$  value for this reaction?
- 2 An equilibrium mixture at 852 K is found to contain  $3.61 \times 10^{-3}$  mol/L of SO<sub>2</sub>,  $6.11 \times 10^{-4}$  mol/L of O<sub>2</sub>, and  $1.01 \times 10^{-2}$  mol/L of SO<sub>3</sub>. Calculate the equilibrium constant,  $K_{eq}$ , for the reaction where SO<sub>2</sub> and O<sub>2</sub> are reactants and SO<sub>3</sub> is the product.

### **PRACTICE HINT**

Remember that  $[H_2CO_3]$  means "the concentration of  $H_2CO_3$  in mol/L." So, these quantities do not carry units because the use of square brackets around the formula implies a concentration in moles per liter.

Note that the chemical equation has coefficients of 1, so no concentration used in this expression is raised to a power.

Table 2         Equilibrium Constants at 25°C	
Equation	<i>K<sub>eq</sub></i> expression and value
$N_2(g) + 3H_2(g) \rightleftharpoons 2NH_3(g)$	$\frac{[NH_3]^2}{[N_2][H_2]^3} = 3.3 \times 10^8$
$2\mathrm{NO}_2(g) \rightleftharpoons \mathrm{N}_2\mathrm{O}_4(g)$	$\frac{[N_2O_4]}{[NO_2]^2} = 165$
$\operatorname{Hg}^{2+}(aq) + \operatorname{Hg}(l) \rightleftharpoons \operatorname{Hg}_{2}^{2+}(aq)$	$\frac{[\text{Hg}_2^{2+}]}{[\text{Hg}^{2+}]} = 81$
$\mathrm{HCO}_{3}^{-}(aq) + \mathrm{H}_{2}\mathrm{O}(l) \rightleftharpoons \mathrm{CO}_{3}^{2-}(aq) + \mathrm{H}_{3}\mathrm{O}^{+}(aq)$	$\frac{[CO_3^{2-}][H_3O^+]}{[HCO_3^{-}]} = 4.7 \times 10^{-11}$
$N_2(g) + O_2(g) \rightleftharpoons 2NO(g)$	$\frac{[NO]^2}{[N_2][O_2]} = 4.5 \times 10^{-31}$

Table 2 Equilibrium Constants at 25°C

Refer to Appendix A for more  $K_{eq}$  values.

### Keq Shows If the Reaction Is Favorable

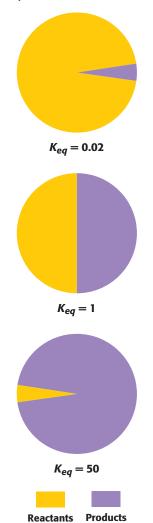
When  $K_{eq}$  is large, the numerator of the equilibrium constant expression is larger than the denominator. Thus, the concentrations of the products will usually be greater than those of the reactants. In other words, when a reaction that has a large  $K_{eq}$  reaches equilibrium, the system's contents may be mostly products. Reactions in which more products form than reactants form are said to be "favorable." Look at the first entry in **Table 2**, where the reaction has a large  $K_{eq}$  value. The synthesis of ammonia is very favorable at 25°C.

When  $K_{eq}$  is small, the denominator of the equilibrium constant expression is larger than the numerator. The larger denominator shows that the concentrations of reactants at chemical equilibrium may be greater than those of products. A reaction that has larger concentrations of reactants than concentrations of products is an "unfavorable" reaction. Our air would be unbreathable if the reaction of oxygen and nitrogen to give nitrogen monoxide was favorable at 25°C! (See Table 2 to know the value for this reaction.)

**Figure 7** shows what the composition of a reaction mixture ( $R \rightleftharpoons P$ ) would be at equilibrium for three different  $K_{eq}$  values. Notice that for  $K_{eq} = 1$ , there would be a 50:50 mixture of reactants (R) and products (P).



These pie charts show the relative amounts of reactants and products for three  $K_{eq}$  values of a reaction.



### SAMPLE PROBLEM B

### Calculating Concentrations of Products from *K*<sub>eq</sub> and Concentrations of Reactants

 $K_{eq}$  for the equilibrium below is  $1.8 \times 10^{-5}$  at a temperature of 25°C. Calculate [NH<sub>4</sub><sup>+</sup>] when [NH<sub>3</sub>] =  $6.82 \times 10^{-3}$ .

 $NH_3(aq) + H_2O(l) \rightleftharpoons NH_4^+(aq) + OH^-(aq)$ 

### **1** Gather information.

Determine the equilibrium expression first.

$$K_{eq} = \frac{[\mathrm{NH}_4^+][\mathrm{OH}^-]}{[\mathrm{NH}_3]}$$

 $NH_4^+$  and  $OH^-$  ions are produced in equal numbers, so  $[OH^-] = [NH_4^+]$ .

### **2** Plan your work.

The numerator can be written as  $x^2$  because  $[OH^-] = [NH_4^+]$ . Both  $K_{eq}$  and  $[NH_3]$  are known and can be put into the expression.

### **3** Calculate.

Substitute known quantities.

$$1.8 \times 10^{-5} = K_{eq} = \frac{[\text{NH}_4^+][\text{OH}^-]}{[\text{NH}_3]} = \frac{x^2}{6.82 \times 10^{-3}}$$

Rearrange the equation.

$$x^{2} = (1.8 \times 10^{-5}) \times (6.82 \times 10^{-3}) = 1.2 \times 10^{-7}$$

Take the square root of  $x^2$ .

$$[NH_4^+] = \sqrt{1.2 \times 10^{-7}} = 3.5 \times 10^{-4}$$

### 4 Verify your results.

Test to see whether the answer gives the equilibrium constant.

$$K_{eq} = \frac{[\mathrm{NH}_4^+][\mathrm{OH}^-]}{[\mathrm{NH}_3]} = \frac{(3.5 \times 10^{-4})(3.5 \times 10^{-4})}{6.82 \times 10^{-3}} = 1.8 \times 10^{-5}$$

### PRACTICE



I If  $K_{eq}$  is  $1.65 \times 10^{-3}$  at 2027°C for the reaction below, what is the equilibrium concentration of NO when  $[N_2] = 1.8 \times 10^{-3}$  and  $[O_2] = 4.2 \times 10^{-4}$ ?

$$N_2(g) + O_2(g) \rightleftharpoons 2NO(g)$$

2 At 600°C, the  $K_{eq}$  for the reaction below is 4.32 when [SO<sub>3</sub>] = 0.260 and  $[O_2] = 0.045$ . Calculate the equilibrium concentration for SO<sub>2</sub>.

$$2SO_2(g) + O_2(g) \rightleftharpoons 2SO_3(g)$$

### **PRACTICE HINT**

Remember to keep track of significant figures and to give no more significant figures than are needed.

### The Solubility Product Constant, K<sub>sp</sub>

The maximum concentration of a salt in an aqueous solution is called the solubility of the salt in water. Solubilities can be expressed in moles of solute per liter of solution (mol/L or M). For example, the solubility of calcium fluoride in water is  $3.4 \times 10^{-4}$  mol/L. So, 0.00034 mol (or less than 0.03 g) of CaF<sub>2</sub> will dissolve in 1 L of water to give a saturated solution. If you try to dissolve 0.00100 mol of CaF<sub>2</sub> in 1 L of water, 0.00066 mol of CaF<sub>2</sub> will remain undissolved.

Like most salts, calcium fluoride is an ionic compound that dissociates into ions when it dissolves in water. Calcium fluoride is also one of a large class of salts that are said to be slightly soluble in water. The ions in solution and any solid salt are at equilibrium, as the following equation for  $CaF_2$  and water shows.

$$\operatorname{CaF}_2(s) \rightleftharpoons \operatorname{Ca}^{2+}(aq) + 2\operatorname{F}^{-}(aq)$$

Recall that solids are not a part of equilibrium constant expressions, so  $K_{eq}$  for this reaction is the product of  $[Ca^{2+}]$  and  $[F^{-}]^2$ , which is equal to a constant. Equilibrium constants for the dissolution of slightly soluble salts are given a special name and symbol. They are called **solubility product constants**,  $K_{sp}$ , and have no units. The  $K_{sp}$  value for calcium fluoride at 25°C is  $1.6 \times 10^{-10}$ .

$$K_{sp} = [Ca^{2+}][F^{-}]^2 = 1.6 \times 10^{-10}$$

This relationship is true whenever calcium ions and fluoride ions are in equilibrium with calcium fluoride, not just when the salt dissolves. For example, if you mix solutions of calcium nitrate and sodium fluoride, calcium fluoride precipitates. The net ionic equation for this precipitation is the reverse of the dissolution.

$$\operatorname{Ca}^{2+}(aq) + 2\operatorname{F}^{-}(aq) \rightleftharpoons \operatorname{CaF}_{2}(s)$$

This equation is the same equilibrium. So, the  $K_{sp}$  for the dissolution of CaF<sub>2</sub> in this system is the same and is  $1.6 \times 10^{-10}$ .

### Figure 8

Seashells are made mostly of calcium carbonate, which is only slightly soluble in water. The calcium carbonate is in equilibrium with ions present in sea water.



Refer to the "Solutions" chapter for a discussion of solubility and concentrations.

### solubility product constant, *K<sub>sp</sub>*

the equilibrium constant for a solid that is in equilibrium with the solid's dissolved ions

Table 3         Solubility Product Constants at 25°C			
Salt	K <sub>sp</sub>	Salt	K <sub>sp</sub>
Ag <sub>2</sub> CO <sub>3</sub>	$8.4 \times 10^{-12}$	CuS	$1.3 \times 10^{-36}$
Ag <sub>2</sub> CrO <sub>4</sub>	$1.1 \times 10^{-12}$	FeS	$1.6 \times 10^{-19}$
Ag <sub>2</sub> S	$1.1 \times 10^{-49}$	MgCO <sub>3</sub>	$6.8 \times 10^{-6}$
AgBr	$5.4 \times 10^{-13}$	MnCO <sub>3</sub>	$2.2\times10^{-11}$
AgCl	$1.8 \times 10^{-10}$	PbS	$9.0 \times 10^{-29}$
AgI	$8.5 \times 10^{-17}$	PbSO <sub>4</sub>	$1.8 \times 10^{-8}$
BaSO <sub>4</sub>	$1.1 \times 10^{-10}$	SrSO <sub>4</sub>	$3.4 \times 10^{-7}$
$Ca_3(PO_4)_2$	$2.1 \times 10^{-33}$	ZnCO <sub>3</sub>	$1.2 \times 10^{-10}$
CaSO <sub>4</sub>	$7.1 \times 10^{-5}$	ZnS	$2.9 \times 10^{-25}$

Refer to Appendix A for more K<sub>sp</sub> values.

### 2 SKILLS <u>100 Mi</u>

# **Determining** *K*<sub>*sp*</sub> **for Reactions at Chemical Equilibrium**

### 1. Write a balanced chemical equation.

- Remember that the solubility product is only for those salts that have low solubility. Soluble salts such as sodium chloride and ammonium nitrate do not have  $K_{sp}$  values.
- Make sure that the reaction is at equilibrium.
- Chemical equations should always be written so that the solid salt is the reactant and the ions are products.

### 2. Write a solubility product expression.

- To write the expression, write the product of the ion concentrations.
- Concentrations of any solid or pure liquid that take part in the reaction are left out because they never change.

### 3. Complete the solubility product expression.

- To complete the expression, raise each concentration to a power equal to the substance's coefficient in the balanced chemical equation.
- Remember that  $K_{sp}$  values depend on temperature.

### SAMPLE PROBLEM C

### Calculating K<sub>sp</sub> from Solubility

Most parts of the oceans are nearly saturated with  $CaF_2$ . The mineral fluorite,  $CaF_2$ , may precipitate when ocean water evaporates. A saturated solution of  $CaF_2$  at 25°C has a solubility of  $3.4 \times 10^{-4}$  M. Calculate the solubility product constant for  $CaF_2$ .

### 1 Gather information.

$$CaF_{2}(s) \rightleftharpoons Ca^{2+}(aq) + 2F^{-}(aq)$$
$$[CaF_{2}] = 3.4 \times 10^{-4}, [F^{-}] = 2[Ca^{+}]$$
$$K_{sp} = [Ca^{2+}][F^{-}]^{2}$$

### **2** Plan your work.

Because  $3.4 \times 10^{-4}$  mol CaF<sub>2</sub> dissolves in each liter of solution, you know from the balanced equation that every liter of solution will contain  $3.4 \times 10^{-4}$  mol Ca<sup>2+</sup> and  $6.8 \times 10^{-4}$  mol F<sup>-</sup>.

### **3** Calculate.

$$K_{sp} = [Ca^{2+}][F^{-}]^2 = (3.4 \times 10^{-4})(6.8 \times 10^{-4})^2 = 1.6 \times 10^{-10}$$

### **4** Verify your result.

To verify that the  $K_{sp}$  value is correct, determine the concentration of the F<sup>-</sup> ion using  $K_{sp} = 1.6 \times 10^{-10}$  and  $[\text{Ca}^{2+}] = 3.4 \times 10^{-4}$ .

$$[F^{-}]^{2} = \frac{K_{sp}}{[Ca^{2+}]} = \frac{1.6 \times 10^{-10}}{3.4 \times 10^{-4}} = 4.7 \times 10^{-7}$$
$$[F^{-}] = 6.9 \times 10^{-4}$$

This calculation provides the concentration of the fluorine ions and confirms that the solubility product constant is  $1.6 \times 10^{-10}$ .

### PRACTICE

- Copper(I) bromide is dissolved in water to saturation at 25°C. The concentration of Cu<sup>+</sup> ions in solution is  $7.9 \times 10^{-5}$  mol/L. Calculate the  $K_{sp}$  for copper(I) bromide at this temperature.
- What is the  $K_{sp}$  value for Ca<sub>3</sub>(PO<sub>4</sub>)<sub>2</sub> at 298 K if the concentrations in a solution at equilibrium with excess solid are  $3.42 \times 10^{-7}$  M for Ca<sup>2+</sup> ions and  $2.28 \times 10^{-7}$  M for PO<sub>4</sub><sup>3-</sup> ions?

<sup>3</sup> If a saturated solution of silver chloride contains an AgCl concentration of  $1.34 \times 10^{-5}$  M, confirm that the solubility product constant of this salt has the value shown in **Table 3**.

### PRACTICE HINT

Do not forget to balance the chemical equation before using it to solve solubility problems.



**Chemical Equilibrium** 

509

### SAMPLE PROBLEM D

### Calculating Ionic Concentrations Using Ksp

Copper(I) chloride has a solubility product constant of  $1.2 \times 10^{-6}$  and dissolves according to the equation below. Calculate the solubility of this salt in ocean water in which the [Cl<sup>-</sup>] = 0.55.

$$\operatorname{CuCl}(s) \rightleftharpoons \operatorname{Cu}^+(aq) + \operatorname{Cl}^-(aq)$$

### **1** Gather information.

The given data and the chemical equation show that  $[Cu^+][Cl^-] = K_{sp} = 1.2 \times 10^{-6}$ . Additional information reveals that  $[Cl^-] = 0.55$ .

### 2 Plan your work.

The product of  $[Cu^+][Cl^-]$  must equal  $K_{sp} = 1.2 \times 10^{-6}$ .

$$K_{sp} = [Cu^+][Cl^-] = 1.2 \times 10^{-6}$$

### **3** Calculate.

Using the following equation, you can determine the concentration of copper ions.

$$[Cu^+] = \frac{K_{sp}}{[Cl^-]} = \frac{1.2 \times 10^{-6}}{0.55} = 2.2 \times 10^{-6}$$

The quantity is also the solubility of copper(I) chloride in ocean water because the dissolution of 1 mol of CuCl produces 1 mol of Cu<sup>+</sup>. Therefore, the solubility of CuCl is  $2.2 \times 10^{-6}$  mol/L.

### **4** Verify your results.

You can recalculate the solubility product constant to check the answers.

$$K_{sp} = [Cu^+][Cl^-] = (0.55)(2.2 \times 10^{-6}) = 1.2 \times 10^{-6}$$

### PRACTICE



- The  $K_{sp}$  for silver carbonate is  $8.4 \times 10^{-12}$  at 298 K. The concentration of carbonate ions in a saturated solution is  $1.28 \times 10^{-4}$  M. What is the concentration of silver ions?
- Lead-acid batteries employ lead(II) sulfate plates in a solution of sulfuric acid. Use data from Table 3 to calculate the solubility of PbSO<sub>4</sub> in a battery acid that has an SO<sub>4</sub><sup>2-</sup> concentration of 1.0 M.

Calculate the concentration of  $Pb^{2+}$  ions in solution when  $PbCl_2$  is dissolved in water. The concentration of  $Cl^-$  ions in this solution is found to be  $2.86 \times 10^{-2}$  mol/L. At 25°C, the  $K_{sp}$  of  $PbCl_2$  is  $1.17 \times 10^{-5}$ .

4 What is the concentration of Cu<sup>+</sup> ions in a saturated solution of copper(I) chloride given that the  $K_{sp}$  of CuCl is  $1.72 \times 10^{-7}$  at 25°C?

### PRACTICE HINT

Recall that the  $K_{sp}$ expression holds even if the ions are from a source other than the salt.

### Using K<sub>sp</sub> to Make Magnesium

Though slightly soluble hydroxides are not salts, they have solubility product constants. Magnesium hydroxide is an example.

$$Mg(OH)_{2}(s) \rightleftharpoons Mg^{2+}(aq) + 2OH^{-}(aq)$$
$$[Mg^{2+}][OH^{-}]^{2} = K_{sp} = 1.8 \times 10^{-11}$$

This equilibrium is the basis for obtaining magnesium.

**Table 4** lists the most abundant ions in ocean water and their concentrations. Notice that  $Mg^{2+}$  is the third most abundant ion in the ocean. Magnesium is so abundant that ocean water is used as the raw material from which magnesium is gotten. To get magnesium, calcium hydroxide is added to sea water. This raises the hydroxide ion concentration to a large value so that  $[Mg^{2+}][OH^{-}]^{2}$  would be greater than  $1.8 \times 10^{-11}$ . As a result, magnesium hydroxide precipitates and can be collected. The next step in the process is to treat magnesium hydroxide with hydrochloric acid to make magnesium chloride. Finally, magnesium is obtained by the electrolysis of  $MgCl_{2}$  in the molten state. One cubic meter of sea water yields 1 kg of magnesium metal.

Magnesium has a density of 1.7 g/cm<sup>3</sup>, so it is one of the lightest metals. Because of magnesium's low density and rigidity, alloys of magnesium are used when light weight and strength are needed. Magnesium is found in ladders, cameras, cars, and airplanes.

Table 4	lons in the Ocean
lons	Concentration in the ocean (mol/L)
Cl	0.554
Na <sup>+</sup>	0.470
Mg <sup>2+</sup>	0.047
$SO_{4}^{2-}$	0.015

Refer to Appendix A for more information on ocean water.

0.010

0.009

# **2** Section Review

### **UNDERSTANDING KEY IDEAS**

- **1.** Giving an example, explain how to write an expression for  $K_{eq}$  from a chemical equation.
- **2.** Which species are left out from the  $K_{eq}$  expression, and why?
- **3.** To which chemical systems can a *K*<sub>sp</sub> be assigned?
- **4.** When does  $K_{sp}$  not apply?

### **PRACTICE PROBLEMS**

**5.** For the reaction in which hydrogen iodide is made at 425°C in the gas phase from its elements, calculate [HI], given that  $[H_2] =$  $[I_2] = 4.79 \times 10^{-4}$  and  $K_{eq} = 54.3$ . 6. Given that the  $K_{sp}$  value of CuS is  $1.3 \times 10^{-36}$ , what is [Cu<sup>2+</sup>] in a saturated solution?

 $K^+$ 

Ca<sup>2+</sup>

7. Write the equation for the reaction in which solid carbon reacts with gaseous carbon dioxide to form gaseous carbon monoxide. At equilibrium, a 2.0 L reaction vessel is found to contain 0.40 mol of C, 0.20 mol of CO<sub>2</sub>, and 0.10 mol of CO. Find the K<sub>eq</sub>.

### **CRITICAL THINKING**

- **8.** A reaction has a single product and a single reactant, and both the product and the reactant are gases. If the concentration of each one was 0.1 M at equilibrium, what would the equilibrium constant be?
- **9.** Write the solubility product expression for the slightly soluble compound aluminum hydroxide,  $Al(OH)_3$ .

### S E C T I O N



# **Equilibrium Systems and Stress**

### **Key Terms**

- Le Châtelier's principle
- common-ion effect

### **O**BJECTIVES

State Le Châtelier's principle.

- **Apply** Le Châtelier's principle to determine whether the forward or reverse reaction is favored when a stress such as concentration, temperature, or pressure is applied to an equilibrium system.
- **Discuss** the common-ion effect in the context of Le Châtelier's principle.
- **Discuss** the practical uses of Le Châtelier's principle.



### Figure 9

Henri Louis Le Châtelier (1850–1936) was particularly interested in applying science to industry and in getting maximum yield from chemical reactions.

### Le Châtelier's principle

the principle that states that a system in equilibrium will oppose a change in a way that helps eliminate the change

### Le Châtelier's Principle

If you hang a coat hanger by a rubber band, you create a system in mechanical equilibrium. The force of gravity, which pulls the hanger downward, is exactly balanced by the rubber band trying to pull the hanger upward. Now take a second coat hanger, and hook it onto the same rubber band beside the first one. The extra weight is a *stress* applied to this system. Stress is another word for something that causes a change in a system at equilibrium. The equilibrium is disturbed by the stress, and the rubber band lengthens. However, the system soon reaches a new equilibrium.

Chemical and mechanical equilibria are similar in that both respond to stresses by adjusting until new equilibria are reached. Henri Le Châtelier, the chemist pictured in **Figure 9**, studied the way in which chemical equilibria respond to changes. His findings are known as **Le Châtelier's principle.** This principle states that *when a system at equilibrium is disturbed, the system adjusts in a way to reduce the change.* Some situations in our lives are analogies for Le Châtelier's principle. For example, if you are disturbed by a loud noise, you may move to a quieter location.

Chemical equilibria respond to three kinds of stress: changes in the concentrations of reactants or products, changes in temperature, and changes in pressure. When a stress is first applied to a system, any chemical equilibrium is disturbed. As a result, the rates of the forward and backward reactions in the system are no longer equal. The system responds to the stress by forming more products or by forming more reactants. A new chemical equilibrium is reached when enough reactants or products form. At this point, the rates of the forward and backward reactions are equal again.

### **Changes in Concentration Alter Equilibrium Composition**

What happens if you add more reactant to a system in chemical equilibrium? This increase in the reactant's concentration is a stress on the system. The system will respond to decrease the concentration of the reactant by changing some of the reactant into product. Therefore, the rate of the forward reaction must be greater than the rate of the reverse reaction. Because the forward reaction is increasing, the equilibrium is said to *shift right*. The reactant concentration will continue to drop until the reaction reaches equilibrium. Then, the forward and reverse reaction rates will be equal. Remember that changes in the amounts of solids and pure liquids do not affect  $K_{eq}$  values.

A reaction of two colored complex ions is described by the equation

$$[\operatorname{Cu}(\operatorname{H}_2\operatorname{O})_4]^{2+}(aq) + 4\operatorname{NH}_3(aq) \rightleftharpoons [\operatorname{Cu}(\operatorname{NH}_3)_4]^{2+}(aq) + 4\operatorname{H}_2\operatorname{O}(l)$$
  
pale blue blue-purple

The beaker on the left in **Figure 10** contains this copper complex ion reaction in a chemical equilibrium that favors the formation of reactants. We know that the reverse reaction is favored, because the reaction mixture in the beaker is pale blue. But if additional ammonia is added to this beaker, the system responds to offset the increase by forming more of the product. This increase in the presence of product can be seen in the beaker to the right in **Figure 10**, which contains a blue-purple solution.

The equilibrium below occurs in a closed bottle of a carbonated liquid.


 $H_3O^+(aq) + HCO_3^-(aq) \rightleftharpoons 2H_2O(l) + CO_2(aq)$ 

After you uncap the bottle, the dissolved carbon dioxide leaves the solution and enters the air. The forward reaction rate of this system will increase to produce more  $CO_2$ . This increase in the rate of the forward reaction decreases the concentration of  $H_3O^+$  ( $H_3O^+$  ions make soda taste sharp). As a result, the drink gets "flat." What would happen if you could increase the concentration of  $CO_2$  in the bottle? The reverse reaction rate would increase, and [ $H_3O^+$ ] and [ $HCO_3^-$ ] would increase.



#### **Figure 10**

The color of the solution makes it easy to see which complex ion is dominant. Adding extra ammonia shifts the equilibrium in favor of the ammoniated complex ion.



### Temperature Affects Equilibrium Systems

The effect of temperature on the gas-phase equilibrium of nitrogen dioxide, NO<sub>2</sub>, and dinitrogen tetroxide, N<sub>2</sub>O<sub>4</sub>, can be seen because of the difference in color of NO<sub>2</sub> and N<sub>2</sub>O<sub>4</sub>. The intense brown NO<sub>2</sub> gas is the pollution that is responsible for the colored haze that you sometimes see on smoggy days.


$$2NO_2(g) \rightleftharpoons N_2O_4(g)$$
  
brown colorless

To understand how the nitrogen dioxide–dinitrogen tetroxide equilibrium is affected by temperature, we need to review endothermic and exothermic reactions. Recall that endothermic reactions absorb energy and have positive  $\Delta H$  values. Exothermic reactions release energy and have negative  $\Delta H$  values. The forward reaction is an exothermic process, as the equation below shows.

$$2NO_2(g) \rightarrow N_2O_4(g)$$
  $\Delta H = -55.3 \text{ kJ}$ 

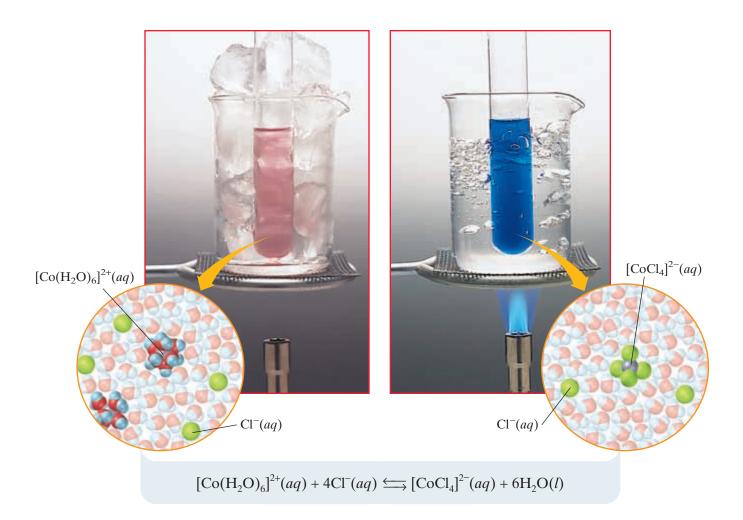
Consider that you are given the flask shown in the middle in Figure 11. The flask contains an equilibrium mixture of  $NO_2$  and  $N_2O_4$  and has a temperature of 25°C. Now suppose that you heat the flask to 100°C. The heated flask will look like the flask at the far right. The mixture becomes dark brown because the reverse reaction rate increased to remove some of the energy that you added to the system. The equilibrium shifts to the left, toward the formation of  $NO_2$ . Because this reaction is endothermic, the temperature of the flask drops as energy is absorbed. This equilibrium shift is true for all exothermic forward reactions: *Increasing the temperature of an equilibrium mixture usually leads to a shift in favor of the reactants.* 

The opposite statement is true for endothermic forward reactions: Increasing the temperature of an equilibrium mixture usually leads to a shift in favor of the products.



#### Figure 11

The  $NO_2$ - $N_2O_4$  equilibrium system is shown at three different temperatures. Temperature changes put stress on equilibrium systems and cause either the forward or reverse reaction to be favored.



An example of the effect of temperature on an endothermic reaction is illustrated in **Figure 12.** The following equation describes an equilibrium that involves the two colored cobalt complex ions.

$$[\operatorname{Co}(\operatorname{H}_2\operatorname{O})_6]^{2+}(aq) + 4\operatorname{Cl}^-(aq) \rightleftharpoons [\operatorname{Co}\operatorname{Cl}_4]^{2-}(aq) + 6\operatorname{H}_2\operatorname{O}(l)$$
  
pink blue

This particular equilibrium has an endothermic forward reaction. Therefore, this forward reaction is favored as the temperature of the reaction rises. The reverse reaction is favored at lower temperatures. The experiment illustrated in **Figure 12** confirms these predictions. The solution is pink at 0°C, which shows that the reactants are favored at low temperatures. At 100°C, the solution is blue, which shows that the products are favored at high temperatures.

Temperature changes affect not only systems at equilibrium but also the value of equilibrium constants. In fact, equilibrium constants changing with temperature is the reason that equilibria change with temperature. For example, consider  $K_{eq}$  for the ammonia synthesis equilibrium.

$$N_2(g) + 3H_2(g) \rightleftharpoons 2NH_3(g)$$

The forward reaction is exothermic ( $\Delta H = -91.8$  kJ), so the equilibrium constant decreases a lot as temperature increases.

#### Figure 12

Depending on whether energy is removed or added, the reverse or forward reaction will be favored and a pink solution or a blue solution, respectively, will form.



Refer to the "Causes of Change" chapter for a discussion of enthalpy.

### **Pressure Changes May Alter Systems in Equilibrium**

Pressure has almost no effect on equilibrium reactions that are in solution. Gases in equilibrium, however, may be affected by changes in pressure.

The NO<sub>2</sub> and  $N_2O_4$  equilibrium can show the effect of a pressure stress on a chemical equilibrium. In Figure 13a, you see an equilibrium mixture of the gases in a syringe at low pressure. The gas has a larger concentration of N<sub>2</sub>O<sub>4</sub> than of NO<sub>2</sub>, which can be seen from the pale color of the gas. The gas is suddenly compressed to about half its former volume, which, as a consequence of Boyle's law, doubles the pressure. Before the system has time to adjust to the pressure stress, the concentration of each gas doubles. This effect is seen in the darker color of the gas in Figure 13b. Le Châtelier's principle predicts that the system will adjust in an attempt to reduce the pressure. According to the equation, 2 mol of NO<sub>2</sub> produce 1 mol of N<sub>2</sub>O<sub>4</sub>. The gas laws tell us that at constant volume and temperature, pressure is proportional to the number of moles. So the pressure reduces when there are fewer moles of gas. Thus, the equilibrium shifts to the right, and more  $N_2O_4$  is produced. In Figure 13c, the color of the gas shows that the NO<sub>2</sub> concentration has fallen almost to its original level. In an equilibrium, a pressure increase favors the reaction that pro-

Topic Link 😽

Refer to the "Gases" chapter for a discussion of gas laws.


duces fewer gas molecules. This change does not always favor the forward direction. The reverse reaction is favored for the equilibrium

$$2\text{NOCl}(g) \rightleftharpoons 2\text{NO}(g) + \text{Cl}_2(g)$$

There is no change in the number of molecules in the following reaction:

$$H_2O(g) + CO(g) \rightleftharpoons H_2(g) + CO_2(g)$$

In such cases, a change in pressure will not affect equilibrium.



### Figure 13

A sudden decrease in the volume of an  $NO_2$ - $N_2O_4$  mixture increases the pressure and makes the mixture darker at first. The color fades as more  $N_2O_4$  forms to reduce the pressure and reach a new equilibrium.

### **The Common-Ion Effect**

In pure water, the solubility of CuCl is  $1.1 \times 10^{-3}$  mol/L. Remember that you calculated the solubility of CuCl in ocean water to be  $2.2 \times 10^{-6}$  mol/L in **Sample Problem D.** So, CuCl is 500 times less soluble in sea water than it is in pure water. This dramatic reduction in solubility demonstrates Le Châtelier's principle and the dissolution of CuCl is shown below.

 $\operatorname{CuCl}(s) \rightleftharpoons \operatorname{Cu}^+(aq) + \operatorname{Cl}^-(aq) \qquad \qquad [\operatorname{Cu}^+][\operatorname{Cl}^-] = K_{sp} = 1.2 \times 10^{-6}$ 

If you have a saturated solution of copper(I) chloride in water and then add chloride-rich ocean water, you will increase [Cl<sup>-</sup>]. However, the  $K_{sp}$ , which is the mathematical product of [Cl<sup>-</sup>] and [Cu<sup>+</sup>], must remain constant. Hence [Cu<sup>+</sup>] must decrease. This decrease can occur only by the precipitation of the CuCl salt. The ion Cl<sup>-</sup> is the *common-ion* in this case because the Cl<sup>-</sup> ion comes from two sources. The reduction of the solubility of a salt in the solution due to the addition of a common ion is called the **common-ion effect.** 

Doctors use barium sulfate solutions to diagnose problems in the digestive tract. A patient swallows it,  $BaSO_4$ , so that the target organ becomes "visible" in X-ray film, as shown in **Figure 14.**  $BaSO_4$  is a not a very soluble salt and is not absorbed by the body. But  $BaSO_4$  is in equilibrium with a small concentration of  $Ba^{2+}(aq)$ , a poison. To reduce the  $Ba^{2+}$  concentration to a safe level, a common ion is added by mixing sodium sulfate,  $Na_2SO_4$ , into the  $BaSO_4$  solution that a patient must swallow.

Another example of the common-ion effect emerges when solutions of potassium sulfate and calcium sulfate are mixed and either solution is saturated. Immediately after the two solutions are mixed, the product of the  $[Ca^{2+}]$  and  $[SO_4^{2-}]$  is greater than the  $K_{sp}$  of calcium sulfate. So, CaSO<sub>4</sub> precipitates to establish the equilibrium shown below.

$$CaSO_4(s) \rightleftharpoons Ca^{2+}(aq) + SO_4^{2-}(aq)$$

#### Figure 14

The light areas on this X ray of the digestive tract show insoluble barium sulfate.



### common-ion effect

the phenomenon in which the addition of an ion common to two solutes brings about precipitation or reduces ionization





### Figure 15

Today ammonia is produced on a large scale in industrial plants such as this one.



### **Practical Uses of Le Châtelier's Principle**

The chemical industry, such as the factory in **Figure 15**, makes use of Le Châtelier's principle in many ways. One way is in the synthesis of ammonia by the Haber Process. High pressure is used to drive the following equilibrium to the right.

$$N_2(g) + 3H_2(g) \rightleftharpoons 2NH_3(g)$$

Notice that the forward reaction converts 4 mol of gas into 2 mol of another gas. Therefore, the forward reaction is favored during an increase in pressure. The manufacturing process employs pressures as high as 400 times atmospheric pressure.

The ammonia synthesis is an exothermic reaction. Therefore, the forward reaction is favored at low temperatures.

> 0°C  $K_{eq} = 6.5 \times 10^{8}$ 250°C  $K_{eq} = 52$ 500°C  $K_{eq} = 5.8 \times 10^{-2}$

The Haber Process is operated at temperatures of 500°C, which may seem odd because the  $K_{eq}$  is so small at that temperature. The reason that this process must be run at such a high temperature is that the reaction proceeds too slowly at lower temperatures.

# **3** Section Review

### **UNDERSTANDING KEY IDEAS**

- 1. State Le Châtelier's principle.
- **2.** To what stresses does a chemical equilibrium respond?
- **3.** How does an equilibrium reaction respond to the addition of extra reactant? extra product?
- **4.** What role does  $\Delta H$  play in determining how temperature influences  $K_{eq}$ ?
- **5.** Which stress affects the value of an equilibrium constant?
- **6.** Which equilibria are affected by pressure change?
- **7.** Describe the common-ion effect, and give an example.

### **CRITICAL THINKING**

- **8.** If a reaction could exist that has  $\Delta H = 0$ , what effect would temperature have on this reaction at equilibrium?
- **9.** For a purely gaseous equilibrium, does doubling the pressure have the same effect on equilibrium as doubling the concentration?
- **10.** Do "spectator ions" affect  $K_{sp}$ ?
- **11.** Which of the two common ions, Ca<sup>2+</sup> or F<sup>-</sup>, is more effective in precipitating CaF<sub>2</sub>?
- **12.** In the Haber Process, how would removing NH<sub>3</sub> as it forms affect the equilibrium?
- **13.** How does adding extra reactant affect  $K_{eq}$ ?

### CHLORINE

#### Where Is Cl?

**Earth's crust** 0.045% by mass

Sea water 1.9% by mass 30.61% of dissolved materials



# 35.453 [Nel3s<sup>2</sup>3p<sup>5</sup>

### **Chlorine Gives Us Clean Drinking Water**

The practice of chlorinating drinking water began in the early 20th century. Chlorinating water greatly reduced the number of people who are affected by infectious diseases. No other method of disinfecting drinking water is as inexpensive and reliable as chlorination. Today, chlorine is used as a disinfectant in almost every drinking-water treatment plant in the United States and Canada. This method will probably continue to be used well into the 21st century.

### **Industrial Uses**

- Chlorine is a strong oxidizing agent and is used as a bleaching agent for paper.
- Chlorine gas is used to produce bromine compounds for use as a fire retardant.
- Table salt (sodium chloride) is one of the most important chlorine-containing compounds.
- Plastics, such as the vinyl used in sporting goods, contain chlorine.
- Many pharmaceuticals, including antibiotics and allergy medications, require chlorine-containing compounds for their manufacture.

**Real-World Connection** Many Third World regions have outbreaks of deadly diseases, such as cholera and typhoid fever, that could easily be prevented by disinfecting water supplies with chlorine.



Chlorine gas and chlorine compounds are used to purify swimming pools.

A Brief History	recom	: W. Cruickshank nmends the use of a disinfectant. /	<b>1902:</b> J. C. Downs patents the Downs cell for the production of $Cl_2(g)$ and $Na(s)$ .
1600	1700	1800	1900
<b>1648:</b> J. R. Glauber prepares concentrated hydrochloric acid.	<b>1774:</b> C. W. Scheele isolates chlorine gas, which was called <i>dephlogisticated</i> <i>marine acid air</i> at the time.	chlorine is an element a names it.	
			☐ internet connect

### Questions

- 1. Research environmentally hazardous materials that contain chlorine. Also research ways that people are trying to reduce these hazards.
- 2. Research how chlorine was discovered.



# 14 CHAPTER HIGHLIGHTS

### **KEY IDEAS**

### **SECTION ONE** Reversible Reactions and Equilibrium

- During completion reactions, products do not significantly re-form reactants.
- During reversible reactions, products re-form the original reactants.
- Reversible reactions can reach equilibrium.
- The forward and reverse reaction rates are equal at chemical equilibrium.
- At chemical equilibrium, reactant and product concentrations remain unchanged.
- Chemical equilibria are dynamic equilibria.
- Complex ions are metal ions or atoms that are bonded to more than one atom or molecule.
- Complex ion formations are often examples of equilibria.

### **SECTION TWO** Systems at Equilibrium

- The constant  $K_{eq}$  is equal to an expression that has the concentrations of species in equilibrium.
- The equilibrium constant for the dissolution of a slightly soluble salt is the solubility product constant  $K_{sp}$ .
- Equilibrium constants and solubility product constants have no units.

### SECTION THREE Equilibrium Systems and Stress

- Le Châtelier's principle states that chemical equilibria adjust to relieve applied stresses.
- Stresses due to changes in concentration, temperature, and pressure are subject to Le Châtelier's principle.
- Temperature changes affect the values of equilibrium constants.
- Pressure changes have almost no affect on equilibrium reactions in solution. Pressure changes can affect equilibrium reactions in the gas phase.
- The common-ion effect reduces the solubility of slightly soluble salts.

### **KEY TERMS**

### reversible reaction chemical equilibrium

equilibrium constant, K<sub>eq</sub> solubility product constant, K<sub>sp</sub>

Le Châtelier's principle common-ion effect

### KEY SKILLS

**Determining** *K<sub>eq</sub>* **for Reactions at Chemical Equilibrium** Skills Toolkit 1, p. 503 Sample Problem A, p. 504 **Calculating Concentrations from** *K*<sub>*eq*</sub> Sample Problem B, p. 506 **Determining** *K<sub>sp</sub>* **for Reactions at Chemical Equilibrium** Skills Toolkit 2, p. 508 Sample Problem C, p. 509

**Calculating Concentrations from** *K*<sub>sp</sub> Sample Problem D, p. 510



### **USING KEY TERMS**

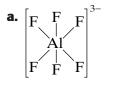
- **1.** Explain the meaning of the terms *reversible reaction, completion reaction,* and *reaction at equilibrium.*
- **2.** What is the distinction between a static equilibrium and a dynamic equilibrium? In which class do chemical equilibria fit?
- 3. Define *complex ion* and give two examples.
- 4. What are ligands?
- 5. What is an equilibrium constant?
- **6.** Distinguish between solubility and solubility product constant. Explain how one may be calculated from the other.
- **7.** In the context of Le Châtelier's principle, what is a "stress"? List the stresses that affect chemical equilibria.
- **8.** Give one example of a stress on a reaction in aqueous solution and at equilibrium.

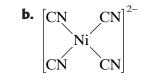
### **UNDERSTANDING KEY IDEAS**

### **Reversible Reactions and Equiibrium**

- **9.** Use **Figure 3** to answer the following questions:
  - **a.** What is happening to the rate of formation of HI(g) before the system reaches equilibrium?
  - **b.** When is the rate of the forward reaction the greatest?
- **10.** Give two examples of static equilibrium and two examples of dynamic equilibrium. Your examples do not have to be chemical examples.

**11.** Identify the ligands in the following complex ions.





### **Systems at Equibrium**

- **12.** Why must a balanced chemical equation be used when determining  $K_{eq}$ ?
- 13. Describe and explain how the concentrations of A, B, C, and D change from the time when A and B first combine to the point at which equilibrium is established for the reaction

 $A + B \rightleftharpoons C + D.$ 

- 14. In general, which reaction (forward, reverse, or neither) is favored if the value of K at a specified temperature is
  - **a.** equal to 1?
  - **b.** very small?
  - **c.** very large?
- **15.** When nitrogen monoxide reacts with oxygen to produce nitrogen dioxide, an equilibrium is established.
  - **a.** Write the balanced equation.
  - **b.** Write the equilibrium constant expression.
- **16.** Write equilibrium constant expressions for the following reactions:
  - a.  $2NO_2(g) \rightleftharpoons N_2O_4(g)$
  - **b.**  $CO(g) + Cl_2(g) \rightleftharpoons COCl_2(g)$
  - **c.** AgCl(s)  $\rightleftharpoons$  Ag<sup>+</sup>(aq) + Cl<sup>-</sup>(aq)

**d.** CH<sub>3</sub>COOH(aq) + H<sub>2</sub>O(l)  $\rightleftharpoons$ H<sub>3</sub>O<sup>+</sup>(aq) + CH<sub>3</sub>COO<sup>-</sup>(aq)

17. Write the solubility product expressions for the following slightly soluble salts: AgI, SrSO<sub>4</sub>, Ag<sub>2</sub>CO<sub>3</sub>, Ag<sub>2</sub>S, PbI<sub>2</sub>, AgIO<sub>3</sub>, Mg<sub>3</sub>(PO<sub>4</sub>)<sub>2</sub>, and Hg<sub>2</sub>Cl<sub>2</sub>.

### **Equilibrum Systems and Stress**

- **18.** How would you explain Le Châtelier's principle in your own words to someone who finds the concept difficult to understand?
- **19.** Predict the effect of each of the following on the indicated equilibrium system in terms of which reaction (forward, reverse, or neither) will be favored.

$$H_2(g) + Cl_2(g) \rightleftharpoons 2HCl(g) + 184 \text{ kJ}$$

- **a.** addition of Cl<sub>2</sub>
- **b.** removal of HCl
- **c.** increased pressure
- **d.** decreased temperature
- **e.** removal of  $H_2$
- **f.** decreased pressure
- **g.** increased temperature
- h. decreased system volume
- **20.** What relative conditions (reactant concentrations, pressure, and temperature) would favor a high equilibrium concentration of the substance in bold in each of the following equilibrium systems?

**a.** 
$$2CO(g) + O_2(g) \rightleftharpoons 2CO_2(g) + 167 \text{ kJ}$$
  
**b.**  $Cu^{2+}(aq) + 4NH_3(aq) \rightleftharpoons$   
 $[Cu(NH_3)_4]^{2+}(aq) + 42 \text{ kJ}$ 

**c.** 
$$2\text{HI}(g) + 12.6 \text{ kJ} \rightleftharpoons \text{H}_2(g) + \text{I}_2(g)$$

**d.** 4HCl(g) + O<sub>2</sub>(g) 
$$\rightleftharpoons$$
  
2H<sub>2</sub>O(g) + **2Cl<sub>2</sub>(g)** + 113 kJ

**21.** What changes in conditions would favor the reactants in the following equilibrium?

$$2SO_2(g) + O_2(g) \rightleftharpoons 2SO_3(g) \qquad \Delta H = -198 \text{ kJ}$$

- **22.** Write the equilibrium constant expression for the reaction in problem 21.
- **23.** What changes in conditions would favor the products in the following equilibrium?

 $PCl_5(g) \rightleftharpoons Cl_2(g) + PCl_3(g) \qquad \Delta H = 88 \text{ kJ}$ 

- **24.** Write the equilibrium constant expression for the reaction in problem 23.
- **25.** Relate Le Châtelier's principle to the common-ion effect.

### PRACTICE PROBLEMS



### Sample Problem A Calculating *K*eq from Concentrations of Reactants and Products

26. Vinegar—a solution of acetic acid, CH<sub>3</sub>COOH, in water—is used in varying concentrations for different household tasks. The following equilibrum exists in vinegar.

 $CH_{3}COOH(aq) + H_{2}O(l) \rightleftharpoons$  $H_{3}O^{+}(aq) + CH_{3}COO^{-}(aq)$ 

If the concentration of the acetic acid solution at equilibrium is 3.00 M and the  $[H_3O^+] = [CH_3COO^-] = 7.22 \times 10^{-3}$ , what is the  $K_{eq}$  value for acetic acid?

**27.** Write the  $K_{eq}$  expressions for the following reactions:

**a.** 
$$4H_3O^+(aq) + 2Cl^-(aq) + MnO_2(s) \rightleftharpoons$$
  
 $Mn^{2+}(aq) + 6H_2O(l) + Cl_2(g)$ 

- **b.**  $As_4O_6(s) + 6H_2O(l) \rightleftharpoons 4H_3AsO_3(aq)$
- **28.** The following equation shows an equilibrium reaction between hydrogen and carbon dioxide.

$$H_2(g) + CO_2(g) \rightleftharpoons H_2O(g) + CO(g)$$

At 986°C, the following data were obtained at equilibrium in a 2.0 L reaction vessel.

Substance	Amount (mol)
H <sub>2</sub>	0.4693
CO <sub>2</sub>	0.0715
H <sub>2</sub> O	0.2296
СО	0.2296

Calculate the  $K_{eq}$  for this reaction.

- **29.** Determine the value of the equilibrium constant for each reaction below assuming that the equilibrium concentrations are as specified.
  - **a.** A + B  $\rightleftharpoons$  C; [A] = 2.0; [B] = 3.0; [C] = 4.0 **b.** D + 2E  $\rightleftharpoons$  F + 3G; [D] = 1.5; [E] = 2.0;
  - [F] = 1.8; [G] = 1.2c.  $N_2(g) + 3H_2(g) \rightleftharpoons 2NH_3(g); [N_2] = 0.45;$  $[H_2] = 0.14; [NH_3] = 0.62$
- **30.** An equilibrium mixture at a specific temperature is found to consist of  $1.2 \times 10^{-3}$  mol/L HCl,  $3.8 \times 10^{-4}$  mol/L O<sub>2</sub>,  $5.8 \times 10^{-2}$  mol/L H<sub>2</sub>O, and  $5.8 \times 10^{-2}$  mol/L Cl<sub>2</sub> according to the following:

$$4\mathrm{HCl}(g) + \mathrm{O}_2(g) \rightleftharpoons 2\mathrm{H}_2\mathrm{O}(g) + 2\mathrm{Cl}_2(g).$$

Determine the value of the equilibrium constant for this system.

#### **Sample Problem B** Calculating Concentrations of Products from *K*<sub>eq</sub> and Concentrations of Reactants

**31.** Analysis of an equilibrium mixture in which the following equilibrium exists gave  $[OH^-] = [HCO_3^-] = 3.2 \times 10^{-3}$ .

 $\mathrm{HCO}_{3}^{-}(aq) + \mathrm{OH}^{-}(aq) \rightleftharpoons \mathrm{CO}_{3}^{2-}(aq) + \mathrm{H}_{2}\mathrm{O}(l)$ 

The equilibrium constant is  $4.7 \times 10^3$ . What is the concentration of the carbonate ion?

- **32.** When a sample of NO<sub>2</sub> gas equilibrated in a closed container at 25°C, a concentration of 0.0187 mol/L of  $N_2O_4$  was found to be present. Use the data in **Table 2** to calculate the NO<sub>2</sub> concentration.
- **33.** Methanol,  $CH_3OH$ , can be prepared in the presence of a catalyst by the reaction of  $H_2$

and CO at high temperatures according to the following equation:

 $CO(g) + 2H_2(g) \rightleftharpoons CH_3OH(g)$ 

What is the concentration of CH<sub>3</sub>OH(g) in moles per liter if the concentration of H<sub>2</sub> = 0.080 mol/L, the concentration of CO = 0.025 mol/L, and  $K_{eq}$  = 290 at 700 K?

**34.** At 450°C, the value of the equilibrium constant for the following system is  $6.59 \times 10^{-3}$ . If [NH<sub>3</sub>] =  $1.23 \times 10^{-4}$  and [H<sub>2</sub>] =  $2.75 \times 10^{-3}$  at equilibrium, determine the concentration of N<sub>2</sub> at that point.

 $N_2(g) + 3H_2(g) \rightleftharpoons 2NH_3(g)$ 

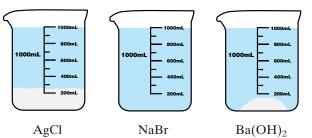
# **Sample Problem C** Calculating *K<sub>sp</sub>* from Solubility

- **35.** The solubility of cobalt(II) sulfide, CoS, is  $1.7 \times 10^{-13}$  M. Calculate the solubility product constant for CoS.
- **36.** What is the solubility product for copper(I) sulfide, Cu<sub>2</sub>S, given that the solubility of Cu<sub>2</sub>S is  $8.5 \times 10^{-17}$  M?
- **37.** The ionic substance  $T_3U_2$  ionizes to form  $T^{2+}$  and  $U^{3-}$  ions. The solubility of  $T_3U_2$  is  $3.77 \times 10^{-20}$  mol/L. What is the value of the solubility-product constant?
- **38.** The ionic substance EJ dissociates to form  $E^{2+}$  and  $J^{2-}$  ions. The solubility of EJ is  $8.45 \times 10^{-6}$  mol/L. What is the value of the solubility-product constant?

#### **Sample Problem D** Calculating Ionic Concentrations Using *K*<sub>sp</sub>

- **39.** Four lead salts and their solubility products are as follows: PbS,  $3.0 \times 10^{-28}$ ; PbCrO<sub>4</sub>, 1.8  $\times 10^{-14}$ ; PbCO<sub>3</sub>, 7.4  $\times 10^{-14}$ ; and PbSO<sub>4</sub>, 2.5  $\times 10^{-8}$ . Calculate the Pb<sup>2+</sup> concentration in a saturated solution of each of these salts.
- **40.** Review problem 39, and note that all of the lead salts listed have anions whose charges are 2–. Why is the calculation more difficult for salts such as PbCl<sub>2</sub> or PbI<sub>2</sub>?

- **41.** What is the concentration of F<sup>-</sup> ions in a saturated solution that is 0.10 M in Ca<sup>2+</sup>? The  $K_{sp}$  of CaF<sub>2</sub> is  $1.6 \times 10^{-10}$ .
- **42.** Silver bromide, AgBr, is used to make photographic black-and-white film. Calculate the concentration of Ag<sup>+</sup> and Br<sup>-</sup> ions in a saturated solution at 25°C using **Table 3**.
- **43.** The figure below shows the results of adding three different chemicals to distilled water and stirring well.
  - **a.** Which substance(s) are completely soluble in water?
  - **b.** Is it correct to say that AgCl is completely insoluble? Explain your answer. Is Ba(OH)<sub>2</sub> completely insoluble?



# **MIXED REVIEW**

- **44.** Why might an industrial process be operated at high temperature even though the reaction is more favorable at lower temperatures?
- **45.** How does temperature affect equilibrium constants?
- **46.** The reaction below has an equilibrium constant of  $4.9 \times 10^{11}$ .
- $\operatorname{Fe}(\operatorname{OH})_2(s) + 2\operatorname{H}_3\operatorname{O}^+(aq) \rightleftharpoons \operatorname{Fe}^{2+}(aq) + 4\operatorname{H}_2\operatorname{O}(l)$

Write the equilibrium constant expression, and determine the concentration of  $\text{Fe}^{2+}$  ions in equilibrium when the hydronium ion concentration is  $1.0 \times 10^{-7}$  mol/L.

- **47.** When does a pressure change affect a chemical equilibrium?
- **48.** What information may be conveyed by the knowledge that the equilibrium constant of a reaction is very small?

- **49.** The  $K_{sp}$  of potassium periodate, KIO<sub>4</sub>, is 3.7  $\times 10^{-4}$ . Determine whether a precipitate will form when 2.00 g of KCl and 2.00 g of NaIO<sub>4</sub> are dissolved in 1.00 L of water.
- **50.** Calculate the solubility of a substance MN that ionizes to form  $M^{2+}$  and  $N^{2-}$  ions given that  $K_{sp} = 8.1 \times 10^{-6}$ .

# **CRITICAL THINKING**

- **51.** A student wrote, "The larger the equilibrium constant, the greater the rate at which reactants convert to products." How was he wrong?
- **52.** Imagine the following hypothetical reaction, taking place in a sealed, rigid container, to be neither exothermic nor endothermic.

$$A(g) + B(g) \rightleftharpoons C(g) \qquad \Delta H = 0$$

Would an increase in temperature favor the forward reaction or the reverse reaction? (Hint: Recall the gas laws.)

- **53.** A very dilute solution of silver nitrate is added dropwise to a solution that contains equal concentrations of sodium chloride and potassium bromide. What salt will precipitate first?
- **54.** Changes in the concentrations of the reactants and products at equilibrium have no effect on the value of the equilibrium constant. Explain this statement.

# **ALTERNATIVE ASSESSMENT**

- **55.** Research the practical uses of Le Châtelier's principle. Present your results to your class.
- **56.** Develop a model that shows the concept of equilibrium. Be sure that your model includes the impact of Le Châtelier's principle on equilibrium.

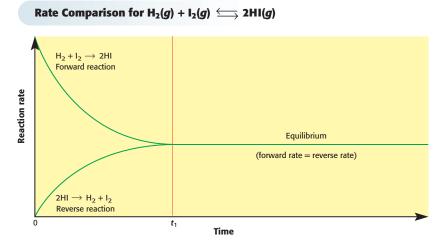
## **CONCEPT MAPPING**



**57.** Use the following terms to create a concept map: *chemical equilibrium, equilibrium constant, solubility product constant, reversible reactions, and Le Châtelier's principle.* 



Study the graph below, and answer the questions that follow. For help in interpreting graphs, see Appendix B, "Study Skills for Chemistry."



- **58.** What is the change in the rate of the forward reaction after the reaction is at equilibrium?
- **60.** Does the forward reaction rate ever equal zero? Why or why not?
- **59.** Does the reverse reaction rate ever equal zero? Why or why not?



#### **61. Graphing Calculator**

*Calculating the Equilibrium Constant, K, for a System* 

The graphing calculator can run a program that calculates K for a system, given the concentrations of the products and the concentrations of the reactants.

Given the balanced chemical equation

$$H_2(g) + I_2(g) \longrightarrow 2HI(g)$$

and the equilibrium mixture at 425°C, you can calculate the equilibrium constant for the system. Then you can use the program to make calculations.

**Go to Appendix C.** If you are using a TI-83 Plus, you can download the program

**CONSTANT** and data and run the application as directed. If you are using another calculator, your teacher will provide you with keystrokes and data sets to use. After you have graphed the data, answer the questions below.

- a. What is the equilibrium constant given the following equilibrium concentrations:
   0.012840 mol/L of H<sub>2</sub>, 0.006437 mol/L of I<sub>2</sub>, and 0.066807 mol/L of HI?
- **b.** What is the equilibrium constant given the following equilibrium concentrations: 0.000105 mol/L of H<sub>2</sub>, 0.000107 mol/L of I<sub>2</sub>, and 0.000779 mol/L of HI?
- c. What is the equilibrium constant given the following equilibrium concentrations: 0.000527 mol/L of H<sub>2</sub>, 0.000496 mol/L of I<sub>2</sub>, and 0.003757 mol/L of HI?

# STANDARDIZED TEST PREP



# UNDERSTANDING CONCEPTS

Directions (1-3): For each question, write on a separate sheet of paper the letter of the correct answer.

- 1 In which of these reactions is the formation of the products favored by an increase in pressure?
  - **A.**  $2O_3(g) \leftrightarrow 3O_2(g)$
  - **B.**  $C(s) + O_2(g) \leftrightarrow CO_2(g)$
  - **C.**  $2NO(g) + O_2(g) \leftrightarrow 2NO_2(g)$
  - **D.**  $CO_2(aq) + 2H_2O(l) \leftrightarrow H_3O^+(aq) +$  $HCO_3^{-}(aq)$
  - What is the effect of an increase in temperature on an exothermic reaction at equilibrium?
    - **F.** It has no effect on the equilibrium.
    - **G.** It shifts the equilibrium in favor of the forward reaction.
    - **H.** It shifts the equilibrium in favor of the reverse reaction.
    - I. It shifts the equilibrium in favor of both the forward and reverse reactions.

3 Which of the following properties of a reactant is included in a  $K_{eq}$  equation? **A.** charge C. mass

**D.** volume **B.** concentration

#### Directions (4–5): For each question, write a short response.



4 Explain how the common ion effect is involved in the addition of NaIO3 on a solution of  $Cd(IO_3)_2$ , which is much less soluble than NaIO<sub>3</sub>.

5 Explain how pressure can be used to maximize the production of carbon dioxide in the reaction  $2CO(g) + O_2(g) \times 2CO_2(g)$ ?

# **READING SKILLS**

Directions (6-8): Read the passage below. Then answer the questions.

Coral reefs are made by tiny organisms known as polyps. They attach themselves permanently in one place and survive by eating tiny marine animals that swim past. The polyps secrete calcium carbonate to make their shells or skeletons. When the polyps die, the calcium carbonate structures remain and accumulate over time to form a reef. This reef building is possible because calcium carbonate is only slightly soluble in water.

6 What is the  $K_{sp}$  expression for calcium carbonate?

**F.** 
$$K_{sp} = [Ca^{2^+}][CO_3^{2^-}]$$

**G.** 
$$K_{sp} = [Ca^{2^+}][CO_3^{2^-}]^2$$

**H.** 
$$K_{sp} = [Ca^{2+}]^2 [CO_3^{2-}]$$

**I.** 
$$K_{sp} = [Ca^{2^+}]^2 [CO_3^{2^-}]$$

7 What is the most likely source of calcium used by the polyps to build their shells?

- **A.** calcium atoms in solution in sea water
- **B.** calcium ions in solution in sea water
- **C.** calcium particles that reach the water in acid rain
- **D.** calcium containing rocks gathered from the ocean floor

The K<sub>sp</sub> for calcium carbonate is  $2.8 \times 10^{-9}$ 8 and the  $K_{sp}$  value for calcium sulfate is  $9.1 \times 10^{-6}$ . If coral polyps secreted calcium sulfate rather than calcium carbonate, how would this affect the formation of the coral reef?

# **INTERPRETING GRAPHICS**

Directions (9-12): For each question below, record the correct answer on a separate sheet of paper.

Use the information from the table below to answer questions 9 through 12.



#### Solubility Product Constants at 25°C

Salt	K <sub>sp</sub>
Ag <sub>2</sub> CO <sub>3</sub>	$8.4 \times 10^{-12}$
Ag <sub>2</sub> S	$1.1 \times 10^{-49}$
FeS	$1.6 \times 10^{-19}$
MnCO <sub>3</sub>	$2.2 \times 10^{-11}$
MgCO <sub>3</sub>	$6.8 \times 10^{-6}$
ZnCO <sub>3</sub>	$1.2 \times 10^{-10}$
ZnS	$2.9 \times 10^{-25}$

9 What is the concentration of magnesium carbonate in a saturated

- aqueous solution?
- **F.** 0.0000068 M
- **G.** 0.0026 M
- **H.** 0.84 M
- **I.** 1.31 M

10 If a saturated solution of silver carbonate is mixed with a saturated solution of zinc sulfide, a precipitate forms. What compound precipitates?

- A.  $Ag_2CO_3$
- **B.**  $Ag_2S$
- **C.**  $ZnCO_3$
- **D.** ZnS

(1) Calculate the concentration of  $S^{2-}$  ions in a saturated solution of FeS that contains  $0.010 \text{ M Fe}^{2+}$  ions.

12 What will happen if a solution containing  $1 \times 10^{-10}$  M Na<sub>2</sub>CO<sub>3</sub> is mixed with an equal volume of a solution containing  $1 \times 10^{-10}$  M MgCl<sub>2</sub> and  $1 \times 10^{-10} \,\mathrm{M}\,\mathrm{ZnCl}_2$ ?

- **F.** No precipitate will form.
- **G.**  $MgCO_3$  will precipitate out of the solution.
- **H.**  $ZnCO_3$  will precipitate out of the solution.
- **I.** MgCO<sub>3</sub> and ZnCO<sub>3</sub> will precipitate out of the solution.

# Test TIP

If time permits, take short mental breaks to improve your concentration during a test.

## CHAPTER



# ACIDS AND BASES



Copyright © by Holt, Rinehart and Winston. All rights reserve

7.2

6.8

or health reasons, swimming pools are regularly treated with chemicals that are usually called "chlorine." However, the chemicals are more likely to be hypochlorites or similar compounds. The effectiveness of these disinfectants depends on how acidic or basic the water is. Pool owners must therefore measure and, if necessary, adjust, the acidity of their pool. A pH test kit, such as the one shown at left, can measure the balance of acids and bases dissolved in the pool water to ensure that it is in a healthy range.

# START-UPACTIVITY

# What Does an Antacid Do?

#### PROCEDURE





- Pour 100 mL of water into a 150 mL beaker. Use a plastic pipet to add vinegar one drop at a time while stirring with a glass stirrer. Keep a piece of blue litmus paper dipped in the solution, and record the number of drops needed to make the solution turn the litmus paper bright red.
- 2. Use a mortar and pestle to crush an antacid tablet until the tablet is powdered. Pour 100 mL of water into another 150 mL beaker, add the powdered tablet, and stir until the tablet is at least mostly dissolved.
- **3.** Add vinegar dropwise to the antacid solution and monitor the solution by using **another piece of blue litmus paper.** Record the number of drops needed to turn the litmus paper bright red.

#### ANALYSIS

- **1.** Which required more acid to turn the blue litmus paper red: the water or the antacid solution?
- 2. How does an antacid work to counteract excess stomach acid?

# **Pre-Reading Questions**

- **1** Give examples of acids and bases that you encounter in your everyday life.
- What polyatomic ion does the hydrogen ion, H<sup>+</sup>, form in aqueous solution?
- 3 Acids are said to "neutralize" bases, and vice versa. How would you define the term *neutralize*?



# <u>SECTION 1</u> What Are Acids and Bases?

#### SECTION 2

Acidity, Basicity, and pH

#### **SECTION 3**

Neutralization and Titrations

## SECTION 4

Equilibria of Weak Acids and Bases



#### S E C T I O N

# What Are Acids and Bases?

#### **Key Terms**


- strong acid
- weak acid
- strong base
- weak base
- Brønsted-Lowry acid
- Brønsted-Lowry base
- conjugate acid
- conjugate base
- amphoteric

#### **O**BJECTIVES

- **Describe** the distinctive properties of strong and weak acids, and relate their properties to the Arrhenius definition of an acid.
- **Describe** the distinctive properties of strong and weak bases, and relate their properties to the Arrhenius definition of a base.
- **Compare** the Brønsted-Lowry definitions of acids and bases with the Arrhenius definitions of acids and bases.
- **Identify** conjugate acid-base pairs.
- **Write** chemical equations that show how an amphoteric species can behave as either an acid or a base.

# Acids

Vinegar is acidic. So are the juices of the fruits that you see in **Figure 1**. Colas and some other soft drinks are also acidic. You can recognize these liquids as acidic by their tart, sour, or sharp taste. What they have in common is that they contain dissolved compounds that chemists describe as *acids*. Many other acids are highly caustic and should not be put to the taste test. One example of a hazardous acid is sulfuric acid,  $H_2SO_4$ , which is important in car batteries. Another example is hydrochloric acid, HCl, which is used to treat the water in swimming pools.



## Figure 1

Fruits and fruit juices contain a variety of acids, including those shown here. Carbonic acid is found in cola. Vinegar contains acetic acid.

#### **Acid Solutions Conduct Electricity Well**

Acids are electrolytes, so their solutions in water are conductors of electric current, as **Figure 2** demonstrates. To understand why, consider what happens as hydrogen chloride, HCl, dissolves in water. Like other electrolytes, hydrogen chloride dissociates to produce ions. The hydrogen ion immediately reacts with a water molecule to form a hydronium ion, as shown in the equation below.

$$HCl(g) + H_2O(l) \longrightarrow H_3O^+(aq) + Cl^-(aq)$$

The resulting solution is called *hydrochloric acid*.

The hydronium ion,  $H_3O^+$ , is able to transfer charge through aqueous solutions much faster than other ions do. The positive charge is simply passed from water molecule to water molecule. The result is that acid solutions are excellent conductors of electricity.

#### **Acids React with Many Metals**

Another property shared by aqueous solutions of acids is that they react with many metals. All metals that are above hydrogen in the activity series react with acids to produce hydrogen gas. The reaction is caused by the hydronium ion present in the solution. The presence of the hydronium ion explains why all acids behave in this way. An example is the reaction of hydrochloric acid with zinc, which is shown in **Figure 3** and is represented by the following net ionic equation.

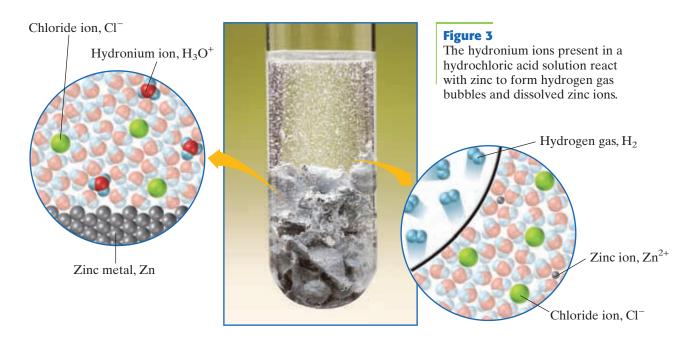
$$2H_3O^+(aq) + Zn(s) \longrightarrow 2H_2O(l) + H_2(g) + Zn^{2+}(aq)$$


Notice that even though hydrochloric acid is often represented by the formula HCl(aq), in aqueous solution hydrochloric acid actually consists of dissolved  $H_3O^+(aq)$  and  $Cl^-(aq)$  ions. The chloride ions do not play a part in the reaction and so do not appear in the net ionic equation. The beaker of hydrochloric acid solution contains  $H_3O^+(aq)$  and  $Cl^-(aq)$  ions. Because the solution is a good conductor, electricity can pass through the solution to cause the bulb to be brightly lit.

**Figure 2** 



Refer to the "Solutions" chapter for a discussion of strong and weak electrolytes.







#### strong acid

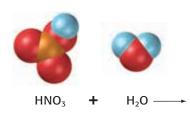
an acid that ionizes completely in a solvent

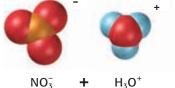
#### weak acid

an acid that releases few hydrogen ions in aqueous solution

#### **Figure 4**

According to Arrhenius, an acid in aqueous solution ionizes to form hydronium ions,  $H_3O^+$ , as shown here for nitric acid, HNO<sub>3</sub>.





NO<sub>3</sub>

Some Strong Acids and Some Weak Acids Table 1

Strong acids	Weak acids
hydrochloric acid, HCl	acetic acid, CH <sub>3</sub> COOH
hydrobromic acid, HBr	hydrocyanic acid, HCN
hydriodic acid, HI	hydrofluoric acid, HF
nitric acid, HNO <sub>3</sub>	nitrous acid, HNO <sub>2</sub>
sulfuric acid, H <sub>2</sub> SO <sub>4</sub>	sulfurous acid, H <sub>2</sub> SO <sub>3</sub>
perchloric acid, HClO <sub>4</sub>	hypochlorous acid, HOCl
periodic acid, HIO <sub>4</sub>	phosphoric acid, H <sub>3</sub> PO <sub>4</sub>

#### Acids Generate Hydronium Ions

Recall that some electrolytes are strong and others are weak, depending on whether they dissociate completely or partially. Because acids are also electrolytes, they can be classified as strong or weak. Table 1 lists the names and formulas of several strong acids and several weak acids.

Nitric acid, HNO<sub>3</sub>, is an example of a **strong acid**. Its reaction with water is shown in **Figure 4** and is represented by the following equation:

$$HNO_3(l) + H_2O(l) \longrightarrow H_3O^+(aq) + NO_3^-(aq)$$

No HNO<sub>3</sub> molecules are present in a solution of nitric acid.

When a **weak acid** is dissolved in water, only a small fraction of its molecules are ionized at any given time. Hypochlorous acid, HOCl, is a weak acid. Its reaction with water is described by the equation below.

$$HOCl(l) + H_2O(l) \rightleftharpoons H_3O^+(aq) + ClO^-(aq)$$

Recall that the opposed arrows in this equation indicate equilibrium. Hypochlorite ions, ClO<sup>-</sup>, react with hydronium ions to form HOCl at exactly the same rate that HOCl molecules react with water to form ions.

The presence of a considerable number of hydronium ions identifies an aqueous solution as acidic. A Swedish chemist, Svante Arrhenius, was among the first to recognize this fact. In 1890, he proposed that an acid be defined as any substance that, when added to water, increases the hydronium ion concentration. Later, you will learn about another way to define acids that goes beyond aqueous solutions.

In some acids, a single molecule can react to form more than one hydronium ion. This happens when sulfuric acid dissolves in water, as described by the following equations:

$$H_2SO_4(l) + H_2O(l) \longrightarrow H_3O^+(aq) + HSO_4^-(aq)$$

$$HSO_4^-(aq) + H_2O(l) \rightleftharpoons H_3O^+(aq) + SO_4^{2-}(aq)$$

As shown above, sulfuric acid has two ionizable hydrogens. One of them ionizes completely, after which the other ionizes partially as a weak acid.

Table 2         Some Strong Bases and Some Weak Bases		
Strong bases	Weak bases	
sodium hydroxide, NaOH	ammonia, NH <sub>3</sub>	
potassium hydroxide, KOH	sodium carbonate, Na <sub>2</sub> CO <sub>3</sub>	
calcium hydroxide, Ca(OH) <sub>2</sub>	potassium carbonate, K <sub>2</sub> CO <sub>3</sub>	
barium hydroxide, Ba(OH) <sub>2</sub>	aniline, C <sub>6</sub> H <sub>5</sub> NH <sub>2</sub>	
sodium phosphate, Na <sub>3</sub> PO <sub>4</sub>	trimethylamine, (CH <sub>3</sub> ) <sub>3</sub> N	



# **Bases**

Bases are another class of electrolytes. Unlike acids, which are usually liquids or gases, many common bases are solids. Solutions of bases are slippery to the touch, but touching bases is an unsafe way to identify them. The slippery feel comes about because bases react with oils in your skin, converting them into soaps. This property of attacking oils and greases makes bases useful in cleaning agents, such as those in **Figure 5**.

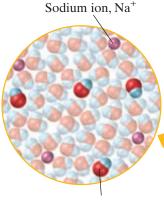
Some bases, such as magnesium hydroxide,  $Mg(OH)_2$ , are almost insoluble in water. Other bases, such as potassium hydroxide, are so soluble that they will absorb water vapor from the air and dissolve in the water. A base that is very soluble in water is called an *alkali*, a term that you also know describes the Group 1 metals of the periodic table. These metals react with water to form hydroxides that are water-soluble alkalis. The hydroxide-rich solutions that form when bases dissolve in water are said to be *basic* or *alkaline*.

Just as acids may be strong or weak depending on whether they ionize completely or reach an equilibrium between ionized and un-ionized forms, bases are also classified as strong or weak. **Table 2** lists several bases of each class.



#### Figure 5

A variety of bases, including ammonia, sodium hydroxide, and sodium bicarbonate, can be found in products used around the home. **Figure 6 a** Sodium hydroxide is a strong base. It dissociates completely in aqueous solution.

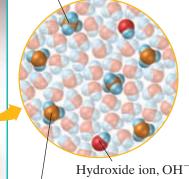


Hydroxide ion, OH-



**b** Only a small portion of the dissolved molecules of ammonia, a weak base, react with water. Most of the ammonia remains as neutral molecules.

Ammonium ion, NH<sub>4</sub><sup>+</sup>



Ammonia molecule, NH<sub>3</sub>

## **Bases Generate Hydroxide Ions**

The following equation can be used to describe the dissolving of sodium hydroxide, a **strong base**, in water.

$$NaOH(s) \rightarrow Na^+(aq) + OH^-(aq)$$

The ions dissociate in solution as they become surrounded by water molecules and float away independently.

Ammonia is a typical **weak base.** At room temperature, ammonia is a gas,  $NH_3(g)$ , but it is very soluble in water, forming  $NH_3(aq)$ . A few of the ammonia molecules in solution react with water to reach the equilibrium system described by the equation below.

$$NH_3(aq) + H_2O(l) \rightleftharpoons NH_4^+(aq) + OH^-(aq)$$

 $NH_4^+(aq)$  is the ammonium ion. The vast majority of ammonia molecules, however, remain un-ionized at any given time.

Both strong and weak bases generate hydroxide ions when they dissolve in water, as **Figure 6** shows. This property is the basis of the Arrhenius definitions of a base.

Many oxides, carbonates, and phosphates are bases, too. Potassium oxide is a strong base. It reacts with water as shown below:

$$K_2O(s) + H_2O(l) \longrightarrow 2K^+(aq) + 2OH^-(aq)$$

Soluble carbonates are weak bases, however, because the dissolved carbonate ion establishes the following equilibrium in water:

$$\operatorname{CO}_3^{2-}(aq) + \operatorname{H}_2\operatorname{O}(l) \rightleftharpoons \operatorname{HCO}_3^{-}(aq) + \operatorname{OH}^{-}(aq)$$

The equilibrium system contains a low concentration of hydroxide ions, a low concentration of hydrogen carbonate ions,  $HCO_3^-(aq)$ , and a greater concentration of unreacted carbonate ions,  $CO_3^{2-}(aq)$ .

#### strong base

a base that ionizes completely in a solvent

#### weak base

a base that releases few hydroxide ions in aqueous solution



#### SAFETY PRECAUTIONS

# Acids and Bases in the Home

Because taste and feel are not safe ways to determine whether a substance is an acid or a base, you should use an indicator to recognize acids and bases. As its name suggests, an *indicator* indicates whether a solution is acidic or basic. It does this by changing color.

#### PROCEDURE

**1.** Using a **blender**, grind **red cabbage** with **water**.

- **2.** Strain the liquid into a **large beaker**, and dilute it with water. You now have an indicator.
- **3.** Using your indicator, test **various household products** by adding each product to a separate **small beaker** containing a sample of the indicator. Start with an item that you know is an acid and an item that you know is a base.



#### ANALYSIS

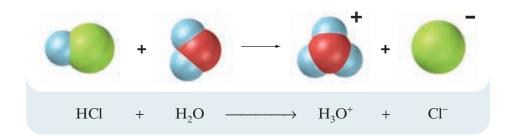
- **1.** What color is the indicator in acidic solution? in basic solution?
- **2.** Are cleaning products more likely to be acidic or basic?
- **3.** Are food products more likely to be acidic or basic?

# **Brønsted-Lowry Classification**

The definitions of *Arrhenius acid* and *Arrhenius base* given earlier in this book are variants of the definitions of *acid* and *base* originally proposed by Arrhenius in the late 19th century. One drawback that the Arrhenius definitions have is that they are limited to aqueous solutions: HCl, for instance, should be considered an acid whether it is in the form of a pure gas or in aqueous solution. Another limitation is that the Arrhenius definition cannot classify substances that sometimes act as acids and sometimes act as bases.

#### **Brønsted-Lowry Acids Donate Protons**

In 1923, the Danish chemist Johannes Brønsted proposed a broader definition of *acid*. Surprisingly, the same year, the British scientist Thomas Lowry happened to make exactly the same proposal independently. Their idea was to apply the name *acid* to any species that can donate a proton. Recall that a proton is a hydrogen atom that has lost its electron; it is a hydrogen ion and can be represented as H<sup>+</sup>. Such molecules or ions are now called **Brønsted-Lowry acids.** A reaction showing hydrochloric acid, a representative Brønsted-Lowry acid, is depicted in **Figure 7**.



#### **Brønsted-Lowry acid**

a substance that donates a proton to another substance

#### Figure 7

When hydrogen chloride dissolves in water, a proton is transferred from the HCl molecule (leaving behind  $Cl^{-}$ ) to an H<sub>2</sub>O molecule (forming H<sub>3</sub>O<sup>+</sup>).

We might also think of the reaction occurring when HCl dissolves in water as proceeding in two steps:

> $HCl \rightarrow H^+ + Cl^$ followed by  $H^+ + H_2O \longrightarrow H_3O^+$

The reaction shows HCl acting as an Arrhenius acid, forming a hydronium ion. Because the reaction also involves a proton transfer, hydrochloric acid is also a Brønsted-Lowry acid. All Arrhenius acids are, by definition, also Brønsted-Lowry acids.

#### **Brønsted-Lowry Bases Accept Protons**

As you might expect based on their definition of an acid, Brønsted and Lowry defined a base as a proton acceptor. In the reaction taking place in Figure 8, ammonia, NH<sub>3</sub>, serves as the proton acceptor and is therefore a **Brønsted-Lowry base.** Ammonia also functions as a proton acceptor when it dissolves in water, as in the equation below.

$$NH_3(aq) + H_2O(l) \rightleftharpoons NH_4^+(aq) + OH^-(aq)$$

Again, notice that ammonia, a Brønsted-Lowry base, is also an Arrhenius base. All Arrhenius bases are also Brønsted-Lowry bases. Ammonia does not have to react in aqueous solution to be considered a Brønsted-Lowry base. Even as a gas, ammonia accepts a proton from hydrogen chloride, as Figure 8 shows.



#### **Brønsted-Lowry base**

a substance that accepts a proton

#### **Figure 8**

each escaped from aqueous solution combine to form a cloud of solid ammonium chloride,  $NH_4Cl(s)$ 

#### **Conjugate Acids and Bases**

In the language of Brønsted and Lowry, an acid-base reaction is very simple: one molecule or ion passes a proton to another molecule or ion. Whatever loses the proton is an acid, and whatever accepts the proton is a base.

Look again at the equation for the reversible reaction of ammonia,  $NH_3$ , with water:

$$NH_3(aq) + H_2O(l) \rightleftharpoons NH_4^+(aq) + OH^-(aq)$$
  
base acid

Water donates a proton to ammonia, so it is an acid. Ammonia accepts the proton, so it is a base. The ammonium ion forms when  $NH_3$  receives the proton, and the hydroxide ion forms when  $H_2O$  has lost the proton.

Notice that the reaction is reversible, so it can be written with the products as reactants. When the reaction is written that way, we can identify another acid and another base.

$$NH_4^+(aq) + OH^-(aq) \rightleftharpoons NH_3(aq) + H_2O(l)$$
  
acid base

In this reaction, the ammonium ion donates a proton to the hydroxide ion.  $NH_4^+$  is the acid, and  $OH^-$  is the base. The ammonium ion is called the **conjugate acid** of the base, ammonia. The hydroxide ion is called the **conjugate base** of the acid, water.

$$\begin{array}{rcl} \mathrm{NH}_3(aq) + \mathrm{H}_2\mathrm{O}(l) & \rightleftharpoons & \mathrm{NH}_4^+(aq) & + & \mathrm{OH}^-(aq) \\ & & & & \mathrm{acid} & & & \mathrm{conjugate \ acid} & & & & \mathrm{conjugate \ base} \end{array}$$

Every Brønsted-Lowry acid has a conjugate base, and every Brønsted-Lowry base has a conjugate acid. **Table 3** lists many such acid-base pairs.

conjugate acid

an acid that forms when a base gains a proton

#### conjugate base

a base that forms when an acid loses a proton

Table 3         Conjugate Acid-Base Pairs		
Acid	Conjugate base	
hydrochloric acid, HCl	chloride ion, Cl <sup>-</sup>	
sulfuric acid, H <sub>2</sub> SO <sub>4</sub>	hydrogen sulfate ion, HSO <sub>4</sub>	
hydronium ion, H <sub>3</sub> O <sup>+</sup>	water, H <sub>2</sub> O	
hydrogen sulfate ion, HSO <sub>4</sub>	sulfate ion, SO <sub>4</sub> <sup>2-</sup>	
hypochlorous acid, HOCl	hypochlorite ion, ClO <sup>-</sup>	
dihydrogen phosphate ion, $H_2PO_4^-$	monohydrogen phosphate ion, HPO <sub>4</sub> <sup>2-</sup>	
ammonium ion, NH <sub>4</sub> <sup>+</sup>	ammonia, NH <sub>3</sub>	
hydrogen carbonate ion, HCO <sub>3</sub>	carbonate ion, $CO_3^{2-}$	
water, H <sub>2</sub> O	hydroxide ion, OH <sup>-</sup>	
Conjugate acid	Base	

#### amphoteric

describes a substance, such as water, that has the properties of an acid and the properties of a base

#### **Amphoteric Species Are Both Acids and Bases**

Did you notice that some species appear in both the "Acid" and the "Base" columns in **Table 3?** Several species can both donate and accept protons. Such species are described as **amphoteric.** The hydrogen carbonate ion,  $HCO_3^-$ , is amphoteric in aqueous solution, for example. It can act as an acid by donating a proton to an ammonia molecule, as represented by the following equation:

 $\begin{array}{c} \mathrm{HCO}_{3}^{-}(aq) + \mathrm{NH}_{3}(aq) \rightleftharpoons \mathrm{CO}_{3}^{2-}(aq) + \mathrm{NH}_{4}^{+}(aq) \\ \text{acid} & \text{base} \end{array}$ 

Alternatively, the hydrogen carbonate ion can act as a base when, for example, it accepts a proton from a hydronium ion in the reaction described by the equation below.

 $\begin{array}{c} \mathrm{HCO}_{3}^{-}(aq) + \mathrm{H}_{3}\mathrm{O}^{+}(aq) \rightleftharpoons \mathrm{H}_{2}\mathrm{CO}_{3}(aq) + \mathrm{H}_{2}\mathrm{O}(l) \\ \text{base} & \text{acid} \end{array}$ 

Water itself is amphoteric. A water molecule can donate a proton and become a hydroxide ion in the process. Or it can accept a proton to become a hydronium ion. The consequences of this fact are described in the next section.



# **UNDERSTANDING KEY IDEAS**

- **1.** List the observable properties of an acid.
- 2. How did Arrhenius define a base?
- **3.** Giving examples, explain how strong acids and weak acids differ.
- **4.** How does the Brønsted-Lowry definition of an acid differ from the Arrhenius definition of an acid?
- **5.** Write an equation that demonstrates the properties of acids and bases, as defined by Brønsted and Lowry.
- **6.** Define a conjugate acid-base pair, and give an example.
- 7. Show chemical equations for the reaction of water with (a) an acid of your choosing and (b) a base of your choosing.

## **CRITICAL THINKING**

- **8.** Could a Brønsted-Lowry acid *not* be an Arrhenius acid? Explain.
- **9.** How would [OH<sup>-</sup>] in an ammonia solution compare with [OH<sup>-</sup>] in a sodium hydroxide solution of similar concentration?
- **10.** Write the formulas of the conjugate acid and the conjugate base of the  $H_2PO_4^-$  ion.
- **11.** Write an equation describing a proton transfer between  $H_2SO_4(aq)$  and  $SO_4^{2-}(aq)$ .
- **12.** Why can magnesium hydroxide be described as a strong base even though it is only slightly soluble in water?
- **13.** Identify two acids and their conjugate bases in the following reaction.

 $H_2SO_4(aq) + SO_3^{2-}(aq) \rightleftharpoons HSO_4(aq) + HSO_3(aq)$ 

#### S E C T I O N



# Acidity, Basicity, and pH

#### **Key Terms**

#### **O**BJECTIVES

- self-ionization constant of water, K<sub>w</sub>
- neutral
- ۰pH
- indicator

- **Use** *K<sub>w</sub>* in calculations.
- **Explain** the relationship between pH and H<sub>3</sub>O<sup>+</sup> concentration.
- **Perform** calculations using pH,  $[H_3O^+]$ ,  $[OH^-]$ , and  $K_w$ .
- Describe two methods of measuring pH.

# **The Self-Ionization of Water**

You have just learned that water is both an acid and a base. This means that a water molecule can either give or receive a proton. So what happens when one molecule of water donates a proton to another molecule of water? The reaction is described by the equation below.

> $H_2O(l) + H_2O(l) \rightleftharpoons H_3O^+(aq) + OH^-(aq)$ base acid

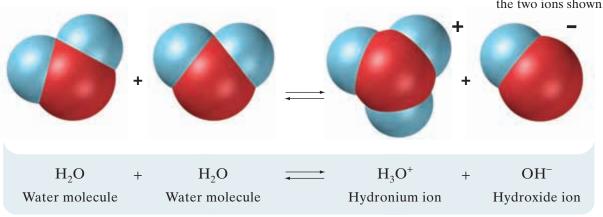
As also shown in **Figure 9**, a pair of water molecules are in equilibrium with two ions—a hydronium ion and a hydroxide ion—in a reaction known as the *self-ionization of water*.

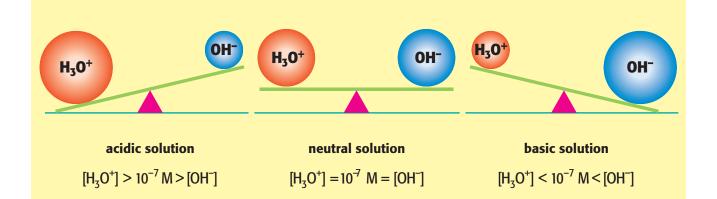
Thus, even pure water contains ions. The chemical equation shows that the two ions are produced in equal numbers. Therefore, in pure water, the two ions must share the same concentration. Experiments show that this concentration is  $1.00 \times 10^{-7}$  M at 25°C.

$$[H_3O^+] = [OH^-] = 1.00 \times 10^{-7} M$$

Figure 9

In water and aqueous solutions, an equilibrium exists between  $H_2O$  and the two ions shown.





#### Figure 10

When the concentration of  $H_3O^+$  goes up, the concentration of  $OH^$ goes down, and vice versa.

# the self-ionization constant of water, *K*<sub>w</sub>

the product of the concentrations of the two ions that are in equilibrium with water;  $[H_3O^+][OH^-]$ 

#### Topic Link

Refer to the "Chemical Equilibrium" chapter for a discussion of equilibrium constants.

#### **The Self-Ionization Constant of Water**

The equilibrium between water and the ions it forms is described by the following equation:

$$2H_2O(l) \rightleftharpoons H_3O^+(aq) + OH^-(aq)$$

Recall that an equilibrium-constant expression relates the concentrations of species involved in an equilibrium. The relationship for the water equilibrium is simply  $[H_3O^+][OH^-] = K_{eq}$ . This equilibrium constant, called the **self-ionization constant of water**, is so important that it has a special symbol,  $K_w$ . Its value can be found from the known concentrations of the hydronium and hydroxide ions in pure water, as follows:

$$[H_3O^+][OH^-] = K_w = (1.00 \times 10^{-7})(1.00 \times 10^{-7}) = 1.00 \times 10^{-14}$$

The product of these two ion concentrations is always a constant. Thus, anything that increases one of the ion concentrations decreases the other, as elaborated in **Table 4** and illustrated in **Figure 10**. Likewise, if you know one of the ion concentrations, you can calculate the other. The concentration of hydronium ions in a solution expresses its *acidity*. The concentration of hydroxide ions in a solution expresses its *basicity*.

#### Table 4Concentrations and Kw

Solution	[H <sub>3</sub> O <sup>+</sup> ] (M)	[OH <sup>_</sup> ] (M)	$K_w = [H_3O^+][OH^-]$
Pure water	$1.0 \times 10^{-7}$	$1.0\times10^{-7}$	$1.0\times10^{-14}$
0.10 M strong acid	$1.0\times10^{-1}$	$1.0\times10^{-13}$	$1.0\times10^{-14}$
0.010 M strong acid	$1.0\times10^{-2}$	$1.0\times10^{-12}$	$1.0\times10^{-14}$
0.10 M strong base	$1.0\times10^{-13}$	$1.0 \times 10^{-1}$	$1.0 \times 10^{-14}$
0.010 M strong base	$1.0\times10^{-12}$	$1.0\times10^{-2}$	$1.0\times10^{-14}$
0.025 M strong acid	$2.5 \times 10^{-2}$	$4.0 \times 10^{-13}$	$1.0 \times 10^{-14}$
0.025 M strong base	$4.0 \times 10^{-13}$	$2.5 \times 10^{-2}$	$1.0 \times 10^{-14}$

# SAMPLE PROBLEM A

# Determining $[OH^-]$ or $[H_3O^+]$ Using $K_w$

What is  $[OH^-]$  in a  $3.00 \times 10^{-5}$  M solution of HCl?

#### **1** Gather information.

Because HCl is a strong acid, all HCl in an aqueous solution ionizes according to the equation below.

$$\operatorname{HCl}(g) + \operatorname{H}_2\operatorname{O}(l) \longrightarrow \operatorname{H}_3\operatorname{O}^+(aq) + \operatorname{Cl}^-(aq)$$

Therefore, a  $3.00 \times 10^{-5}$  M solution of HCl has

$$[H_3O^+] = 3.00 \times 10^{-5} \text{ M}.$$

The self-ionization constant of water is

 $K_w = [H_3O^+][OH^-] = 1.00 \times 10^{-14}.$ 

#### 2 Plan your work.

$$K_w = 1.00 \times 10^{-14} = [H_3O^+][OH^-] = (3.00 \times 10^{-5})[OH^-]$$

Values of  $[H_3O^+]$  and of  $[H_3O^+][OH^-]$ ,  $K_w$ , are known. Therefore,  $[OH^-]$  can be found by division.

#### **3** Calculate.

$$[OH^{-}] = \frac{K_w}{[H_3O^{+}]} = \frac{1.00 \times 10^{-14}}{3.00 \times 10^{-5}} = 3.33 \times 10^{-10} M$$

#### Verify your results.

Multiplying the values for  $[H_3O^+]$  and  $[OH^-]$  gives the known  $K_w$  and confirms that the concentration of hydroxide ion in the solution is  $3.33 \times 10^{-10}$  M.

#### PRACTICE

- Calculate the hydronium ion concentration in an aqueous solution that has a hydroxide ion concentration of  $7.24 \times 10^{-4}$  M.
- **2** What is  $[OH^-]$  in a 0.450 M solution of HNO<sub>3</sub>?
- What is  $[H_3O^+]$  in a solution of NaOH whose concentration is  $3.75 \times 10^{-2}$  M?
- 4 Calculate the hydroxide ion concentration of a 0.200 M solution of HClO<sub>4</sub>.
- 5 If  $1.2 \times 10^{-4}$  moles of magnesium hydroxide, Mg(OH)<sub>2</sub>, are dissolved in 1.0 L of aqueous solution, what are [OH<sup>-</sup>] and [H<sub>3</sub>O<sup>+</sup>]?

#### **PRACTICE HINT**

Remember that  $[H_3O^+]$ is equivalent to the concentration of the acid itself only if the acid is a strong acid. The same is true for  $[OH^-]$  and strong bases.





#### neutral

describes an aqueous solution that contains equal concentrations of hydronium ions and hydroxide ions

#### pН

a value used to express the acidity or alkalinity of a solution; it is defined as the logarithm of the reciprocal of the concentration of hydronium ions; a pH of 7 is neutral, a pH of less than 7 is acidic, and a pH of greater than 7 is basic

# The Meaning of pH

You have probably seen commercials in which products, such as that pictured in Figure 11 on the next page, are described as "pH balanced." Perhaps you know that pH has to do with how basic or acidic something is. You may have learned that the pH of pure water is 7 and that acid rain has a lower pH. But what does pH actually mean?

#### pH and Acidity

When acidity and basicity are exactly balanced such that the numbers of  $H_3O^+$  and  $OH^-$  ions are equal, we say that the solution is **neutral.** Pure water is neutral because it contains equal amounts of the two ions.

Two of the solutions listed in Table 5 are neutral: both have a hydronium ion concentration of  $1.00 \times 10^{-7}$  M. The other solutions are either acidic or basic, depending on whether a strong acid or a strong base was dissolved in water. The solution listed last in Table 5 was made by dissolving 0.100 mol of NaOH in 1.00 L of water, so it has a hydroxide ion concentration of 0.100 M. Its hydronium ion concentration can be calculated using  $K_w$ , as shown below.

$$[H_3O^+] = \frac{[H_3O^+][OH^-]}{[OH^-]} = \frac{1.00 \times 10^{-14}}{0.100} = 1.00 \times 10^{-13}$$

Notice that the hydronium ion concentrations in the listed solutions span a very wide range-in fact a trillionfold range. You can see that working with  $[H_3O^+]$  can involve awkward negative exponents. In part to avoid this inconvenience, scientists adopted the suggestion, made by the Danish chemist Søren Sørensen in 1909, to focus not on the value of  $[H_3O^+]$  but on the power of 10 that arises when  $[H_3O^+]$  is expressed in scientific notation. Sørensen proposed using the negative of the power of 10 (that is, the negative logarithm) of  $[H_3O^+]$  as the index of basicity and acidity. He called this measure the **pH**. The letters p and H represent power of hydrogen. Keep in mind that because pH is a negative logarithmic scale, a lower pH reflects a higher hydronium ion concentration.

Table 5pH Values at Specified $[H_3O^+]$		
Solution	[H <sub>3</sub> O <sup>+</sup> ] (M)	рН
1.00 L of H <sub>2</sub> O	$1.00 \times 10^{-7}$	7.00
0.100 mol HCl in 1.00 L of $H_2O$	$1.00 \times 10^{-1}$	1.00
0.0100 mol HCl in 1.00 L of $H_2O$	$1.00 \times 10^{-2}$	2.00
0.100 mol NaCl in 1.00 L of $H_2O$	$1.00 \times 10^{-7}$	7.00
0.0100 mol NaOH in 1.00 L of $H_2O$	$1.00 \times 10^{-12}$	12.00
0.100 mol NaOH in 1.00 L of $H_2O$	$1.00 \times 10^{-13}$	13.00

#### **Calculating pH from [H<sub>3</sub>O<sup>+</sup>]**

Based on Sørensen's definition, pH can be calculated by the following mathematical equation:

$$pH = -log [H_3O^+]$$

Because of the negative sign, as the hydronium ion concentration increases, the pH will *decrease*. A solution of pH 0 is very acidic. A solution of pH 14 is very alkaline. A solution of pH 7 is neutral.

The equation above may be rearranged to calculate the hydronium ion concentration from the pH. In that form, the equation is as follows:

$$[H_3O^+] = 10^{-pH}$$

When the pH is a whole number, you can do this calculation in your head. For example, if a solution has a pH of 3, its  $[H_3O^+]$  is  $10^{-3}$  M, or 0.001 M.

Because pH is related to powers of 10, a change in one pH unit corresponds to a tenfold change in the concentrations of the hydroxide and hydronium ions. Therefore, a solution whose pH is 2.0 has a  $[H_3O^+]$  that is ten times greater than a solution whose pH is 3.0 and 100 times greater than a solution whose pH is 4.0.



# Figure 11

Soap manufacturers sometimes make claims about the pH of their products.



# **Using Logarithms in pH Calculations**

It is easy to find the pH or the  $[H_3O^+]$  of a solution by using a scientific calculator. Because calculators differ, check your manual to find out which keys are used for log and antilog functions and how to use these functions.

# **1. Calculating pH from [H\_3O^+]**

(see Sample Problem B for an example)

Use the definition of pH:

$$pH = -log [H_3O^+]$$

- Take the logarithm of the hydronium ion concentration.
- Change the sign (+/–).
- The result is the pH.

2. Calculating [H<sub>3</sub>O<sup>+</sup>] from pH (see Sample Problem C for an example)

If you rearrange  $pH = -log [H_3O^+]$  to solve for  $[H_3O^+]$ , the equation becomes

$$[H_3O^+] = 10^{-pH}$$

- Change the sign of the pH (+/-)
- Raise 10 to the negative pH power (take the antilog).
- The result is  $[H_3O^+]$ .

# SAMPLE PROBLEM B

# **Calculating pH for an Acidic or Basic Solution**

What is the pH of (a) a 0.000 10 M solution of HNO<sub>3</sub>, a strong acid, and (b) a 0.0136 M solution of KOH, a strong base?

#### Gather information.

(a) Concentration of HNO<sub>3</sub> solution = 0.000 10 M =  $1.0 \times 10^{-4}$  M; pH = ? (b) Concentration of KOH solution = 0.0136 M =  $1.36 \times 10^{-2}$  M; pH = ?  $K_w = 1.00 \times 10^{-14}$ 

#### 2 Plan your work.

Because HNO<sub>3</sub> and KOH are strong electrolytes, their aqueous solutions are completely ionized.

(a) Therefore, for HNO<sub>3</sub> solution,  $[H_3O^+] = 1.0 \times 10^{-4} \text{ M}.$ 

(b) Therefore, for KOH solution,  $[OH^{-}] = 1.36 \times 10^{-2} \text{ M}.$ 

The equation relating pH to  $[H_3O^+]$  is pH =  $-\log [H_3O^+]$ . This equation alone is adequate for (a). For (b), you must first use  $K_w$  to calculate  $[H_3O^+]$  from  $[OH^-]$ .

#### **3** Plan your work.

Using a scientific calculator and following the instructions under item 1 of **Skills Toolkit 1**, one calculates for (a)

$$pH = -log [H_3O^+] = -log (1.0 \times 10^{-4}) = -(-4.00) = 4.00$$

For (b), 
$$[H_3O^+] = \frac{K_w}{[OH^-]} = \frac{1.00 \times 10^{-14}}{1.36 \times 10^{-2}} = 7.35 \times 10^{-13}$$
 and then

$$pH = -log [H_3O^+] = -log (7.35 \times 10^{-13}) = -(-12.13) = 12.13.$$

#### **4** Verify your results.

Because the solution in (a) is acidic, a pH between 0 and 7 is expected, so the calculated value of 4.00 is reasonable. The solution in (b) will be basic; therefore, a pH between 7 and 14 is expected. Therefore, the answer pH = 12.13 is reasonable.

## PRACTICE

- Calculate pH if  $[H_3O^+] = 5.0 \times 10^{-3}$  M.
- 2 What is the pH of a 0.2 M solution of a strong acid?
- **5** Calculate pH if  $[OH^{-}] = 2.0 \times 10^{-3}$  M.
  - What is the pH of a solution that contains 0.35 mol/L of the strong base NaOH?

#### **PRACTICE HINT**

Because it is easy to make calculator errors when dealing with logarithms, always check to see that answers to pH problems are reasonable. For example, negative pH values and pH values greater than 14 are unlikely.



# SAMPLE PROBLEM C

# Calculating $[H_3O^+]$ and $[OH^-]$ from pH

What are the concentrations of the hydronium and hydroxide ions in a sample of rain that has a pH of 5.05?

#### Gather information.

pH = 5.05  $K_w = 1.00 \times 10^{-14}$   $[H_3O^+] = ?$  $[OH^-] = ?$ 

#### 2 Plan your work.

Because you know the rain's pH, the equation  $[H_3O^+] = 10^{-pH}$  can be used to find the hydronium ion concentration.

Then the equation  $[H_3O^+][OH^-] = K_w$  can be rearranged and used to find  $[OH^-]$ .

#### 3 Calculate.

Using a scientific calculator and following the instruction under item 2 of **Skills Toolkit 1**, one finds

$$[H_3O^+] = 10^{-pH} = 10^{-5.05} = 8.9 \times 10^{-6} M_{\odot}$$

Next, 
$$[OH^{-}] = \frac{K_w}{[H_3O^{+}]} = \frac{1.00 \times 10^{-14}}{8.9 \times 10^{-6}} = 1.1 \times 10^{-9} M.$$

The concentrations of the hydronium and hydroxide ions are  $8.9 \times 10^{-6}$  M and  $1.1 \times 10^{-9}$  M, respectively.

#### Verify your results.

The rain's pH is mildly acidic, so the hydronium ion concentration should be more than  $1.0 \times 10^{-7}$  M, and the hydroxide concentration should be less than  $1.0 \times 10^{-7}$  M. Thus, the answers are reasonable.

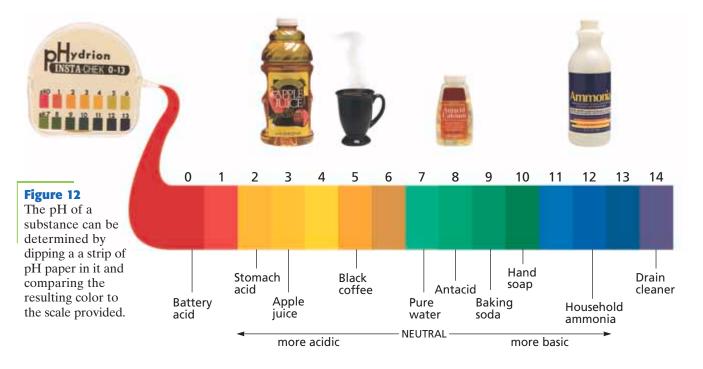
### PRACTICE

- What is the hydronium ion concentration in a fruit juice that has a pH of 3.3?
- 2 A commercial window-cleaning liquid has a pH of 11.7. What is the hydroxide ion concentration?
- If the pH of a solution is 8.1, what is [H<sub>3</sub>O<sup>+</sup>] in the solution? What is [OH<sup>-</sup>] in the solution?
- A Normal human blood has a hydroxide ion concentration that ranges from  $1.7 \times 10^{-7}$  M to  $3.5 \times 10^{-7}$  M, but diabetics often have readings outside this range. A patient's blood has a pH of 7.67. Is there cause for concern?

#### PRACTICE HINT

For further verification, you could recalculate the pH from the found concentrations by using the methods in Sample Problems B and C.





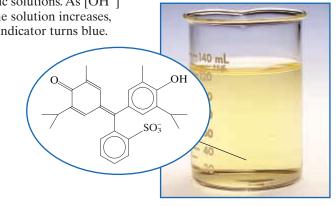
# **Measuring pH**

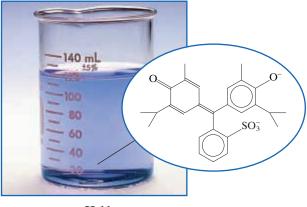
Measuring pH is an operation that is carried out frequently, for a variety of reasons, in chemical laboratories. There are two ways to measure pH. The first method, which uses indicators, is quick and convenient but does not give very precise results. The second method, which uses a pH meter, is very precise but is more complicated and expensive.

#### Indicators

Certain dyes, known as **indicators,** turn different colors in solutions of different pH. The pH paper pictured in **Figure 12** contains a variety of indicators and can develop a rainbow of colors, each of which corresponds to a particular pH value.

Thymol blue is an example of an indicator. It is yellow in solutions whose pH is between 3 and 8 but blue in solutions whose pH is 10 or higher. **Figure 13** shows the structure of the organic ion responsible for the yellow color—it is a weak acid. The blue form is the conjugate base.





pH 11

# indicator

a compound that can reversibly change color depending on the pH of the solution or other chemical change

#### Figure 13

The indicator thymol blue is yellow in neutral and acidic solutions. As [OH<sup>-</sup>] in the solution increases, the indicator turns blue. Dozens of indicator dyes are available. Some indicators, such as litmus, are natural products, but most are synthetic. Each indicator has its own colors and its individual range of pH over which it changes shade. By suitably blending several indicators, chemists have prepared "universal indicators," which turn different colors throughout the entire pH range. One such universal indicator is incorporated into the "pH paper" shown in **Figure 12.** By matching the color the paper develops to a standard chart, one can easily measure the solution's approximate pH.

#### **pH Meters**

The pH of a solution is being measured by a pH meter in **Figure 14.** A pH meter is an electronic instrument equipped with a probe that can be dipped into a solution of unknown pH. The probe has two electrodes, one of which is sensitive to the hydronium ion. An electrical voltage develops between the two electrodes, and the circuitry measures this voltage very precisely. The instrument converts the measurement into a pH reading, which is displayed on the meter's screen.

After calibration with standard solutions of known pH, a pH meter can measure pH with a precision of 0.01 pH units, which is much greater that the precision of measurements with indicators.



**Figure 14** A pH meter is a

A pH meter is an electrochemical instrument that can measure pH accurately.

# **2** Section Review

#### **UNDERSTANDING KEY IDEAS**

- **1.** Describe the relationship between hydronium and hydroxide ion concentrations in an aqueous solution.
- **2.** What does pH measure? How is pH defined?
- **3.** What is a *neutral* solution? What is its pH?
- **4.** Write equations linking the terms  $K_w$ , pH,  $[H_3O^+]$ , and  $[OH^-]$ .
- **5.** The pH of pancreatic juice is 7.9. Is pancreatic juice acidic or basic?
- **6.** What methods are used to measure pH? Briefly describe how each method works.

#### **PRACTICE PROBLEMS**

The hydronium ion concentration in a solution is 3.16 × 10<sup>-3</sup> mol/L. What is [OH<sup>-</sup>]? What is the pH?

- **8.** The pH of vinegar is 2.9. Calculate the concentrations of  $H_3O^+$  and OH.
- **9.** If 5.3 g of the strong base NaOH is dissolved in water to form 1500 mL of solution, what are the pH,  $[H_3O^+]$ , and  $[OH^-]$ ?
- **10.** The  $[OH^{-}]$  of a fruit juice is  $3.2 \times 10^{-11}$  M. What is the pH?
- **11.** What amount in moles of a strong acid such as HBr must be dissolved in 1.00 L of water to prepare a solution whose pH is 2.00?
- 12. What volume of solution is needed to dissolve 1.0 mol of a strong base such as KOH to make a solution whose pH is 12.5?

#### **CRITICAL THINKING**

- **13.** Why is "deionized water" *not* an entirely accurate description of pure water?
- **14.** Can pH be negative? Why or why not?
- **15.** Why would pH paper be unsuitable for measuring blood pH?

#### SECTION



# **Neutralization and Titrations**

**Predict** the product of an acid-base reaction.

concentration of an acid or base solution.

**Describe** the conditions at the equivalence point in a titration.

**Explain** how you would select an indicator for an acid-base titration.

**Describe** the procedure for carrying out a titration to determine the

The solution of strong acid in the beaker on the left in Figure 15 contains

a high  $H_3O^+$  concentration: high enough to react with and dissolve metals. The solution of strong base on the right is concentrated enough in OH<sup>-</sup>

to free a grease-clogged drain. Yet when these acidic and basic solutions

are mixed in equal amounts, the solution formed has little effect on metal

or grease. What has occurred? Because the relationship  $[H_3O^+][OH^-] =$ 

 $1.0 \times 10^{-14}$  must always be true, high concentrations of H<sub>3</sub>O<sup>+</sup>(aq) and

 $OH^{-}(aq)$  cannot coexist. Most of these ions have reacted with each other

**OBJECTIVES** 

Neutralization

#### **Key Terms**


- neutralization reaction
- equivalence point
- titration
- titrant
- standard solution
- transition range
- end point

Figure 15

paper red.


#### neutralization reaction

the reaction of the ions that characterize acids (hydronium ions) and the ions that characterize bases (hydroxide and a salt



in a process known as a **neutralization reaction**.

**b** This beaker contains a solution of sodium hydroxide, a strong base. This solution turns pH paper blue.



**c** The neutralization reaction produces a sodium nitrate solution, which has a neutral pH of 7.

ions) to form water molecules

a This beaker contains a

#### **All Neutralizations Are the Same Reaction**

When solutions of a strong acid and a strong base, having exactly equal amounts of  $H_3O^+(aq)$  and  $OH^-(aq)$  ions, are mixed, almost all of the hydronium and hydroxide ions react to form water. The reaction is described by the equation below.

$$H_3O^+(aq) + OH^-(aq) \longrightarrow 2H_2O(l)$$

This same reaction happens regardless of the identities of the strong acid and strong base.

Suppose, as in **Figure 16**, that the acid was hydrochloric acid, HCl, and the base was sodium hydroxide, NaOH. When these solutions are mixed, the result will be a solution of only water and the spectator ions sodium and chloride. This is just a solution of sodium chloride. You can prepare the same solution by dissolving common salt, NaCl(s), in water.

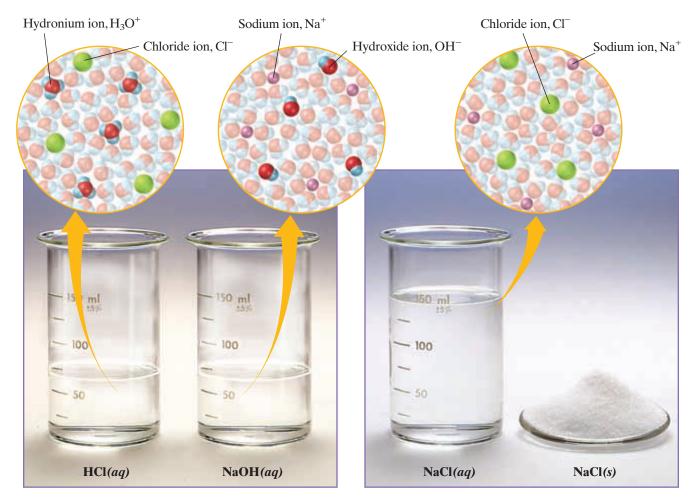
You may sometimes see this reaction described as follows:

$$HCl + NaOH \rightarrow NaCl + H_2O$$

Arrhenius might have said "an acid plus a base produces a salt plus water." This representation can be misleading because the only reactants are  $H_3O^+(aq)$  and  $OH^-(aq)$  ions and the only product is  $H_2O$ .

Figure 16

After hydrochloric acid neutralizes a solution of sodium hydroxide, the only solutes remaining are Na<sup>+</sup>(*aq*) and Cl<sup>-</sup>(*aq*). When the water is evaporated, a small amount of sodium chloride crystals, which will be just like the ones shown, will be left.



#### Figure 17

**a** A titration is done by using a buret, as shown here, to deliver a measured volume of titrant into a solution of unknown concentration.



**b** When reading the liquid level in a buret, you must read the level at the bottom of the meniscus. Here, the reading is 0.42 mL.





#### equivalence point

the point at which the two solutions used in a titration are present in chemically equivalent amounts

#### titration

a method to determine the concentration of a substance in solution by adding a solution of known volume and concentration until the reaction is completed, which is usually indicated by a change in color

#### titrant

a solution of known concentration that is used to titrate a solution of unknown concentration

#### standard solution

a solution of known concentration

# **Titrations**

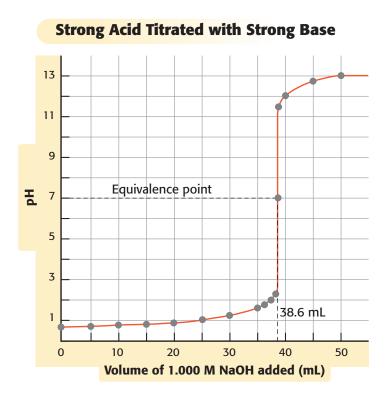
If an acidic solution is added gradually to a basic solution, at some point the neutralization reaction ends because the hydroxide ions become used up. Likewise, if a basic solution is added to an acid, eventually all of the hydronium ions will be used up. The point at which a neutralization reaction is complete is known as the **equivalence point.** 

When a solution of a strong base is added to a solution of a strong acid, the equivalence point occurs when the amount of added hydroxide ions equals the amount of hydronium ions originally present. As you have learned, at 25°C this is the point at which both  $H_3O^+(aq)$  and  $OH^-(aq)$  ions have concentrations of  $1.0 \times 10^{-7}$  M, and the pH is 7.

The gradual addition of one solution to another to reach an equivalence point is called a **titration**. The purpose of a titration is to determine the concentration of an acid or a base. In addition to the two solutions, the equipment needed to carry out a titration usually includes two burets, a titration flask, and a suitable indicator. **Skills Toolkit 2,** later in this section, will describe how this equipment is used to perform a titration.

If an acid is to be titrated with a base, one buret is used to measure the volume of the acid solution dispensed into the titration flask. The second buret is used to deliver and measure the volume of the alkaline solution, as shown in **Figure 17.** The solution added in this way is called the **titrant.** Titrations can just as easily be carried out the other way around. That is, acid titrant may be added to a basic solution in the flask.

To find the concentration of the solution being titrated, you must, of course, already know the concentration of the titrant. A solution whose concentration is already known is called a **standard solution**. The concentration of a standard solution has usually been determined by reacting the solution with a precisely weighed mass of a solid acid or base.



#### Figure 18

This graph of pH versus the volume of 1.000 M NaOH added to an HCl solution indicates that the equivalence point occurred after 38.6 mL of titrant was added.

#### **The Equivalence Point**

As titrant is added to the flask containing the solution of unknown concentration, pH is measured. A distinctively shaped graph, called a *titration curve*, results when pH is plotted against titrant volume. **Figure 18** shows a typical example. Because the curve is steep at the equivalence point, it is easy to locate the exact volume that corresponds to a pH of 7.00.

A titration is exact only if the equivalence point can be accurately detected. A pH meter can be used to monitor the pH during the titration, and indicators are also commonly used to detect the equivalence point.

#### **Carrying Out a Titration**

**Skills Toolkit 2,** on the next two pages, has step-by-step instructions to help you carry out an acid-base titration. Study and understand all of the steps *before* you start to perform a titration experiment. If your attention alternates between book and buret, you're likely to make mistakes. Experience helps, and your second titration should be much better than your first.

With each addition of titrant, the indicator will begin to change color but then will go back to its original color as you swirl the flask. The color will fade ever more slowly as the end point gets near. Immediately slow down to a drop-by-drop flow rate. Otherwise, you may miss the end point.

If you do miss the end point by adding too much titrant, however, you do not have to start all over. You can "back-titrate" by adding more unknown solution to the flask until the indicator turns back to its original color. Measure the volume of unknown solution that you added, then slowly add titrant again until the equivalence point is reached. You can then use the total volumes of unknown and titrant in your calculations.

# **Performing a Titration**

The following procedure is used to determine the unknown concentration of an acid solution by titrating the solution with a standardized base solution.


Decide which buret will be used for the acid and which will be used for the base. Label each buret to avoid confusion. Rinse the acid buret three times with the acid to be used in the titration. Use the base solution to rinse the other buret in a similar manner.



Fill the acid buret with the acid solution to a point above the 0 mL mark.



Release some acid into a waste flask to lower the volume into the calibrated portion of the buret.





Record the volume of the acid in the buret to the nearest 0.01 mL as your starting point.



5 Release a volume of acid (determined by your lab procedure) into a clean Erlenmeyer flask.



• Record the new volume reading, and subtract the starting volume to find the volume of acid added.



Add three drops of an appropriate indicator (phenolphthalein in this case) to the flask.



Fill the other buret with standardized base solution to a point above the 0 mL mark. Record the concentration of the standardized solution.

Release some base from the buret into a waste flask so that the top of the liquid is in the calibrated portion of the buret.



**10** Record the volume of the base to the nearest 0.01 mL as your starting point.



Place the flask containing the acid under the base buret. Notice that the tip of the buret extends into the mouth of the flask.



**13** Near the end point, add base drop by drop.



**14** The end point is reached when a very light pink color remains after 30 s of swirling.






**12** Slowly release base from the buret into the flask while constantly swirling the flask. The pink color should fade with swirling.



**15** Record the new volume, and determine the volume of base added.



#### Figure 19

Bromthymol blue changes color between a pH of 6.0 and 7.6, as in the neutralization of a strong acid and a strong base. Phenolphthalein changes color between a pH of 8.0 and 9.6, as in the neutralization of a weak acid with a strong base.

#### transition range

the pH range through which an indicator changes color

#### end point

the point in a titration at which a marked color change takes place

#### Selecting a Suitable Indicator

All indicators have a **transition range.** In this range, the indicator is partly in its acidic form and partly in its basic form. Thus, the indicator's color is intermediate between those of its acid and base colors. **Figure 19** illustrates the transition range for two typical indicators, bromthymol blue and phenolphthalein.

The instant at which the indicator changes color is the **end point** of the titration. If an appropriate indicator is chosen, the end point and the equivalence point will be the same. In order to determine the concentration of the titrated solution, you must determine the titrant volume at which the indicator changes color.

In titrations of a strong acid by a strong base, the equivalence point occurs at pH 7, and bromthymol blue would be an appropriate indicator, as **Table 6** confirms. However, when a weak acid is titrated by a strong base, the equivalence point is at a pH greater than 7 and thymol blue or phenolphthalein would be a better choice. On the other hand, methyl orange could be the best choice if your titration uses a weak base and a strong acid, because the equivalence point might be at pH 4.

Indicator name	Acid color	Transition range (pH)	Base color
Thymol blue	red	1.2–2.8	yellow
Methyl orange	red	3.1–4.4	orange
Litmus	red	5.0-8.0	blue
Bromthymol blue	yellow	6.0–7.6	blue
Thymol blue	yellow	8.0–9.6	blue
Phenolphthalein	colorless	8.0–9.6	red
Alizarin yellow	yellow	10.1–12.0	red

#### Table 6 Transition Ranges of Some Indicators

#### **Titration Calculations: From Volume to Amount in Moles**

The goal of a titration is to determine either the original concentration of the solution in the titration flask or the original amount of acid or base.

Recall the simple equation, given below, that relates the amount n (in moles) of a solute to the concentration and volume.

$$n = cV$$

Here *c* is the concentration (in moles per liter) and *V* is the volume (in liters) of the solution. At the equivalence point in a titration of a strong acid by a strong base, the amount of hydroxide ion added equals the initial amount of hydronium ion. This relationship may be represented as  $n_{\rm H_3O^+} = n_{\rm OH^-}$ . If each of these amounts is replaced by the corresponding product of concentration and volume, the following equation is the result.

$$(c_{\rm H_3O^+})(V_{\rm H_3O^+}) = (c_{\rm OH^-})(V_{\rm OH^-})$$

This relationship is the one that you will need for most titration calculations. The equation applies whether the titrant is an acid or a base.

# SAMPLE PROBLEM D

# **Calculating Concentration from Titration Data**

A student titrates 40.00 mL of an HCl solution of unknown concentration with a 0.5500 M NaOH solution. The volume of base solution needed to reach the equivalence point is 24.64 mL. What is the concentration of the HCl solution in moles per liter?

#### 1 Gather information.

$V_{\rm H_3O^+} = 40.00 \text{ mL} = 0.040 \text{ 00 L}$	$V_{\rm OH^-} = 24.64 \text{ mL} = 0.024 \text{ 64 L}$
$c_{\rm OH^{-}} = 0.5500 \text{ mol/L}$	$c_{\rm H_3O^+} = ?$

#### 2 Plan your work.

The general equation  $(c_{H_3O^+})(V_{H_3O^+}) = (c_{OH^-})(V_{OH^-})$  can be rearranged into the following equation:

$$c_{\rm H_3O^+} = \frac{(c_{\rm OH^-})(V_{\rm OH^-})}{V_{\rm H_3O^+}}$$

#### **3** Calculate.

$$c_{\rm H_3O^+} = \frac{(c_{\rm OH^-})(V_{\rm OH^-})}{V_{\rm H_3O^+}} = \frac{(0.5500 \text{ mol/L})(0.024 \text{ 64 L})}{0.040 \text{ 00 L}} = 0.3388 \text{ mol/L}$$

#### Verify your results.

Amounts of hydronium and hydroxide ions should be the same.

 $n_{\rm H_3O^+} = c_{\rm H_3O^+}V_{\rm H_3O^+} = (0.3388 \text{ mol/L})(0.040 \text{ 00 L}) = 0.013 \text{ 55 mol}$  $n_{\rm OH^-} = c_{\rm OH^-}V_{\rm OH^-} = (0.5500 \text{ mol/L})(0.024 \text{ 64 L}) = 0.013 \text{ 55 mol}$ 

Practice problems on next page

#### **PRACTICE HINT**

If you get confused, remember to keep track of amounts of acid and base. The rest is just a matter of converting molarity to moles by multiplying molarity by volume.

# PRACTICE



If 20.6 mL of 0.010 M aqueous HCl is required to titrate 30.0 mL of an aqueous solution of NaOH to the equivalence point, what is the molarity of the NaOH solution?

- In the titration of 35.0 mL of drain cleaner that contains NaOH, 50.08 mL of 0.409 M HCl must be added to reach the equivalence point. What is the concentration of the base in the cleaner?
- Titrating a sludge sample of unknown origin required 41.55 mL of 0.1125 M NaOH. How many moles of H<sub>3</sub>O<sup>+</sup> did the sample contain?
- Neutralizing 5.00 L of an acid rain sample required 11.3 mL of 0.0102 M KOH. Calculate the hydronium ion concentration in the rain sample.



# **UNDERSTANDING KEY IDEAS**

- **1.** What are the reactants and the product common to all neutralization reactions?
- **2.** Define *equivalence point*. How does the equivalence point differ from the *end point* of a titration?
- **3.** What are standard solutions, and how are they standardized?
- **4.** How would you choose an indicator for titrating a strong acid with a strong base?
- **5.** What titration data are needed to calculate an unknown acid concentration?
- **6.** What are the roles of the two burets in a titration experiment?
- **7.** At the equivalence point of a titration, what is present in the solution?

# **PRACTICE PROBLEMS**

**8.** If 29.5 mL of 0.150 M HCl neutralizes 25.0 mL of a basic solution, what was [OH<sup>-</sup>] in the basic solution?

- **9.** What volume of 0.250 M nitric acid is needed to neutralize 17.35 mL of 0.195 M KOH solution?
- **10.** In a titration of 30.00 mL of 0.0987 M HBr solution with a strong base of unknown concentration, the pH reached 7 after the addition of 37.43 mL of titrant. What was the concentration of the base?
- 11. If it took 72 mL of 0.55 NaOH titrant to neutralize 220 mL of an acidic solution, what was the hydronium ion concentration in the acidic solution?
- 12. In a titration of a sample of 0.31 M HNO<sub>3</sub>, it took 75 mL of a 0.24 M KOH solution to reach a pH of 7. What was the volume of the sample?

# **CRITICAL THINKING**

- **13.** What indicator would you choose for the titration of acetic acid with potassium hydroxide?
- **14.** Why is the steepness of a titration curve helpful in locating the equivalence point?
- **15.** Explain why the titration of a strong acid with a weak base ends at a pH lower than 7.

#### S E C T I O N



# Equilibria of Weak Acids and Bases

#### **Key Terms**

- acid-ionization constant, K<sub>a</sub>
- buffer solution

#### **O**BJECTIVES

- **Write** an equilibrium equation that shows how a weak acid is in equilibrium with its conjugate base.
- **Calculate** *K*<sub>*a*</sub> from the hydronium ion concentration of a weak acid solution.
- **Describe** the components of a buffer solution, and explain how a buffer solution resists changes in pH.

# Weak Acids and Bases

Consider the reaction represented by the following equation, in which one arrow is longer than the other:

$$A(aq) + B(aq) \xrightarrow{\frown} C(aq) + D(aq)$$

Chemists use this notation to indicate that the forward reaction is *favored*. In other words, when the reaction has reached equilibrium, there will be more products than reactants.

#### **Some Acids are Better Proton Donors Than Others**

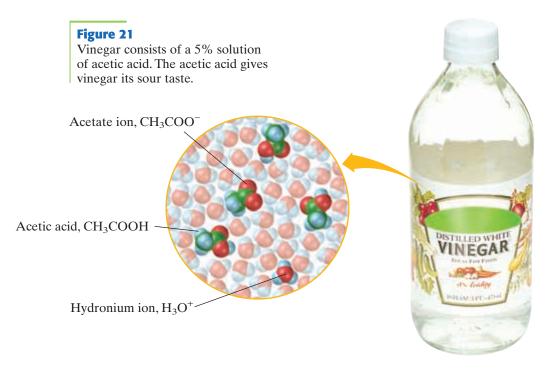
Some aspects of formic acid, HCOOH, are illustrated in **Figure 20**. Formic acid is a typical Brønsted-Lowry acid, able to donate a proton to a base, such as the acetate ion,  $CH_3COO^-$ . Thus, in a solution prepared by dissolving formic acid and sodium acetate in water, a reaction will occur.





Figure 20

The name *formic acid* comes from *formica*, the Latin word for "ant." Formic acid was first isolated by distillation from ants in 1670. A molecular model of formic acid is shown.



The reaction will produce the conjugate base of the formic acid, the formate ion,  $HCOO^-$ , and the conjugate acid of the acetate ion, acetic acid,  $CH_3COOH$ , as shown below.

$$\begin{array}{c} \text{HCOOH}(aq) + \text{CH}_3\text{COO}^-(aq) \xrightarrow{} \text{HCOO}^-(aq) + \text{CH}_3\text{COOH}(aq) \\ \text{acid} \\ \end{array}$$

Acetic acid is the active ingredient in vinegar, as shown in **Figure 21.** The unequal arrows in the equation above indicate that if you dissolved equal amounts of all four substances in water, the concentrations of HCOO<sup>-</sup> and CH<sub>3</sub>COOH would be greater than the concentrations of HCOOH and CH<sub>3</sub>COO<sup>-</sup> at equilibrium. If you think of this as a contest between the two acids to see which is better able to donate protons, formic acid would be the winner. HCOOH is more willing to lose a proton than CH<sub>3</sub>COOH is. Therefore, formic acid is considered a *stronger* acid than acetic acid is.

#### **Some Bases Accept Protons More Readily Than Others**

Now look at the same reaction from the standpoint of the two bases:

$$\begin{array}{c} \text{HCOOH}(aq) + \text{CH}_{3}\text{COO}^{-}(aq) \xrightarrow{} \text{HCOO}^{-}(aq) + \text{CH}_{3}\text{COOH}(aq) \\ \text{base} \qquad \text{base} \end{array}$$

Both bases can accept protons, but the acetate ion,  $CH_3COO^-$ , has been more successful in accepting protons than the formate ion,  $HCOO^-$ , has. The formate ion is a weaker base than the acetate ion is. At equilibrium, there is more formate ion than acetate ion in solution.

In this example, formic acid is the stronger acid, but its conjugate base, the formate ion, is the weaker base. This example illustrates a general principle: *In an acid-base reaction, the conjugate base of the stronger acid is the weaker base, and the conjugate acid of the stronger base is the weaker acid.* 

	Acid	Formula	K <sub>a</sub> of acid	Conjugate base	Formula	
•	Hydronium ion	$H_3O^-$	$5.53 \times 10^1$	water	H <sub>2</sub> O	
	Hydrogen sulfate ion	HSO <sub>4</sub>	$1.23\times10^{-2}$	sulfate ion	SO <sub>4</sub> <sup>2-</sup>	
	Phosphoric acid	H <sub>3</sub> PO <sub>4</sub>	$7.52 \times 10^{-3}$	dihydrogen phosphate ion	H <sub>2</sub> PO <sub>4</sub>	
	Formic acid	НСООН	$1.82 \times 10^{-4}$	formate ion	HCOO <sup>-</sup>	
	Benzoic acid	C <sub>6</sub> H <sub>5</sub> COOH	$6.46 \times 10^{-5}$	benzoate ion	C <sub>6</sub> H <sub>5</sub> COO <sup>-</sup>	
2	Acetic acid	CH <sub>3</sub> COOH	$1.75 \times 10^{-5}$	acetate ion	CH <sub>3</sub> COO <sup>-</sup>	
	Carbonic acid	H <sub>2</sub> CO <sub>3</sub>	$4.30 \times 10^{-7}$	hydrogen carbonate ion	HCO <sub>3</sub>	and Gunder
Increasing	Dihydrogen phosphate ion	$H_2PO_4^-$	$6.31 \times 10^{-8}$	monohydrogen phosphate ion	HPO <sub>4</sub> <sup>2–</sup>	6 or on build
	Hypochlorous acid	HOCI	$2.95 \times 10^{-9}$	hypochlorite ion	C10 <sup>-</sup>	1
	Ammonium ion	$\mathrm{NH}_4^+$	$5.75 \times 10^{-10}$	ammonia	NH <sub>3</sub>	
	Hydrogen carbonate ion	HCO <sub>3</sub>	$4.68 \times 10^{-11}$	carbonate ion	CO <sub>3</sub> <sup>2–</sup>	
	Monohydrogen phosphate ion	HPO <sub>4</sub> <sup>2–</sup>	$4.47 \times 10^{-13}$	phosphate ion	PO <sub>4</sub> <sup>3-</sup>	
	Water	H <sub>2</sub> O	$1.81 \times 10^{-16}$	hydroxide ion	OH-	¥
	Conjugate acid	Formula	K <sub>a</sub> of acid	Base	Formula	

#### Table 7 Relative Strengths of Acids and Bases

#### **The Acid-Ionization Constant**

The strengths of acids may be described in relative terms of *stronger* or *weaker*, but the strength of an acid may also be expressed quantitatively by its **acid-ionization constant**,  $K_{ar}$ . This is just the equilibrium constant,  $K_{eq}$ , that describes the ionization of an acid in water.

Consider the following equation, which describes the equilibrium established when acetic acid dissolves in water.

$$CH_3COOH(aq) + H_2O(l) \xleftarrow{} H_3O^+(aq) + CH_3COO^-(aq)$$

The equilibrium expression for this reaction is written as follows:

$$\frac{[\text{H}_{3}\text{O}^{+}][\text{CH}_{3}\text{COO}^{-}]}{[\text{CH}_{3}\text{COOH}]} = K_{a} = 1.75 \times 10^{-5}$$

Recall that only solutes appear in equilibrium expressions. When water is a solvent, it is omitted. Remember, too, that  $K_a$  is unitless.

**Table 7** lists many acid-ionization constants. Note that the stronger the acid is, the weaker its conjugate base is. Accordingly, the stronger the base is, the weaker its conjugate acid is.

### acid-ionization constant, *K<sub>a</sub>*

the equilibrium constant for a reaction in which an acid donates a proton to water



Refer to the "Chemical Equilibrium" chapter for a discussion of equilibrium constants.

#### SAMPLE PROBLEM E

#### Calculating K<sub>a</sub> of a Weak Acid

A vinegar sample is found to have 0.837 M CH<sub>3</sub>COOH. Its hydronium ion concentration is found to be  $3.86 \times 10^{-3}$  mol/L. Calculate  $K_a$  for acetic acid.

#### 1 Gather information.

 $[CH_3COOH] = 0.837 \text{ M}$  $[H_3O^+] = 3.86 \times 10^{-3} \text{ M}$  $K_a = ?$ 

#### 2 Plan your work.

The equation for the equilibrium is

$$CH_3COOH(aq) + H_2O(l) \xleftarrow{} H_3O^+(aq) + CH_3COO^-(aq)$$

which establishes that the expression for  $K_a$  is

$$K_a = \frac{[\mathrm{H}_3\mathrm{O}^+][\mathrm{CH}_3\mathrm{COO}^-]}{[\mathrm{CH}_3\mathrm{COOH}]}$$

The equation also shows that hydronium and acetate ions are produced in equal amounts, so  $[CH_3COO^-] = [H_3O^+]$ . Hence, all of the necessary concentration data are known.

#### 3 Calculate.

$$K_{a} = \frac{[\text{H}_{3}\text{O}^{+}][\text{CH}_{3}\text{COO}^{-}]}{[\text{CH}_{3}\text{COOH}]} = \frac{[\text{H}_{3}\text{O}^{+}][\text{H}_{3}\text{O}^{+}]}{[\text{CH}_{3}\text{COOH}]} = \frac{(3.86 \times 10^{-3})(3.86 \times 10^{-3})}{0.837} = 1.78 \times 10^{-5}$$

#### **4** Verify your results.

The calculated acid-ionization constant is very close to the value listed in **Table 7**, so the answer seems reasonable.

#### PRACTICE

- **1** Calculate  $[H_3O^+]$  of a 0.150 M acetic acid solution.
- 2 Find  $K_a$  if a 0.50 M solution of a weak acid has a hydronium ion concentration of  $1.3 \times 10^{-4}$  M.
- 3 A solution prepared by dissolving 1.0 mol of benzoic acid in water to form 1.0 L of solution has a pH of 2.1. Calculate the acid-ionization constant.

Use Table 7 to calculate the concentration of formate ion in 0.085 M formic acid.

#### PRACTICE HINT

Earlier in this chapter, a sample problem demonstrated how to calculate  $[H_3O^+]$  from pH. In some  $K_a$  problems, you may need to perform this step first.

Table 8         Typical pH Values of Human Body Fluids				
Solution	рН	Solution	рН	
Gastric juice	1.5	Blood	7.4	
Urine	6.0	Tears	7.4	
Saliva	6.5	Pancreatic juice	7.9	
Milk	6.6	Bile	8.2	



#### **Buffer Solutions**

You can see in **Table 8** that the pH of blood is 7.4. Keeping your blood pH between 7.35 and 7.45 is vital to your health. If your blood's pH goes outside this very narrow range, you will become ill. If your blood pH is lower than 7.35, you suffer *acidosis*. If your blood's pH rises above 7.45, symptoms of *alkalosis* appear. How does your body control the pH of blood within such narrow bounds? Your body relies on the properties of **buffer solutions** —solutions that resist changes in pH that would otherwise be caused by the addition of acids or bases. These solutions are said to be "buffered" against pH changes.

#### **A Buffer Has Two Ingredients**

A buffer solution, often simply called a *buffer*, is a solution that contains approximately equal amounts of a weak acid and its conjugate base.

Imagine preparing two solutions. In the first, you dissolve one mole of sodium acetate in one liter of water. Sodium acetate is a strong electrolyte and ionizes completely in solution.

 $CH_3COONa(s) \rightarrow CH_3COO^-(aq) + Na^+(aq)$ 

For the second solution, you prepare one mole of acetic acid in one liter of water. Acetic acid is a weak acid that ionizes very little in water. The following equilibrium equation describes the solution:

 $CH_3COOH(aq) + H_2O(l) \xleftarrow{} H_3O^+(aq) + CH_3COO^-(aq)$ 

As the unequal arrows suggest, this equilibrium favors the reactants on the left side. About 99.6% of the acetic acid is un-ionized. Its pH is 2.4.

Now mix the two solutions. Both contain the acetate ion, so the common ion effect comes into play. Recall that Le Châtelier's principle predicts that the equilibrium will adjust to reduce the stress imposed by the increase in the  $CH_3COO^-(aq)$  concentration. It does this by shifting even more heavily toward the left. In fact, now 99.996% of the acetic acid is unionized. The pH has doubled to 4.8.

The mixture is a buffer solution. It contains nearly equal amounts of the weak acid acetic acid,  $CH_3COOH(aq)$ , and its conjugate base, the acetate ion,  $CH_3COO^-(aq)$ . It is not necessary that the acid and its conjugate base be present in equal amounts to act as a buffer, but there must be a substantial concentration of each.

#### buffer solution

a solution made from a weak acid and its conjugate base that neutralizes small amounts of acids or bases added to it



Refer to the "Chemical Equilibrium" chapter for a discussion of Le Châtelier's principle.

#### Figure 22

The left-hand beaker in each photo contains a neutral solution. The right-hand beaker in each photo contains the same solution plus hydrochloric acid.



**a** When a small amount of HCl is added to an unbuffered solution, the solution's pH drops significantly.



**b** When the same amount of HCl is added to a buffered solution, the pH of the solution does not change very much.

#### **Buffer Solutions Stabilize pH**

How do buffer solutions prevent large changes in pH when small amounts of acid or base are added, as demonstrated in **Figure 22?** Le Châtelier's principle can help us understand the effect. If HX is a weak acid and  $X^-$  is its conjugate base, then in a buffer solution composed of the two, the following equilibrium is established:

$$HX(aq) + H_2O(l) \rightleftharpoons H_3O^+(aq) + X^-(aq)$$

If a base is added to the buffer solution, the base will react with the  $H_3O^+$ and remove some of this ion from solution. According to Le Châtelier's principle, the equilibrium will adjust by shifting to the right to make more  $H_3O^+$ , preventing too great a pH change. It is a similar story if an acid is added. The tendency for  $[H_3O^+]$  to increase is countered by a shift of the equilibrium to the left and the formation of more HX molecules.

The greater the concentrations of the two buffer components, the greater the ability of the buffer to resist changes in pH. The efficiency of the buffer is greatest when the concentrations of the two components are equal, but this condition is not necessary for the buffer to work.

The equilibrium-constant expression for the reaction above is simply  $[H_3O^+][X^-]/[HX] = K_a$ . From this expression, it is easy to see that when the concentration of each member of the conjugate pair is equal,  $[H_3O^+] = K_a$ . Thus the pH of such a buffer solution is  $-\log(K_a)$ .

#### **Buffers Are All Around**

Now you understand what manufacturers of shampoos and antacids mean when they say that their products are buffered: the products have ingredients that resist pH changes. The pH of foods affects their taste and texture, so many packaged foods are buffered, too. Check ingredient labels for phosphates. The presence of phosphates probably means that the product contains the acid-base pair  $H_2PO_4^-/HPO_4^{2-}$  to control the pH. The liquid portion of blood is an example of a buffer solution. To keep the blood's pH very close to 7.40, the body uses a buffer in which the weak acid  $H_2CO_3$ , carbonic acid, is paired with its conjugate base, the hydrogen carbonate ion  $HCO_3^-$ . The equation below describes the equilibrium that is established.

$$H_2CO_3(aq) + H_2O(l) \xrightarrow{\longrightarrow} H_3O^+(aq) + HCO_3^-(aq)$$

There are many medical conditions that can disrupt the equilibrium of this system. Uncontrolled diabetes can cause acidosis, in which the equilibrium is displaced too far to the right. Alcoholic intoxication causes alkalosis, in which the equilibrium lies too far to the left. Hyperventilation removes  $CO_2$ , which is also in equilibrium with  $H_2CO_3$ . The equilibrium will shift to the left, causing alkalosis.



#### **UNDERSTANDING KEY IDEAS**

**1.** Identify the stronger acid and the stronger base in the reaction described by the following equation:

 $HOCl(aq) + NH_3(aq) \xrightarrow{\longleftarrow} NH_4^+(aq) + ClO^-(aq)$ 

- **2.** Write the acid-ionization constant expression for the weak acid H<sub>2</sub>SO<sub>3</sub>.
- **3.** The hydrogen sulfite ion, HSO<sub>3</sub>, is a weak acid in aqueous solution. Write an equation showing the equilibrium established when hydrogen sulfite is dissolved in aqueous solution, using unequal arrows to show the equilibrium.
- **4.** What is a buffer solution?
- **5.** Give two examples of the practical uses of buffers.

#### **PRACTICE PROBLEMS**

**6.** Use **Table 7** to determine which direction is favored in the following reaction. Explain your answer.

$$H_2CO_3 + H_2O \rightleftharpoons HCO_3^- + H_3O^+$$

- **7.** A 0.105 M solution of HOCl has a pH of 4.19. What is the acid-ionization constant?
- **8.** A buffer solution, prepared from equal amounts of an acid and its conjugate base, has a pH of 10.1. What is the  $K_a$  of the acid?
- **9.** Calculate the  $K_a$  of nitrous acid, given that a 1.00 M solution of the acid contains 0.026 mol of NO<sub>2</sub> per liter of solution.

#### **CRITICAL THINKING**

- **10.** Ammonia is a weak base. A 0.0123 M solution of ammonia has a hydroxide ion concentration of  $4.63 \times 10^{-4}$  M. Calculate the  $K_a$  of NH<sub>4</sub><sup>+</sup>.
- **11.** What would be the value of the acidionization constant for an acid that was so strong that not a single molecule remained un-ionized?
- **12.** What would be a good acid-base pair from which to prepare a buffer solution whose pH is 10.3?
- **13.** If 99.0% of the weak acid HX stays un-ionized in 1.0 M aqueous solution, what is the  $K_a$ ?
- **14.** Write all three  $K_a$  expressions for H<sub>3</sub>PO<sub>4</sub>. Which will have the smallest value?
- **15.** Calculate  $K_{eq}$  for the following reaction:

 $H_2CO_3(aq) + CO_3^{2-}(aq) \xrightarrow{\phantom{aaa}} 2HCO_3^{-}(aq)$ 



# **CONSUMER FOCUS**

## Antacids

The pH of gastric juice in the human stomach is 1.5. This strongly acidic environment activates digestive enzymes, such as pepsin, that work in the stomach.

#### **Stomach acids and antacids**

Acidity in the stomach is provided by 0.03 M hydrochloric acid, HCl(*aq*). Sometimes, a person's stomach generates too much acid. The discomfort known as *heartburn* results when the acid solution is forced into the esophagus. Heartburn can be temporarily relieved by taking an antacid to neutralize the excess stomach acid.

Although antacids contain other ingredients, all antacids contain a base that counteracts stomach acid. The base is either sodium hydrogen carbonate, NaHCO<sub>3</sub>, calcium carbonate, CaCO<sub>3</sub>, aluminum hydroxide, Al(OH)<sub>3</sub>, or magnesium hydroxide, Mg(OH)<sub>2</sub>.

# Dangers of excess metals from antacids

In any antacid, the anion is the base that neutralizes the stomach acid. However, the cation in the antacid is also important. Antacids containing  $NaHCO_3$  work fastest because  $NaHCO_3$  is much more soluble than other antacid substances are. Overusing these antacids, however, can raise the level of positive ions in the body, just as salt does. Overuse can also seriously disrupt the acid-base balance in your blood.

Because of the risks associated with an excess of sodium, some antacid manufacturers have substituted calcium carbonate,  $CaCO_3$ , for NaHCO<sub>3</sub>. But if calcium is taken in large amounts, it can promote kidney stones. Ingesting too much aluminum from antacid products, such as Al(OH)<sub>3</sub>, can interfere with the body's absorption of phosphorus, which is needed for healthy



bones. Excess magnesium from antacids that contains  $Mg(OH)_2$  may pose problems for people who have kidney disorders.

You should know the active ingredient in any antacid product before you ingest the product, and you should never use an antacid product for more than a few days without consulting a doctor. It is best to avoid the need for an antacid in the first place. You can minimize the production of excess stomach acid by following a healthy diet, avoiding stress, and limiting your consumption of

#### Questions

**1.** What class of compound is common to all antacids?

coffee, fatty foods, and chocolate.

**2.** Why should you pay attention to which ions an antacid contains?



# CHAPTER HIGHLIGHTS

#### **KEY TERMS**

strong acid weak acid strong base weak base Brønsted-Lowry acid Brønsted-Lowry base conjugate acid conjugate base amphoteric

self-ionization constant of water, K<sub>w</sub> neutral pH indicator

neutralization reaction equivalence point titration titrant standard solution transition range end point

acid-ionization constant, *K<sub>a</sub>* buffer solution

#### KEY IDEAS

#### **SECTION ONE** What Are Acids and Bases?

- Acid solutions have distinctive properties attributable to the  $H_3O^+$  ion.
- Bases have distinctive properties attributable to the OH<sup>-</sup> ion.
- Brønsted and Lowry defined an acid as donating a proton, and a base as accepting a proton.
- Every acid has a conjugate base, and every base has a conjugate acid.
- An amphoteric species, such as water, can behave as an acid or a base.

#### SECTION TWO Acidity, Basicity, and pH

- In aqueous solutions,  $[H_3O^+]$  and  $[OH^-]$  are interrelated by  $K_w$ .
- pH, which is a quantitative measure of acidity and basicity, is the negative logarithm of  $[H_3O^+]$ .

#### **SECTION THREE** Neutralization and Titrations

- A neutralization reaction between an acid and a base produces water.
- In a titration, a solution of unknown concentration is neutralized by a standard solution of known concentration.
- An indicator has a transition range of pH, within which lies its end point pH.

#### SECTION FOUR Equilibria of Weak Acids and Bases

- The acid-ionization constant reflects the strength of a weak acid and the strength of the acid's conjugate base.
- $K_a$  can be used to calculate [H<sub>3</sub>O<sup>+</sup>] in a solution of a weak acid.
- Buffer solutions are mixtures of a weak acid and its conjugate base, and resist pH changes.

#### KEY SKILLS

**Determining [OH<sup>-</sup>] using K**<sub>w</sub> Sample Problem A p. 541

**Calculating pH for an Acidic or Basic Solution** Skills Toolkit 1 p. 543 Sample Problem B p. 544 Per Calculating  $[H_3O^+]$  and  $[OH^-]$ 

**from pH** Skills Toolkit 1 p. 543 Sample Problem C p. 545 **Performing a Titration** Skills Toolkit 2 p. 552

**Calculating Concentration from Titration Data** Sample Problem D p. 555 **Calculating** *K<sub>a</sub>* of a Weak Acid Sample Problem E p. 560



#### **USING KEY TERMS**

- **1.** How does a strong acid differ from a weak acid?
- 2. What kind of an electrolyte is a weak base?
- **3.** How does Brønsted and Lowry's definition of an acid differ from Arrhenius's definition of an acid? Explain which definition is broader.
- **4.** What is the conjugate acid of the base ammonia, NH<sub>3</sub>?
- 5. Why is water considered amphoteric?
- **6.** What is the concentration of hydroxide ions in pure water?
- **7.** What is the value of  $K_w$  at 25°C?
- **8.** What is the pH of a neutral solution?
- **9.** Give the equation that relates pH to hydronium ion concentration.
- **10.** How does the strength of an acid relate to the concentration of the acid? How does the strength of an acid relate to the pH of an aqueous solution of the acid? How does the concentration of an acid solution relate to the solution's pH?
- **11.** What product do all neutralization reactions have in common?
- **12.** At what point in a titration are the amounts of hydronium ions and hydroxide ions equal?
- **13.** Group the following four terms into two pairs according to how the terms are related, and explain how they are related: *end point, standard solution, titrant,* and *transition range.*

- **14.** What is the equilibrium constant that is applied to a weak acid?
- **15.** How does the addition of a small amount of acid or base affect a buffered solution?

#### **UNDERSTANDING KEY IDEAS**

#### What Are Acids and Bases?

- **16.** Compare the properties of an acid with those of a base.
- **17.** What is a base according to Arrhenius? according to Brønsted and Lowry?
- **18.** Why are weak acids and weak bases poor electrical conductors?
- **19.** What is the difference between the strength and the concentration of an acid?
- **20.** Identify each of the following compounds as an acid or a base according to the Brønsted-Lowry classification. For each species, write the formula and the name of its conjugate.
  - a. CH<sub>3</sub>COO<sup>-</sup>
  - **b.** HCN
  - c. HOOCCOOH
  - **d.**  $C_6H_5NH_3^+$
- **21.** Write an equation for the reaction between hydrocyanic acid, HCN, and water. Label the acid, base, conjugate acid, and conjugate base.
- **22.** Write chemical equations that show how the hydrogen carbonate ion,  $HCO_3^-$ , acts as an amphoteric ion.

#### Acidity, Basicity, and pH

**23.** Explain the relationship between the self-ionization of water and  $K_w$ .

- **24.** Write an equation that shows the self-ionization of water.
- **25.** Three solutions have pHs of 3, 7, and 11. Which solution is basic? Which is acidic? Which is neutral?
- **26.** By what factor does [OH<sup>-</sup>] change when the pH increases by 3? by 2? by 1? by 0.5?
- **27.** Explain how you can calculate pH from  $[H_3O^+]$  by using your calculator.
- **28.** Describe two methods of measuring pH, and explain the advantages and disadvantages of each method.

#### **Neutralization and Titrations**

- **29.** What is a neutralization reaction?
- **30.** Describe two precautions that should be taken to ensure an accurate titration.
- **31.** Explain what a titration curve is, and sketch its shape.
- **32.** How would you select an indicator for a particular acid-base titration?
- **33.** Would the pH at the equivalence point of a titration of a weak acid with a strong base be less than, equal to, or greater than 7.0?
- **34.** Name an indicator you might use to titrate ammonia with hydrochloric acid.

#### **Equilibria of Weak Acids and Bases**

- **35.** The  $K_a$  of nitrous acid, HNO<sub>2</sub>, is  $6.76 \times 10^{-4}$ . Write the equation describing the equilibrium established when HNO<sub>2</sub> reacts with NH<sub>3</sub>. Use unequal arrows to indicate whether reactants or products are favored.
- **36. a.** What is the relationship between the strength of an acid and the strength of its conjugate base?
  - **b.** What is the realtionship between the strength of a base and the strenght of its conjugate acid?

- **37.** Propanoic acid, C<sub>2</sub>H<sub>5</sub>COOH, is a weak acid. Write the expression defining its acid-ionization constant.
- **38.** Place the following acids in order of increasing strength:
  - **a.** valeric acid,  $K_a = 1.5 \times 10^{-5}$
  - **b.** glutaric acid,  $K_a = 3.4 \times 10^{-4}$
  - **c.** hypobromous acid,  $K_a = 2.5 \times 10^{-9}$
  - **d.** acetylsalicylic acid (aspirin),

 $K_a = 3.3 \times 10^{-4}$ 

**39.** What are the components of a buffer solution? Give an example.

#### PRACTICE PROBLEMS



# **Sample Problem A** Determining $[OH^-]$ or $[H_3O^+]$ Using $K_w$

- **40.** If the hydronium ion concentration of a solution is  $1.63 \times 10^{-8}$  M, what is the hydroxide ion concentration?
- **41.** Calculate the hydronium ion concentration in a solution of 0.365 mol/L of NaOH.
- **42.** How much HCl would you need to dissolve in 1.0 L of water so that  $[OH^-] = 6.0 \times 10^{-12} \text{ M}?$
- **43.** The hydronium ion concentration in a solution is  $1.87 \times 10^{-3}$  mol/L. What is [OH<sup>-</sup>]?
- **44.** If 0.150 mol of KOH is dissolved in 500 mL of water, what are  $[OH^-]$  and  $[H_3O^+]$ ?
- **45.** If a solution contains twice the concentration of hydronium ions as hydroxide ions, what is the hydronium ion concentration?

## **Sample Problem B** Calculating pH for an Acidic or Basic Solution

- **46.** Stomach acid contains HCl, whose concentration is about 0.03 mol/L. What is the pH of stomach acid?
- **47.** If [OH<sup>-</sup>] of an aqueous solution is 0.0134 mol/L, what is the pH?

- **48.** What is the pH of a 0.15 M solution of HClO<sub>4</sub>, a strong acid?
- **49.** LiOH is a strong base. What is the pH of a 0.082 M LiOH solution?
- **50.** Find the pH of a solution consisting of 0.29 mol of HBr in 1.0 L of water.
- 51. What is the pH of aqueous solutions of the strong acid HNO<sub>3</sub>, nitric acid, if the concentrations of the solutions are as follows:
  (a) 0.005 M, (b) 0.05 M, (c) 0.5 M, (d) 5 M?
- **52.** Find the pH of a solution prepared by dissolving 0.65 mol of the strong base NaOH in 1.0 L of water.
- 53. What is the pH of a solution prepared by dissolving 0.15 mol of the strong base Ba(OH)<sub>2</sub> in one liter of water? (Hint: How much hydroxide ion does barium hydroxide generate per mole in solution?)
- **54.** A solution has a hydronium ion concentration of  $1.0 \times 10^{-9}$  M. What is its pH?
- **55.** If a solution has a hydronium ion concentration of  $6.7 \times 10^{-1}$  M, what is its pH?
- **56.** What is the pH of a solution whose hydronium ion concentration is  $2.2 \times 10^{-12}$  M?
- **57.** What is the pH of a solution whose  $H_3O^+$  concentration is  $1.9 \times 10^{-6}$  M?
- **58.** Calculate the pH of a 0.0316 M solution of the strong base RbOH.

## Sample Problem C Calculating $[H_3O^+]$ and $[OH^-]$ from pH

- **59.** The pH of a solution is 9.5. What is [H<sub>3</sub>O<sup>+</sup>]? What is [OH<sup>-</sup>]?
- **60.** A solution of a weak acid has a pH of 4.7. What is the hydronium ion concentration?
- 61. A 50 mL sample of apple juice has a pH of 3.2. What amount, in moles, of H<sub>3</sub>O<sup>+</sup> is present?
- **62.** Find  $[H_3O^+]$  in a solution of pH 4.

- **63.** What is the hydroxide ion concentration in a solution of pH 8.72?
- **64.** Calculate the concentration of the  $H_3O^+$  and  $OH^-$  ions in an aqueous solution of pH 5.0.
- **65.** A solution has a pH of 10.1. Calculate the hydronium ion concentration and the hydroxide ion concentration.
- **66.** What is the hydronium ion concentration in a solution of pH 5.5?
- **67.** If the pH of a solution is 4.3, what is the hydroxide ion concentration?
- **68.** What is the hydronium ion concentration in a solution whose pH is 10.0?
- **69.** The pH of a solution is 3.0. What is  $[H_3O^+]$ ?
- **70.** What is  $[H_3O^+]$  in a solution whose pH is 1.9?
- **71.** If a solution has a pH of 13.3, what is its hydronium ion concentration?

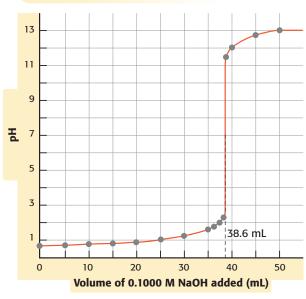
#### **Skills Toolkit Performing a Titration**

- **72.** To what volumetric mark should a buret be filled?
- **73.** Why is it important to slow down the drop rate of the buret near the end of a titration?
- **74.** What two buret readings need to be recorded in order to determine the volume of solution dispensed by the buret?

## **Sample Problem D** Calculating Concentration from Titration Data

- **75.** What volume of 0.100 M NaOH is required to neutralize 25.00 mL of 0.110 M H<sub>2</sub>SO<sub>4</sub>?
- **76.** What volume of 0.100 M NaOH is required to neutralize 25.00 mL of 0.150 M HCl?
- **77.** If 35.40 mL of 1.000 M HCl is neutralized by 67.30 mL of NaOH, what is the molarity of the NaOH solution?
- **78.** If 50.00 mL of 1.000 M HI is neutralized by 35.41 mL of KOH, what is the molarity of the KOH solution?

- **79.** If 133.73 mL of a standard solution of KOH, of concentration 0.298 M, exactly neutralized 50.0 mL of an acidic solution, what was the acid concentration?
- 80. To standardize a hydrochloric acid solution, it was used as titrant with a solid sample of sodium hydrogen carbonate, NaHCO<sub>3</sub>. The sample had a mass of 0.3967 g, and 41.77 mL of acid was required to reach the equivalence point. Calculate the concentration of the standard solution.



#### Strong Acid Titrated with Strong Base

- 81. The graph above shows a titration curve obtained during the titration of a 25.00 mL sample of an acid with 0.1000 M NaOH. Calculate the concentration of the acid.
- 82. An HNO<sub>3</sub> solution has a pH of 3.06. What volume of 0.015 M LiOH will be required to titrate 65.0 mL of the HNO<sub>3</sub> solution to reach the equivalence point?

## **Sample Problem E** Calculating *K<sub>a</sub>* of a Weak Acid

**83.** The hydronium ion concentration in a 0.100 M solution of formic acid is 0.0043 M. Calculate  $K_a$  for formic acid.

- **84.**  $[NO_2^-] = 9.1 \times 10^{-3}$  mol/L in a nitrous acid solution of concentration 0.123 mol/L. What is  $K_a$  for HNO<sub>2</sub>?
- **85.** A solution of acetic acid had the following solute concentrations:  $[CH_3COOH] =$  $0.035 \text{ M}, [H_3O^+] = 7.4 \times 10^{-4} \text{ M}$ , and  $[CH_3COO^-] = 7.4 \times 10^{-4} \text{ M}$ . Calculate the  $K_a$  of acetic acid based on these data.
- **86.** Hydrazoic acid,  $HN_3$ , is a weak acid. A 0.01 M solution of hydrazoic acid contained a concentration of 0.0005 M of the  $N_3^-$  ion. Find the acid-ionization constant of hydrazoic acid.

#### **MIXED REVIEW**

- **87.** If 25 mL of 1.00 M HCl is mixed with 75 mL of 1.00 M NaOH, what are the final amounts and concentrations of all ions present?
- **88.** When 1.0 mol of a weak acid was dissolved in 10.0 L of water, the pH was found to be 3.90. What is  $K_a$  for the acid?
- **89.** At the end point of a titration of 25 mL of 0.300 M NaOH with 0.200 M HNO<sub>3</sub>, what would the concentration of sodium nitrate in the titration flask be?
- 90. Make a table listing the ionic concentrations in solutions of the following pH values: 14.25, 14.00, 13.75, 13.25, 13.00, 7.25, 7.00, 6.75, 1.00, 0.75, 0.50, 0.25, 0.00, and -0.25.
- **91.** Write the equilibrium equation and the equilibrium constant expression for an ammonia–ammonium ion buffer solution.
- **92.** If 18.5 mL of a 0.0350 M  $H_2SO_4$  solution neutralizes 12.5 mL of aqueous LiOH, what mass of LiOH was used to make 1.00 L of the LiOH solution?
- **93.** Use **Table 7** to calculate the pH of a buffer solution made from equal amounts of sodium monohydrogen phosphate and potassium dihydrogen phosphate.

#### **CRITICAL THINKING**

- **94.** Why is a buret, rather than a graduated cylinder, used in titrations?
- **95.** A small volume of indicator solution is usually added to the titration flask right before the titration. As a result, the sample is diluted slightly. Does this matter? Why or why not?
- **96.** A student passes an end point in a titration. Is it possible to add an additional measured amount of the unknown and continue the titration? Explain how this process might work. How would the answer for the calculation of the molar concentration of the unknown differ from the answer the student would have gotten if the titration had been performed properly?

Indicator	Acid color	pH transition range	Base color
Thymol blue	red	1.2–2.8	yellow
Bromphenol blue	yellow	3.0-4.6	blue
Bromcresol green	yellow	2.0–5.6	blue
Bromthymol blue	yellow	6.0–7.6	blue
Phenol red	yellow	6.6–8.0	red
Alizarin yellow	yellow	10.1–12.0	red

- **97.** Refer to the table above to answer the following questions:
  - **a.** Which indicator would be the best choice for a titration with an end point at a pH of 4.0?
  - **b.** Which indicators would work best for a titration of a weak base with a strong acid?
- **98.** Why does an indicator need to be a weak acid or a weak base?

- **99.** Explain the difference between *end point* and *equivalence point*. Why is it important that both occur at approximately the same pH in a titration?
- **100.** Can you neutralize a strong acid solution by adding an equal volume of a weak base having the same molarity as the acid? Support your position.
- **101.** In the 18th century, Antoine Lavoisier experimented with oxides such as  $CO_2$  and  $SO_2$ . He observed that they formed acidic solutions. His observations led him to infer that for a substance to exhibit acidic behavior, it must contain oxygen. However, today that is known to be incorrect. Provide evidence to refute Lavoisier's conclusion.

#### **ALTERNATIVE ASSESSMENT**

- **102.** Design an experiment to test the neutralization effectiveness of various brands of antacid. Show your procedure, including all safety procedures and cautions, to your teacher for approval. If your teacher approves your plan, carry it out. After experimenting, write an advertisement for the antacid you judge to be the most effective. Cite data from your experiments as part of your advertising claims.
- **103.** Describe how you would prepare one or more buffer solutions, including which compounds to use. Predict the pH of each solution. If your teacher provides the needed materials, measure the pH to test your prediction.

#### **CONCEPT MAPPING**

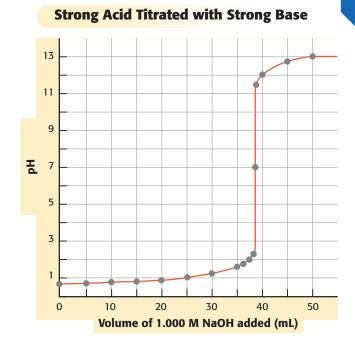


**104.** Use the following terms to create a concept map: *hydronium ions* (*H*<sub>3</sub>*O*<sup>+</sup>), *hydroxide ions* (*OH*<sup>-</sup>), *neutralization reaction*, *pH*, and *titration*.

# FOCUS ON GRAPHING

Study the graph below, and answer the questions that follow. For help in interpreting graphs, see Appendix B, "Study Skills for Chemistry."

- **105.** What variable is being measured along the *x*-axis?
- **106.** What is the pH at the beginning of the titration?
- **107.** What was the pH after 25 mL of titrant had been added?
- **108.** What volume of titrant was needed to reach a pH of 2.0?
- **109.** Where on the graph do you find the single most important data point?
- **110.** If the titration continued beyond what the graph shows, how would you expect the pH to change past the end of the graph?
- 111. Roughly sketch the titration curve (pH versus volume) that you would expect if you titrated a weak base with a strong acid. Mark the equivalence point.



# TECHNOLOGY AND LEARNING

#### **112. Graphing Calculator**

#### Graphing Titration Data

The graphing calculator can run a program that graphs data such as pH versus volume of base. Graphing the titration data will allow you to determine which combination of acid and base is represented by the shape of the graph.

**Go to Appendix C.** If you are using a TI-83 Plus, you can download the program and data and run the application as directed. Press the APPS key on your calculator, then choose the application CHEMAPPS. Press 5, then highlight ALL on the screen, press 1, then highlight LOAD and press 2 to load the data into your calculator. Quit the application, and then run the program TITRATN. For  $L_1$ , press 2nd and LIST, and choose VOL1. For  $L_2$ , press 2nd and LIST and choose PH1. If you are using another calculator, your teacher will provide you with keystrokes and data sets to use.

- **a.** At what approximate volume does the pH change from acidic to basic?
- **b.** If the titrant was 0.24 M NaOH, and the volume of unknown was 230 mL, what was  $[H_3O^+]$  in the unknown solution?

# STANDARDIZED TEST PREP

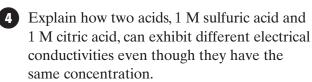


#### **UNDERSTANDING CONCEPTS**

*Directions (1–3):* For *each* question, write on a separate sheet of paper the letter of the correct answer.

- Which of the following solutions would have a pH value greater than 7?
  A. 0.0001 M HCl
  - **B.**  $[H_30^+] = 1.3 \times 10^{-2} \text{ M}$
  - **C.**  $[OH^{-}] = 2.4 \times 10^{-2} M$
  - **D.**  $[OH^{-}] = 4.4 \times 10^{-9} M$
- 2 What happens when a strong acid reacts with a metal?
  - **F.** The  $K_w$  value changes.
  - **G.** The metal forms anions.
  - **H.** Hydrogen gas is produced.
  - I. The hydronium ion concentration increases.
- **3** Which of the following is true of a neutral aqueous solution?
  - **A.** Its  $H_3O^+$  ion concentration is 7.0 M.
  - **B.** It contains buffers that resist a change in pH.
  - **C.** It contains neither hydronium ions nor hydroxide ions.
  - **D.** It has an equal number of hydronium ions and hydroxide ions.

# *Directions (4–6):* For *each* question, write a short response.



```
5 What are the concentrations of all the components of a benzoic acid solution if Ka is 6.5 \times 10^{-5}, pH is 2.96 and C<sub>6</sub>H<sub>5</sub>COOH has a concentration of 0.020 M?
```

6 What would be a suitable titrant (compound and concentration) with which to titrate 20.00 mL of a strong acid that has a concentration of about 0.015 M?

#### **READING SKILLS**

# *Directions (7–8):* Read the passage below. Then answer the questions.

In 1987 Dr. Ken Simmons tested rainbow trout in the waters of Whetstone Brook in MA. He discovered that when the pH was 5.97, the trout did not spawn. Along with other scientists, he started an experiment to reduce the acidity of the stream by adding calcium carbonate, or limestone, in measured amounts. The calcium carbonate reacts with acid but is not toxic to the environment and does not risk raising the pH too much. The experiment caused the pH to rise to 6.54 over a three-year period. As a result the population of trout in the treated area increased and their health improved. According to Dr. Simmons, this is not a permanent solution, but rather a band-aid approach to the problem of stream acidification by acid rain.



Why is it important to use limestone to raise the pH rather than simply adding enough strong base to raise the pH to the desired value?

- **F.** Strong bases are not natural products.
- **G.** A strong base would cause a bad odor in the stream.
- **H.** Strong bases could make too great a change in pH.
- **I.** Calcium carbonate is much less expensive than strong bases.

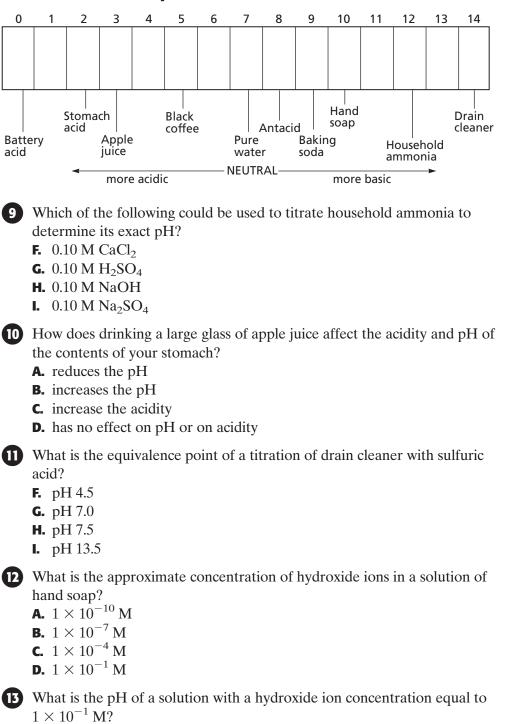
8 By approximately what factor did [OH<sup>-</sup>] change during this experiment?

А.	0.5	С.	3.8
В.	1.0	D.	12.0

#### **INTERPRETING GRAPHICS**

# *Directions (9–13):* For *each* question below, record the correct answer on a separate sheet of paper.

The pH of common materials found around your home varies across the entire range shown on the chart below. Use this chart to answer questions 9 through 13.









If you are unsure of the correct answer to a multiple-choice question, start by crossing out answers that you know are wrong. Reducing the number of answer choices in this way may help you choose the correct answer.

### CHAPTER

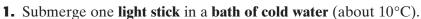
# 16 REACTION RATES

forest fire is an enormous combustion reaction that can go on as long as it 🗖 has fuel, oxygen, and heat. The air tanker in the photograph is dropping a fire-retardant mixture to slow the spread of one of these fires. Fire retardants, which usually contain chemicals such as water, ammonium sulfate, and ammonium phosphate, work by forming a barrier between the fuel (brush and trees) and the oxygen. These chemicals help firefighters slow and eventually stop the combustion reaction. In this chapter, you will learn about the many factors that affect how fast a chemical reaction takes place.

### TART-UPACTIVITY

#### **Temperature and Reaction Rates**

#### **PROCEDURE**



- **2.** Submerge a second light stick in a bath of hot water (about 50°C).
- **3.** Allow each light stick to reach the same temperature as its bath.
- **4.** Remove the light sticks, and activate them.
- 5. In a dark corner of the room, observe and compare the light intensities of the two sticks.

#### **ANALYSIS**

- **1.** Which stick was brighter?
- **2.** Light is emitted from the stick because of a chemical reaction. What can you conclude about how temperature affects this reaction?

# **Pre-Reading Questions**

- (1) Give two examples of units that could be used to measure a car's rate of motion.
- What can you do to slow the rate at which milk spoils?
- What is a catalytic converter in an automobile?

# CONTENTS

#### **SECTION 1**

**SAFETY PRECAUTIONS** 

What Affects the Rate of a Reaction?

#### **SECTION 2**

How Can Reaction Rates **Be Explained?** 



#### S E C T I O N

# What Affects the Rate of a Reaction?

**Key Terms** 

- chemical kinetics
- reaction rate

#### **OBJECTIVES**

- **Define** the rate of a chemical reaction in terms of concentration and time.
- **Calculate** the rate of a reaction from concentration-versus-time data.
- **Explain** how concentration, pressure, and temperature may affect the rate of a reaction.
- **Explain** why, for surface reactions, the surface area is an important factor.

#### **Rates of Chemical Change**

A *rate* indicates how fast something changes with time. In a savings account, the rate of interest tells how your money is growing over time. Speed is also a rate. From the speed of one of the race cars shown in **Figure 1**, you can tell the distance that the car travels in a certain time. If a car's speed is 67 m/s (150 mi/h), you know that it travels a distance of 67 meters every second. Rates are always measured in a unit of something per time interval. The rate at which the car's wheels turn would be measured in revolutions per second. The rate at which the car burns gasoline could be measured in liters per minute.

The rate of a chemical reaction measures how quickly reactants are changed into products. Some reactions are over in as little as  $10^{-15}$  s; others may take hundreds of years. The study of reaction rates is called **chemical kinetics.** 



#### chemical kinetics

the area of chemistry that is the study of reaction rates and reaction mechanisms

#### **Figure 1**

The winner of the race is the car that has the highest rate of travel.

#### **Rate Describes Change over Time**

At 500°C, the compound dimethyl ether slowly decomposes according to the equation below to give three products—methane, carbon monoxide, and hydrogen gas.

$$CH_3OCH_3(g) \longrightarrow CH_4(g) + CO(g) + H_2(g)$$

The concentration of dimethyl ether will keep decreasing during the reaction. Recall that the symbol  $\Delta$  represents a change in some quantity. If the concentration of dimethyl ether changes by  $\Delta$ [CH<sub>3</sub>OCH<sub>3</sub>] during a small time interval  $\Delta t$ , then the rate of the reaction is defined as

rate = 
$$\frac{-\Delta [CH_3OCH_3]}{\Delta t}$$

The sign is negative because, while  $\Delta$  [CH<sub>3</sub>OCH<sub>3</sub>] is negative, the rate during the reaction must be a positive number.

The chemical equation shows that for every mole of dimethyl ether that decomposes, 1 mol each of methane, carbon monoxide, and hydrogen is produced. Thus, the concentrations of  $CH_4$ , CO, and  $H_2$  will *increase* at the same rate that  $[CH_3OCH_3]$  *decreases*. This means that the rate for this reaction can be defined in terms of the changes in concentration of any one of the products, as shown below.

rate = 
$$\frac{-\Delta[CH_3OCH_3]}{\Delta t} = \frac{\Delta[CH_4]}{\Delta t} = \frac{\Delta[CO]}{\Delta t} = \frac{\Delta[H_2]}{\Delta t}$$

The concentrations of the products are all increasing, so the signs of their rate expressions are positive.

# Quick LAB

### **Concentration Affects Reaction Rate**

#### PROCEDURE

- 1. Prepare two labeled beakers, one containing 0.001 M hydrochloric acid and the second containing 0.1 M hydrochloric acid.
- **2.** Start a **stopwatch** at the moment you drop an **effer-vescent tablet** into the first beaker.
- **3.** Stop the stopwatch when the tablet has finished dissolving.
- **4.** Repeat steps 2–3 with a second **effervescent tablet**, using the second beaker.

#### **ANALYSIS**

1. What evidence is there that a chemical reaction occurred?

#### SAFETY PRECAUTIONS



- **2.** Were the dissolution times different? Did the tablet dissolve faster or slower in the more concentrated solution?
- **3.** What conclusion can you draw about how the rate of a chemical reaction depends on the concentration of the reactants?

#### **Balanced Coefficients Appear in the Rate Definition**

Now consider the following reaction, which is the one illustrated in **Figure 2** below.

$$2N_2O_5(s) \rightarrow 4NO_2(g) + O_2(g)$$

The stoichiometry is more complicated here because 2 mol of dinitrogen pentoxide produce 4 mol of nitrogen dioxide and 1 mol of oxygen. So, it is no longer true that the rate of decrease of the reactant concentration equals the rates of increase of the product concentrations. However, this difficulty can be overcome if, in order to define the reaction rate, we divide by the coefficients from the balanced equation. For this reaction, we get the following.

rate = 
$$\frac{-\Delta[N_2O_5]}{2\Delta t} = \frac{\Delta[NO_2]}{4\Delta t} = \frac{\Delta[O_2]}{\Delta t}$$

The definition of **reaction rate** developed in these two examples may be generalized to cover any reaction.

It is important to realize that a reaction does not have a single, specific rate. Reaction rates depend on conditions such as temperature and pressure. Also, the rate of a reaction changes *during* the reaction. Usually, the rate decreases gradually as the reaction proceeds. The rate becomes zero when the reaction is complete.



#### reaction rate

the rate at which a chemical reaction takes place; measured by the rate of formation of the product or the rate of disappearance of the reactants

#### Figure 2

Dinitrogen pentoxide decomposes to form oxygen and the orange-brown gas nitrogen dioxide.

Table 1Concentration Data and Calculations for the Decomposition of $N_2O_5$					
<i>t</i> (s)	[NO <sub>2</sub> ] (M)	$\Delta$ [NO <sub>2</sub> ] (M)	∆ <i>t</i> (s)	$\Delta$ [NO <sub>2</sub> ]/ $\Delta$ t (M/s)	Rate (M/s)
0	0	$4.68 \times 10^{-3}$	20.0	$2.34 \times 10^{-4}$	$5.85 \times 10^{-5}$
20.0	0.00468	$4.22 \times 10^{-3}$	20.0	$2.11 \times 10^{-4}$	$5.28 \times 10^{-5}$
40.0	0.00890	$3.82 \times 10^{-3}$	20.0	$1.91 \times 10^{-4}$	$4.78 \times 10^{-5}$
60.0	0.01272	$3.44 \times 10^{-3}$	20.0	$1.72 \times 10^{-4}$	$4.30 \times 10^{-5}$
80.0	0.01616				

#### **Reaction Rates Can Be Measured**

To measure a reaction rate, you need to be able to keep track of how the concentration of one or more reactants or products changes over time. There are many ways of tracking these changes depending on the reaction you are studying.

For the reaction in **Figure 2**, you could measure how quickly the concentration of one product changes by measuring a change in color. Because nitrogen dioxide is the only gas in the reaction that has a color, you could use the red-brown color of the gas mixture to calculate  $[NO_2]$ . On the other hand, because the pressure of the system changes during the reaction, you could measure this change and, with help from the gas laws, calculate the concentrations.

#### **Concentrations Must Be Measured Often**

Remember that the  $\Delta t$  that occurs in the equations defining reaction rate is a *small* time interval. This means that studies of chemical kinetics require that concentrations be measured frequently. **Table 1** shows the results from a study of the following reaction.

 $2N_2O_5(g) \longrightarrow 4NO_2(g) + O_2(g)$ 

The NO<sub>2</sub> concentrations were used to calculate the reaction rate in this example, but  $[N_2O_5]$  or  $[O_2]$  data could also have been used. As expected, the reaction rate decreases with time. It takes about 900 s before the reaction is 99% complete, and at that point, the rate is only  $6.2 \times 10^{-7}$  M/s. Reaction rates are generally expressed, as they are here, in moles per liter-second or M/s.

Notice in the table how the rate is calculated from pairs of data points—two different time readings and two different concentrations of  $NO_2$ . For example, the last rate in the table comes from the calculation shown below.

rate = 
$$\frac{\Delta[\text{NO}_2]}{4\Delta t} = \frac{0.01616 \text{ M} - 0.01272 \text{ M}}{4(80.0 \text{ s} - 60.0 \text{ s})} = 4.30 \times 10^{-5} \text{ M/s}$$

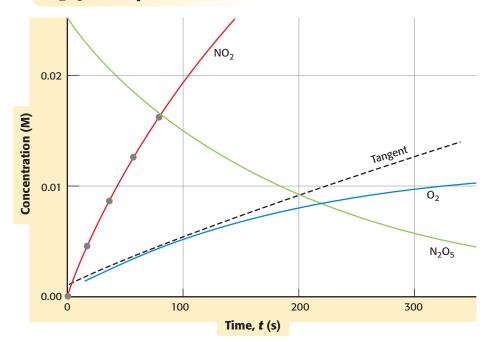
This result shows the rate of the reaction after it has been going on for about 70 s.



#### Figure 3

The graph shows the changes in concentration with time during the decomposition of dinitrogen pentoxide. The points represent the data used in **Table 1**.

#### N<sub>2</sub>O<sub>5</sub> Decomposition Data



#### **Reaction Rates Can Be Represented Graphically**

Chemists often use graphs to help them think about chemical changes. Graphs are especially helpful in the field of chemical kinetics. For one example of how a graph can be useful, we can take another look at the decomposition reaction  $2N_2O_5(g) \rightarrow 4NO_2(g) + O_2(g)$ . Figure 3 is a graph that keeps track of this reaction with three curves, which show how the concentrations of the reactant and the products change with time. Notice that the concentration of dinitrogen pentoxide steadily falls. Also note that the concentration of oxygen and the concentration of nitrogen dioxide steadily increase.

Finally, notice that the graph also shows that the concentration of nitrogen dioxide increases four times faster than the concentration of oxygen increases. This result agrees with the 4:1 ratio of nitrogen dioxide to oxygen in the balanced equation.

Now, when some quantity is plotted versus time, the slope of the line tells you how fast that quantity is changing with time. So the slopes of the three curves in **Figure 3** measure the rates of change of each concentration. The slope of a curve at a particular point is just the slope of a straight line drawn as a tangent to the curve at that point. Because oxygen is a product and its coefficient in the equation is 1, the slope of the  $O_2$  curve is simply the reaction rate.

slope of O<sub>2</sub> curve = 
$$\frac{\Delta[O_2]}{\Delta t}$$
 = rate of the reaction

A line has been drawn as a tangent to the O<sub>2</sub> curve at t = 70 s. Its slope was measured in the usual way as rise/run and is  $4.30 \times 10^{-5}$  M/s. This value agrees with the rate calculated in **Table 1** at the same instant.

#### SAMPLE PROBLEM A

#### **Calculating a Reaction Rate**

The data below were collected during a study of the following reaction.

$$2\mathrm{Br}^{-}(aq) + \mathrm{H}_{2}\mathrm{O}_{2}(aq) + 2\mathrm{H}_{3}\mathrm{O}^{+}(aq) \longrightarrow \mathrm{Br}_{2}(aq) + 4\mathrm{H}_{2}\mathrm{O}(l)$$

Time t (s)	[H₃O <sup>+</sup> ] (M)	[Br <sub>2</sub> ] (M)
0	0.0500	0
85	0.0298	0.0101
95	0.0280	0.0110
105	0.0263	0.0118

Use two methods to calculate what the reaction rate was after 100 s.

#### **1** Gather information.

During the interval  $\Delta t = 10$  s between t = 95 s and t = 105 s, the changes in the concentrations of hydronium ion and bromine were

$$\Delta[H_3O^+] = (0.0263 \text{ M}) - (0.0280 \text{ M}) = -0.0017 \text{ M}$$
$$\Delta[Br_2] = (0.0118 \text{ M}) - (0.0110) = 0.0008 \text{ M}$$

#### 2 Plan your work.

For this reaction, two definitions of the reaction rate are as follows.

rate = 
$$\frac{-\Delta[H_3O^+]}{2\Delta t} = \frac{\Delta[Br_2]}{\Delta t}$$

#### **3** Calculate.

From the change in hydronium ion concentration,

rate = 
$$\frac{-\Delta[H_3O^+]}{2\Delta t} = \frac{-(-0.0017 \text{ M})}{2(10 \text{ s})} = 8.5 \times 10^{-5} \text{ M/s}$$

From the change in bromine concentration,

rate = 
$$\frac{\Delta[Br_2]}{\Delta t} = \frac{0.0008 \text{ M}}{10 \text{ s}} = 8 \times 10^{-5} \text{ M/s}$$

#### **4** Verify your results.

The two ways of solving the problem provide approximately the same answer.

#### PRACTICE

- For the reaction in **Sample Problem A**, write the expressions that define the rate in terms of the hydrogen peroxide and bromide ion concentrations.
- 2 The initial rate of the N<sub>2</sub>O<sub>4</sub>(g)  $\rightarrow$  2NO<sub>2</sub>(g) reaction is 7.3 × 10<sup>-6</sup> M/s. What are the rates of concentration change for the two gases?
- **3** Use the data from **Sample Problem A** to calculate the reaction rate after 90 s.

#### **PRACTICE HINT**

The coefficient from the chemical equation, unless it is 1, must be included when calculating a reaction rate.

#### **Factors Affecting Rate**

Concentration, pressure, temperature, and surface area are the most important factors on which the rate of a chemical reaction depends. Consider each of these effects for a type of reaction that is already familiar to you—combustion.

You know that the more fuel and oxygen there is, the faster a fire burns. This is an example of the general principle that the rate of a chemical reaction increases as the concentration of a reactant increases.

Many combustion processes, such as those of sulfur or wood, take place at a surface. The larger the surface area, the greater the chances that each particle will be involved in a reaction.

#### **Concentration Affects Reaction Rate**


Though there are exceptions, almost all reactions, including the one shown in **Figure 4**, increase in rate when the concentrations of the reactants are increased.

It is easy to understand why reaction rates increase as the concentrations of the reactants increase. Think about the following reaction taking place within a container.


$$NO_2(g) + CO(g) \longrightarrow NO(g) + CO_2(g)$$

Clearly, the reaction can take place only when a nitrogen dioxide molecule collides with a carbon monoxide molecule. If the concentration of  $NO_2$  is doubled, there are twice as many nitrogen dioxide molecules, and so the number of collisions with CO molecules will double. Only a very small fraction of those collisions will actually result in a reaction. Even so, the possibility that each reaction will take place is twice as much when the  $NO_2$  concentration is doubled.

Reaction rates decrease with time because the reaction rate depends on the concentration of the reactants. As the reaction proceeds, the reactant is consumed and its concentration declines. This change in concentration, in turn, decreases the reaction rate.



а





Refer to the "Chemical Reactions and Equations" chapter for a discussion of collisions between molecules.

#### **Figure 4**

Carbon burns faster in pure oxygen **a** than in air **b** because the concentration of the reacting species,  $O_2$ , is greater.

#### **Concentration Affects Noncollision Reaction Rates**

Not all reactions require a collision. The gas cyclopropane has a molecule in which three bonded carbon atoms form a triangle, with two hydrogen atoms attached to each carbon atom. Above room temperature, cyclopropane slowly changes into propene.

$$(CH_2)_3(g) \longrightarrow CH_2 = CH - CH_3(g)$$

A collision is not necessary for this reaction, but the rate of the reaction still increases as the concentration of cyclopropane increases. In fact, the rate doubles if the  $(CH_2)_3$  concentration doubles. This is not surprising. Because there are twice as many molecules, their reaction is twice as likely, and so the reaction rate doubles.

#### **Pressure Affects the Rates of Gas Reactions**

Pressure has almost no effect on reactions taking place in the liquid or solid states. However, it does change the rate of reactions taking place in the gas phase, such as the reaction shown in **Figure 5**.

As the gas laws confirm, doubling the pressure of a gas doubles its concentration. So changing the pressure of a gas or gas mixture is just another way of changing the concentration.


#### **Temperature Greatly Influences the Reaction Rate**

All chemical reactions are affected by temperature. In almost every case, the rate of a chemical reaction *increases* with increasing temperature. The increase in rate is often very large. A temperature rise of only 10%, say from 273 K to 300 K, will frequently increase the reaction rate tenfold. Our bodies work best at around  $37^{\circ}$ C or 310 K. Even a 1°C change in body temperature affects the rates of the body's chemical reactions enough that we may become ill as a result.



#### **Figure 5**

This reaction between two gases, ammonia and hydrogen chloride, forms solid ammonium chloride in a white ring near the center of the glass tube.



#### Figure 6

The reactions that cause food such as these grapes to spoil occur much more slowly when food is placed in a refrigerator or freezer.



#### **Temperature Affects Reactions in Everyday Life**

The fact that reaction rates respond to temperature changes is part of everyday life. In the kitchen, we increase the temperature to speed up the chemical processes of cooking food, and we lower the temperature to slow down the chemical processes of food spoilage. When you put food in a refrigerator, you slow down the chemical reactions that cause food, such as the grapes shown in **Figure 6** to decompose. Most manufacturing operations use either heating or cooling to control their processes for optimal performance.

Why do chemical reactions increase in rate so greatly when the temperature rises? You have seen, in discussing reactions such as  $NO_2(g) + CO(g) \rightarrow NO(g) + CO_2(g)$ , that a collision between molecules (or other particles, such as ions or atoms) is necessary for a reaction to occur. A common misconception is that a rise in temperature increases the number of collisions and thereby boosts the reaction rate. It is true that a temperature rise does increase the collision frequency somewhat, but that effect is small. The main reason for the increase in reaction rate is that a temperature rise increases the fraction of molecules that have an energy great enough for collision to lead to reaction. If they are to react, molecules must collide with enough energy to rearrange bonds. A rise in temperature means that many more molecules have the required energy.

#### Surface Area Can Be an Important Factor

Most of the reactions that we have considered so far happen uniformly in three-dimensional space. However, many important reactions—such as precipitations, corrosions, and many combustions—take place at surfaces. The definition of *rate* given earlier does not apply to surface reactions. Even so, these reactions respond to changes in concentration, pressure, and temperature in much the same way as do other reactions.

A feature of surface reactions is that the amount of matter that reacts is proportional to the surface area. As **Figure 7** shows, you get a bigger blaze with small pieces of wood, because the surface area of many small pieces is greater than that of one larger piece of wood.

#### **Figure 7**



**a** Division of a solid makes the exposed surface of the solid larger. **b** More divisions mean more exposed surface.

**c** Hence, more surface is available for other reactant molecules to come together.

# **O** Section Review

#### **UNDERSTANDING KEY IDEAS**

- **1.** What does the word *rate* mean in everyday life, and what do chemists mean by *reaction rate*?
- **2.** What is the name given to the branch of chemistry dealing with reaction rates? Why are such studies important?
- **3.** Why is a collision between molecules necessary in many reactions?
- 4. How may reaction rates be measured?
- **5.** Explain why reactant concentration influences the rate of a chemical reaction.
- **6.** Give examples of the strong effect that temperature has on chemical reactions.
- 7. What is unique about surface reactions?

#### **CRITICAL THINKING**

- **8.** Why must coefficients be included in the definition of reaction rate?
- **9.** Calculating the reaction rate from a product appeared to give an answer different from that calculated from a reactant. Suggest a possible explanation.
- **10.** The usual unit for reaction rate is M/s. Suggest a different unit that could be used for reaction rate, and explain why this unit would be appropriate.
- **11.** Explain why an increase in the frequency of collisions is not an adequate explanation of the effect of temperature on reaction rate.
- **12.** Would the factors that affect the rate of a chemical reaction influence a physical change in the same way? Explain, and give an example.
- **13.** Why does pressure affect the rates of gas reactions?

#### S E C T I O N

# How Can Reaction Rates Be Explained?

#### **Key Terms**

- rate law
- reaction mechanism
- order
- rate-determining step
- intermediate
- activation energy
- activated complex
- catalyst
- catalysis
- enzyme

#### rate law

the expression that shows how the rate of formation of product depends on the concentration of all species other than the solvent that take part in a reaction

#### reaction mechanism

the way in which a chemical reaction takes place; expressed in a series of chemical equations

#### order

in chemistry, a classification of chemical reactions that depends on the number of molecules that appear to enter into the reaction

#### **O**BJECTIVES

- **Write** a rate law using experimental rate-versus-concentration data from a chemical reaction.
- **Explain** the role of activation energy and collision orientation in a chemical reaction.
- **Describe** the effect that catalysts can have on reaction rate and how this effect occurs.
- **Describe** the role of enzymes as catalysts in living systems, and give examples.

#### **Rate Laws**

You have learned that the rate of a chemical reaction is affected by the concentration of the reactant or reactants. The **rate law** describes the way in which reactant concentration affects reaction rate. A rate law may be simple or very complicated, depending on the reaction.

By studying rate laws, chemists learn *how* a reaction takes place. Researchers in chemical kinetics can often make an informed guess about the **reaction mechanism.** In other words, they can create a model to explain how atoms move in rearranging themselves from reactants into products.

#### **Determining a General Rate Law Equation**

For a reaction that involves a single reactant, the rate is often proportional to the concentration of the reactant raised to some power. That is, the rate law takes the following form.

rate = k[reactant]<sup>n</sup>

This is a general expression for the rate law. The exponent, n, is called the **order** of the reaction. It is usually a whole number, often 1 or 2, but it could be a fraction. Occasionally, n equals 0, which means that the reaction rate is independent of the reactant concentration. The term k is the *rate constant*, a proportionality constant that varies with temperature.

Reaction orders cannot be determined from a chemical equation. They must be found by experiment. For example, you might guess that n = 1 for the following reaction.

 $CH_3CHO(g) \longrightarrow CH_4(g) + CO(g)$ 

However, experiments have shown that the reaction order is 1.5.

#### SAMPLE PROBLEM B

#### **Determining a Rate Law**

Three experiments were performed to measure the initial rate of the reaction  $2HI(g) \rightarrow H_2(g) + I_2(g)$ . Conditions were identical in the three experiments, except that the hydrogen iodide concentrations varied. The results are shown below.

Experiment	[HI] (M)	Rate (M/s)
1	0.015	$1.1 \times 10^{-3}$
2	0.030	$4.4 \times 10^{-3}$
3	0.045	$9.9 \times 10^{-3}$

#### **1** Gather information.

The general rate law for this reaction is as follows:  $rate = k[HI]^n$ n = ?

#### 2 Plan your work.

Find the ratio of the reactant concentrations between experiments 1 and 2,  $\frac{[HI]_2}{[HI]_1}$ 

Then see how this affects the ratio  $\frac{(rate)_2}{(rate)_1}$  of the reaction rates.

#### 3 Calculate.

 $\frac{[\text{HI}]_2}{[\text{HI}]_1} = \frac{0.030 \text{ M}}{0.015 \text{ M}} = 2.0 \quad \frac{(rate)_2}{(rate)_1} = \frac{4.4 \times 10^{-3} \text{ M/s}}{1.1 \times 10^{-3} \text{ M/s}} = 4.0$ 

Thus, when the concentration changes by a factor of 2, the rate changes by 4, or  $2^2$ . Hence *n*, the reaction order, is 2.

#### **4** Verify your results.

On inspecting items 1 and 3 in the table, one sees that when the concentration triples, the rate changes by a factor of 9, or  $3^2$ . This confirms that the order is 2.

#### PRACTICE

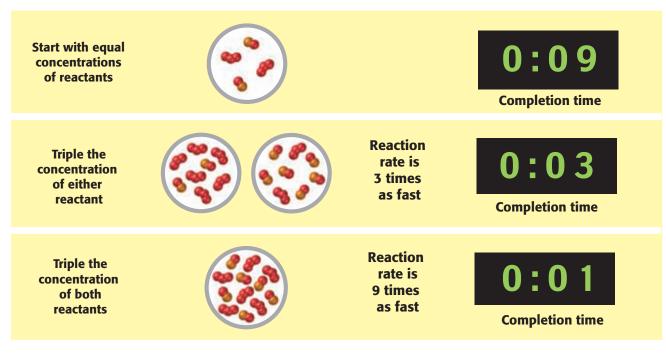
- 1 In a study of the  $2NH_3(g) \rightarrow N_2(g) + 3H_2(g)$  reaction, when the ammonia concentration was changed from  $3.57 \times 10^{-3}$  M to  $5.37 \times 10^{-3}$  M, the rate increased from  $2.91 \times 10^{-5}$  M/s to  $4.38 \times 10^{-5}$  M/s. Find the reaction order.
- 2 What is the order of a reaction if its rate increases by a factor of 13 when the reactant concentration increases by a factor of 3.6?
- 3 What concentration increase would cause a tenfold increase in the rate of a reaction of order 2?
- 4 When the CH<sub>3</sub>CHO concentration was doubled in a study of the  $CH_3CHO(g) \rightarrow CH_4(g) + CO(g)$  reaction, the rate changed from  $7.9 \times 10^{-5}$  M/s to  $2.2 \times 10^{-4}$  M/s. Confirm that the order is 3/2.

#### **PRACTICE HINT**

To find a reaction order, compare a rate ratio with a concentration ratio.



#### Reaction Mixtures for $NO + O_3 \longrightarrow NO_2 + O_2$



#### Figure 8

Nitrogen monoxide reacts with ozone. Increasing the concentration of either NO or  $O_3$  will increase the reaction rate.

#### **Rate Laws for Several Reactants**

When a reaction has more than one reactant, a term in the rate law corresponds to each. There are three concentration terms in the rate law for the following reaction.

$$2Br^{-}(aq) + H_2O_2(aq) + 2H_3O^{+}(aq) \longrightarrow Br_2(aq) + 4H_2O(l)$$

There is an order associated with each term:

rate =  $k[Br^{-}]^{n_1}[H_2O_2]^{n_2}[H_3O^{+}]^{n_3}$ 

For example,  $n_1$  is the reaction order with respect to Br<sup>-</sup>.

To be sure of the orders of reactions that have several reactants, one must perform many experiments. Often the concentration of only a single reactant is varied during a series of experiments. Then a new series is begun and a second reactant is varied, and so on.

**Figure 8** shows the results of changing conditions during a study of the reaction represented by the equation below.

$$NO(g) + O_3(g) \longrightarrow NO_2(g) + O_2(g)$$

This is an important reaction because it participates in the destruction of the ozone layer high in the atmosphere. There are two terms in the rate law for this reaction, which is shown below.

rate = 
$$k[NO]^{n_1}[O_3]^{n_2}$$

In this case, it turns out that  $n_1 = n_2 = 1$ . The fact that the orders for each reactant are equal to one suggests that this reaction has a simple one-step mechanism in which an oxygen atom is transferred when the two reactant molecules collide.

C internet connect www.scilinks.org Topic: Rate Laws SciLinks code: HW4161 SCINKS: Maintained by the Mathemal Science Mathemal Science

#### **Rate-Determining Step Controls Reaction Rate**

Although a chemical equation can be written for the overall reaction, it does not usually show how the reaction actually takes place. For example, the reaction shown below is believed to take place in four steps, in the mechanism that follows.

$$2\mathrm{Br}^{-}(aq) + \mathrm{H}_{2}\mathrm{O}_{2}(aq) + 2\mathrm{H}_{3}\mathrm{O}^{+}(aq) \longrightarrow \mathrm{Br}_{2}(aq) + 4\mathrm{H}_{2}\mathrm{O}(l)$$

The order with respect to each of the three reactants was found to be 1.

(1) 
$$\operatorname{Br}^{-}(aq) + \operatorname{H}_{3}\operatorname{O}^{+}(aq) \rightleftharpoons \operatorname{HBr}(aq) + \operatorname{H}_{2}\operatorname{O}(l)(1)$$

(2) 
$$\operatorname{HBr}(aq) + \operatorname{H}_2\operatorname{O}_2(aq) \longrightarrow \operatorname{HOBr}(aq) + \operatorname{H}_2\operatorname{O}(l)$$

(3) 
$$\operatorname{Br}^{-}(aq) + \operatorname{HOBr}(aq) \rightleftharpoons \operatorname{Br}_{2}(aq) + \operatorname{OH}^{-}(aq)$$

(4) 
$$OH^{-}(aq) + H_3O^{+}(aq) \rightleftharpoons 2H_2O(l)$$

These four steps add up to the overall reaction that was shown above. Three of the steps are shown as equilibria; these are fast reactions. Step 2, however, is slow. If one step is slower than the others in a sequence of steps, it will control the overall reaction rate, because a reaction cannot go faster than its slowest step. Such a step is known as the **rate-determining step**. Step 2 is the rate-determining step of the mechanism shown by steps 1–4. Species such as HOBr that form during a reaction but are then consumed are called **intermediates**.

# Quick LAB



#### rate-determining step

in a multistep chemical reaction, the step that has the lowest velocity, which determines the rate of the overall reaction

#### intermediate

a substance that forms in a middle stage of a chemical reaction and is considered a stepping stone between the parent substance and the final product

#### **Modeling a Rate-Determining Step**

#### PROCEDURE

- Attach a large-bore funnel above a small-bore funnel onto a ring stand. Set a large bowl on the table, directly below the funnels.
- 2. Pour one cup of sand into the top funnel, and start a stopwatch.
- **3.** When the last of the sand has fallen into the bowl, stop the stopwatch.
- **4.** Write down the elapsed time.

- **5.** Repeat steps 1 through 4 using the large-bore funnel above a **medium-bore funnel.**
- **6.** Repeat steps 1 through 4 using the medium-bore funnel above the small-bore funnel.
- **7.** Repeat steps 1 through 4 using the small-bore funnel above the large-bore funnel.

#### SAFETY PRECAUTIONS



#### ANALYSIS

- 1. Which combination of funnels made the process go the fastest?
- **2.** Which funnel controlled the rate of the process?
- **3.** Does reversing the order of the two funnels in a trial change the results? Explain.
- **4.** What strengths does this process have as a model for a chemical reaction? What weaknesses does it have?

#### Topic Link

Refer to the "Gases" chapter for a discussion of the energy distribution of gas molecules.

#### activation energy

the minimum energy required to start a chemical reaction

#### activated complex

a molecule in an unstable state intermediate to the reactants and the products in the chemical reaction.

#### **Reaction Pathways and Activation Energy**

If two molecules approach each other, the outer electrons of each molecule repel the outer electrons of the other. So, ordinarily, the molecules just bounce off each other. For two molecules to react, they must collide violently enough to overcome the mutual repulsion, so that the electron clouds of the two molecules merge to some extent. This merging may lead to a distortion of the shapes of the colliding molecules and, ultimately, to the creation of new bonds.

Violent collisions happen only when the colliding pair of molecules have an unusually large amount of energy. The kinetic energies of individual gas molecules vary over a wide range. Only the molecules with especially high kinetic energy are likely to react. The other molecules must wait until a succession of "lucky" collisions brings their kinetic energies up to the necessary amount.

The minimum energy that a pair of colliding molecules (or atoms or ions) need to have before a chemical change becomes a possibility is called the **activation energy** of the reaction. It is represented by the symbol  $E_a$ . No reaction is possible if the colliding pair has less energy than  $E_a$ .

#### **Activation-Energy Diagrams Model Reaction Progress**

Imagine rolling a ball toward a speed bump in a parking lot. If you do not give the ball enough kinetic energy, it will roll partway up the bump, stop, reverse its direction, and come back toward you. If you give it enough energy, the ball will make it just to the top of the bump and stay there for a moment. After that, it may go either way. Given plenty of energy, the ball will pass easily over the bump. Then, gaining more kinetic energy as it descends, it will roll away down the far side of the speed bump.

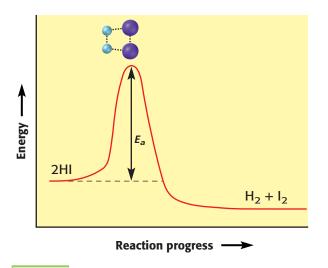
The model of the ball and speed bump provides a good analogy of the reaction between two colliding molecules. Without enough kinetic energy, the two molecules will not change chemically. With a combined kinetic energy equal to the activation energy, the molecules reach a state where there is a 50:50 chance of either returning to the initial state without reacting, or of being rearranged and becoming products. This point, similar to the top of the speed bump, is called the **activated complex** or *transition state* of the reaction.

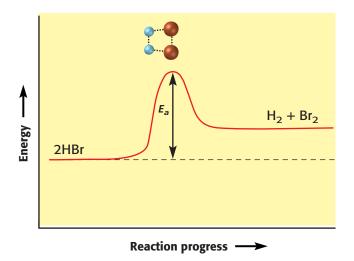
**Figure 9a** is a graph of how the energy changes as a pair of hydrogen iodide molecules collide, form an activated complex, and then go on to become hydrogen and iodine molecules. As a chemical equation, the process could be written as follows.

$2HI \longrightarrow$	$H_2I_2$	$\rightarrow$	$H_2 + I_2$
initial state	activated		final state
(reactant)	complex		(products)

In the initial state, the bonds are between the hydrogen and iodine atoms, H–I. In the activated complex, four weak bonds link the four atoms into a deformed square. In the final state the bonds link hydrogen to hydrogen, H–H, and iodine to iodine, I–I.

#### Activation Energies for the Decomposition of HI and HBr





#### **Figure 9**

**a** The difference in energy between the bottom of this curve and the peak is the energy of activation for the decomposition of HI.

**b** The decomposition of HBr occurs at a faster rate than the decomposition of HI because this reaction has a lower activation energy.

#### **Hydrogen Bromide Requires a Different Diagram**

**Figure 8b** similarly represents how potential energy changes with reaction progress for the reaction below.

(reactant)	complex	(products)
initial state	activated	final state
2HBr -	$\rightarrow$ H <sub>2</sub> Br <sub>2</sub>	$\rightarrow$ H <sub>2</sub> + Br <sub>2</sub>

One difference between the two graphs is that the activation energy is lower in the case of hydrogen bromide. Because the activation energy of HBr is lower than that of HI, a larger fraction of the HBr molecules have enough energy to clear the activation energy barrier than in the HI case. As a result, hydrogen bromide decomposes more quickly than hydrogen iodide does.

Notice in both **Figure 9** graphs that the initial states are not at the same energy as the final states. Note also that the products have a lower energy than the reactants in the case of the HI decomposition reaction in **Figure 9a**, while the opposite is true for hydrogen bromide decomposition in **Figure 9b**. This distinction reflects the fact that hydrogen iodide decomposition is exothermic,

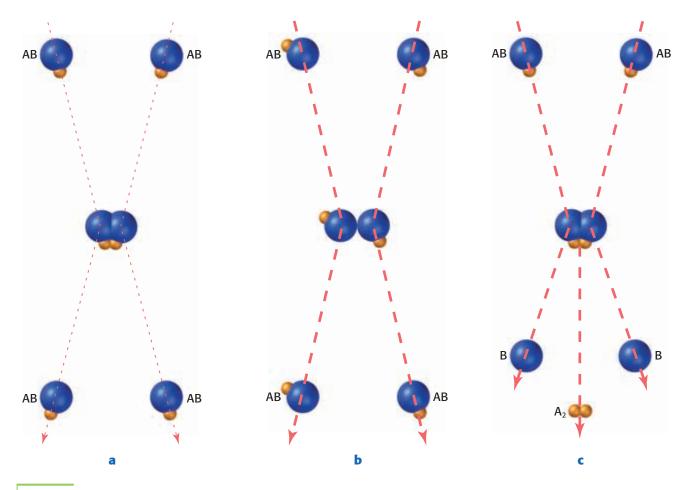
$$2\text{HI}(g) \longrightarrow \text{H}_2(g) + \text{I}_2(g) \qquad \Delta H = -53 \text{ kJ}$$

while the decomposition of hydrogen bromide is endothermic.

$$2\text{HBr}(g) \longrightarrow \text{H}_2(g) + \text{Br}_2(g) \qquad \Delta H = 73 \text{ kJ}$$



Refer to the "Causes of Change" chapter for a discussion of energy changes in chemical reactions.



#### Figure 10

A reaction will not occur if the collision occurs too gently, as in **a**, or with the wrong orientation as in **b**. An effective collision, as in **c**, must deliver sufficient energy and bring together the atoms that bond in the products.

#### **Not All Collisions Result in Reaction**

Much of what we know about the collisions of molecules (and atoms) has come from studies of reactions between gases. However, it is believed that collisions happen similarly in solution. The principles of rate laws and activation energies apply in reactions that occur in solutions as well as in gas-phase reactions.

Collision between the reacting molecules is necessary for almost all reactions. Collision is not enough, though. The molecules must collide with enough energy to overcome the activation energy barrier. But another factor is also important. **Figure 10** illustrates the need for adequate energy and correct orientation in a collision.

A chemical reaction produces new bonds, and those bonds are formed between specific atoms in the colliding molecules. Unless the collision brings the correct atoms close together and in the proper orientation, the molecules will not react, no matter how much kinetic energy they have. For example, if a chlorine molecule collides with the oxygen end of the nitrogen monoxide molecule, the following reaction may occur.

$$NO(g) + Cl_2(g) \longrightarrow NOCl(g) + Cl(g)$$

This reaction will not occur if the chlorine molecule strikes the nitrogen end of the molecule.

#### **Catalysts Increase Reaction Rate**

Adding more reactant will usually increase the rate of a reaction. Adding extra product will sometimes cause the rate to decrease. Often, adding substances called **catalysts** to a reaction mixture will increase the reaction rate, even though the catalyst is still present and unchanged at the end of the reaction. The process, which is called **catalysis**, is shown in **Figure 11**.

Hydrogen peroxide solution, commonly used as a mild antiseptic and as a bleaching agent, decomposes only very slowly when stored in a bottle, forming oxygen as shown in the following equation.

$$2H_2O_2(aq) \longrightarrow 2H_2O(l) + O_2(g)$$


Adding a drop of potassium iodide solution speeds up the reaction. On the other hand, adding a few crystals of insoluble manganese dioxide,  $MnO_2(s)$ , causes a violent decomposition to occur. The iodide ion,  $I^-(aq)$ , and manganese dioxide are two of many catalysts for the decomposition of hydrogen peroxide.

Catalysis is widely used in the chemical industry, particularly in the making of gasoline and other petrochemicals. Catalysts save enormous amounts of energy. As you probably know, carbon monoxide is a poisonous gas that is found in automobile exhaust. The following oxidation reaction could remove the health hazard, but this reaction is very slow.

$$2CO(g) + O_2(g) \longrightarrow 2CO_2(g)$$

It is the job of the catalytic converter, built into the exhaust system of all recent models of cars, to catalyze this reaction.

Catalysis does not change the *overall* reaction at all. The stoichiometry and thermodynamics of the reaction are not changed. The changes affect only the path the reaction takes from reactant to product.



#### catalyst

a substance that changes the rate of a chemical reaction without being consumed or changed significantly

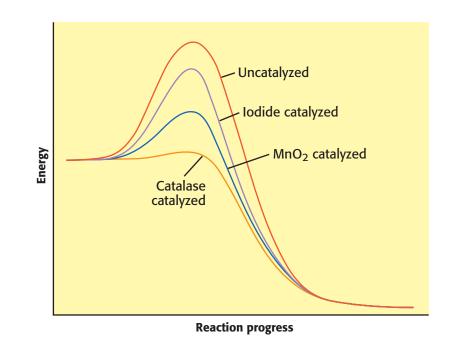
#### catalysis

the acceleration of a chemical reaction by a catalyst

#### Figure 12

The four curves show that various catalysts reduce the activation energy for the hydrogen peroxide decomposition reaction, but by different amounts. Notice that the enzyme catalase almost cancels the activation energy.

#### **Comparison of Pathways for the Decomposition of H2O2**



#### **Catalysts Lower the Activation Energy Barrier**

Catalysis works by making a different pathway available between the reactants and the products. This new pathway has a different mechanism and a different rate law from that of the uncatalyzed reaction. The catalyzed pathway may involve a surface reaction, as in the decomposition of hydrogen peroxide catalyzed by manganese dioxide, and in biological reactions catalyzed by enzymes. Or, the catalytic mechanism may take place in the same phase as the uncatalyzed reaction.

The iodide-catalyzed decomposition of hydrogen peroxide is an example of catalysis that does not involve a surface. It probably works by the following mechanism.

$$I^{-}(aq) + H_2O_2(aq) \longrightarrow IO^{-}(aq) + H_2O(l)$$

(2) 
$$IO^{-}(aq) + H_2O_2(aq) \longrightarrow I^{-}(aq) + O_2(g) + H_2O(l)$$

Notice that the iodide ion,  $I^-$ , consumed in step 1 is regenerated in step 2, and the hypoiodite ion,  $IO^-$ , generated in step 1 is consumed in step 2. In principle, a single iodide ion could break down an unlimited amount of hydrogen peroxide. This is the characteristic of all catalytic pathways—the catalyst is never used up. It is regenerated and so becomes available for use again and again.

Each pathway corresponds to a different mechanism, a different rate law, and a different activation energy. **Figure 12** shows the potential energy profiles for the uncatalyzed reaction and for catalysis by three different catalysts. Because the catalyzed pathways have lower activation energy barriers, the catalysts speed up the rate of the reaction.



(1)



### **Enzymes Are Catalysts Found in Nature**

The most efficient of the three catalysts compared in **Figure 12** is an **enzyme.** Enzymes are large protein molecules. Their biological role is to catalyze metabolic processes that otherwise would happen too slowly to help the organism. For example, the enzyme lactase catalyzes the reaction of water with the sugar lactose, present in milk. People whose bodies lack the ability to produce lactase have what is known as *lactose intolerance*.

Enzymes are very specific and catalyze only one reaction. This is because the surface of an enzyme molecule has a detailed arrangement of atoms that interacts with the target molecule (lactose, for instance). The enzyme site and the target molecule are often said to have a "lock and key" relationship to each other.

Hydrogen peroxide is a toxic metabolic product in higher animals, and the enzyme catalase is present in their blood and other tissues to destroy  $H_2O_2$ . On the other hand, the bombardier beetle stores a supply of hydrogen peroxide for use as a defense mechanism. When threatened by a predator, the beetle injects catalase into its hydrogen peroxide store. The rapidly released oxygen gas provides pressure for a spray of irritating liquid that the beetle can squirt at its enemy, as shown in **Figure 13**.



### **UNDERSTANDING KEY IDEAS**

- 1. How can reaction orders be measured?
- 2. What can be learned from reaction orders?
- **3.** Explain why not all collisions between reactant molecules lead to reaction.
- 4. What are catalysts and how do they function?
- **5.** Give an example of an enzyme-catalyzed reaction.

### **PRACTICE PROBLEMS**

- **6.** What is the order of a reaction if its rate triples when the reactant concentration triples?
- The reaction CH<sub>3</sub>NC(g) → CH<sub>3</sub>CN(g) is of order 1, with a rate of 1.3 × 10<sup>-4</sup> M/s when the reactant concentration was 0.040 M. Predict the rate when [CH<sub>3</sub>NC] = 0.025 M.
- 8. The following data relate to the reaction  $A + B \rightarrow C$ . Find the order with respect to each reactant.



### Figure 13

Bombardier beetles can repel predators such as frogs with a chemical defense mechanism powered by the catalytic decomposition of hydrogen peroxide.

### enzyme

a type of protein that speeds up metabolic reactions in plants and animals without being permanently changed or destroyed

[A](M)	[B] (M)	Rate (M/s)
0.08	0.06	0.012
0.08	0.03	0.006
0.04	0.06	0.003

### **CRITICAL THINKING**

- **9.** Which corresponds to the faster rate: a mechanism with a small activation energy or one with a large activation energy?
- **10.** If the reaction  $NO_2(g) + CO(g) \rightarrow NO(g) + CO_2(g)$  proceeds by a one-step mechanism, what is the rate law?
- **11.** What happens if a pair of colliding molecules possesses less energy than  $E_a$ ?
- **12.** Why is the phrase "lock and key" used to describe enzyme catalysis?
- **13.** How are a catalyst and an intermediate similar? How are they different?
- 14. Draw a diagram similar to Figure 10 to show (a) an unsuccessful and (b) a successful collision between  $H_2(g)$  and  $Br_2(g)$ .

# CHAPTER HIGHLIGHTS

### **KEY IDEAS**

### **SECTION ONE** What Affects the Rate of a Reaction?

- The rate of a chemical reaction is calculated from changes in reactant or product concentration during a small time interval.
- Reaction rates generally increase with reactant concentration or, in the case of gases, pressure.
- Rate increases with temperature because at a higher temperature a greater fraction of collisions have enough energy to cause a reaction.

### **SECTION TWO** How Can Reaction Rates Be Explained?

- Rate laws, which are used to suggest mechanisms, are determined by studying how reaction rate depends on concentration.
- An activated complex occupies the energy high point on the route from reactant to product.
- Catalysts provide a pathway of lower activation energy.
- Enzymes are biological catalysts that increase the rates of reactions important to an organism.

### **KEY TERMS**

# chemical kinetics reaction rate

rate law reaction mechanism order rate-determining step intermediate activation energy activated complex catalyst catalysis enzyme

### KEY SKILLS

**Calculating a Reaction Rate** Sample Problem A p. 581 **Determining a Rate Law** Sample Problem B p. 587



### **USING KEY TERMS**

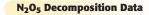
- **1.** Define *reaction rate*.
- **2.** Explain the difference between a reaction rate and a rate law.
- **3.** What is a mechanism, and what is its rate-determining step?
- **4.** Explain why the names *activated complex* and *transition state* are suitable for describing the highest energy point on a reaction's route from reactant to product.
- **5.** Explain the role of an intermediate in a reaction mechanism.
- **6.** What are enzymes, and what common features do they all share?

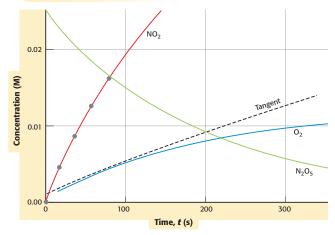
### **UNDERSTANDING KEY IDEAS**

### What Affects the Rate of a Reaction?

- **7.** What unit is most commonly used to express reaction rate?
- **8.** Explain how to calculate a reaction rate from concentration-versus-time data.
- **9.** Explain how a graph can be useful in defining and measuring the rate of a chemical reaction.
- **10.** Suggest ways of measuring concentration in a reaction mixture.
- **11.** Why is it necessary to divide by the coefficient in the balanced chemical equation when calculating a reaction rate? When can that step be omitted?
- **12.** What does  $\Delta$ [A] mean if A is the reactant in a chemical reaction?

### Figure 14





- **13.** In a graph like the one in **Figure 14**, what are the signs of the slopes for reactants and for products?
- **14.** Explain the effect that area has on reactions that occur on surfaces.

### **How Can Reaction Rates Be Explained?**

- **15.** Why are reaction orders not always equal to the coefficients in a chemical equation?
- **16.** Write the general expression for the rate law of a reaction with three reactants A, B, and C.
- **17.** Explain what a catalyst is and how it works.
- 18. Sketch a diagram showing how the potential energy changes with the progress of an endothermic reaction. Label the curve "Initial state," "Final state," and "Transition state." Then, draw a second curve to show the change brought about by a catalyst.
- 19. How do enzymes differ from other catalysts?

### **PRACTICE PROBLEMS**



### **Sample Problem A Calculating a Reaction Rate**

- **20.** What is the rate of the reaction  $2NO(g) + Br_2(g) \rightarrow 2NOBr$ given that the bromine concentration decreased by  $5.3 \times 10^{-5}$  M during an interval of 38 s?
- **21.** During the same 38 s interval cited in problem 20, the nitric oxide concentration decreased by  $1.04 \times 10^{-4}$  M. Recalculate the rate.
- **22.** Calculate the rate of a reaction, knowing that a graph of the concentration of a product versus time had a slope of  $3.6 \times 10^{-6}$  M/s. The product had a coefficient of 2.

### Sample Problem B Determining a Rate Law

**23.** In the reaction

 $2NO(g) + Br_2(g) \longrightarrow 2NOBr(g)$ 

doubling the  $Br_2$  concentration doubles the rate, but doubling the NO concentration quadruples the rate. Write the rate law.

- **24.** What is the reaction order if the reaction rate triples when the concentration of a reactant is increased by a factor of 3?
- **25.** The following reaction is first order.  $(CH_2)_3(g) \longrightarrow CH_2 = CH - CH_3(g)$ What change in reaction rate would you expect if the pressure of  $(CH_2)_3$  doubled?

### **MIXED REVIEW**

- **26.** Explain why, even though a collision may have energy in excess of the activation energy, reaction may not occur.
- **27.** What is meant by the *rate-determining step* in a reaction mechanism?
- **28.** When hydrogen peroxide solution, used as an antiseptic, is applied to a wound, it often bubbles. Explain why.

- **29.** Using chemical terminology, explain the purpose of food refrigeration.
- **30.** Why do reptiles move more sluggishly in cold weather?

### **CRITICAL THINKING**

- **31.** Why is it necessary, in defining the rate of a reaction, to require that  $\Delta t$  be small?
- **32.** Explain why, unlike gas-phase reactions, a reaction in solution is hardly affected at all by pressure.
- **33.** Could a catalyzed reaction pathway have an activation energy higher than the uncatalyzed reaction? Explain.
- **34.** Would you expect the concentration of a catalyst to appear in the rate law of a catalyzed reaction? Explain.

### ALTERNATIVE ASSESSMENT

35. Boilers are sometimes used to heat large buildings. Deposits of CaCO<sub>3</sub>, MgCO<sub>3</sub>, and FeCO<sub>3</sub> can hinder the boiler operation. Aqueous solutions of hydrochloric acid are commonly used to remove these deposits. The general equation for the reaction is written below.

$$MCO_{3}(s) + 2H_{3}O^{+}(aq) \rightarrow M^{2+}(aq) + 3H_{2}O(l) + CO_{2}(g)$$

In the equation, M stands for Ca, Mg, or Fe. Design an experiment to determine the effect of various HCl concentrations on the rates of this reaction. Present your design to the class.

### **CONCEPT MAPPING**



**36.** Use the following terms to create a concept map: *activation energy, alternative reaction pathway, catalysts, enzymes,* and *reaction rate.* 

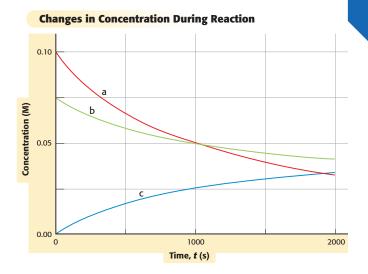


Study the graph below, and answer the questions that follow. For help in interpreting graphs, see Appendix B, "Study Skills for Chemistry."

The graph relates to an experiment in which the concentrations of bromide ion, hydrogen peroxide, and bromine were monitored as the following reaction took place.

 $2\mathrm{Br}^{-}(aq) + \mathrm{H}_{2}\mathrm{O}_{2}(aq) + 2\mathrm{H}_{3}\mathrm{O}^{+}(aq) \longrightarrow$  $\mathrm{Br}_{2}(aq) + 4\mathrm{H}_{2}\mathrm{O}(l)$ 

- **37.** The three curves are lettered **a**, **b**, and **c**. Which curves have positive slopes and which have negative slopes?
- **38.** Associate each curve with one of the species being monitored.
- **39.** What were the initial concentrations of bromine and hydrogen peroxide?
- **40.** Measure the slope of each of the three curves at t = 500 s.



**41.** From each slope calculate a reaction rate. Do your three values agree?

# TECHNOLOGY AND LEARNING

### 42. Graphing Calculator

### Reaction Order

The graphing calculator can run a program that can tell you the order of a chemical reaction, provided you indicate the reactant concentrations and reaction rates for two experiments involving the same reaction.

**Go to Appendix C.** If you are using a TI-83 Plus, you can download the program **RXNORDER** and run the application as directed. If you are using another calculator, your teacher will provide you with keystrokes and data sets to use. At the prompts, enter the reactant concentrations and reaction rates. Run the program as needed to find the order of the following reactions. (All rates are given in M/s.)

- **a.**  $2N_2O_5(g) \rightarrow 4NO_2(g) + O_2(g)$  $N_2O_5$ : conc. 1 = 0.025 M; conc. 2 = 0.040 M rate 1 = 8.1 × 10<sup>-5</sup>; rate 2 = 1.3 × 10<sup>-4</sup>
- **b.**  $2NO_2(g) \rightarrow 2NO(g) + O_2(g)$ NO<sub>2</sub>: conc. 1 = 0.040 M; conc. 2 = 0.080 M rate 1 = 0.0030; rate 2 = 0.012
- **c.**  $2H_2O_2(g) \rightarrow 2H_2O(g) + O_2(g)$  $H_2O_2$ : conc. 1 = 0.522 M; conc. 2 = 0.887 M rate  $1 = 1.90 \times 10^{-4}$ ; rate  $2 = 3.23 \times 10^{-4}$
- **d.**  $2\text{NOBr}(g) \rightarrow 2\text{NO}(g) + \text{Br}_2(g)$ NOBr: conc.  $1 = 1.27 \times 10^{-4} \text{ M}$ ; conc.  $2 = 4.04 \times 10^{-4} \text{ M}$

rate 
$$1 = 6.26 \times 10^{-5}$$
; rate  $2 = 6.33 \times 10^{-4}$ 

e.  $2HI(g) \rightarrow H_2(g) + I_2(g)$ HI: conc.  $1 = 4.18 \times 10^{-4}$  M; conc.  $2 = 8.36 \times 10^{-4}$  M rate  $1 = 3.86 \times 10^{-5}$ ; rate  $2 = 1.54 \times 10^{-4}$ 

# **STANDARDIZED TEST PREP**



# UNDERSTANDING CONCEPTS

Directions (1-3): For each question, write on a separate sheet of paper the letter of the correct answer.

- How does the potential energy of the activated complex compare with the potential energies of the reactants and products?
  - A. lower than the potential energies of products and of reactants
  - **B.** higher than the potential energies of products and of reactants
  - **C.** lower than the potential energy of products but higher than potential energy of reactants
  - **D.** higher than the potential energy of products but lower than potential energy of reactants

Where does the activated complex appear in a graph of how potential energy changes with reaction progress?

- **F.** at the left end of the curve
- **G.** at the right end of the curve
- **H.** at the lowest point on the curve
- **I.** at the highest point on the curve
- 3 Why is chemical kinetics useful?
  - A. Catalysts decrease chemical costs.
  - **B.** The rate law suggests possible reaction mechanisms.
  - **C.** Thermodynamic data can be obtained from activation energies.
  - **D.** The rate law enables the complete equation of the reaction to be derived.

### Directions (4-5): For each question, write a short response.

4 How and why is the rate of the chemical reaction  $(CH_2)_3(g) \rightarrow CH_2CHCH_3(g)$ affected by pressure?

5 Explain why the biological process of converting glucose into carbon dioxide and water occurs at a much lower temperature than combustion, even though the energy released is the same.

### **READING SKILLS**

### Directions (6–7): Read the passage below. Then answer the questions.

The energy of a corrosion reaction is used to prepare a meal that has a self-contained heat source. The heat comes from a packet containing a powder made of a magnesium-iron alloy and a separate packet of salt water. When the contents of the two packets mix, the reaction between the metal, salt water, and oxygen in the air releases enough energy to heat the food by 100°C in 15 minutes. The process is used to provide heated food or beverages to military personnel, truck drivers, and sports fans.



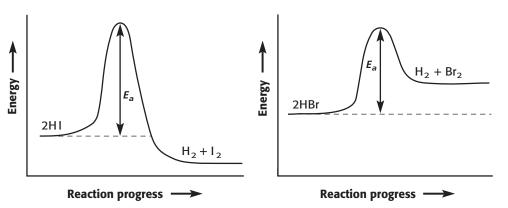
6 Heat can also be generated by using sodium metal in place of the magnesium iron alloy. Why would this reaction be less suitable for heating food?

- **F.** Sodium is too expensive to use for this purpose.
- **G.** The reaction with sodium generates too much energy.
- H. The reaction between sodium and salt water would proceed too slowly.
- **I.** The toxic salts of sodium might contaminate the food, making it inedible.
- How would the usefulness of the reaction 57 for heating foods change if large granules of the alloy were used instead of a powder?

### **INTERPRETING GRAPHICS**

# *Directions (8–11):* For *each* question below, record the correct answer on a separate sheet of paper.

The diagrams below show activation energies for the decomposition of HI and HBr. Use them to answer questions 8 through 11.



Activation Energies for the Decomposition of HI and HBr

8 Which of these decomposition reactions is endothermic?

- **A.** HBr only
- **B.** HI only
- **C.** both HBr and HI
- **D.** neither HBr nor HI

9 Which of these reactions requires an input of energy to initiate the decomposition?

- **F.** HBr only
- **G.** HI only
- **H.** both HBr and HI
- I. neither HBr nor HI

Why does hydrogen bromide decompose more quickly than hydrogen iodide?

- **A.** Bromine is a smaller atom than iodine.
- **B.** The activation energy for hydrogen bromide is smaller.
- **C.** Hydrogen bromide forms an activated complex but hydrogen iodide does not.
- **D.** The difference in energy between reactants and products is larger for hydrogen bromide.

How would each curve above change if a catalyst were added?

- **F.** The activation energy decreases and the energy of the reactants and products both decrease.
- **G.** The activation energy increases and the energy of the reactants and products both decrease.
- **H.** The activation energy decreases and the energy of the reactants and products remains the same.
- **I.** The activation energy increases and the energy of the reactants and products remains the same.

Test TIP

When using a graph to answer a question, make sure you know what variables are represented on the x- and y-axes before answering the question.

### CHAPTER

# 17 Oxidation, Reduction, and Electrochemistry

f you run out of gasoline in a car, you might have to walk to the nearest gas station for more fuel. But running out of energy when you are millions of kilometers from Earth is a different story! A robot designed to collect data on other bodies in our solar system needs a reliable, portable source of energy that can work in the absence of an atmosphere to carry out its mission. Many of the power sources for these explorer robots are batteries. In this chapter, you will learn about the processes of oxidation and reduction and how they are used in batteries to provide energy. You will also learn how these processes are used to purify metals and protect objects from corrosion.

# START-UPACTIVITY

### **Lights On**

### PROCEDURE

- **1.** Assemble **batteries**, a **light-emitting diode**, and **wires** so that the diode lights. Make a diagram of your construction.
- **2.** Remove the batteries, and reconnect them in the opposite direction. Record the results.

### **ANALYSIS**

- 1. A light-emitting diode allows electrons to move through it in only one direction—into the short leg and out of the longer leg. Based on your results, from which end of the battery must electrons leave?
- **2.** How are the atoms changing in the end of the battery from which electrons leave?
- **3.** What must happen to the electrons as they enter into the other end of the battery?
- 4. Why does a battery eventually run down?

# **Pre-Reading Questions**

- What type of charge results from losing electrons? from gaining electrons?
- 2 Name a device that converts chemical energy into electrical energy.
- Why are batteries marked with positive and negative terminals?

### SAFETY PRECAUTIONS





### **SECTION 1**

Oxidation-Reduction Reactions

### **SECTION 2**

Introduction to Electrochemistry

### **SECTION 3**

**Galvanic Cells** 

SECTION 4 Electrolytic Cells

### S E C T I O N

# **Oxidation-Reduction Reactions**

### **Key Terms**

- oxidation
- reduction
- oxidation-reduction reaction
- oxidation number
- half-reaction
- oxidizing agent
- reducing agent

### **Topic Link**

Refer to the "Ions and Ionic Compounds" and "Covalent Compounds" chapters for more information about chemical bonding.

### oxidation

a reaction that removes one or more electrons from a substance such that the substance's valence or oxidation state increases

### **O**BJECTIVES

- Identify atoms that are oxidized or reduced through electron transfer.
- **Assign** oxidation numbers to atoms in compounds and ions.
- **Identify** redox reactions by analyzing changes in oxidation numbers for different atoms in the reaction.
- 4
  - **Balance** equations for oxidation-reduction reactions through the half-reaction method.

## **Electron Transfer and Chemical Reactions**

You already know that atoms with very different electronegativities bond by an electron transfer. For example, sodium chloride is formed by the transfer of electrons from sodium atoms to chlorine atoms in the reaction shown in **Figure 1** and described by the following equation:

$$2Na(s) + Cl_2(g) \longrightarrow 2NaCl(s)$$

Though NaCl is the way the formula of sodium chloride is usually written, the compound is made up of ions. Therefore, it might be helpful to think of sodium chloride as if its formula were written  $Na^+Cl^-$  so that you remember the ions.

When the electronegativity difference between the atoms is smaller, a polar covalent bond can form when the atoms join, as shown below.

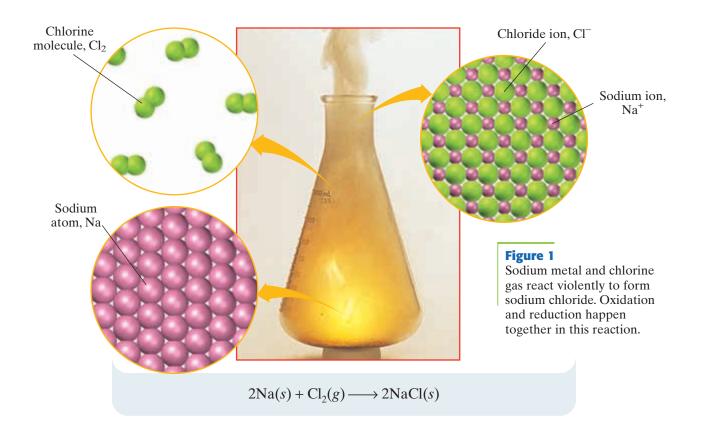
$$2\mathrm{C}(s) + \mathrm{O}_2(g) \longrightarrow 2\mathrm{CO}(g)$$

The C–O bond has some ionic character because there is an unequal sharing of electrons between the carbon atom and the oxygen atom. The oxygen atom attracts the shared electrons more strongly than the carbon atom does.

### **Oxidation Involves a Loss of Electrons**

In the examples above, electrons were transferred at least in part from one atom to another. The sodium atom lost an electron to the chlorine atom. The carbon atom lost some of its control over its electrons to the oxygen atom. The loss, wholly or in part, of one or more electrons is called **oxidation**.

Thus, in making NaCl, the sodium atom is oxidized from Na to Na<sup>+</sup>. Likewise, the carbon atom is oxidized when CO forms, even though the carbon atom does not become an ion.



### **Reduction Involves a Gain of Electrons**

In making NaCl, the electrons lost by the sodium atoms do not just disappear. They are gained by the chlorine atoms. The gain of electrons is described as **reduction.** The chlorine atoms are reduced as they change from  $Cl_2$  to  $2Cl^-$ .

When joining with carbon atoms to make CO, oxygen atoms do not gain electrons but gain only a partial negative charge. But because the electrons in the C—O bonds spend more time near the oxygen atoms, the change is still a reduction.

More than one electron may be gained in a reduction. In the formation of  $Li_3N$ , described by the equation below, three electrons are gained by each nitrogen atom.

 $6\text{Li}(s) + N_2(g) \longrightarrow 2\text{Li}_3N(s)$ 

### **Oxidation and Reduction Occur Together**

When oxidation happens there must also be reduction taking place. You will learn later in this chapter that oxidation and reduction can happen at different places. In most situations, however, oxidation and reduction happen in a single place. Consider HgO being broken down into its elements, as described by the following equation:

$$2 \text{HgO}(s) \longrightarrow 2 \text{Hg}(l) + \text{O}_2(g)$$

In this reaction, mercury atoms are reduced, while oxygen atoms are oxidized. A single reaction in which an oxidation and a reduction happen is called an **oxidation-reduction reaction** or *redox reaction*.

### reduction

a chemical change in which electrons are gained, either by the removal of oxygen, the addition of hydrogen, or the addition of electrons



# oxidation-reduction reaction

any chemical change in which one species is oxidized (loses electrons) and another species is reduced (gains electrons); also called *redox reaction* 

### oxidation number

the number of electrons that must be added to or removed from an atom in a combined state to convert the atom into the elemental form

### **Oxidation Numbers**

To identify whether atoms are oxidized or reduced, chemists use a model of **oxidation numbers,** which can help them identify differences in an atom of an element in different compounds. By following the set of rules described in **Skills Toolkit 1** below, you can assign an oxidation number to each atom in a molecule or in an ion. **Sample Problem A** shows how to use the rules. You can see three different oxidation numbers for atoms of manganese in **Figure 2**.

By tracking oxidation numbers, you can tell whether an atom is oxidized or reduced. If the oxidation number of an atom increases during a reaction, the atom is oxidized. If the oxidation number decreases, the atom is reduced. Like other models, oxidation numbers have limits. You should consider them a bookkeeping tool to help keep track of electrons. In some cases, additional rules are needed to find values that make sense.

# SKILLS SHOULT

### **Assigning Oxidation Numbers**

- 1. Identify the formula.
  - If no formula is provided, write the formula of the molecule or ion.

### 2. Assign known oxidation numbers.

- Place an oxidation number above each element's symbol according to the following rules.
  - **a.** The oxidation number of an atom of any free (uncombined) element in atomic or molecular form is zero.
  - **b.** The oxidation number of a monatomic ion is equal to the charge on the ion.
  - **c.** The oxidation number of an atom of fluorine in a compound is always –1 because it is the most electronegative element.
  - **d.** An atom of the more electronegative element in a binary compound is assigned the number equal to the charge it would have if it were an ion.
  - **e.** In compounds, atoms of the elements of Group 1, Group 2, and aluminum have positive

oxidation numbers of +1, +2, and +3, respectively.

- f. The oxidation number of each hydrogen atom in a compound is +1, unless it is combined with a metal atom; then it is -1.
- g. The oxidation number of each oxygen atom in compounds is usually -2. When combined with fluorine atoms, oxygen becomes +2. In peroxides, such as H<sub>2</sub>O<sub>2</sub>, an oxygen atom has an oxidation number of -1.

### **3. Calculate remaining oxidation numbers, and verify the results.**

- Use the total oxidation number of each element's atoms (the oxidation number for an atom of the element multiplied by the subscript for the element) and the following rules to calculate missing oxidation numbers.
  - **h.** The sum of the oxidation numbers for all the atoms in a molecule is zero.
  - **i.** The sum of the oxidation numbers for all atoms in a polyatomic ion is equal to the charge on that ion.



### Figure 2

An atom of manganese in its elemental form has an oxidation number of 0. In  $MnO_2$ , the oxidation number of the manganese atom is +4. In the permanganate ion,  $MnO_4^-$ , the oxidation number of the manganese atom is +7.

### SAMPLE PROBLEM A

### **Determining Oxidation Numbers**

Assign oxidation numbers to the sulfur and oxygen atoms in the pyrosulfate ion,  $S_2O_7^{2-}$ .

### **1** Identify the formula.

The pyrosulfate ion has the formula  $S_2O_7^{2-}$ .

### **2** Assign known oxidation numbers.

According to Rule **g**, the oxidation number of the O atoms is -2, so this number is written above the O symbol in the formula. Because the oxidation number of the sulfur atoms is unknown, x is written above the S symbol. Thus the formula is as follows:

 $\overset{x -2}{S_2O_7^{2-}}$ 

### **3** Calculate remaining oxidation numbers, and verify the results.

- Multiplying the oxidation numbers by the subscripts, we see that the S atoms contribute 2x and the O atoms contribute 7(-2) = -14 to the total oxidation number. To come up with the correct total charge, (Rule

  i), 2x + (-14) = -2. Solve this equation to find x = +6.
- In  $S_2O_7^{2-}$ , the oxidation number of the S atoms is +6, and the oxidation number of the O atoms is -2. The sum of the total oxidation numbers for each element is 2(+6) + 7(-2) = -2, which is the charge on the ion.

### **PRACTICE HINT**

In this book, the oxidation number for a single atom is written above its chemical symbol. However, be sure to use the total number of atoms for each element when finding the sum of the oxidation numbers for all atoms in the molecule or ion.

		PRACTICE	
Determine the			
<b>1</b> a. NH <sub>4</sub> <sup>+</sup>	<b>e.</b> H <sub>2</sub>	i. $Ca(OH)_2$	PROBLEM
<b>b.</b> Al	<b>f.</b> PbSO <sub>4</sub>	J. $Fe_2(CO_3)_3$	SIGIL
<b>c.</b> H <sub>2</sub> O	g- KClO <sub>3</sub>	<b>k.</b> $H_2PO_4^-$	
<b>d.</b> Pb <sup>2+</sup>	<b>h.</b> BF <sub>3</sub>	NH <sub>4</sub> NO <sub>3</sub>	

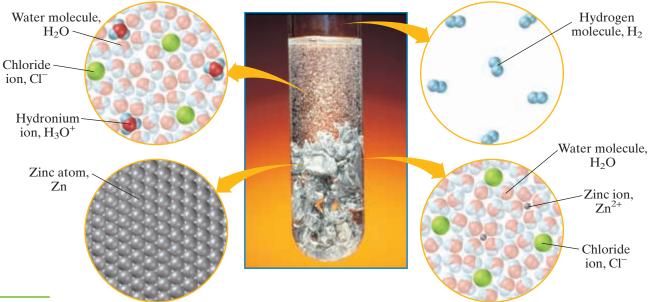


Figure 3

Zinc metal reacts with hydrochloric acid, making bubbles of hydrogen gas.

### **Identifying Redox Reactions**

**Figure 3** shows the reaction of Zn with HCl. Is this a redox reaction? Hydrochloric acid is a solution in water of  $Cl^-$ , which plays no part in the reaction, and  $H_3O^+$ . The net change in this reaction is

$$2H_3O^+(aq) + Zn(s) \longrightarrow H_2(g) + 2H_2O(l) + Zn^{2+}(aq)$$

Using rules **a**, **b**, **f**, **g**, **h**, and **i** from **Skills Toolkit 1**, you can give oxidation numbers to all atoms as follows:

$$2\overset{+1}{\mathrm{H}_{3}}\overset{-2}{\mathrm{O}^{+}}(aq) + \overset{0}{\mathrm{Zn}}(s) \longrightarrow \overset{0}{\mathrm{H}_{2}}(g) + 2\overset{+1}{\mathrm{H}_{2}}\overset{-2}{\mathrm{O}}(l) + \overset{+2}{\mathrm{Zn}}^{2+}(aq)$$

Comparing oxidation numbers, you see that the zinc atom changes from 0 to +2 and that two hydrogen atoms change from +1 to 0. So, this is a redox reaction. In a redox reaction, the oxidation numbers of atoms that are oxidized increase, and those of atoms that are reduced decrease.

### **Half-Reactions**

In the reaction shown in **Figure 3**, each zinc atom loses two electrons and is oxidized. One way to show only this half of the overall redox reaction is by writing a **half-reaction** for the change.

$$\operatorname{Zn}(s) \longrightarrow \operatorname{Zn}^{2+}(aq) + 2e^{-}$$

Note that electrons are a product. Of course, there is also a half-reaction for reduction in which electrons are a reactant.

$$2e^- + 2H_3O^+(aq) \longrightarrow H_2(g) + 2H_2O(l)$$

By adding the two half-reactions together, you get the overall redox reaction shown earlier. Notice that enough electrons are in each half-reaction to keep the charges balanced. Keep in mind that free electrons do not actually leave the zinc atoms and float around before being picked up by the hydronium ions. Instead, they are "handed off" directly from one to the other.

### half-reaction

the part of a reaction that involves only oxidation or reduction

### **Balancing Oxidation-Reduction Equations**

Equations for redox reactions are sometimes difficult to balance. Use the steps in **Skills Toolkit 2** below to balance redox equations for reactions in acidic aqueous solution. An important step is to identify the key ions or molecules that contain atoms whose oxidation numbers change. These atoms are the starting points of the unbalanced half-reactions. For the reaction of zinc and hydrochloric acid, the unbalanced oxidation and reduction half-reactions would be as follows:

 $\operatorname{Zn}(s) \longrightarrow \operatorname{Zn}^{2+}(aq)$  and  $\operatorname{H}_3O^+(aq) \longrightarrow \operatorname{H}_2(g)$ 

These reactions are then separately balanced. Finally, the balanced equations of the two half-reactions are added together to cancel the electrons.

SKILLS

# **Balancing Redox Equations Using the Half-Reaction Method**

### 1. Identify reactants and products.

- Write the unbalanced equation in ionic form, excluding any spectator ions.
- Assign oxidation numbers, and identify the atoms that change their oxidation numbers. Ignore all species whose atoms do not change their oxidation number.

### 2. Write and balance the half-reactions.

- Separate the equation into its two half-reactions.
- For each half-reaction, do the following:
  - **a.** Balance atoms other than hydrogen and oxygen.
  - **b.** Balance oxygen atoms by adding water molecules as needed.
  - **c.** Balance hydrogen atoms by adding one hydronium ion for each hydrogen atom needed and then by adding the same number of water molecules to the other side of the equation.
  - **d.** Balance the overall charge by adding electrons as needed.

### 3. Make the electrons equal, and combine half-reactions.

- Multiply each half-reaction by an appropriate number so that both half-reactions have the same number of electrons. Now the electrons lost equal the electrons gained, so charge is conserved.
- Combine the half-reactions, and cancel anything that is common to both sides of the equation.

### 4. Verify your results.

• Double-check that all atoms and charge are balanced.

### SAMPLE PROBLEM B

### **The Half-Reaction Method**

Write and balance the equation for the reaction when an acidic solution of  $MnO_4^-$  reacts with a solution of  $Fe^{2+}$  to form a solution containing  $Mn^{2+}$  and  $Fe^{3+}$  ions.

### **1** Identify reactants and products.

• The unbalanced equation in ionic form is as follows:

 $H_3O^+(aq) + MnO_4^-(aq) + Fe^{2+}(aq) \longrightarrow Mn^{2+}(aq) + Fe^{3+}(aq)$ 

• Oxidation numbers for the atoms are as follows:

$${}^{+1}_{H_3}{}^{-2}_{O^+} + {}^{+7}_{Mn}{}^{-2}_{O_4} + {}^{+2}_{Fe}{}^{2+} \longrightarrow {}^{+2}_{Mn}{}^{2+}_{O^+} + {}^{+3}_{Fe}{}^{3-}_{O^+}$$

• Atoms of Mn and Fe change oxidation numbers.

### **2** Write and balance the half-reactions.

Unbalanced:  $Fe^{2+} \rightarrow Fe^{3+}$  $MnO_4^- \rightarrow Mn^{2+}$ Balance O:  $Fe^{2+} \rightarrow Fe^{3+}$  $MnO_4^- \rightarrow Mn^{2+} + 4H_2O$ Balance H:  $Fe^{2+} \rightarrow Fe^{3+}$  $8H_3O^+ + MnO_4^- \rightarrow Mn^{2+} + 12H_2O$ Balance  $e^-$ :  $Fe^{2+} \rightarrow Fe^{3+} + e^ 5e^- + 8H_3O^+ + MnO_4^- \rightarrow Mn^{2+} + 12H_2O$ 

### 3 Make the electrons equal, and combine half-reactions.

Multiply the half-reaction that involves iron by 5 to make the numbers of electrons the same in each half-reaction. Add the half-reactions, and cancel the electrons to get the final balanced equation:

 $8\mathrm{H}_{3}\mathrm{O}^{+}(aq) + \mathrm{MnO}_{4}^{-}(aq) + 5\mathrm{Fe}^{2+}(aq) \longrightarrow \mathrm{Mn}^{2+}(aq) + 5\mathrm{Fe}^{3+}(aq) + 12\mathrm{H}_{2}\mathrm{O}(l)$ 

### **4** Verify your results.

Note that there are equal numbers of all atoms and a net charge of +17 on each side of the equation.

### PRACTICE

Use the half-reaction method to write a balanced equation for each of the following reactions in acidic, aqueous solution.

- The reactants are Fe(s) and  $O_2(aq)$ , and the products are  $Fe^{3+}(aq)$  and  $H_2O(l)$ .
- **2** Al(*s*) is placed in the acidic solution and forms  $H_2(g)$  and Al<sup>3+</sup>(*aq*).
- 3 The reactants are sodium bromide and hydrogen peroxide, and the products are bromine and water.
- 4 The reactants are manganese dioxide and a soluble copper(I) salt, and the products are soluble manganese(II) and copper(II) salts.

### **PRACTICE HINT**

To help avoid confusion between charges and oxidation numbers, the sign of a charge is written last and the sign of an oxidation number is written first. Thus the  $Fe^{2+}$  ion has a 2+ charge and a +2 oxidation number.



### **Identifying Agents in Redox Reactions**

In **Sample Problem B**, the permanganate ion caused the oxidation of the iron(II) ion. Substances that cause the oxidation of other substances are called **oxidizing agents.** They accept electrons easily and so are reduced. Common oxidizing agents are oxygen, hydrogen peroxide, and halogens.

**Reducing agents** cause reduction to happen and are themselves oxidized. The iron(II) ion caused the reduction of the permanganate ion and was the reducing agent. Common ones are metals, hydrogen, and carbon.

### oxidizing agent

the substance that gains electrons in an oxidation-reduction reaction and is reduced

### reducing agent

a substance that has the potential to reduce another substance

# **O** Section Review

### **UNDERSTANDING KEY IDEAS**

- **1.** Explain oxidation and reduction in terms of electron transfer.
- **2.** How can you identify a reaction as a redox reaction?
- **3.** Describe how an oxidation-reduction reaction may be broken down into two half-reactions, and explain why the latter are useful in balancing redox equations.
- **4.** Compare the number of electrons lost in an oxidation half-reaction with the number of electrons gained in the corresponding reduction half-reaction.
- **5.** Describe what an oxidizing agent and a reducing agent are.

### **PRACTICE PROBLEMS**

**6.** Assign oxidation numbers to the atoms in each of the following:

a. 
$$H_2SO_3$$
 c.  $SF_6$ 

**b.** 
$$Cl_2$$
 **d.**  $NO_3^-$ 

- **7.** Assign oxidation numbers to the atoms in each of the following:
  - **a.** CH<sub>4</sub> **c.** NaHCO<sub>3</sub>
  - **b.**  $HSO_3^-$  **d.**  $NaBiO_3$
- Identify the oxidation number of a Cr atom in each of the following: CrO<sub>3</sub>, CrO, Cr(s), CrO<sub>2</sub>, Cr<sub>2</sub>O<sub>3</sub>, Cr<sub>2</sub>O<sub>7</sub><sup>2-</sup>, and CrO<sub>4</sub><sup>2-</sup>.

**9.** Which of the following equations represent redox reactions? For each redox reaction, determine which atom is oxidized and which is reduced, and identify the oxidizing agent and the reducing agent.

**a.** MgO(s) + H<sub>2</sub>CO<sub>3</sub>(aq) 
$$\rightarrow$$

$$MgCO_3(s) + H_2O(l)$$

**b.** 
$$2KNO_3(s) \longrightarrow 2KNO_2(s) + O_2(g)$$

**c.** 
$$H_2(g) + CuO(s) \longrightarrow Cu(s) + H_2O(l)$$

**d.** NaOH(
$$aq$$
) + HCl( $aq$ )  $\rightarrow$ 

 $NaCl(aq) + H_2O(l)$ 

**e.** 
$$H_2(g) + Cl_2(g) \longrightarrow 2HCl(g)$$

**f.** 
$$SO_3(g) + H_2O(l) \longrightarrow H_2SO_4(aq)$$

**10.** Use the half-reaction method in acidic, aqueous solution to balance each of the following redox reactions:

**a.** 
$$\operatorname{Cl}^{-}(aq) + \operatorname{Cr}_{2}\operatorname{O}_{7}^{2-}(aq) \longrightarrow$$
  
 $\operatorname{Cl}_{2}(g) + \operatorname{Cr}^{3+}(aq)$   
**b.**  $\operatorname{Cu}(s) + \operatorname{Ag}^{+}(aq) \longrightarrow \operatorname{Cu}^{2+}(aq) + \operatorname{Ag}(s)$   
**c.**  $\operatorname{Br}_{2}(l) + \operatorname{I}^{-}(aq) \longrightarrow \operatorname{I}_{2}(s) + \operatorname{Br}^{-}(aq)$ 

- **d.**  $I^{-}(aq) + NO_{2}^{-}(aq) \longrightarrow NO(g) + I_{2}(s)$
- **11.** Determine which atom is oxidized and which is reduced, and identify the oxidizing agent and the reducing agent for each reaction in item 10.

### **CRITICAL THINKING**

**12.** How is it possible for hydrogen peroxide to be both an oxidizing agent and a reducing agent?

### S E C T I O N



# Introduction to Electrochemistry

### **Key Terms**

- electrochemistry
- voltage
- electrode
- electrochemical cell
- cathode
- anode

### electrochemistry

the branch of chemistry that is the study of the relationship between electric forces and chemical reactions



### **Figure 4**

When the switch of a flashlight is closed, electrons "pushed" by the battery are forced through the thin tungsten filament of the bulb. This flow of electrons makes the filament hot enough to emit light.

### **O**BJECTIVES

**Describe** the relationship between voltage and the movement of electrons.

- **Identify** the parts of an electrochemical cell and their functions.
- Write electrode reactions for cathodes and anodes.

## **Chemistry Meets Electricity**

The science of **electrochemistry** deals with the connections between chemistry and electricity. It is an important subject because it is involved in many of the things you use every day. Electrochemical devices change electrical energy into chemical energy and vice versa. A simple flashlight is an everyday example of something that converts chemical energy into electrical energy, which is then converted into light energy.

**Figure 4** shows the components of a typical flashlight. The power source is two batteries or cells. Each cell has a metal terminal at each end. If you examine a battery, you will find a  $\oplus$  or + symbol near the top identifying the positive terminal. The bottom is the negative terminal, and is possibly unmarked or marked with a  $\ominus$  or – symbol. By closing the switch, you turn the flashlight on. Electrons move from the negative terminal of the lower battery, through a metal circuit that includes the light bulb, and continue to the positive terminal of the upper battery. The circuit is completed by electrons and ions moving charge through each of the batteries and electrons moving charge from the upper battery to the lower one. When you turn off the flashlight, you break the pathway, and the movement of electrons and ions stops.

### "Electrical Pressure" Is Expressed in Volts

Electrochemical reactions in a battery cause a greater electron density in the negative terminal than in the positive terminal. Electrons repel each other, so there is a higher "pressure" on the electrons in the negative terminal, which drives the electrons out of the battery and through the flashlight.

Electrical "pressure," often called *electric potential*, or **voltage**, is expressed in units of *volts*. The voltage of an ordinary flashlight cell is 1.5 volts or 1.5 V. When two cells are placed end-to-end, as in **Figure 4**, the voltages add together, so the overall voltage driving electrons is 3.0 V. The movement of electrons or other charged particles is described as *electric current* and is expressed in units of *amperes*.

### **Components of Electrochemical Cells**

A flashlight battery is an electrochemical cell. An **electrochemical cell** consists of two electrodes separated by an electrolyte. An **electrode** is a conductor that connects with a nonmetallic part of a circuit. You have learned about two kinds of conductors. One kind includes metals, which conduct electric current through moving electrons. The second kind includes electrolyte solutions, which conduct through moving ions.

### **The Cathode Is Where Reduction Occurs**

*Electrode reactions* happen on the surfaces of electrodes. **Figure 5** shows half of an electrochemical cell. The copper strip is an electrode because it is a conductor in contact with the electrolyte solution. The reaction on this electrode is the reduction described by the following equation:

$$\operatorname{Cu}^{2+}(aq) + 2e^{-} \longrightarrow \operatorname{Cu}(s)$$

The copper electrode is a **cathode** because reduction happens on it.

### voltage

the potential difference or electromotive force, measured in volts; it represents the amount of work that moving an electric charge between two points would take

### electrochemical cell

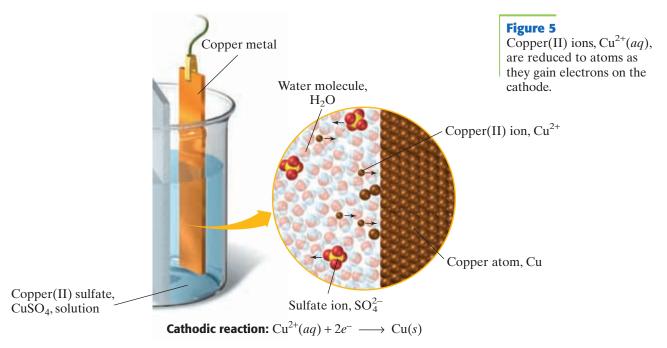
a system that contains two electrodes separated by an electrolyte phase

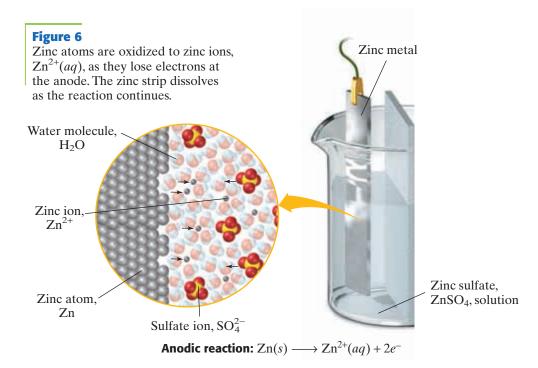
### electrode

a conductor used to establish electrical contact with a nonmetallic part of a circuit, such as an electrolyte

### cathode

the electrode on whose surface reduction takes place





### **The Anode Is Where Oxidation Occurs**

The electrons that cause reduction at the cathode are pushed there from a reaction at the second electrode of a cell. The **anode** is the electrode on which oxidation occurs. **Figure 6** shows the second half of the electrochemical cell. The zinc strip is an electrode because it is a conductor in contact with the solution. The reaction on this electrode is the oxidation described by the following equation:

$$Zn(s) \longrightarrow Zn^{2+}(aq) + 2e^{-}$$

The zinc electrode is an anode because oxidation happens on it.

The electrode reactions described here would have been called halfreactions in the last section. The difference is that a half-reaction is a helpful model, but the electrons shown are never really free. An electrode reaction describes reality because the electrons actually move from one electrode to another to continue the reaction.

### **Pathways for Moving Charges**

The electrode reactions cannot happen unless the electrodes are part of a complete circuit. So, a cell must have pathways to move charges. Wires are often used to connect the electrodes through a meter or a light bulb. Electrons carry charges in the wires and electrodes.

Ions in solution carry charges between the electrolytes to complete the circuit. A porous barrier, as shown in **Figure 7**, or a salt bridge keeps the solutions from mixing, but lets the ions move. In the cell shown, charge is carried through the barrier by a combination of  $Zn^{2+}(aq)$  ions moving to the right and  $SO_4^{2-}(aq)$  ions moving to the left. Understand that positive charge may be carried from left to right through this cell either by negative particles (electrons or anions) moving from right to left or by cations moving from left to right.

#### anode

the electrode on whose surface oxidation takes place; anions migrate toward the anode, and electrons leave the system from the anode



Electrodes Porous barrier

### **Figure 7**

The light bulb is powered by the reaction in this cell.

### **The Complete Cell**

**Figure 7** shows a complete cell composed of the electrodes shown separately in earlier figures. The overall process when the anode reaction is added to the cathode reaction for this cell is the same as the following redox reaction:

$$\operatorname{Zn}(s) + \operatorname{Cu}^{2+}(aq) \longrightarrow \operatorname{Zn}^{2+}(aq) + \operatorname{Cu}(s)$$

Although the two electrode reactions occur at the same time, they occur at different places in the cell. This is an important distinction from the redox reactions discussed in the last section.



### **UNDERSTANDING KEY IDEAS**

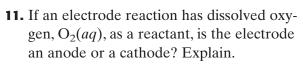
- **1.** What is voltage?
- **2.** How does voltage relate to the movement of electrons?
- **3.** List the components of an electrochemical cell, and describe the function of each.
- **4.** What are the names of the electrodes in an electrochemical cell? What type of reaction happens on each?
- **5.** Describe the difference in how charge flows in wires and in electrolyte solutions.
- **6.** A 12 V car battery has six cells connected end-to-end. What is the voltage of a single cell?
- **7.** Will the reaction below happen at an anode or a cathode? Explain.

$$\operatorname{Fe}(\operatorname{CN})_6^{3-}(aq) + e^- \longrightarrow \operatorname{Fe}(\operatorname{CN})_6^{4-}(aq)$$

**8.** Describe the changes in oxidation number that happen in an anode reaction and in a cathode reaction.

### **CRITICAL THINKING**

- **9.** What would happen if you put one of the batteries in backward in a two-cell flashlight?
- **10.** What would happen if you put both batteries in backward in a two-cell flashlight?



- **12.** Write an electrode reaction in which you change  $Br^{-}(aq)$  to  $Br_{2}(aq)$ . Would this reaction happen at an anode or a cathode?
- **13.** Write an electrode reaction in which  $\operatorname{Sn}^{4+}(aq)$  is changed to  $\operatorname{Sn}^{2+}(aq)$ . Would this reaction happen at an anode or a cathode?
- **14.** If you wanted to use an electrochemical cell to deposit a thin layer of silver metal onto a bracelet, which electrode would you make the bracelet? Explain using the equation for the electrode reaction that would occur.
- 15. What would happen at each electrode if batteries were connected to the cell in Figure 7 so that electrons flowed in the opposite direction of the direction described in the text?
- **16.** Compare the equations for electrode reactions with the equations for half-reactions.
- 17. Write the electrode reactions for a cell that involves only Cu(s) and Cu<sup>2+</sup>(aq) in which the anode reaction is the reverse of the cathode reaction. What is the net result of operating this cell?
- **18.** Is it correct to say that the net chemical result of an electrochemical cell is a redox reaction? Explain.

Internet connect
 www.scilinks.org
 Topic: Electrochemical Cells
 SciLinks code: HW4046

 SciLinks.textenstasseisten

### S E C T I O N



# **Galvanic Cells**

### **Key Terms**

- corrosion
- standard electrode potential

### **OBJECTIVES**

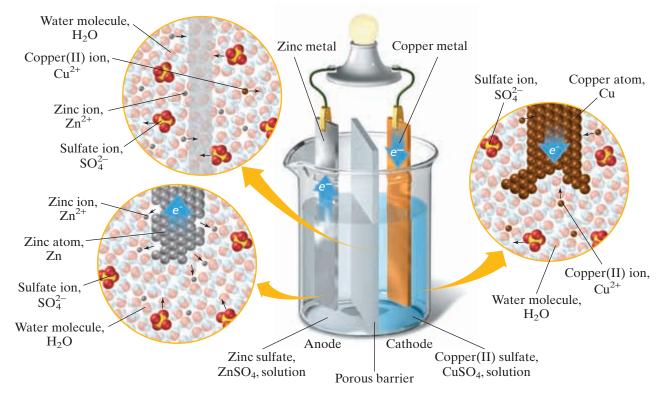
- **Describe** the operation of galvanic cells, including dry cells, lead-acid batteries, and fuel cells.
- Identify conditions that lead to corrosion and ways to prevent it.
- **Calculate** cell voltage from a table of standard electrode potentials.

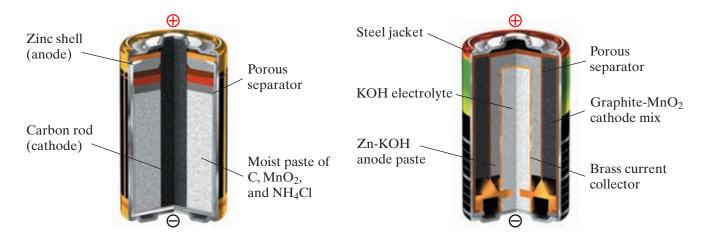
## **Types of Galvanic Cells**

A battery is one kind of *galvanic cell*, a device that can change chemical energy into electrical energy. In these cells, a spontaneous reaction happens that causes electrons to move. **Figure 8** shows a kind of galvanic cell known as a Daniell cell. Daniell cells were used as energy sources in the early days of electrical research. Of course, Daniell cells would be impractical to use in a radio or portable computer today. There are many other kinds of galvanic cells. These include dry cells, lead-acid batteries, and fuel cells.

### Figure 8

As a result of the reaction in a galvanic cell, the bulb lights up as electrons move in the wires from the anode to the cathode.





### **Dry Cells**

Although the Daniell cell was useful for supplying energy in the lab, it wasn't very portable because it held solutions. The energy source that you know as a *battery* and use in radios and remote controls is a dry cell. In a dry cell, moist electrolyte pastes are used instead of solutions. This cell was invented over a century ago by Georges Leclanché, a French chemist. His original design was close to that shown on the left in **Figure 9.** A carbon rod, the battery's positive terminal, connects with a wet paste of carbon; ammonium chloride,  $NH_4Cl$ ; manganese(IV) oxide,  $MnO_2$ ; starch; and water. When the cell is used, the carbon rod is the cathode, and the following electrode reaction happens:

Cathode:  $2MnO_2(s) + 2NH_4^+(aq) + 2e^- \rightarrow Mn_2O_3(s) + 2NH_3(aq) + H_2O(l)$ 

The zinc case serves as the negative terminal of the battery. When the cell is used, zinc dissolves in the following electrode reaction:

Anode: 
$$\operatorname{Zn}(s) + 4\operatorname{NH}_3(aq) \longrightarrow 2e^- + \operatorname{Zn}(\operatorname{NH}_3)_4^{2+}(aq)$$

The white powder that you see on old corroded batteries is the chloride salt of this  $Zn(NH_3)_4^{2+}(aq)$  complex ion.

The  $NH_4^+(aq)$  ion is a weak acid, and for this reason the Leclanché cell is called the *acidic* version of the dry cell. The *alkaline cell*, shown in **Figure 9**, is a newer, better version. The ingredients of the alkaline cell are similar to the acidic version, but the carbon cathode is replaced by a piece of brass, and ammonium chloride is replaced by potassium hydroxide. The presence of this strong base gives the alkaline cell its name. The electrode reactions that occur when the cell is used are described by the equations below.

Cathode:  $2MnO_2(s) + H_2O(l) + 2e^- \rightarrow Mn_2O_3(s) + 2OH^-(aq)$ Anode:  $Zn(s) + 2OH^-(aq) \rightarrow 2e^- + Zn(OH)_2(s)$ 

A sturdy steel shell is needed to prevent the caustic contents from leaking out of the battery. Because of this extra packaging, alkaline cells are more expensive than cells of the older, acidic version.

#### **Figure 9** Two familiar kinds of dry cells use different electrolytes. The electrolytes make the cell on the left acidic and the cell on the right alkaline.



# Listen Up

### PROCEDURE

- 1. Press a zinc strip and a copper strip into a raw potato. The strips should be about 0.5 cm apart but should not touch one another.
- 2. While listening to the earphone, touch one wire from the earphone to one of the

metal strips and the other wire from the earphone to the second metal strip using **alligator clips.** Record your observations.

**3.** While listening to the earphone, touch both wires to a single metal strip. Record your observations.

### SAFETY PRECAUTIONS



#### ANALYSIS

- Compare your results from step 2 with your results from step 3. Suggest an explanation for any similarities or differences.
- **2.** Suggest an explanation for the sound.

### **Lead-Acid Batteries**

The batteries just discussed are called *dry cells* because the water is not free, but absorbed in pastes. In contrast, the Daniell cell and the lead-acid battery use aqueous solutions of electrolytes, so they should be used in an upright position.

Most car batteries are lead-acid storage batteries. Usually they have six cells mounted side-by-side in a single case, as shown in **Figure 10**. Though many attempts have been made to replace the heavy lead-acid battery by lighter alternatives, no other material has been found that can reliably and economically give the large surges of electrical energy needed to start a cold engine.

A fully charged lead-acid cell is made up of a stack of alternating lead and lead(IV) oxide plates isolated from each other by thin porous separators. All these components are in a concentrated solution of sulfuric acid. The positive terminal of one cell is linked to the negative terminal of the next cell in the same way that the batteries in the flashlight were connected. This arrangement of cells causes the outermost terminals of the lead-acid battery to have a voltage of 12.0 V. When the cell is used, it acts as a galvanic cell with the following reactions:

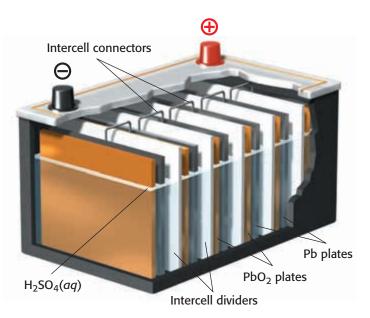
Cathode: 
$$PbO_2(s) + HSO_4^-(aq) + 3H_3O^+(aq) + 2e^- \longrightarrow PbSO_4(s) + 5H_2O(l)$$

Anode:  $Pb(s) + HSO_4(aq) + H_2O(l) \rightarrow 2e^- + PbSO_4(s) + H_3O^+(aq)$ 

Notice that PbSO<sub>4</sub> is produced at both electrodes.

Unlike the Daniell and Leclanché cells, the lead-acid cell is rechargeable. So, when the battery runs down, you do not need to replace it. Instead, an electric current is applied in a direction opposite to that discussed above. As a result of the input of energy, the reactions are reversed. The cell is eventually restored to its charged state. During recharge, the cell functions as an *electrolytic cell*, which you will learn about in the next section.





### Figure 10

The lead-acid battery is used to store energy in almost all vehicles. Although the cutaway view shows a single  $PbO_2$  plate and a single Pb plate in each cell, there are actually several of each.

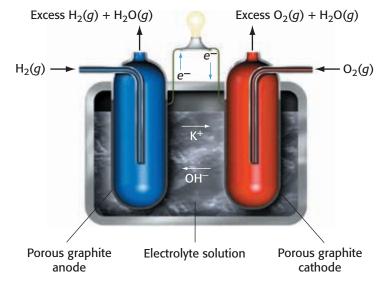
### **Fuel Cells**

In a *fuel cell*, the oxidizing and reducing agents are brought in, often as gases, from outside of the cell, rather than being part of it. Unlike a dry cell, a fuel cell can work forever, in principle, changing chemical energy into electrical energy. **Figure 11** models a fuel cell that uses the reactions below.

Cathode:  $O_2(g) + 2H_2O(l) + 4e^- \rightarrow 4OH^-(aq)$ 

Anode:  $2H_2(g) + 4OH^-(aq) \rightarrow 4e^- + 4H_2O(l)$ 

Because fuel cells directly change chemical energy into electrical energy, they are very efficient and are cleaner than the burning of fuels in power plants to generate electrical energy. Research into fuel cells continues, and fuel cells are used in a few experimental power plants.



### Figure 11

The reactions in this fuel cell take place at carbon electrodes that contain metal catalysts. The water formed is removed as a gas.

### **Corrosion Cells**

Oxygen is so reactive that many metals spontaneously oxidize in air. Fortunately, many of these reactions are slow. The disintegration of metals is called **corrosion.** Usually  $O_2(g)$  is the oxidizing agent, but the direct reaction of  $O_2$  with the metal is not usually how corrosion happens.

Water is usually involved in corrosion. Consider the corrosion of iron. Hydrated iron(III) oxide, or rust, forms by the following overall reaction:

$$4\text{Fe}(s) + 3\text{O}_2(aq) + 4\text{H}_2\text{O}(l) \longrightarrow 2\text{Fe}_2\text{O}_3 \cdot 2\text{H}_2\text{O}(s)$$

However, the reaction mechanism is more complicated than this equation suggests. An even simpler version of what happens is shown in **Figure 12.** The iron dissolves by the oxidation half-reaction

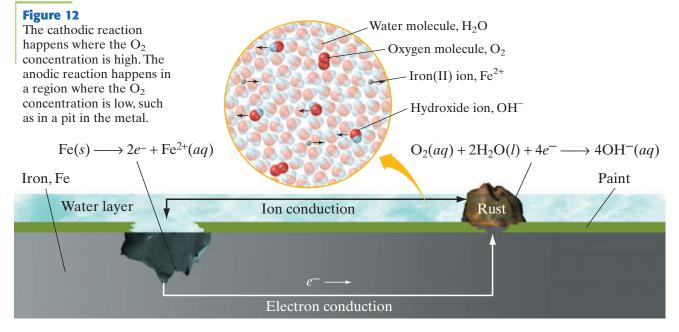
$$Fe(s) \longrightarrow Fe^{2+}(aq) + 2e^{-}$$

 $Fe^{2+}$  then gets oxidized to  $Fe^{3+}$  in a further reaction. Any oxidation must be accompanied by a reduction taking place at the same time, but not necessarily at the same location. In fact, the electrons produced by the oxidation are consumed by the reduction of oxygen at a cathodic site elsewhere on the iron's surface. The reduction half-reaction is

$$O_2(aq) + 2H_2O(l) + 4e^- \rightarrow 4OH^-(aq)$$

Electrons move in the metal and ions move in the water layer between the two reaction sites, as in an electrochemical cell. In fact, a corrosion cell is an unwanted galvanic cell. Chemical energy is converted into electrical energy, which heats the metal.

The three ingredients—oxygen, water, and ions—needed for the corrosion of metals are present almost everywhere on Earth. Even pure rainwater contains a few  $H_3O^+$  and  $HCO_3^-$  ions from dissolved carbon dioxide. Higher ion concentrations—from airborne salt near the ocean, from acidic air pollutants, or from salts spread on icy roads—make corrosion worse in certain areas.



### corrosion

the gradual destruction of a metal or alloy as a result of chemical processes such as oxidation or the action of a chemical agent



### Figure 13

The Alaskan oil pipeline is cathodically protected by a parallel zinc cable.

### **Methods to Prevent Corrosion**

Corrosion is a major economic problem. About 20% of all the iron and steel produced is used to repair or replace corroded structures. That is why the prevention of corrosion is a major focus of research in materials science and electrochemistry. An obvious response to corrosion is to paint the metal or coat it with some other material that does not corrode. However, once a crack or scrape occurs in the coating, corrosion can begin and often spread even faster than on an uncoated surface.

Some metals corrode more easily than others do. Electronegativity is one factor. Gold, the metal with the highest electronegativity, is the most corrosion resistant. The alkali metals, with the lowest electronegativities, easily corrode. The properties of the metal oxides that form are also important. Despite having low electronegativities, aluminum, chromium, and titanium are corrosion-resistant metals. This is because the oxides of these metals form layers that cover the underlying metal, stopping oxidation. In contrast, rust is a porous powder that flakes off, so it does not protect the iron surface.

Surprisingly, it is better to coat steel with another metal that does corrode. Trash cans, for example, are made of zinc-coated steel. This coating does not stop corrosion. But the zinc corrodes first, making the steel underneath last much longer than it would without the zinc layer.

Whenever two metals are in electrical contact, a corrosion cell is likely to form. In fact, the metal that is the anode in the cell corrodes faster than it would if it were not connected to another metal. This idea explains the use of sacrificial anodes on ships and pipelines, as shown in Figure 13. As the anode corrodes, it gives electrons to the cathode. The corrosion of the anode slows or stops the corrosion of the important structural metal in a process called cathodic protection.



#### Figure 14

It would be difficult to measure every possible combination of electrodes using a technique like the one shown here. This is why the SHE is used as a reference for all other electrodes.



## **Determining the Voltage of a Cell**

A voltmeter is an electronic instrument that measures the voltage between its two leads. The student in **Figure 14** is using the meter to measure the difference in potentials between the electrodes in a Daniell cell. With such a meter, measuring the voltage of a cell is easy. However, the voltage of a cell depends on such factors as temperature and concentration. And because there are so many combinations of electrode reactions, it would be very difficult to measure the voltage for each combination.

### **Standard Electrode Potentials**

Picking one electrode as a standard and determining electrode potentials in reference to that standard is much easier than measuring the potential between every combination of electrodes is. The electrode that has been chosen as a standard is the *standard hydrogen electrode* (SHE). It consists of a platinum electrode in a 1.00 M  $H_3O^+$  solution in the presence of  $H_2$  gas at 1 atm pressure and 25°C. The SHE is assigned a potential of 0.0000 V and its reaction is

$$2H_3O^+(aq) + 2e^- \rightleftharpoons H_2(g) + 2H_2O(l)$$

When measuring potentials, a salt bridge, a narrow tube filled with a concentrated solution of a salt, must be used to link the compartments. When a SHE is joined to another electrode by a salt bridge, a voltmeter can be used to determine the **standard electrode potential**,  $E^{\circ}$ , for the electrode. Some standard electrode potentials are shown in **Table 1**, on the last page of this section.

The standard electrode potential is sometimes called the standard reduction potential because it is listed by the reduction half-reactions. However, a voltmeter allows no current in the cell during the measurement. Therefore, the conditions are neither galvanic nor electrolytic—the cell is at equilibrium. As a result, the half-reactions listed in the table are shown as reversible. If the reaction occurs in the opposite direction, as an oxidation half-reaction,  $E^{\circ}$  will have the opposite sign.

# standard electrode potential

the potential developed by a metal or other material immersed in an electrolyte solution relative to the potential of the hydrogen electrode, which is set at zero

### **Calculating the Voltage of a Cell**

Think of  $E^{\circ}$  as a measure of the ability of an electrode to gain electrons. A more positive value means the electrode is more likely to be a cathode. The standard cell voltage—the voltage of a cell under standard conditions—can be found by subtracting the standard potentials of the two electrodes, as follows:

$$E^{\circ}_{cell} = E^{\circ}_{cathode} - E^{\circ}_{anode}$$

To determine the reaction that will happen naturally, use the electrode with the most positive  $E^{\circ}$  value as the cathode, as shown in **Sample Problem C.** Otherwise, a given reaction happens naturally if  $E^{\circ}_{cell}$  is positive. If  $E^{\circ}_{cell}$  is negative, the reaction could be made to happen if energy is added.

### SAMPLE PROBLEM C

### **Calculating Cell Voltage**

Calculate the voltage of a cell for the naturally occurring reaction between a liquid mercury electrode in a solution of mercury(I) nitrate and a cadmium metal electrode in a solution of cadmium nitrate.

### 1 Gather information.

From Table 1 the standard electrode potentials are

 $Hg_2^{2+}(aq) + 2e^- \longrightarrow 2Hg(l) \qquad E^\circ = +0.7973 \text{ V}$  $Cd^{2+}(aq) + 2e^- \longrightarrow Cd(s) \qquad E^\circ = -0.4030 \text{ V}$ 

### **2** Plan your work.

The mercury electrode has the more positive  $E^{\circ}$ , so it is the cathode.

### **3** Calculate.

 $E^{\circ}_{cell} = E^{\circ}_{Hg} - E^{\circ}_{Cd} = (+0.7973 \text{ V}) - (-0.4030 \text{ V}) = +1.2003 \text{ V}$ 

### 4 Verify your results.

The positive value of  $E_{cell}^{\circ}$  shows that the reaction is spontaneous and will occur naturally with the mercury electrode as the cathode.

# Use data from Table 1 to answer the following: Calculate the voltage of a cell if the reactions are as follows: Fe(s) → Fe<sup>3+</sup>(aq) + 3e<sup>-</sup> O<sub>2</sub>(g) + 2H<sub>2</sub>O(l) + 4e<sup>-</sup> → 4OH<sup>-</sup>(aq) Calculate the voltage of a cell for the naturally occurring reaction between a copper electrode in a copper(II) solution and a zinc electrode in a solution containing zinc ions. Calculate the voltage of a cell for the naturally occurring reaction between a silver electrode in a solution containing zinc ions. Calculate the voltage of a cell for the naturally occurring reaction between a silver electrode in a solution containing silver ions and a copper electrode in a copper(II) solution.

### When asked to calculate

**PRACTICE HINT** 

the voltage of a cell for a particular chemical equation, you must determine which atom is oxidized and which is reduced based on the change of oxidation numbers.



### Table 1 Standard Electrode Potentials

Electrode reaction	<i>E</i> °(V)	Electrode reaction	<i>E</i> °(V)
$\operatorname{Li}^+(aq) + e^- \rightleftharpoons \operatorname{Li}(s)$	-3.0401	$\operatorname{Cu}^{2+}(aq) + 2e^{-} \rightleftharpoons \operatorname{Cu}(s)$	+0.3419
$\mathbf{K}^+(aq) + e^- \rightleftharpoons \mathbf{K}(s)$	-2.931	$O_2(g) + 2H_2O(l) + 4e^- \rightleftharpoons 4OH^-(aq)$	+0.401
$\operatorname{Na}^+(aq) + e^- \rightleftharpoons \operatorname{Na}(s)$	-2.71	$I_2(s) + 2e^- \rightleftharpoons 2I^-(aq)$	+0.5355
$2\mathrm{H}_{2}\mathrm{O}(l) + 2e^{-} \rightleftharpoons \mathrm{H}_{2}(g) + 2\mathrm{OH}^{-}(aq)$	-0.828	$\operatorname{Fe}^{3+}(aq) + e^{-} \rightleftharpoons \operatorname{Fe}^{2+}(aq)$	+0.771
$\operatorname{Zn}^{2+}(aq) + 2e^{-} \rightleftharpoons \operatorname{Zn}(s)$	-0.7618	$\mathrm{Hg}_{2}^{2+}(aq) + 2e^{-} \rightleftharpoons 2\mathrm{Hg}(l)$	+0.7973
$\operatorname{Fe}^{2+}(aq) + 2e^{-} \rightleftharpoons \operatorname{Fe}(s)$	-0.447	$\operatorname{Ag}^+(aq) + e^- \rightleftharpoons \operatorname{Ag}(s)$	+0.7996
$PbSO_4(s) + H_3O^+(aq) + 2e^- \rightleftharpoons$ $Pb(s) + HSO_4^-(aq) + H_2O(l)$	-0.42	$\operatorname{Br}_2(l) + 2e^- \rightleftharpoons 2\operatorname{Br}^-(aq)$	+1.066
$\operatorname{Cd}^{2+}(aq) + 2e^{-} \rightleftharpoons \operatorname{Cd}(s)$	-0.4030	$\operatorname{Cl}_2(g) + 2e^- \rightleftharpoons 2\operatorname{Cl}^-(aq)$	+1.358
$Pb^{2+}(aq) + 2e^{-} \rightleftharpoons Pb(s)$	-0.1262	$PbO_{2}(s) + 4H_{3}O^{+}(aq) + 2e^{-} \rightleftharpoons Pb^{2+}(aq) + 6H_{2}O(l)$	+1.455
$\operatorname{Fe}^{3+}(aq) + 3e^{-} \rightleftharpoons \operatorname{Fe}(s)$	-0.037	$PbO_{2}(s) + HSO_{4}^{-}(aq) + 3H_{3}O^{+}(aq) + 2e^{-} \rightleftharpoons PbSO_{4}(s) + 5H_{2}O(l)$	+1.691
$2\mathrm{H}_{3}\mathrm{O}^{+}(aq) + 2e^{-} \rightleftharpoons \mathrm{H}_{2}(g) + 2\mathrm{H}_{2}\mathrm{O}(l)$	0.0000	$\operatorname{Ce}^{4+}(aq) + e^{-} \rightleftharpoons \operatorname{Ce}^{3+}(aq)$	+1.72
$\operatorname{AgCl}(s) + e^{-} \rightleftharpoons \operatorname{Ag}(s) + \operatorname{Cl}^{-}(aq)$	+0.222	$F_2(g) + 2e^- \rightleftharpoons 2F^-(aq)$	+2.866

Refer to Appendix A for additional standard electrode potentials.

# **3** Section Review

### UNDERSTANDING KEY IDEAS

- **1.** How does a fuel cell differ from a battery?
- **2.** How do an acidic dry cell and an alkaline dry cell differ?
- **3.** Of the metals Zn, Fe, and Ag, which will corrode the easiest? Explain.
- **4.** Describe how a standard electrode potential is measured.

### **PRACTICE PROBLEMS**

**5.** Calculate the voltage and identify the anode for a cell in which the following electrode reactions take place:

$$Ag(s) + Cl^{-}(aq) \longrightarrow AgCl(s) + e^{-}$$
$$Cl_{2}(g) + 2e^{-} \longrightarrow 2Cl^{-}(aq)$$

**6.** Calculate the voltage and identify the cathode for a cell in which the natural reaction between the following electrodes happens:

 $\operatorname{Zn}^{2+}(aq) + 2e^{-} \rightleftharpoons \operatorname{Zn}(s)$  $2\operatorname{H}_2\operatorname{O}(l) + 2e^{-} \rightleftharpoons \operatorname{H}_2(g) + 2\operatorname{OH}^{-}(aq)$ 

### **CRITICAL THINKING**

- 7. Write the overall equation for the reaction occurring in a lead-acid cell during discharge. What happens to the sulfuric acid concentration during this process? Why is it possible to use a hydrometer, which measures the density of a liquid, to determine if a lead-acid cell is fully charged?
- **8.** A sacrificial anode is allowed to corrode. Why is use of a sacrificial anode considered to be a way to prevent corrosion?

# SCIENCE AND TECHNOLOGY





A small pump sends a precise

sample size into the fuel cell

inside this device.

# **Fuel Cells** Historical Perspective

In 1839, Sir William Robert Grove, a British lawyer and physicist, built the first fuel cell. More than 100 years later, fuel cells finally found a practical application—in space exploration. During short space missions, batteries can provide enough energy to keep the astronauts warm and to run electrical systems. But longer missions need energy for much longer periods of time, and fuel cells are better suited for this than batteries are. Today, fuel cells

are critical to the space shuttle missions and to future missions on the international space station.

## **Blood Alcohol Testing**

A more down-to-Earth use of fuel cells is found in traffic-law enforcement. Police officers need quick and simple ways to determine a person's blood alcohol level in the field. In the time it takes to bring a person to the station or to a hospital for a blood or urine test, the person's blood alcohol content (BAC) might change. Fuel cells, such as the one in the device shown above, provide a quick and accurate way to measure BAC from a breath sample. The alcohol ethanol from the person's breath is oxidized to acetic acid at the anode. At the cathode, gaseous oxygen is reduced and combined with hydronium ions (released from the anode) to form water. The reactions generate an electric current. The size of this current is related to the BAC.

### Questions

- **1.** Research at least two more uses for fuel cells. Identify the reactants and products for the cell in each use.
- **2.** Research careers open to chemical engineers. Determine the level of education, the approximate salaries, and the areas of study needed to become a chemical engineer.

### **CAREER APPLICATION**



## **Chemical Engineer**

Chemical engineers do much of the ongoing fuel-cell research. There are many careers open to chemical engineers. They can work to find alternative, renewable fuel sources, to design new recyclable materials, and to devise new recycling methods. These scientists combine knowledge of chemistry, physics, and mathematics to link laboratory chemistry with its industrial applications. As with any scientist, they also must be good problem solvers.

Chemical engineers use lab techniques that you may know, including distillation, separation, and mixing. The chemical engineer in the photo is part of a team that is developing a compound to help locate explosives, such as those used in land mines. The compound detects small amounts of nitrogen-containing compounds in the air that are often found with explosives. The bright fluorescence of the compound dims when it contacts these compounds.



### SECTION



# **Electrolytic Cells**

### **Key Terms**

- electrolytic cell
- electrolysis
- electroplating

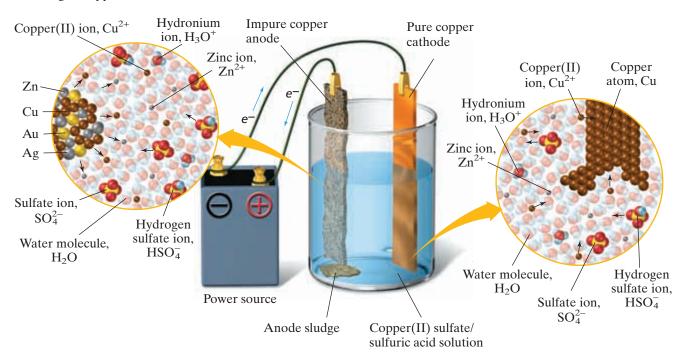
### **OBJECTIVES**

- Describe how electrolytic cells work.
- **Describe** the process of electrolysis in the decomposition of water and in the production of metals.
- **Describe** the process of electroplating.

# **Cells Requiring Energy**

Galvanic cells generate electrical energy, but another kind of cell consumes electrical energy. This energy is used to drive a chemical reaction. The cell shown in Figure 15 is a laboratory-scale version of the industrial process used to refine copper. The anode is impure copper, which includes such metals as zinc, silver, and gold. The oxidation reaction at the anode changes Cu atoms in the impure sample to  $Cu^{2+}(aq)$ . The opposite reaction happens at the cathode. The  $Cu^{2+}(aq)$  ions are reduced to Cu atoms. Pure copper is formed, adding to the pure copper cathode.

Impurities such as Zn and other active metals also dissolve as cations. But they are not reduced at the cathode. Inactive metals, such as Au and Ag, fall to the bottom as an *anode sludge*. This sludge is a valuable source of these more-expensive metals in the industrial process.



# **Figure 15**

The experiment shown here mirrors the industrial refining of copper.

### **Electrolysis**

In an **electrolytic cell**, chemical changes are brought about by driving electrical energy through an electrochemical cell. In fact, the words *electrolysis* and *electrolytic* mean "splitting by electricity" and **electrolysis** does refer to the decomposition of a compound, usually into its elements. However, many changes other than decomposition can happen when you use an electrolytic cell. For example, adiponitrile, one of the raw materials used to make nylon, is synthesized in an electrolytic cell. What makes an electrolytic cell useful is that the overall reaction is a *nonspontaneous* process that is forced to happen by an input of energy.

### **Electrolysis of Water**


The electrolysis of water, shown in **Figure 16**, leads to the overall reaction in which H<sub>2</sub>O is broken down into its elements, H<sub>2</sub> and O<sub>2</sub>. Pure water does not have enough ions in it and is not conductive enough for electrolysis. An electrolyte, such as sodium sulfate, must be added. The Na<sup>+</sup>(*aq*) and SO<sub>4</sub><sup>2-</sup>(*aq*) ions play no part in the electrode reactions, which are as follows:

> Anode:  $6H_2O(l) \rightarrow 4e^- + O_2(g) + 4H_3O^+(aq)$ Cathode:  $4H_2O(l) + 4e^- \rightarrow 2H_2(g) + 4OH^-(aq)$

As always, oxidation happens on the anode, while reduction happens on the cathode. Note that hydronium ions form at the anode. Thus, the solution near the anode becomes acidic. But hydroxide ions form at the cathode. So, the solution near the cathode becomes basic.

**Figure 16** Electrical energy from the battery is used to break down water. Hydrogen forms at the cathode, and oxygen forms at

the anode.



### electrolytic cell

an electrochemical device in which electrolysis takes place when an electric current is in the device

### electrolysis

the process in which an electric current is used to produce a chemical reaction, such as the decomposition of water

### Topic Link 🦕

Refer to the "Causes of Change" chapter for more information about spontaneous and nonspontaneous reactions.

### **Sodium Production by Electrolysis**

Sodium is such a reactive metal that preparing it through a chemical process can be dangerous. Sir Humphry Davy first isolated it in 1807 by the electrolysis of molten sodium hydroxide. Today, sodium is made by the electrolysis of molten sodium chloride in a Downs cell, as shown in **Figure 17**.

Pure sodium chloride melts at  $801^{\circ}$ C. The addition of calcium chloride, CaCl<sub>2</sub>, to the NaCl lowers the melting point. The Downs cell can then work at 590°C, and less energy is needed to run the cell. The equations below describe the major reactions that occur.

Anode: 
$$2\operatorname{Cl}^{-}(l) \longrightarrow 2e^{-} + \operatorname{Cl}_{2}(g)$$
  
Cathode:  $2\operatorname{Na}^{+}(l) + 2e^{-} \longrightarrow 2\operatorname{Na}(s)$ 

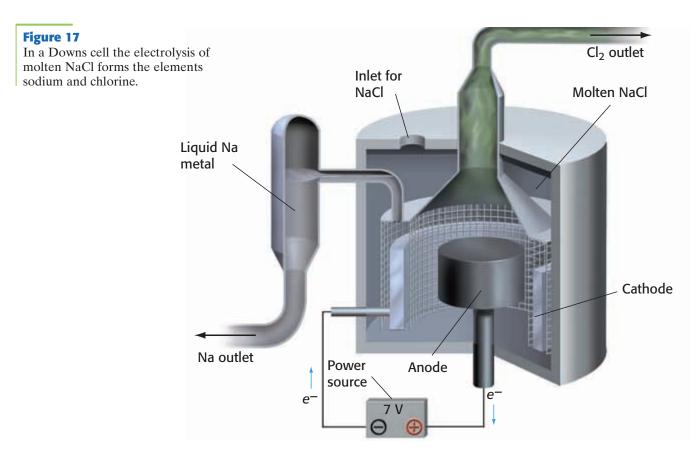
Because chlorine reacts with most metals, the anode is made of graphite. The cathode is steel. Because sodium melts at 98°C and is less dense than the molten salts, it floats to the top and can be removed.

In addition to sodium, a small amount of calcium also forms at the cathode by the reaction:

Cathode: 
$$\operatorname{Ca}^{2+}(l) + 2e^{-} \longrightarrow \operatorname{Ca}(s)$$

The calcium is more dense than the molten salts, so it falls to the bottom of the cell, where it slowly changes back to  $Ca^{2+}$  by the following reaction:

$$Ca(l) + 2Na^{+}(l) \longrightarrow 2Na(l) + Ca^{2+}(l)$$



### **Aluminum Production by Electrolysis**

Aluminum is the most abundant metal in Earth's crust. Aluminum is light, weather resistant, and easily worked. You have seen aluminum in use in drink cans, in food packaging, and even in airplanes. However, aluminum is never found in nature as a pure metal. Instead, it is isolated from its ore through electrolysis.

The process used to get aluminum from its ore, bauxite, is the electrochemical Hall-Héroult process. This process is the largest single user of electrical energy in the United States—nearly 5% of the national total. This need for energy makes the manufacture of aluminum expensive. Recycling aluminum saves almost 95% of the cost! Aluminum recycling is one of the most economically worthwhile recycling programs that has been developed.

The bauxite is processed to extract and purify hydrated alumina,  $Al_2O_3$ . The alumina is fed into huge carbon-lined tanks, like the one in **Figure 18.** There the alumina dissolves in molten cryolite,  $Na_3AlF_6$ , at 970°C. Liquid aluminum forms at the cathode. Being more dense than the molten cryolite, aluminum sinks to the floor of the tank. As reduction continues, the level of aluminum rises. As needed, the liquid aluminum is drained and allowed to cool.

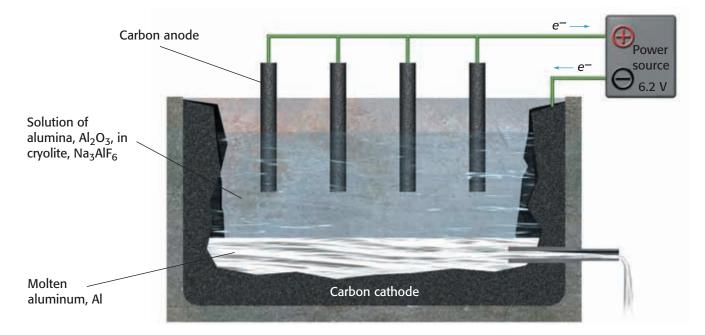
Carbon rods serve as the anode. The carbon is oxidized during the anodic reaction, forming  $CO_2$ . The rods are eaten away by this oxidation and must be replaced from time to time.

The Hall-Héroult process has been in use for more than a century. But scientists do not completely understand how alumina dissolves and what exactly the species are that participate in the electrode reactions. Although scientists still debate how the process works, they agree that the overall reaction is

$$2Al_2O_3(l) + 3C(s) \longrightarrow 4Al(l) + 3CO_2(g)$$



The Hall-Héroult process is used to make aluminum by the electrolysis of dissolved alumina,  $Al_2O_3$ .



#### electroplating

the electrolytic process of plating or coating an object with a metal



### **Electroplating**

Many of the metal things that you use every day—forks and spoons, cans for food and drinks, plumbing fixtures, jewelry and decorative ornaments, automobile and appliance parts, nails, nuts, and bolts—have been treated to change their surfaces. Often this involves putting a layer of another metal on top of the main metal. **Electroplating** is one way of applying these finishes. Forks, spoons, and jewelry are often electroplated to give the objects the appearance of silver or gold while still keeping the cost of the objects low. The chrome parts on automobiles have been electroplated to improve the parts' appearance and protect them from corrosion. Electroplating is also used for many electronic and computer parts to give them a certain physical property or to make them last longer by protecting them against corrosion.


To electroplate a bracelet with silver, as shown in the simplified model in **Figure 19**, the bracelet is made the cathode of an electrolytic cell. The anode is a strip of pure silver metal. Both electrodes are placed in a solution of silver ions. The net reactions that happen are very simple. The anode slowly dissolves by the following oxidation reaction:

Anode: 
$$Ag(s) \rightarrow e^- + Ag^+(aq)$$

The cathode reaction on the surface of the bracelet is the reverse of the anode reaction.

Cathode: 
$$Ag^+(aq) + e^- \longrightarrow Ag(s)$$

The result is that a thin coating of silver forms on the bracelet. The longer the plating is continued, the thicker the silver layer becomes.



#### **Benefits and Concerns About Electroplating**

A major benefit of electroplating a metal is that it becomes more resistant to corrosion. Chrome-plated car parts and zinc-plated food cans are two uses of electroplating to reduce corrosion. Another benefit of electroplating is that it improves the appearance of an object. An item that is gold-plated or silver-plated is much cheaper than the same item in solid gold or silver but looks the same.

However, there are also drawbacks with the electroplating process. In practice, electroplating is not as simple as the description above suggests. It is difficult to get metal to deposit in depressions, so the metal layer often is not uniform. Sometimes, deposits are loose and powdery. Additives are used and conditions such as temperature and pH are carefully controlled to overcome these problems. Over time, impurities build up in the solutions used for electroplating. Eventually, the spent solutions must be discarded. They can contain high concentrations of such toxic metals as cadmium or chromium and require careful disposal to protect the environment.

# Section Review

#### **UNDERSTANDING KEY IDEAS**

- **1.** How does an electrolytic cell differ from a galvanic cell?
- **2.** What chemical process occurs at the anode of an electrolytic cell?
- **3.** What chemical process occurs at the cathode of an electrolytic cell?
- **4.** What form of energy is used to drive an electrolytic cell?
- **5.** List three commercial products made by using electrolytic cells.
- 6. What does *electrolysis* mean?
- **7.** Write the equation for the cathodic reaction that occurs in the Downs cell used to make sodium.
- 8. How is aluminum manufactured?
- 9. Describe the electroplating process.

#### **CRITICAL THINKING**

**10.** In the copper refining process, why does zinc not also deposit on the cathode?

- Elemental aluminum was first prepared in 1827 by the reaction of aluminum chloride with potassium.
  - **a.** Write the balanced equation for this reaction.
  - **b.** Determine if the reaction is a redox reaction.
  - **c.** Would this reaction need to happen in an electrolytic cell? Explain.
- **12.** Cryolite,  $Na_3AlF_6$ , is an ionic mineral used in the preparation of aluminum. Explain why the sodium ions are not reduced during the electrolytic process that produces aluminum.
- **13.** The following reaction happens naturally:

 $\operatorname{Zn}(s) + \operatorname{Cu}^{2+}(aq) \longrightarrow \operatorname{Cu}(s) + \operatorname{Zn}^{2+}(aq)$ 

Explain why it is necessary to use an electric current to deposit a layer of zinc on a copper bracelet.

- **14.** Explain why a galvanic cell is often used in an electrolytic cell. What function does the galvanic cell serve?
- **15.** Why is it so important to recycle rather than discard aluminum products?

# **CHAPTER HIGHLIGHTS**

#### **KEY IDEAS**

#### SECTION ONE Oxidation-Reduction Reactions

- The loss or gain of electrons in a chemical reaction is called *oxidation* or *reduction*, respectively.
- In a redox reaction, oxidation and reduction occur at the same time.
- An oxidation number may be assigned to each atom in a molecule or ion.
- Half-reactions, in which only the oxidation or the reduction is described, are useful in balancing redox equations.
- Reducing agents readily donate electrons; oxidizing agents readily accept electrons.

#### SECTION TWO Introduction to Electrochemistry

- An electrochemical cell is made up of two electrodes linked by one or more ionic conductors.
- When electric current is in a cell, electrode reactions take place.
- Oxidation happens at the anode. Reduction happens at the cathode.

#### SECTION THREE Galvanic Cells

- Many examples of galvanic cells are power sources that generate electrical energy from chemical energy.
- Fuel cells differ from batteries in that their oxidizing and reducing agents are gases introduced to the cell from outside.
- The corrosion of metals generally happens in a galvanic cell.
- Whether there is electric current or not, the electrodes of a cell have different potentials. The difference between these is the voltage of the cell.

#### **SECTION FOUR** Electrolytic Cells

- Electrical energy is used to power an electrolytic cell.
- In electrolysis, a compound is decomposed, usually to its elements; H<sub>2</sub>, O<sub>2</sub>, Al, Na, and Cl<sub>2</sub> are among the elements that can be isolated by electrolysis.
- A layer of a second metal is deposited cathodically in electroplating.

#### **KEY TERMS**

oxidation reduction oxidation-reduction reaction oxidation number half-reaction oxidizing agent reducing agent

electrochemistry voltage electrode electrochemical cell cathode anode

corrosion standard electrode potential

electrolytic cell electrolysis electroplating

#### KEY SKILLS

Assigning Oxidation Numbers Skills Toolkit 1 p. 606 Sample Problem A p. 607 **Balancing Redox Equations Using the Half-Reaction Method** Skills Toolkit 2 p. 609 Sample Problem B p. 610 **Calculating Cell Voltage** Sample Problem C p. 623



#### **USING KEY TERMS**

- **1.** What is a redox reaction?
- **2.** Explain the terms *oxidation* and *reduction* in terms of electrons.
- **3.** Explain how oxidation numbers are used to identify redox reactions?
- **4.** Explain what half-reactions are and why they are useful.
- 5. Define *electrochemistry*.
- **6.** Define *electrode*, *anode*, and *cathode*.
- **7.** Explain voltage and current in terms of electrons.
- **8.** Distinguish between galvanic and electrolytic cells.
- 9. What is a fuel cell?
- **10.** What is corrosion, and what is a corrosion cell?
- **11.** Why does a sacrificial anode provide cathodic protection?
- **12.** What is electroplating?

#### **UNDERSTANDING KEY IDEAS**

#### **Oxidation-Reduction Reactions**

- **13.** Assign oxidation numbers to the atoms in the ionic compound  $MgBr_2(s)$ .
- **14.** Assign oxidation numbers to the atoms in the ionic compound  $NH_4NO_3(s)$ .
- **15.** Assign oxidation numbers to the atoms in the ion  $PF_{6}^{-}(aq)$ .

- **16.** Identify each of the following half-reactions as oxidation or reduction reactions.
  - **a.**  $K(s) \rightarrow e^- + K^+(aq)$

**b.** 
$$\operatorname{Cu}^{2+}(aq) + e^{-} \longrightarrow \operatorname{Cu}^{+}(aq)$$

- **c.**  $\operatorname{Br}_2(l) + 2e^- \longrightarrow 2\operatorname{Br}^-(aq)$
- **17.** Is the reaction below a redox reaction? Explain your answer.

 $Ca(s) + Cl_2(g) \longrightarrow CaCl_2(s)$ 

- **18.** Describe how to identify the oxidizing agent and the reducing agent in a reaction.
- **19.** Nitrogen monoxide, NO(g), reacts with phosphorus,  $P_4(s)$ , to produce nitrogen,  $N_2(g)$ , and diphosphorus pentoxide,  $P_2O_5$ . Write the balanced equation for this reaction. Identify the atoms that have been oxidized and reduced, and identify the oxidizing and reducing agents.

#### **Introduction to Electrochemistry**

- **20.** What is the distinction between a half-reaction and an electrode reaction?
- **21.** Describe the components of an electrochemical cell.
- **22.** Identify which of the following reactions (as written) is an anodic reaction and which is a cathodic reaction. Write the balanced overall ionic equation for the redox reaction of the cell.

$$Cd(s) \longrightarrow Cd^{2+}(aq) + 2e^{-}$$
$$Ag^{+}(aq) + e^{-} \longrightarrow Ag(s)$$

- **23.** What is the significance of the ⊕ symbol on a dry cell or battery?
- **24.** What reaction happens at the cathode of an electrochemical cell?

- **25.** In an electrochemical cell, what role does the porous barrier play? What would happen without it?
- **26.** Explain why the combination of the two electrode reactions of an electrochemical cell always gives the equation of a redox reaction.

#### **Galvanic Cells**

- **27.** Describe a galvanic cell, and give an example.
- **28.** Write the equations of the two electrode reactions that occur when a Daniell cell is in use. Identify the anode reaction and the cathode reaction.
- **29.** What is the essential advantage of a fuel cell over other types of galvanic cells that are used to generate electrical energy?
- **30.** Explain why a corrosion cell is a galvanic cell.
- **31.** Discuss methods of reducing corrosion.
- **32.** The standard electrode potential for the reduction of  $Zn^{2+}(aq)$  to Zn(s) is -0.762 V. What does this value indicate?
- **33.** Which half-reaction would be more likely to be an oxidation: one with a standard electrode potential of -0.42 V, or one with a standard electrode potential of +0.42 V? Explain your answer.

#### **Electrolytic Cells**

- **34.** Define *electrolytic cell*, and give an example.
- **35.** Describe the apparatus used in the electrolysis of water.
- **36.** Explain why sodium can be prepared by electrolysis.
- **37.** Describe some benefits of electroplating.
- **38.** What are some problems in the electroplating industry?

#### **PRACTICE PROBLEMS**



#### **Determining Oxidation Numbers**

- **39.** Determine the oxidation number of each atom in  $CO_2$ .
- **40.** Determine the oxidation number of each atom in CoO.
- **41.** Determine the oxidation number of each atom in BaCl<sub>2</sub>.
- **42.** Determine the oxidation number of each atom in  $K_2SO_4$ .
- **43.** Determine the oxidation number of each atom in CaCO<sub>3</sub>.
- **44.** Determine the oxidation number of each atom in  $PtCl_6^{2-}$ .
- **45.** Determine the oxidation number of each atom in  $\text{COCl}_2$ .
- **46.** Determine the oxidation number of each atom in  $PO_4^{3-}$ .

#### The Half-Reaction Method

- **47.** Write the balanced half-reaction for the conversion of Fe(s) to  $Fe^{2+}(aq)$ .
- **48.** Write the balanced half-reaction for the conversion of  $Cl_2(g)$  to  $Cl^-(aq)$ .
- **49.** Combine the half-reactions from items 47 and 48 into a single reaction.
- **50.** Write the balanced half-reaction for the conversion of HOBr(aq) to  $Br_2(aq)$  in acidic solution.
- **51.** Write the balanced half-reaction for the conversion of  $H_2O(l)$  to  $O_2(aq)$  in acidic solution.
- **52.** Combine the half-reactions from items 50 and 51 into a single reaction.
- **53.** Write the balanced half-reaction for the change of  $O_2(aq)$  to  $H_2O(l)$  in acidic solution.

- **54.** Write the balanced half-reaction for the change of  $SO_2(aq)$  to  $HSO_4^-(aq)$  in acidic solution.
- **55.** Combine the reactions from items 53 and 54 into a single reaction.
- **56.** Using half-reactions, balance the redox equation of Zn(s) and  $Fe^{3+}(aq)$  reacting to form  $Zn^{2+}(aq)$  and  $Fe^{2+}(aq)$ .

#### **Calculating Cell Voltage**

**57.** The standard electrode potentials of two electrodes in a cell are 1.30 V and 0.45 V. What is the voltage of the cell?

Use the information from Table 1 to answer the following items.

**58.** Calculate the voltage of a cell for the naturally occurring reaction between the following electrodes:

$$\operatorname{AgCl}(s) + e^{-} \rightleftharpoons \operatorname{Ag}(s) + \operatorname{Cl}^{-}(aq)$$

 $2H_3O^+(aq) + 2e^- \rightleftharpoons 2H_2O(l) + H_2(g)$ 

**59.** Calculate the voltage of a cell that has the following electrode reactions:

$$2H_3O^+(aq) + 2e^- \longrightarrow 2H_2O(l) + H_2(g)$$
$$Fe^{2+}(aq) \longrightarrow Fe^{3+}(aq) + e^-$$

**60.** Calculate the voltage of a cell in which the overall reaction is

 $2\mathrm{Fe}^{3+}(aq) + \mathrm{Cd}(s) \longrightarrow \mathrm{Cd}^{2+}(aq) + 2\mathrm{Fe}^{2+}(aq)$ 

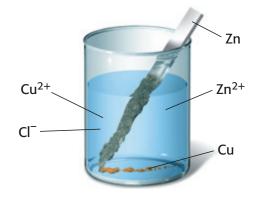
**61.** Calculate the voltage of a cell that has the following electrode reactions:

$$O_2(g) + 2H_2O(l) + 4e^- \rightarrow 4OH^-(aq)$$
  
 $H_2(g) + 2OH^-(aq) \rightarrow 2H_2O(l) + 2e^-$ 

- **62.** Calculate the voltage of a cell in which the two electrode reactions are the reduction of chlorine gas to chloride ions and the oxidation of copper metal to copper(II) ions.
- **63.** Calculate the voltage of a cell in which the two electrode reactions are those of the lead-acid battery.

#### **MIXED REVIEW**

- 64. Assign an oxidation number to the N atom in each of the following oxides of nitrogen: N<sub>2</sub>O, NO, NO<sub>2</sub>, N<sub>2</sub>O<sub>3</sub>, N<sub>2</sub>O<sub>4</sub>, and N<sub>2</sub>O<sub>5</sub>.
- **65.** Refer to the figure below to answer the following questions:



- **a.** What observations suggest that a chemical reaction has taken place?
- **b.** Write a balanced equation for the reaction taking place, and explain how you can identify it as a redox reaction.
- **c.** Identify what is oxidized and what is reduced in the reaction.
- **d.** Describe how the quantity of zinc metal and of copper metal will change as the reaction continues.
- **e.** Describe the role of the chloride ions in the reaction.
- **66.** What name is given to an electrode at which oxidation occurs? at which reduction occurs?
- **67.** Using half-reactions, balance the equation for the redox reaction when  $\operatorname{Cr}_2\operatorname{O}_7^{2-}(aq)$  and  $\operatorname{Fe}^{2+}(aq)$  react to form  $\operatorname{Cr}^{3+}(aq)$  and  $\operatorname{Fe}^{3+}(aq)$  in acidic solution.
- **68.** Calculate the voltage of a cell in which the overall reaction is the electrolysis of aqueous cadmium chloride into its elements.
- **69.** Calculate the voltage of a cell in which the overall reaction is the electrolysis of solid AgCl into its elements.

#### **CRITICAL THINKING**

- **70.** Suggest how the word *oxidation* might have come to be the general term for a loss of electrons.
- **71.** Think of ammonium nitrite as  $(NH_4^+)(NO_2^-)$ , and assign oxidation numbers within each ion. Now think of ammonium nitrate as  $N_2H_4O_2$ , and assign oxidation numbers. Which assignment makes more sense?
- **72.** Why is the negative battery terminal the one with the greater "electron pressure"?
- **73.** What is different about electric current in metals compared with current in electrolyte solutions?
- 74. The activity of the halogens decreases as you move down the group on the periodic table. Use the information in Table 1 to explain this trend.
- **75.** A fuel cell uses methanol,  $CH_3OH$ , as fuel. Assuming complete oxidation of the fuel to  $CO_2$  and  $H_2O$  in acidic aqueous solution, how many electrons are transferred per  $CH_3OH$  molecule?
- **76.** Using **Table 1**, calculate the voltage of a cell for the naturally occurring reaction between the electrodes below. If a wire were connected between the Ag and Cu, which way would electrons travel? Which electrode would be the anode?

$$\operatorname{Ag}^{+}(aq) + e^{-} \rightleftharpoons \operatorname{Ag}(s)$$
$$\operatorname{Cu}^{2+}(aq) + 2e^{-} \rightleftharpoons \operatorname{Cu}(s)$$

**77.** How does the oxidation number of an atom of Mn change in the reaction below?

 $4\text{Mn}^{2+}(aq) + \text{MnO}_{4}^{-}(aq) + 8\text{H}_{3}\text{O}^{+}(aq) + 15\text{H}_{2}\text{P}_{4}\text{O}_{7}^{2-}(aq) \longrightarrow 12\text{H}_{2}\text{O}(l) + 5\text{Mn}(\text{H}_{2}\text{P}_{4}\text{O}_{7})_{3}^{3-}(aq)$ 

#### **ALTERNATIVE ASSESSMENT**

- **78.** Consumer use of rechargeable batteries is growing. Nickel-cadmium batteries, a common type of rechargeable battery, are used in cellular phones, electric shavers, and portable video-game systems. Make a list of the items with which you come into contact that use nickel-cadmium batteries or other rechargeable batteries. Write a short essay about technology that was not and could not have been available before the development of the nickel-cadmium battery.
- **79.** Read the book *Apollo 13* on which the movie of the same title was based, and report information about the power sources in the spacecraft.
- **80.** Research metals other than copper, sodium, and aluminum that are manufactured or refined electrochemically.
- 81. Using a voltmeter from home or one borrowed from your teacher, devise a method of measuring the voltage of a flashlight battery *while it is delivering power to the bulb*. Compare that voltage with that of a new battery. Also record the voltage as the battery "runs down." Write a report on your results.
- 82. Manufacturers often claim that their batteries are "heavy duty" or "long lasting." Design an experiment to test the value and efficacy of AA batteries. If your teacher approves, carry out your procedure.
- **83.** Carpentry nails are steel, but some are plated with a second metal. Obtain a variety of nails and evaluate their tendency to rust by laying them on a piece of cloth moistened by water containing salt and vinegar, so they are exposed both to the liquid and to air. After two weeks, report your findings.

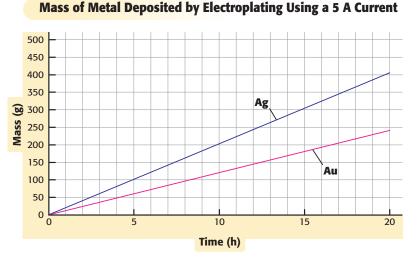
#### **CONCEPT MAPPING**



**84.** Use the following terms to create a concept map: *cathode, electrodes, electrochemical cell, anode, oxidation,* and *reduction.* 



Study the graph below, and answer the questions that follow. For help in interpreting graphs, see Appendix B, "Study Skills for Chemistry."



- **85.** What is the rate of production, in g/h, for each metal?
- **86.** What is the rate of production, in mol/h, for each metal?
- **87.** How much time is needed for 1.00 mol of electrons to be absorbed?
- **88.** Write the half-reaction for the production of silver metal from silver ions. Write the half-reaction for the production of gold metal from gold(III) ions. Using these half-reactions, provide an explanation for the difference in the rates of production of the metals.

# TECHNOLOGY AND LEARNING

#### **89. Graphing Calculator**

Calculate the Equilibrium Constant, using the Standard Cell Voltage

The graphing calculator can run a program that calculates the equilibrium constant for an electrochemical cell using an equation called the Nernst equation, given the standard potential and the number of electrons transferred. Given that the standard potential is 2.041 V and that two electrons are transferred, you will calculate the equilibrium constant. The program will be used to make the calculations. **Go to Appendix C.** If you are using a TI-83 Plus, you can download the program NERNST and data and run the application as directed. If you are using another calculator, your teacher will provide you with keystrokes and data sets to use. After you have run the program, answer the following questions.

- **a.** What is the equilibrium constant when the standard potential is 0.099?
- **b.** What is the equilibrium constant when the standard potential is 1.125?
- **c.** What is the equilibrium constant when the standard potential is 2.500?

# STANDARDIZED TEST PREP



#### UNDERSTANDING CONCEPTS

Directions (1-3): For each question, write on a separate sheet of paper the letter of the correct answer.

- A cell contains two electrodes—a strip of zinc metal in a solution containing zinc ions and a strip of copper metal in a solution containing copper ions. What happens when this cell operates as a galvanic cell?
  - **A.** Cu is oxidized and  $Zn^{2+}$  is reduced.
  - **B.** Cu is reduced and  $Zn^{2+}$  is oxidized.
  - **C.** Zn is oxidized and  $Cu^{2+}$  is reduced.
  - **D.** Zn is reduced and  $Cu^{2+}$  is oxidized.
  - What is the function of sulfuric acid in the electrolysis of water?
    - **F.** to react with the water
    - **G.** to increase the conductivity
    - **H.** to prevent corrosion of the anode
    - **I.** to supply the energy needed for the reaction

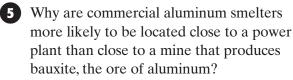
What is the oxidation number of the sulfur atom in the  $SO_4^{2-}$  ion?

А.	0	С.	+4
B.	+2	D.	+6

#### Directions (4–6): For each question, write a short response.



4 Explain how a particular pair of half-cells can be used either as an electrolytic cell or as an electrochemical cell.



6 Write a balanced half reaction for the reduction of chlorine gas to chloride ions.

#### **READING SKILLS**

Directions (7–9): Read the passage below. Then answer the questions.

The steel hulls of ships are subject to corrosion by the reaction of water and oxygen with iron to form rust. Although painting the surface of the steel can provide some protection, even a small scrape that removes paint can allow corrosion to start. Many ships use blocks of zinc attached to the hull to protect the steel from corrosion. The zinc becomes the "sacrificial" anode of a cell, losing electrons, and going into solution, while the iron in the steel acts as a cathode, gaining electrons as water is reduced. As the cathode, iron does not corrode.

- 7 Why could gold not be used as a sacrificial electrode on a ship, even if it were as inexpensive as zinc?
  - **F.** Pure gold is too soft to use for this purpose.
  - G. Gold oxidizes easier than iron, so it would not be suitable.
  - **H.** If gold were used, it would become the anode, increasing the corrosion of iron.
  - **I.** Gold forms ions with a +2 charge, while iron forms ions with a + 3 charge.

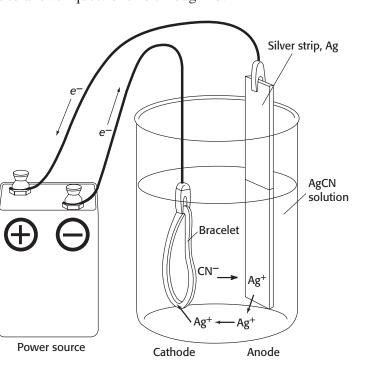
8 Which of these is a balanced equation that describes the situation above?

- **A.**  $Zn + O_2 + H_2O \longrightarrow Zn^{+2} + 2OH^{-1}$
- **B.**  $Zn + O_2 + 2H_2O \longrightarrow Zn^{+2} + 4OH^{-1}$
- **C.**  $2Zn + O_2 + H_2O \rightarrow 2Zn^{+2} + 3OH^{-1}$
- **D.**  $2Zn + O_2 + 2H_2O \longrightarrow Zn^{+2} + 4OH^{-1}$
- Attaching a block of zinc to the side of an 9 old car would not protect it from corrosion. Why does zinc protect a ship but not a car?

#### **INTERPRETING GRAPHICS**

Directions (10-13): For each question below, record the correct answer on a separate sheet of paper.

The illustration below is a simplified model of electroplating a bracelet with silver. Use it to answer questions 10 through 13.



10 What happens to the silver strip as the bracelet is electroplated?

- **F.** There is no noticeable change to the silver strip.
- **G.** The silver strip becomes larger as silver ions are deposited on it.
- H. The silver strip becomes smaller as silver ions enter the solution.
- I. The effect on the silver strip varies, depending on the voltage applied from the battery.

Which of the following conditions will cause this electroplating process to stop?

- **A.** The solution becomes saturated with electrons.
- **B.** All of the  $CN^-$  ions in the solution are consumed.
- **C.** The reaction inside the battery consumes its entire anode.
- **D.** The bracelet becomes completely covered with a one atom thick layer of silver.
- 12 Which of the following statements is false?
  - **F.** Electroplating can improve corrosion resistance.
  - **G.** Electroplating can enhance the appearance of metal objects.
  - **H.** Electroplating can make a polyethylene object look like metal.
  - **I.** Electroplating changes the electrical properties of an object.

What are the half reactions at the cathode and the anode of this cell?



When using a diagram to answer a question, look in the image for evidence that supports your potential answer.





#### CHAPTER



# NUCLEAR CHEMISTRY

Period of time. A diesel-powered submarine had to surface regularly to brief period of time. A diesel-powered submarine had to surface regularly to recharge its batteries and refuel. But with a lump of nuclear fuel about the size of a golf ball, the first nuclear-powered submarine could remain underwater for months and travel about 97 000 km (about 60 000 mi). Today, nuclear power enables submarines to refuel only once every nine years.

### START-UPACTIVITY

#### **Half-Lives and Pennies**

#### PROCEDURE

- Make a data table with two columns. Label the first column "Trials." Label the second column "Number of pennies." Count the pennies your teacher has given you, and record this number in the table. Also, record "0" in the column labeled "Trials."
- **2.** Place the pennies in a **plastic cup.** Cover the cup with one hand, and gently shake it for several seconds.
- **3.** Pour the pennies on your desk or laboratory table. Remove all the pennies that are heads up. Count the remaining pennies, and record this number in column two. In the first column, record the number of times you performed step 2.
- 4. Repeat steps 2 and 3 until you have no pennies to place in your cup.
- **5.** Plot your data on **graph paper.** Label the *x*-axis "Trial," and label the *y*-axis "Number of pennies."

#### **ANALYSIS**

- 1. What does your graph look like?
- **2.** Describe any trend that your data display.

### **Pre-Reading Questions**

- 1) What particles make up an atom?
- 2 Name some types of radiation that compose the electromagnetic spectrum.
- 3) Can energy be created? Explain.
- What quantities are conserved in a chemical reaction?

#### SAFETY PRECAUTIONS





### SECTION 1

Atomic Nuclei and Nuclear Stability

**SECTION 2** 

**Nuclear Change** 

SECTION 3 Uses of Nuclear Chemistry



#### S E C T I O N

# Atomic Nuclei and Nuclear Stability

#### **Key Terms**

- nucleons
- nuclide
- strong force
- mass defect

#### Topic Link

Refer to the "Atoms and Moles" chapter for a discussion of Rutherford's experiment.

#### nucleon

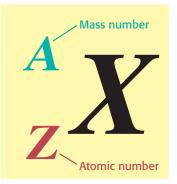
a proton or a neutron

#### nuclide

an atom that is identified by the number of protons and neutrons in its nucleus

#### Figure 1

In this figure, X represents the element, Z represents the atom's atomic number, and A represents the element's mass number.



#### **O**BJECTIVES

- **Describe** how the strong force attracts nucleons.
- **Relate** binding energy and mass defect.
- Predict the stability of a nucleus by considering factors such as nuclear size, binding energy, and the ratio of neutrons to protons in the nucleus.

#### **Nuclear Forces**

In 1911, Ernest Rutherford's famous gold-foil experiment determined the distribution of charge and mass in an atom. Rutherford's results showed that all of an atom's positive charge and almost all of its mass are contained in an extremely small nucleus.

Other scientists later determined more details about the nuclei of atoms. Atomic nuclei are composed of protons. The nuclei of all atoms except hydrogen also are composed of neutrons. The number of protons is the atomic number, Z, and the total number of protons and neutrons is the mass number, A. The general symbol for the nucleus of an atom of element X is shown in Figure 1.

The protons and neutrons of a nucleus are called **nucleons.** A **nuclide** is a general term applied to a specific nucleus with a given number of protons and neutrons. Nuclides can be represented in two ways. One way, shown in **Figure 1**, shows an element's symbol with its atomic number and mass number. A second way is to represent the nuclide by writing the element's name followed by its mass number, such as radium-228 or einsteinium-253. It is not essential to include the atomic number when showing a nuclide because all nuclides of an element have the same atomic number.

Recall that isotopes are atoms that have the same atomic number but different mass numbers. So, isotopes are nuclides that have the same number of protons but different numbers of neutrons. The following symbols represent nuclei of isotopes of tellurium.

 $^{122}_{52}$ Te  $^{124}_{52}$ Te  $^{128}_{52}$ Te

These three isotopes of tellurium are stable. So, their nuclei do not break down spontaneously. Yet, each of these nuclei are composed of 52 protons. How can these positive charges exist so close together? Protons repel each other because of their like charges. So, why don't nuclei fall apart? There must be some attraction in the nucleus that is stronger than the repulsion due to the positive charges on protons.

#### **The Strong Force Holds the Nucleus Together**


In 1935, the Japanese physicist Hideki Yukawa proposed that a force between protons that is stronger than the electrostatic repulsion can exist between protons. Later research showed a similar attraction between two neutrons and between a proton and a neutron. This force is called the **strong force** and is exerted by nucleons only when they are very close to each other. All the protons and neutrons of a stable nucleus are held together by this strong force.

Although the strong force is much stronger than electrostatic repulsion, the strong force acts only over very short distances. Examine the nuclei shown in **Figure 2.** The nucleons are close enough for each nucleon to attract all the others by the strong force. In larger nuclei, some nucleons are too far apart to attract each other by the strong force. Although forces due to charges are weaker, they can act over greater distances. If the repulsion due to charges is not balanced by the strong force in a nucleus, the nucleus will break apart.

#### **Protons and Neutrons Are Made of Quarks**

In the early 1800s, John Dalton suggested that atoms could not be broken down. However, the discovery of electrons, protons, and neutrons showed that this part of his atomic theory is not correct. So, scientists changed the atomic theory to state that these subatomic particles were indivisible and were the basic building blocks of all matter. However, the atomic theory had to change again when scientists discovered in the 1960s that protons and neutrons are made of even smaller particles called *quarks*, as shown in **Figure 3**.

Quarks were first identified by observing the products formed in high-energy nuclear collisions. Six types of quarks are recognized. Each quark type is known as a flavor. The six flavors are up, down, top, bottom, strange, and charm. Only two of these—the up and down quarks—compose protons and neutrons. A proton is made up of two up quarks and one down quark, while a neutron consists of one up quark and two down quarks. The other four types of quarks exist only in unstable particles that spontaneously break down during a fraction of a second.



#### Figure 2

In the nucleus, the nuclear force acts only over a distance of a few nucleon diameters. Arrows describe magnitudes of the strong force acting on the protons.

#### strong force

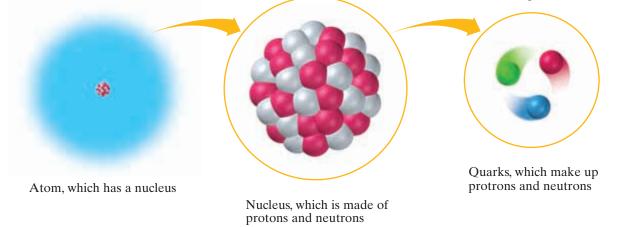
the interaction that binds nucleons together in a nucleus



Refer to the "Atoms and Moles" chapter for a discussion of protons, neutrons, and Dalton's theory.

#### **Figure 3**

Protons and neutrons, which are made of quarks, make up nuclei.



#### **Binding Energy and Nuclear Stability**

When protons and neutrons that are far apart come together and form a nucleus, energy is released. As a result, a nucleus is at a lower energy state than the separate nucleons were. A system is always more stable when it reaches a lower energy state. One way to describe this reaction is as follows:

separate nucleons  $\rightarrow$  nucleus + energy

The energy released in this reaction is enormous compared with the energy changes that take place during chemical reactions. The energy released when nucleons come together is called *nuclear binding energy*. Where does this enormous quantity of energy come from? The answer can be found by comparing the total mass of the nucleons with the nucleus they form.

The mass of any atom is less than the combined masses of its separated parts. This difference in mass is known as the **mass defect**, also called *mass loss*. Electrons have masses so small that they can be left out of mass defect calculations. For helium, <sup>4</sup><sub>2</sub>He, the mass of the nucleus is about 99.25% of the total mass of two protons and two neutrons. According to the equation  $E = mc^2$ , energy can be converted into mass, and mass can be converted into energy. So, a small quantity of mass is converted into an enormous quantity of energy when a nucleus forms.

#### **Binding Energy Can Be Calculated for Each Nucleus**

As **Figure 4** shows, the mass defect for one  ${}_{2}^{4}$ He nucleus is 0.0304 amu. The equation  $E = mc^{2}$  can be used to calculate the binding energy for this nucleus. Remember to first convert the mass defect, which has units of amu to kilograms, to match the unit for energy which is joules (kg·m<sup>2</sup>/s<sup>2</sup>).

$$0.0304 \text{ amu} \times \frac{1.6605 \times 10^{-27} \text{ kg}}{1 \text{ amu}} = 5.05 \times 10^{-29} \text{ kg}$$

The binding energy for one  ${}_{2}^{4}$ He nucleus can now be calculated.

$$E = (5.05 \times 10^{-29} \text{ kg})(3.00 \times 10^8 \text{ m/s})^2 = 4.54 \times 10^{-12} \text{ J}$$

This quantity of energy may seem rather small, but remember that  $4.54 \times 10^{-12}$  J is released for every <sup>4</sup><sub>2</sub>He nucleus that forms. The binding energy for 1 mol of <sup>4</sup><sub>2</sub>He nuclei is much more significant.

$$4.54 \times 10^{-12} \frac{\text{J}}{\text{He nucleus}} \times 6.022 \times 10^{23} \frac{\text{He nuclei}}{\text{mol}} = 2.73 \times 10^{12} \text{ J/mol}$$

 ${}^{4}_{2}$ He nucleus = 2(mass of proton) + 2(mass of neutron) = 2(1.007 276 47 amu) + 2(1.008 664 90 amu) = 4.031 882 74 amu mass defect = (total mass of separate nucleons) –(mass of helium nucleus) = 4.031 882 74 amu –4.001 474 92 amu = 0.030 407 82 amu per nucleus of  ${}^{4}_{2}$ He

#### mass defect

the difference between the mass of an atom and the sum of the masses of the atom's protons, neutrons, and electrons

#### **Figure 4**

The mass defect represents the difference in mass between the helium nucleus and the total mass of the separated nucleons.



Helium nucleus

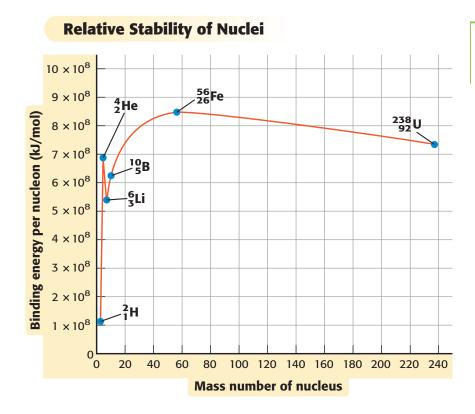
#### **Binding Energy Is One Indicator of Nuclear Stability**

A system's stability depends on the amount of energy released as the system is established. When 16 g of oxygen nuclei is formed,  $1.23 \times 10^{13}$  J of binding energy is released. This amount of energy is about equal to the energy needed to heat  $4.6 \times 10^6$  L of liquid water from 0°C to 100°C and to boil the water away completely.

The binding energy of a selenium nucleus,  ${}^{80}_{34}$ Se, is much greater than that of an  ${}^{16}_{8}$ O nucleus. Does this difference in energy mean that the  ${}^{80}_{34}$ Se nucleus is more stable than the  ${}^{16}_{8}$ O nucleus? Not necessarily. After all,  ${}^{80}_{34}$ Se contains 64 more nucleons than  ${}^{16}_{8}$ O does. To make a good comparison of these nuclei, you must look at the binding energy per nucleon. Examine the graph in **Figure 5.** Notice that the binding energy per nucleon rises rapidly among the lighter nuclei. The greater the binding energy per nucleon is, the more stable the nucleus is.

In the graph, the binding energy per nucleon levels off when the mass number is approximately 60. The curve reaches a maximum when the mass number is around 55. Therefore, the most stable nuclei are  ${}_{26}^{56}$ Fe and  ${}_{28}^{58}$ Ni. These isotopes are relatively abundant in the universe in comparison to other heavy metals, and they are the major components of Earth's core.

Atoms that have larger mass numbers than  ${}^{56}_{26}$ Fe and  ${}^{58}_{28}$ Ni have nuclei too large to have larger binding energies per nucleon than these iron and nickel isotopes. In these cases, the net attractive force on a proton is reduced because of the increased distance of the neighboring protons. So, the repulsion between protons results in a decrease in the binding energy per nucleon. Nuclei that have mass numbers greater than 209 and atomic numbers greater than 83 are never stable.



#### Figure 5

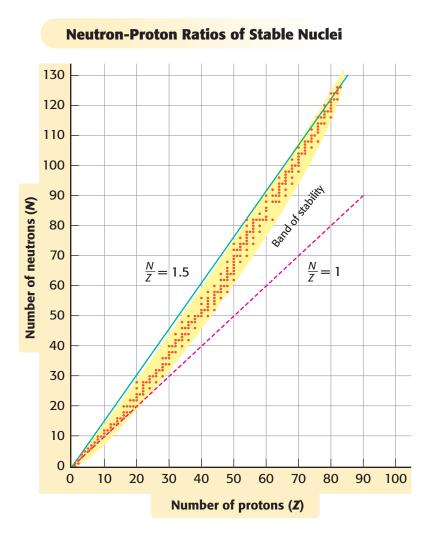
This graph indicates the relative stability of nuclei. Isotopes that have a high binding energy per nucleon are more stable. The most stable nucleus is  ${}^{56}_{26}$ Fe.

#### **Predicting Nuclear Stability**

Finding the binding energy per nucleon for an atom is one way to predict a nucleus's stability. Another way is to compare the number of neutrons with the number of protons of a nucleus. Examine the graph in Figure 6. The number of neutrons, N, is plotted against the number of protons, Z, of each stable nucleus. All known stable nuclei are shown as red dots.

The maroon line shows where the data lie for N/Z = 1. For elements that have small atomic numbers, the most stable nuclei are those for which N/Z = 1. Notice in **Figure 6** that the dots that represent elements that have small atomic numbers are clustered near the line that represents N/Z = 1. The green line shows where the data would lie for N/Z = 1.5. For elements that have large atomic numbers, the most stable nuclei are those where N/Z = 1.5. The reason for the larger N/Z number is that neutrons are needed to stabilize the nuclei of heavier atoms. Notice in **Figure 6** that the dots that represent elements with large atomic numbers are clustered near the line N/Z = 1.5.

The dots representing 256 known stable nuclei cluster over a range of neutron-proton ratios, which are referred to as a *band of stability*. This band of stability is shown in yellow in **Figure 6**.



**Figure 6** The graph shows the ratio of

protons to neutrons for 256 of the known stable nuclei.

#### Some Rules to Help You Predict Nuclear Stability

You probably see that the graph in **Figure 6** shows several trends. The following rules for predicting nuclear stability are based on this graph.

1. Except for  ${}_{1}^{1}$ H and  ${}_{2}^{3}$ He, all stable nuclei have a number of neutrons that is equal to or greater than the number of protons.

2. A nucleus that has an N/Z number that is too large or too small is unstable. For small atoms, N/Z is very close to 1. As the nuclei get larger, this number increases gradually until the number is near 1.5 for the largest nuclei.

**3.** Nuclei with even numbers of neutrons and protons are more stable. Almost 60% of all stable nuclei have even numbers of protons and even numbers of neutrons.

4. Nuclei that have so-called magic numbers of protons and neutrons tend to be more stable than others. These numbers—2, 8, 20, 28, 50, 82, and 126—apply to the number of protons or the number of neutrons. Notice in Figure 5 the large binding energy of  ${}_{2}^{4}$ He. This nucleus is very small and has two protons and two neutrons. Such "extra stability" also is true of the element calcium, which has six stable isotopes that range from  ${}_{20}^{40}$ Ca to  ${}_{20}^{48}$ Ca, all of which have 20 protons. Tin, having the magic number of 50 protons, has 10 stable isotopes, the largest number of any element. The heaviest stable element, bismuth, having only one stable isotope, has the magic number of 126 neutrons in  ${}_{83}^{209}$ Bi.

5. No atoms that have atomic numbers larger than 83 and mass numbers larger than 209 are stable. The nuclei of these atoms are too large to be stable.



#### **UNDERSTANDING KEY IDEAS**

- **1.** What are the nucleons of an atom?
- **2.** What role does the strong force play in the structure of an atom?
- **3.** What is the band of stability?
- 4. What is mass defect?
- **5.** Explain what happens to the mass that is lost when a nucleus forms.
- **6.** How do the nuclides  ${}^{16}_{8}$ O and  ${}^{15}_{8}$ O differ?
- **7.** Why is bismuth,  $^{209}_{83}$ Bi, stable?
- **8.** Which are more stable, nuclei that have an even number of nucleons or nuclei that have an odd number of nucleons?

#### **CRITICAL THINKING**

- **9.** Which is generally more stable, a small nucleus or a large nucleus? Explain.
- **10.** How does nuclear binding energy relate to the stability of an atom?
- **11.** Which is expected to be more stable,  ${}_{3}^{6}$ Li or  ${}_{3}^{9}$ Li? Explain.
- **12.** Use **Figure 6** and the rules for predicting nuclear stability to determine which of the following isotopes are stable and which are unstable.

**a.** 
$${}^{32}_{15}\text{P}$$
 **d.**  ${}^{24}_{12}\text{Mg}$   
**b.**  ${}^{14}_{6}\text{C}$  **e.**  ${}^{97}_{43}\text{Tc}$ 

#### S E C T I O N



## Nuclear Change

#### **Key Terms**

- radioactivity
- beta particle
- gamma ray
- nuclear fission
- chain reaction
- critical mass
- nuclear fusion

#### radioactivity

the process by which an unstable nucleus emits one or more particles or energy in the form of electromagnetic radiation



#### **O**BJECTIVES

Predict the particles and electromagnetic waves produced by different types of radioactive decay, and write equations for nuclear decays.

Identify examples of nuclear fission, and describe potential benefits and hazards of its use.

**Describe** nuclear fusion and its potential as an energy source.

#### **Radioactive Decay**

Nuclear changes can be easier to understand than chemical changes because only a few types of nuclear changes occur. One type is the spontaneous change of an unstable nucleus to form a more stable one. This change involves the release of particles, electromagnetic waves, or both and is generally called **radioactivity** or radioactive decay. Specifically, radioactivity is the spontaneous breakdown of unstable nuclei to produce particles or energy. **Table 1** summarizes the properties of both the particles and the energy released by radioactive decay.

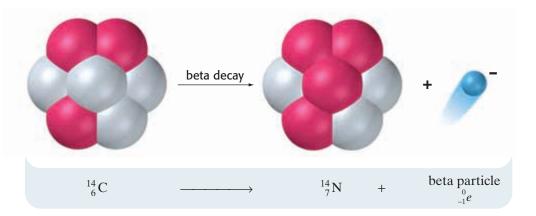
,				
Particle	Mass (amu)	Charge	Symbol	Stopped by
Proton	1.007 276 47	+1	$p, p^+, {}^1_{+1}p, {}^1_1H$	a few sheets of paper
Neutron	1.008 664 90	0	$n, n^0, {}^1_0 n$	a few centi- meters of lead
β particle (electron)	0.000 548 580	-1	$eta,eta^-\!\!, -\!\!\!\!\!\!\!\!^0_1\!e^*$	a few sheets of aluminum foil
Positron†	0.000 548 580	+1	$\beta^{+}, {}^{0}_{+1}e^{*}$	same as electron
$\alpha$ particle (He-4 nucleus)	4.001 474 92	+2	$\alpha, \alpha^{2+}, {}_{2}^{4}\mathrm{He}$	skin or one sheet of paper
Gamma ray	0	0	γ	several centi- meters of lead

#### Table 1 Characteristics of Nuclear Particles and Rays

\*The superscript zero in the symbols for electron and positron does not mean that they have zero mass. It means their mass number is zero.

<sup>†</sup>The positron is the antiparticle of the electron. Each particle has an antiparticle, but only the positron is frequently involved in nuclear changes.

INKS T



#### Figure 7

When the unstable carbon-14 nucleus emits a beta particle, the carbon-14 nucleus changes into a nitrogen-14 nucleus.

#### **Stabilizing Nuclei by Converting Neutrons into Protons**

Recall that the stability of a nucleus depends on the ratio of neutrons to protons, or the N/Z number. If a particular isotope has a large N/Z number or too many neutrons, the nucleus will decay and emit radiation.

A neutron in an unstable nucleus may emit a high-energy electron, called a **beta particle** ( $\beta$  particle), and change to a proton. This process is called *beta decay*. This process often occurs in unstable nuclei that have large N/Z numbers.

$${}^{1}_{0}n \xrightarrow{\text{beta decay}} {}^{1}_{+1}p + {}^{0}_{-1}e$$

Because this process changes a neutron into a proton, the atomic number of the nucleus increases by one, as you can see in **Figure 7.** As a result of beta decay, carbon becomes a different element, nitrogen. However, the mass number does not change because the total number of nucleons does not change as shown by the following equation.

$$^{14}_{6}C \longrightarrow ^{14}_{7}N + ^{0}_{-1}e$$

#### **Stabilizing Nuclei by Converting Protons into Neutrons**

One way that a nucleus that has too many protons can become more stable is by a process called *electron capture*. In this process, the nucleus merely absorbs one of the atom's electrons, usually from the 1*s* orbital. This process changes a proton into a neutron and decreases the atomic number by one. The mass number stays the same.

$$^{1}_{+1}p + ^{0}_{-1}e \xrightarrow{\text{electron capture}} ^{1}_{0}n$$

A typical nucleus that decays by this process is chromium-51.

$${}^{51}_{24}\text{Cr} + {}^{0}_{-1}e \xrightarrow{\text{electron capture}} {}^{51}_{23}\text{V} + \gamma$$

The final symbol in the equation,  $\gamma$ , indicates the release of **gamma rays.** Many nuclear changes leave a nucleus in an energetic or excited state. When the nucleus stabilizes, it releases energy in the form of gamma rays. **Figure 8** shows a thunderstorm during which gamma rays may also be produced.

#### beta particle

a charged electron emitted during a certain type of radioactive decay, such as beta decay

#### gamma ray

the high-energy photon emitted by a nucleus during fisson and radioactive decay

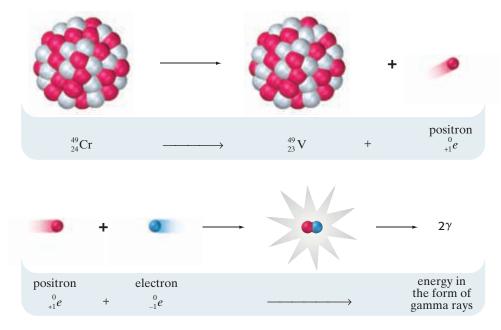
#### Figure 8

Thunderstorms may produce terrestrial gamma-ray flashes (TGFs).



#### Figure 9

Nuclei can release positrons to form new nuclei. Matter is then converted into energy when positrons and electrons collide and are converted into gamma rays.



#### **Gamma Rays Are Also Emitted in Positron Emission**

Some nuclei that have too many protons can become stable by emitting positrons, which are the antiparticles of electrons. The process is similar to electron capture in that a proton is changed into a neutron. However, in *positron emission*, a proton emits a positron.

$$_{+1}^{1}p \xrightarrow{\text{positron emission}} _{0}^{1}n + _{+1}^{0}e$$

Topic Link

Refer to the "Atoms and Moles" chapter for a discussion of electromagnetic waves.

Notice that when a proton changes into a neutron by emitting a positron, the mass number stays the same, but the atomic number decreases by one. The isotope chromium-49 decays by this process, as shown by the model in **Figure 9**.

$$^{49}_{24}\mathrm{Cr} \longrightarrow ^{49}_{23}\mathrm{V} + ^{0}_{+1}e$$

Another example of an unstable nucleus that emits a positron is potassium-38, which changes into argon-38.

$$^{38}_{19}\text{K} \longrightarrow ^{38}_{18}\text{Ar} + ^{0}_{+1}e$$

The positron is the opposite of an electron. Unlike a beta particle, a positron seldom makes it into the surroundings. Instead, the positron usually collides with an electron, its antiparticle. Any time a particle collides with its antiparticle, all of the masses of the two particles are converted entirely into electromagnetic energy or gamma rays. This process is called *annihilation of matter*, which is illustrated in **Figure 9**.

$${}^{0}_{-1}e + {}^{0}_{+1}e \xrightarrow{\text{annihilation}} 2\gamma$$

The gamma rays from electron-positron annihilation have a characteristic wavelength; therefore, these rays can be used to identify nuclei that decay by positron emission. Such gamma rays have been detected coming from the center of the Milky Way galaxy.

Copyright © by Holt, Rinehart and Winston. All rights reserved.

#### **Stabilizing Nuclei by Losing Alpha Particles**

An unstable nucleus that has an N/Z number that is much larger than 1 can decay by emitting an alpha particle. In addition, none of the elements that have atomic numbers greater than 83 and mass numbers greater than 209 have stable isotopes. So, many of these unstable isotopes decay by emitting alpha particles, as well as by electron capture or beta decay. Uranium-238 is one example.

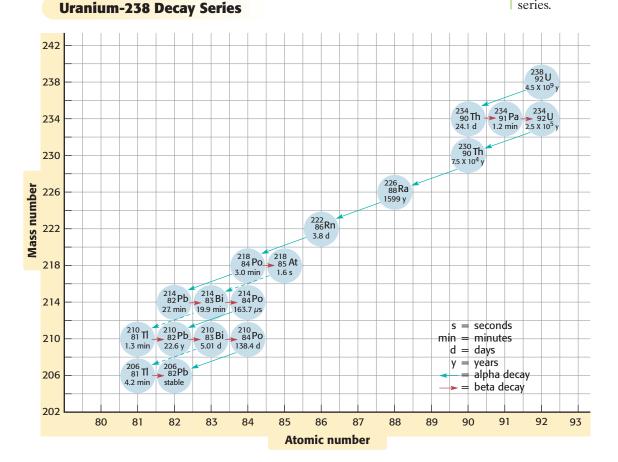
 $^{238}_{92}U \xrightarrow{\text{alpha decay}} ^{234}_{90}\text{Th} + {}^{4}_{2}\text{He}$ 

Notice that the atomic number in the equation decreases by two while the mass number decreases by four. Alpha particles have very low penetrating ability because they are large and soon collide with other matter. Exposure to external sources of alpha radiation is usually harmless. However, if substances that undergo alpha decay are ingested or inhaled, the radiation can be quite damaging to the body's internal organs.

Many heavy nuclei go through a series of reactions called a decay series before they reach a stable state. The decay series for uranium-238 is shown in **Figure 10.** After the  ${}^{238}_{92}$ U nucleus decays to  ${}^{234}_{90}$ Th, the nucleus is still unstable because it has a large *N/Z* number. This nucleus undergoes beta decay to produce  ${}^{234}_{91}$ Pa. By another beta decay,  ${}^{234}_{91}$ Pa changes to  ${}^{234}_{92}$ U. After a number of other decays (taking millions of years), the nucleus finally becomes a stable isotope,  ${}^{206}_{82}$ Pb.

**Figure 10** Uranium-238 decays to lead-206 through a decay series.

Refer to the "Atoms and Moles" chapter for a discussion of alpha particles.







#### **Nuclear Equations Must Be Balanced**

Look back at all of the nuclear equations that have appeared so far in this chapter. Notice that the sum of the mass numbers (superscripts) on one side of the equation always equals the sum of the mass numbers on the other side of the equation. Likewise, the sums of the atomic numbers (subscripts) on each side of the equation are equal. Look at the following nuclear equations, and notice that they balance in terms of both mass and nuclear charge.

 ${}^{238}_{92}U \longrightarrow {}^{234}_{90}Th + {}^{4}_{2}He \ [238 = 234 + 4 \text{ mass balance}] \\ [92 = 90 + 2 \text{ charge balance}]$  ${}^{234}_{90}Th \longrightarrow {}^{234}_{91}Pa + {}^{0}_{-1}e \ [234 = 234 + 0 \text{ mass balance}] \\ [90 = 91 + (-1) \text{ charge balance}]$ 

Remember that whenever the atomic number changes, the identity of the element changes. In the above examples, uranium changes into thorium, and thorium changes into protactinium.

### SKILLS

#### **Balancing Nuclear Equations**

The following rules are helpful for balancing a nuclear equation and for identifying a reactant or a product in a nuclear reaction.

#### 1. Check mass and atomic numbers.

- The total of the mass numbers must be the same on both sides of the equation.
- The total of the atomic numbers must be the same on both sides of the equation. In other words, the nuclear charges must balance.
- If the atomic number of an element changes, the identity of the element also changes.

## 2. Determine how nuclear reactions change mass and atomic numbers.

- If a beta particle,  ${}^{0}_{-1}e$ , is released, the mass number does not change but the atomic number increases by one.
- If a positron,  ${}^{0}_{+1}e$  is released, the mass number does not change but the atomic number decreases by one.
- If a neutron,  ${}_{0}^{1}n$ , is released, the mass number decreases by one and the atomic number does not change.
- Electron capture does not change the mass number but decreases the atomic number by one.
- Emission of an alpha particle, <sup>4</sup><sub>2</sub>He, decreases the mass number by four and decreases the atomic number by two.
- When a positron and an electron collide, energy in the form of gamma rays is generated.

#### SAMPLE PROBLEM A

#### **Balancing a Nuclear Equation**

Identify the product formed when polonium-212 emits an alpha particle.

#### 1 Gather information.

- Check the periodic table to write the symbol for polonium-212:  ${}^{212}_{84}$ Po.
- Write the symbol for an alpha particle:  ${}_{2}^{4}$ He.

#### 2 Plan your work.

• Set up the nuclear equation.

$$^{212}_{84}$$
Po  $\longrightarrow ^{4}_{2}$ He + ?

#### **3** Calculate.

• The sums of the mass numbers must be the same on both sides of the equation: 212 = 4 + A; A = 212 - 4 = 208

$$^{212}_{84}$$
Po  $\longrightarrow ^{4}_{2}$ He +  $^{208}$ ?

• The sums of the atomic numbers must be the same on both sides of the equation: 84 = 2 + Z; Z = 84 - 2 = 82

$$^{212}_{84}\text{Po} \longrightarrow {}^{4}_{2}\text{He} + {}^{208}_{82}?$$

• Check the periodic table to identify the element that has an atomic number of 82, and complete the nuclear equation.

$$^{212}_{84}$$
Po  $\longrightarrow ^{4}_{2}$ He +  $^{208}_{82}$ Pb

#### Verify your results.

 $\overset{218}{\phantom{1}}_{84}\text{Po} \longrightarrow \overset{4}{\phantom{2}}\text{He} + ?$ 

 $2 \xrightarrow{142}_{61} Pm + ? \longrightarrow \xrightarrow{142}_{60} Nd$ 

 $3 \stackrel{253}{_{99}}\text{Es} + {}^{4}_{2}\text{He} \longrightarrow {}^{1}_{0}n + ?$ 

changes into neon-22.

• Emission of an alpha particle does decrease the atomic number by two (from 84 to 82) and does decrease the mass number by four (from 212 to 208).

Write balanced equations for the following nuclear equations.

4 Write the balanced nuclear equation that shows how sodium-22

#### PRACTICE

PROBLEM

#### PRACTICE HINT

Unlike a chemical equation, the elements are usually different on each side of a balanced nuclear equation.



**Nuclear Chemistry** 

#### nuclear fission

the splitting of the nucleus of a large atom into two or more fragments, a process that produces additional neutrons and a lot of energy

#### chain reaction

a reaction in which a change in a single molecule makes many molecules change until a stable compound forms

#### critical mass

the minimum mass of a fissionable isotope that provides the number of neutrons needed to sustain a chain reaction

#### **Nuclear Fission**

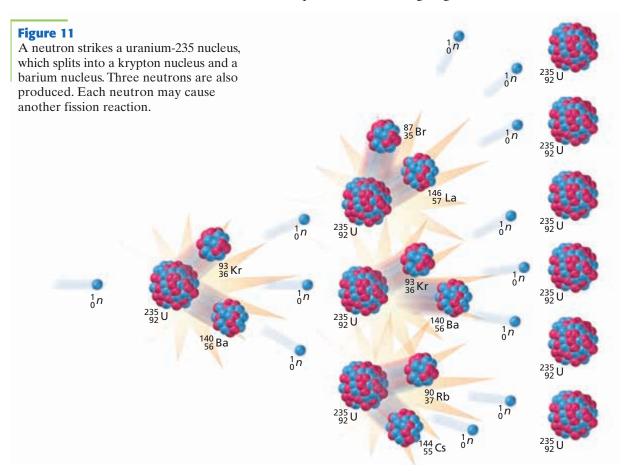
So far, you have learned about one class of nuclear change in which a nucleus decays by adding or losing particles. Another class of nuclear change is called **nuclear fission**. Nuclear fission occurs when a very heavy nucleus splits into two smaller nuclei, each more stable than the original nucleus. Some nuclei undergo fission without added energy. A very small fraction of naturally occurring uranium nuclei is of the isotope  $^{235}_{92}$ U, which undergoes spontaneous fission. However, most fission reactions happen artificially by bombarding nuclei with neutrons.

**Figure 11** shows what happens when an atom of uranium-235 is bombarded with a neutron. The following equation represents the first reaction shown in **Figure 11**.

$$^{235}_{92}U + ^{1}_{0}n \xrightarrow{\text{nuclear fission}} ^{33}_{36}\text{Kr} + ^{140}_{56}\text{Ba} + 3 ^{1}_{0}n$$

Notice that the products include Kr-93, Ba-140, and three neutrons.

As shown in **Figure 11**, each of the three neutrons emitted by the fission of one nucleus can cause the fission of another uranium-235 nucleus. Again, more neutrons are emitted. These reactions continue one after another as long as enough uranium-235 remains. This process is called a **chain reaction**. One characteristic of a chain reaction is that the particle that starts the reaction, in this case a neutron, is also produced from the reaction. A minimum quantity of radioactive material, called **critical mass**, is needed to keep a chain reaction going.



#### **Chain Reactions Occur in Nuclear Reactors**

Fission reactions can produce a large amount of energy. For example, the fission of 1 g of uranium-235 generates as much energy as the combustion of 2700 kg of coal. Fission reactions are used to generate electrical energy in nuclear power plants. Uranium-235 and plutonium-239 are the main radioactive isotopes used in these reactors.

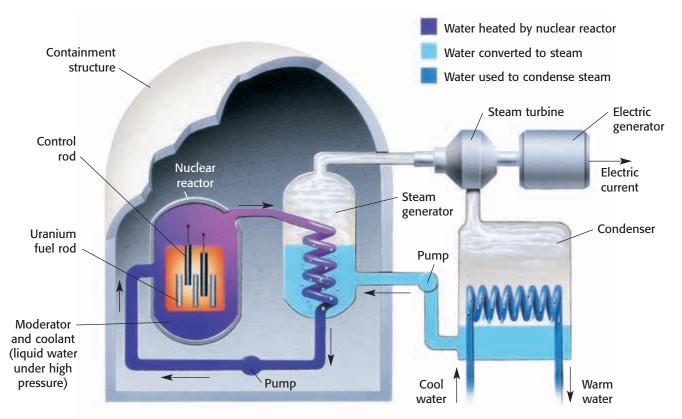
In a nuclear reactor, represented in **Figure 12**, the fuel rods are surrounded by a moderator. The moderator is a substance that slows down neutrons. Control rods are used to adjust the rate of the chain reactions. These rods absorb some of the free neutrons produced by fission. Moving these rods into and out of the reactor can control the number of neutrons that are available to continue the chain reaction. Chain reactions that occur in reactors can be very dangerous if they are not controlled. An example of the danger that nuclear reactors can create is the accident that happened at the Chernobyl reactor in the Ukraine in 1986. This accident occurred when technicians briefly removed most of the reactor's control rods during a safety test. However, most nuclear reactors have mechanisms that can prevent most accidents.

As shown in **Figure 12**, water is heated by the energy released from the controlled fission of U-235 and changed into steam. The steam drives a turbine to produce electrical energy. The steam then passes into a condenser and is cooled by a river or lake's water. Notice that water heated by the reactor or changed into steam is isolated. Only water used to condense the steam is gotten from and is returned to the environment.




#### Figure 12

This model shows a pressurized, light-water nuclear reactor, the type most often used to generate electrical energy in the United States. Note that each of the three water systems is isolated from the others for safety reasons.



#### Figure 13

In the stars of this galaxy, four hydrogen nuclei fuse to form a single  ${}_{2}^{4}$ He nucleus.



#### **Nuclear Fusion**

**Nuclear fusion,** which is when small nuclei combine, or fuse, to form a larger, more stable nucleus, is still another type of nuclear change. The new nucleus has a higher binding energy per nucleon than each of the smaller nuclei does, and energy is released as the new nucleus forms. In fact, fusion releases greater amounts of energy than fission for the same mass of starting material. Fusion is the process by which stars, including our sun, generate energy. In the sun, the net reaction involves four hydrogen nuclei fusing to form a single  ${}_{2}^{4}$ He nucleus.

$$4_1^1 \text{H} \longrightarrow {}^4_2 \text{He} + 2_{+1}^{0} e$$

The reaction above is a net reaction. Very high temperatures are required to bring the nuclei together. The temperature of the sun's core, where some of the fusion reactions occur, is about  $1.5 \times 10^{7}$ °C. When the hydrogen nuclei are fused, some mass is converted to energy.

#### **Fusion Reactions Are Hard to Maintain**

Scientists are investigating ways to control fusion reactions so that they may be used for both energy generation and research. One problem is that starting a fusion reaction takes a lot of energy. So far, researchers need just as much energy to start a fusion reaction as is released by the reaction. As a result, fusion is not a practical source of energy.

Another challenge is finding a suitable place for a fusion reaction. In fusion reactions, the reactants are in the form of a plasma, a random mixture of positive nuclei and electrons. Because no form of solid matter can withstand the tremendous temperatures required for fusion to occur, this plasma is hard to contain. Scientists currently use extremely strong magnetic fields to suspend the charged plasma particles. In this way, the plasma can be kept from contacting the container walls. Scientists have also experimented with high-powered laser light to start the fusion process.

#### nuclear fusion

the combination of the nuclei of small atoms to form a larger nucleus, a process that releases energy





Refer to the "Periodic Table" chapter for a discussion of nuclear fusion.

#### **Nuclear Energy and Waste**

The United States depends on nuclear power to generate electrical energy. In fact, about 100 nuclear reactors generate 20% of electrical energy needs in the United States. Nuclear power also generates waste like many other sources of energy, such as fossil fuels. Nuclear waste is "spent fuel" that can no longer be used to create energy. But this material is still radioactive and dangerous and must be disposed of with care.

Nuclear waste is often stored in "spent-fuel pools" that cover the spent fuel with at least 6 m of water. This amount of water prevents radiation from the waste from harming people. Nuclear waste can also be stored in a tightly sealed steel container. These containers have inert gases that surround the waste. These containers can also be surrounded by steel or concrete. Most of the nuclear waste that is put into a container has first been put in a spent-fuel pool to cool for about one year.

Some isotopes from the spent fuel can be extracted and used again as reactor fuel. However, this process is not currently done on a large scale in the United States.

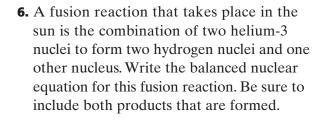


#### **UNDERSTANDING KEY IDEAS**

- **1.** What is the name of a high-energy electron that is emitted from an unstable nucleus?
- **2.** How are nuclear fission and nuclear fusion similar? How are they different?
- **3.** Describe what happens when a positron and an electron collide.
- **4.** How is critical mass related to a chain reaction?

#### **PRACTICE PROBLEMS**

- **5.** Write the balanced equations for the following nuclear reactions.
  - **a.** Uranium-233 undergoes alpha decay.
  - **b.** Copper-66 undergoes beta decay.
  - **c.** Beryllium-9 and an alpha particle combine to form carbon-13. The carbon-13 nucleus then emits a neutron.
  - **d.** Uranium-238 absorbs a neutron. The product then undergoes successive beta emissions to become plutonium-239.



#### **CRITICAL THINKING**

- **7.** In electron capture, why is the electron that is absorbed by the nucleus usually taken from the 1*s* orbital?
- **8.** Can annihilation of matter occur between a positron and a neutron? Explain your answer.
- **9.** Why do the nuclear reactions in a decay series eventually stop?
- **10.** Cobalt-59 is bombarded with neutrons to produce cobalt-60, which is then used to treat certain cancers. The nuclear equation for this reaction shows the gamma rays that are released when cobalt-60 is produced.

$${}^{59}_{27}\text{Co} + {}^{1}_{0}n \longrightarrow {}^{60}_{27}\text{Co} + \gamma$$

Is this an example of a nuclear change that involves the creation of a nucleus of another element? Explain your answer.

C internet connect www.scilinks.org Topic: Nuclear Energy SciLinks code: HW4084 SCINKS. Maintained by the Maintained by the Maintained by the

#### S E C T I O N



# **Uses of Nuclear Chemistry**

**Key Terms** 

half-life

#### **OBJECTIVES**

- **Define** the half-life of a radioactive nuclide, and explain how it can be used to determine an object's age.
  - Describe some of the uses of nuclear chemistry.
- **Compare** acute and chronic exposures to radiation.

#### **Half-Life**

The start-up activity for this chapter involved shaking pennies and then removing those that landed heads up after they were poured out of the cup. Each time you repeated this step, you should have found that about half the pennies were removed. Therefore, if you started with 100 pennies, about 50 should have been removed after the first shake. After the second shake, about 25 should have been removed, and so on. So, half of the amount of pennies remained after each step. This process is similar to what happens to radioactive materials that undergo nuclear decay. A radioactive sample decays at a constant rate. This rate of decay is measured in terms of its **half-life**.

#### **Constant Rates of Decay Are Key to Radioactive Dating**

The half-life of a radioactive isotope is a constant value and is not influenced by any external conditions, such as temperature and pressure. The use of radioactive isotopes to determine the age of an object, such as the one shown in **Figure 14**, is called *radioactive dating*. The radioactive isotope carbon-14 is often used in radioactive dating.

Nearly all of the carbon on Earth is present as the stable isotope carbon-12. A very small percentage of the carbon in Earth's crust is carbon-14. Carbon-14 undergoes decay to form nitrogen-14. Because carbon-12 and carbon-14 have the same electron configuration, they react chemically in the same way. Both of these carbon isotopes are in carbon dioxide, which is used by plants in photosynthesis.

As a result, all animals that eat plants contain the same ratio of carbon-14 to carbon-12 as the plants do. Other animals eat those animals, and so on up the food chain. So all animals and plants have the same ratio of carbon-14 to carbon-12 throughout their lives. Any carbon-14 that decays while the organism is alive is replaced through photosynthesis or eating. But when a plant or animal dies, it stops taking in carbon-containing substances, so the carbon-14 that decays is not replaced.

#### half-life

the time required for half of a sample of a radioactive substance to disintegrate by radioactive decay or natural processes

#### Figure 14

Using radioactive-dating techniques, scientists determined this Egyptian cat was made between 950–342 BCE.



TABLE 2         Half-Lives of Some Radioactive Isotopes					
Isotope	Half-life	Radiation emitted	Isotope formed		
Carbon-14	$5.715 \times 10^3 \text{ y}$	β <sup>-</sup> , γ	nitrogen-14		
Iodine-131	8.02 days	β <sup>-</sup> , γ	xenon-131		
Potassium-40	$1.28 \times 10^9 \text{ y}$	$\beta^+$ , $\gamma$	argon-40		
Radon-222	3.82 days	α, γ	polonium-218		
Radium-226	$1.60 \times 10^{3} \text{ y}$	α, γ	radon-222		
Thorium-230	$7.54 \times 10^4 \text{ y}$	α, γ	radium-226		
Thorium-234	24.10 days	β <sup>-</sup> , γ	protactinium-234		
Uranium-235	$7.04 \times 10^8 \text{ y}$	α, γ	thorium-231		
Uranium-238	$4.47 \times 10^9 \text{ y}$	α, γ	thorium-234		
Plutonium-239	$2.41 \times 10^4 \text{ y}$	α, γ	uranium-235		



**Table 2** shows that the half-life of carbon-14 is 5715 years. After that interval, only half of the original amount of carbon-14 will remain. In another 5715 years, half of the remaining carbon-14 atoms will have decayed and leave one-fourth of the original amount.

Once amounts of carbon-12 and carbon-14 are measured in an object, the ratio of carbon-14 to carbon-12 is compared with the ratio of these isotopes in a sample of similar material whose age is known. Using radioactive dating, with carbon-14, scientists can estimate the age of the object.

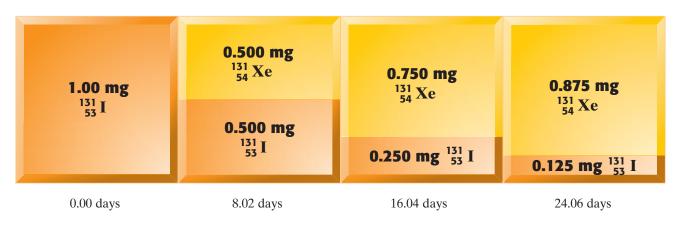
A frozen body that was found in 1991 in the Alps between Austria and Italy was dated using C-14. The body is known as the Iceman. A small copper ax was found with the Iceman's body, which shows that the Iceman lived during the Age of copper (4000 to 2200 BCE). Radioactive dating with C-14 revealed that the Iceman lived between 3500 and 3000 BCE and is the oldest prehistoric human found in Europe.

Generally, the more unstable a nuclide is, the shorter its half-life is and the faster it decays. **Figure 15** shows the radioactive decay of iodine-131, which is a very unstable isotope that has a short half-life.



#### Figure 15

The radioactive isotope  ${}^{131}_{53}$ I has a half-life of 8.02 days. In each successive 8.02-day period, half the atoms of  ${}^{131}_{53}$ I in the original sample decay to  ${}^{131}_{54}$ Xe.



#### SAMPLE PROBLEM B

#### **Determining the Age of an Artifact or Sample**

An ancient artifact is found to have a ratio of carbon-14 to carbon-12 that is one-eighth of the ratio of carbon-14 to carbon-12 found in a similar object today. How old is this artifact?

#### 1 Gather information.

- The half-life of carbon-14 is 5715 years.
- The artifact has a ratio of carbon-14 to carbon-12 that is one-eighth of the ratio of carbon-14 to carbon-12 found in a modern-day object.

#### 2 Plan your work.

- First, determine the number of half-lives that the carbon-14 in the artifact has undergone.
- Next, find the age of the artifact by multiplying the number of half-lives by 5715 y.

#### **3** Calculate.

• For an artifact to have one-eighth of the ratio of carbon-14 to carbon-12 found in a modern-day object, three half-lives must have passed.

$$\frac{1}{8} = \frac{1}{2} \times \frac{1}{2} \times \frac{1}{2}$$

• To find the age of the artifact, multiply the half-life of carbon-14 three times for the three half-lives that have elapsed.

$$3 \times 5715 \text{ y} = 17\ 145 \text{ y}$$

#### **4** Verify your results.

• Start with your answer, and work backward through the solution to be sure you get the information found in the problem.

$$\frac{17\ 145\ y}{3} = 5715\ y$$

#### PRACTICE

- Assuming a half-life of 1599 y, how many years will be needed for the decay of 15/16 of a given amount of radium-226?
- 2 The half-life of radon-222 is 3.824 days. How much time must pass for one-fourth of a given amount of radon to remain?
- The half-life of polonium-218 is 3.0 min. If you start with 16 mg of polonium-218, how much time must pass for only 1.0 mg to remain?

#### PRACTICE HINT

Make a diagram that shows how much of the original sample is left to solve half-life problems.

 $1 \longrightarrow 1/2 \longrightarrow 1/4 \longrightarrow 1/8$  $\longrightarrow 1/16 \longrightarrow 1/32 \longrightarrow \text{etc.}$ 

Each arrow represents one half-life.



#### **Some Isotopes Are Used for Geologic Dating**

By analyzing organic materials in the paints, scientists used carbon-14 to date the cave painting shown in **Figure 16.** Two factors limit dating with carbon-14. The first limitation is that C-14 cannot be used to date objects that are completely composed of materials that were never alive, such as rocks or clay. The second limitation is that after four half-lives, the amount of radioactive C-14 remaining in an object is often too small to give reliable data. Consequently, C-14 is not useful for dating specimens that are more than about 50 000 years old. Anything older must be dated on the basis of a radioactive isotope that has a half-life longer than that of carbon-14. One such isotope is potassium-40.

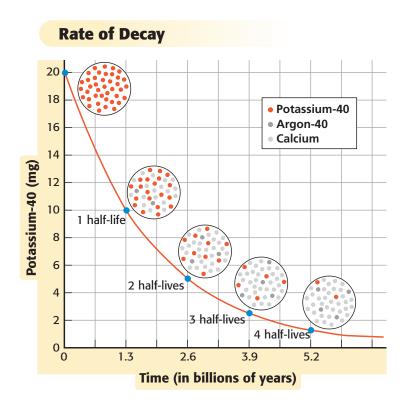
Potassium-40, which has a half-life of 1.28 billion years, represents only about 0.012% of the potassium present in Earth today. Potassium-40 is useful for dating ancient rocks and minerals. Potassium-40 produces two different isotopes in its radioactive decay. About 11% of the potassium-40 in a mineral decays to argon-40 by emitting a positron.

$$^{40}_{19}\mathrm{K} \longrightarrow {}^{40}_{18}\mathrm{Ar} + {}^{0}_{+1}e$$

The argon-40 may remain in the sample. The remaining 89% of the potassium-40 decays to calcium-40 by emitting a beta particle.

$$^{40}_{19}\mathrm{K} \longrightarrow {}^{40}_{20}\mathrm{Ca} + {}^{0}_{-1}e$$

The calcium-40 is not useful for radioactive dating because it cannot be distinguished from other calcium in the rock. The argon-40, however, can be measured. **Figure 17** shows the decay of potassium-40 through four half-lives.





#### Figure 16

Scientists determined that this cave painting at Lascaux, called *Chinese Horse*, was created approximately 13 000 BCE.

#### Figure 17

Potassium-40 decays to argon-40 and calcium-40, but scientists monitor only the ratio of potassium-40 to argon-40 to determine the age of the object.

#### SAMPLE PROBLEM C

#### **Determining the Original Mass of a Sample**

A rock is found to contain 4.3 mg of potassium-40. The rock is dated to be 3.84 billion years old. How much potassium-40 was originally present in this rock?

#### **1** Gather information.

- The rock is 3.84 billion years old and contains 4.3 mg of  $^{40}_{19}$ K.
- The half-life of potassium-40 is 1.28 billion years.

#### 2 Plan your work.

- Find the number of half-lives that the  $^{40}_{19}$ K in the rock has undergone.
- Next, find the mass of the  $^{40}_{19}$ K that was originally in the rock. Double the present amount for every half-life that the isotope has undergone.

#### **3** Calculate.

• Divide the age of the rock by the half-life of the isotope to find the number of half-lives.

 $\frac{3.84 \text{ billion y}}{1.28 \text{ billion y}} = 3 \text{ half-lives have elapsed}$ 

• The mass of the original potassium-40 sample is calculated by doubling 4.3 mg three times.

 $4.3 \text{ mg} \times 2 = 8.6 \text{ mg}$  were present in the rock 1 half-life ago

8.6 mg  $\times$  2 = 17 mg were present in the rock 2 half-lives ago

17 mg  $\times$  2 = 34 mg were present in the rock 3 half-lives ago

#### **4** Verify your results.

After three half-lives, one-eighth of the original  ${}^{40}_{19}$ K remains. So,  $8 \times 4.3 = 34$  mg.

#### PRACTICE



- The half-life of polonium-210 is 138.4 days. How many milligrams of polonium-210 remain after 415.2 days if you start with 2.0 mg of the isotope?
- 2 After 4797 y, how much of an original 0.250 g sample of radium-226 remains? Its half-life is 1599 y.
- The half-life of radium-224 is 3.66 days. What was the original mass of radium-224 if 0.0800 g remains after 7.32 days?

#### **PRACTICE HINT**

Remember to double the amount of radioactive isotope each time you go back one half-life.

#### **Other Uses of Nuclear Chemistry**

Scientists create new elements by using nuclear reactions. But the use of nuclear reactions has extended beyond laboratories. Today, nuclear reactions have become part of our lives. Nuclear reactions that protect your life may be happening in your home.

#### **Smoke Detectors Contain Sources of Alpha Particles**

Smoke detectors depend on nuclear reactions to sound an alarm when a fire starts. Many smoke detectors contain a small amount of americium-241, which decays to form neptunium-237 and alpha particles.

 $^{241}_{95}\text{Am} \longrightarrow ^{237}_{93}\text{Np} + ^{4}_{2}\text{He}$ 

The alpha particles cannot penetrate the plastic cover and can travel only a short distance. When alpha particles travel through the air, they ionize gas molecules in the air, which change the molecules into ions. These ions conduct an electric current. Smoke particles reduce this current when they mix with the ionized molecules. In response, the smoke detector sets off an alarm.

#### **Detecting Art Forgeries with Neutron Activation Analysis**

Nuclear reactions can be used to help museum directors detect whether an artwork, such as the one shown in **Figure 18**, is a fake. The process is called *neutron activation analysis*. A tiny sample from the suspected forgery is placed in a machine. A nuclear reactor in the machine bombards the sample with neutrons. Some of the atoms in the sample absorb neutrons and become radioactive isotopes. These isotopes emit gamma rays as they decay.

Scientists can identify each element in the sample by the characteristic pattern of gamma rays that each element emits.



Figure 18

Neutron activation analysis can be used to determine if this artwork is real. Scientists can then determine the exact proportions of the elements present. This method gives scientists a "fingerprint" of the elements in the sample. If the fingerprint matches materials that were not available when the work was supposedly created, then the artwork is a fake.

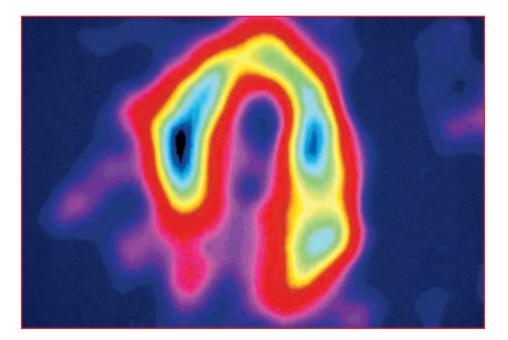
#### **Nuclear Reactions Are Used in Medicine**

The use of nuclear reactions by doctors has grown to the point where a whole field known as nuclear medicine has developed. Nuclear medicine includes the use of nuclear reactions both to diagnose certain conditions and to treat a variety of diseases, especially certain types of cancer.

For years, doctors have used a variety of devices, such as X-ray imaging, to get a view inside a person's body. Nuclear reactions have enabled them to get a much more detailed view of the body. For example, doctors can take a close look at a person's heart by using a thallium stress test. The person is given an intravenous injection of thallium-201, which acts chemically like calcium and collects in the heart muscle. As the thallium-201 decays, low-energy gamma rays are emitted and are detected by a special camera that produces images, such as the one shown in **Figure 19**.


The radioactive isotope most widely used in nuclear medicine is technetium-99, which has a short half-life and emits low-energy gamma rays. This radioactive isotope is used in bone scans. Bone repairs occur when there is a fracture, infection, arthritis, or an invading cancer. Bones that are repairing themselves take in minerals and absorb the technetium at the same time. If an area of bone has an unusual amount of repair, the technetium will gather there. Cameras detect the gamma rays that result from its decay.

Another medical procedure that uses nuclear reactions is called *positron emission tomography* (PET), which is shown in **Figure 20.** PET uses radioactive isotopes that have short half-lives. An unstable isotope that contains too many protons is injected into the person.



#### Figure 19

This image reveals the size of the heart, how well the chambers are pumping, and whether there is any scarring of muscle from previous heart attacks.



As this isotope decays, positrons are emitted. Recall that when a positron collides with an electron, both are annihilated, and two gamma rays are produced. These gamma rays leave the body and are detected by a scanner. A computer converts the images into a detailed three-dimensional picture of the person's organs.

#### **Exposure to Radiation Must Be Checked**

**Table 3** shows how radiation can affect a person's health using the unit *rem*, which expresses the biological effect of an absorbed dose of radiation in humans. People who work with radioactivity wear a film badge to monitor the amount of radiation to which they are exposed. Radioactivity was discovered when sealed photographic plates exposed to radiation became fogged. A film badge works on the same principle. Any darkening of the film indicates that the badge wearer was exposed to radiation, and the degree of darkening indicates the total exposure.

Table 3 Effect of Whole-Body Exposure to a Single Dose of Radiation			
Dose (rem)	Probable effect		
0–25	no observable effect		
25–50	slight decrease in white blood cell count		
50-100	marked decrease in white blood cell count		
100-200	nausea, loss of hair		
200–500	ulcers, internal bleeding		
> 500	death		

#### Figure 20

This person is undergoing a PET scan. The scan will provide information about how well oxygen is being used by the person's brain.

# Table 4Units Usedin Measurements ofRadioactivity

Units	Measurements
Curie (C)	radioactive decay
Becquerel (Bq)	radioactive decay
Roentgens (R)	exposure to ionizing radiation
Rad (rad)	energy absorption caused by ionizing radiation
Rem (rem)	biological effect of the absorbed dose in humans

#### **Single and Repeated Exposures Have Impact**

As shown in **Table 3**, the biological effect of exposure to nuclear radiation can be expressed in rem. Healthcare professionals are advised to limit their exposure to 5 rem per year. This exposure is 1000 times higher than the recommended exposure level for most people, including you. Other units of radiation measurement can be seen in **Table 4**.

People exposed to a single large dose or a few large doses of radiation in a short period of time are said to have experienced an acute radiation exposure. More than 230 people suffered acute radiation sickness and 28 died when a meltdown occurred in 1986 at the Chernobyl nuclear power plant in the Ukraine.

The effects of nuclear radiation on the body can add up over time. Exposure to small doses of radiation over a long period of time can be as dangerous as a single large dose if the total radiation received is equal. Chronic radiation exposure occurs when people get many low doses of radiation over a long period of time. Some scientific studies have shown a correlation between chronic radiation exposure and certain types of cancer.



#### **UNDERSTANDING KEY IDEAS**

- **1.** What is meant by the *half-life* of a radioactive nuclide?
- **2.** Explain how carbon-14 dating is used to determine the age of an object.
- **3.** Why is potassium-40 used to date objects older than 50 000 years old?
- **4.** Identify three practical applications of nuclear chemistry.

#### **PRACTICE PROBLEMS**

- **5.** What fraction of an original sample of a radioactive isotope remains after three half-lives have passed?
- 6. How many half-lives of radon-222 have passed in 11.46 days? If  $5.2 \times 10^{-8}$  g of radon-222 remain in a sealed box after 11.46 days, how much was present in the box initially? Refer to **Table 2.**

- **7.** The half-life of protactinium-234 in its ground state is 6.69 h. What fraction of a given amount remains after 26.76 h?
- **8.** The half-life of thorium-227 is 18.72 days. How many days are required for threefourths of a given amount to decay?

#### **CRITICAL THINKING**

- **9.** Someone tells you that neutron activation analysis can reveal whether a famous painter or a rival living at the same time created a painting. What is wrong with this reasoning?
- **10.** Why are isotopes that have relatively short half-lives the only ones used in medical diagnostic tests?
- **11.** A practical rule is that a radioactive nuclide is essentially gone after 10 half-lives. What percentage of the original radioactive nuclide is left after 10 half-lives? How long will it take for 10 half-lives to pass for plutonium-239? Refer to **Table 2.**

#### HYDROGEN

#### Where Is H?

Earth's crust 0.9 by mass

Universe approximately 93% of all atoms



# Hydrogen Is an Element unto Itself

Hydrogen is a unique element in many respects. Its scarcity on Earth is partially due to the low density of hydrogen gas. The low density permits hydrogen molecules to escape Earth's gravitational pull and drift into space.

Hydrogen does not fit precisely anywhere in the periodic table. It could be placed in Group 1 because it has a single valence electron. But it could also be placed with the halogens in Group 17 because it needs only one electron to get a full outer shell.

#### **Industrial Uses**

- Hydrogen gas is prepared industrially by the thermal decomposition of hydrocarbons, such as natural gas, oil-refinery gas, gasoline, fuel oil, and crude oil.
- Most of the hydrogen gas produced is used for synthesizing ammonia.
- Hydrogen is used in the hydrogenation of unsaturated vegetable oils to make solid fats.
- Liquid hydrogen is a clear, colorless liquid that has a boiling point of -252.87°C, the lowest boiling point of any known liquid other than liquid helium. Because of its low temperature, liquid hydrogen is used to cool superconducting materials.
- Liquid hydrogen is used to fuel rockets, satellites, and spacecrafts.

Hydrogen 1.007 94

**1***s* 

Liquid hydrogen is used as fuel for some rockets.

**Real-World Connection** Nuclear fusion, in which hydrogen atoms form helium atoms, occurs in our sun.

1783: Jacques Charles fills a 1937: The Hindenburg, a 1931: Harold Urey balloon with hydrogen and discovers deuterium. hydrogen-filled dirigible, flies in a basket over the an isotope of explodes during a landing French countryside. hydrogen, in water. in Lakehurst, New Jersey. **A Brief History** 1700 1600 1800 1900 1660: Robert Boyle 1766: Henry Cavendish 1898: James Dewar 1934: Ernest 1996: Scientists at prepares hydrogen prepares a pure samproduces liquid Rutherford. Lawrence Livermore from a reaction ple of hydrogen and hydrogen and devel-Marcus Oliphant, National Laboratory between iron and ops a glass vacuum and Paul Harteck distinguishes it from succeed in making solid, flask to hold it. sulfuric acid. other gases. He names discover tritium. metallic hydrogen. it "inflammable air." internet connect www.scilinks.org Topic : Hydrogen Questions

- 1. Research how hydrogen is used to fuel rockets and spacecrafts.
- **2.** Write a paragraph about stars and fusion.



667

# 18 CHAPTER HIGHLIGHTS

#### **KEY IDEAS**

#### SECTION ONE Atomic Nuclei and Nuclear Stability

- The strong force overcomes the repulsive force between protons to keep a nucleus intact.
- The mass that is converted to energy when nucleons form a nucleus is known as the mass defect.
- If the mass defect is known, the nuclear binding energy can be calculated by using the equation  $E = mc^2$ .
- The ratio of neutrons to protons defines a band of stability that includes the stable nuclei.

#### SECTION TWO Nuclear Change

- Unstable nuclei are radioactive and can emit radiation in the form of alpha particles, beta particles, and gamma rays.
- Unstable nuclei that have large N/Z usually emit beta particles.
- Unstable nuclei that have small N/Z or have too few neutrons can undergo either electron capture or positron emission, emitting gamma rays in the process.
- Large nuclei that have large N/Z frequently emit alpha particles.
- Nuclear equations are balanced in terms of mass and nuclear charge.
- In nuclear fission, a heavy nucleus splits into two smaller nuclei; in nuclear fusion, two or more smaller nuclei combine to form one larger nucleus.
- Nuclear fission reactions that cause other fissions are chain reactions. Chain reactions must be controlled to generate usable energy.

#### SECTION THREE Uses of Nuclear Chemistry

- Half-life is the time required for one half of the mass of a radioactive isotope to decay.
- The half-life of the carbon-14 isotope can be used to date organic material that is up to 50 000 years old. Other radioactive isotopes are used to date older rock and mineral formations.
- Radioactive isotopes have a number of practical applications in industry, medicine, and chemical analysis.

#### **KEY TERMS**

nucleons nuclide strong force mass defect

radioactivity beta particle gamma ray nuclear fission chain reaction critical mass nuclear fusion

half-life

#### KEY SKILLS

**Balancing a Nuclear Equation** Skills Toolkit 1 p. 652 Sample Problem A p. 653 **Determining the Age of an Artifact or Sample** Sample Problem B p. 660 **Determining the Original Mass of a Sample** Sample Problem C p. 662



#### **USING KEY TERMS**

- **1.** What is the energy emitted when a nucleus forms?
- **2.** What is a nucleon?
- **3.** What is the high-energy electromagnetic radiation produced by decaying nuclei?
- **4.** What nuclear reaction happens when two small nuclei combine?
- **5.** Explain the difference between fission and fusion.
- **6.** Name the process that describes an unstable nucleus that emits particles and energy.
- 7. Define critical mass.
- 8. Define *half-life*.
- **9.** What is the combination of neutrons and protons in a nucleus known as?
- **10.** Name two types of nuclear changes.

#### **UNDERSTANDING KEY IDEAS**

#### **Atomic Nuclei and Nuclear Stability**

- 11. Explain how the strong force holds a nucleus together despite the repulsive forces between protons.
- **12.** Describe what happens to unstable nuclei.
- **13. a.** What is the relationship among the number of protons, the number of neutrons, and the stability of the nucleus for small atoms?
  - **b.** What is the relationship among number of protons, the number of neutrons, and the stability of the nucleus for large atoms?

- **14.** What is the relationship between binding energy and the formation of a nucleus from protons and neutrons?
- **15.** What is the relationship between mass defect and binding energy?
- **16.** Why is nuclear stability better indicated by binding energy per nucleon than by total binding energy per nucleus?
- **17.** What is a quark?

#### **Nuclear Change**

- **18.** What is the relationship between an alpha particle and a helium nucleus?
- **19.** Compare the penetrating powers of alpha particles, beta particles, and gamma rays.
- **20.** Is the decay of an unstable isotope into a stable isotope always a one-step process? Explain.
- **21. a.** What role does a neutron serve in starting a nuclear chain reaction and in keeping it going?
  - **b.** Why must neutrons in a chain reaction be controlled?
  - **c.** Why must there be a minimum mass of material in order to sustain a chain reaction?
- **22.** Under what conditions does fusion occur?
- **23.** Why do positron emission and electron capture have the same effect on a nucleus?

#### **Uses of Nuclear Chemistry**

**24.** Explain why nuclei that emit alpha particles, such as americium-241, are safe to use in smoke detectors.

- **25.** How does acute radiation exposure differ from chronic radiation exposure?
- **26.** Why do animals contain the same ratio of carbon-14 to carbon-12 as plants do?
- **27.** What type of radioactive nuclide is injected into a person who is about to undergo a PET scan?
- **28.** Describe how nuclear chemistry can be used to detect an art forgery.
- **29.** What does the unit *rem* describe?

#### PRACTICE PROBLEMS



# Sample Problem A Balancing a Nuclear Equation

- **30.** The decay of uranium-238 results in the spontaneous ejection of an alpha particle. Write the nuclear equation that describes this process.
- **31.** What type of radiation is emitted in the decay described by the following equation?

$$^{43}_{19}\text{K} \longrightarrow ^{43}_{20}\text{Ca} + ?$$

- **32.** When a radon-222 nucleus decays, an alpha particle is emitted. Write the nuclear equation to show what happens when a radon-222 nucleus decays. What is the other product that forms?
- **33.** One radioactive decay series that begins with uranium-235 and ends with lead-207 shows the partial sequence of emissions: alpha, beta, alpha, beta, alpha, alpha, alpha, alpha, beta, beta, and alpha. Write an equation for each reaction in the series.
- **34.** Balance the following nuclear reactions.
  - **a.**  ${}^{239}_{93}\text{Np} \longrightarrow {}^{0}_{-1}e + ?$  **b.**  ${}^{9}_{4}\text{Be} + {}^{4}_{2}\text{He} \longrightarrow ?$ **c.**  ${}^{32}_{15}\text{P} + ? \longrightarrow {}^{33}_{15}\text{P}$

**d.** 
$$^{236}_{92}$$
U  $\longrightarrow ^{94}_{36}$ Kr + ? +  $3^1_0$ n

- **35.** Complete and balance the following nuclear equations:
  - **a.**  $^{187}_{75}\text{Re} + ? \longrightarrow ^{188}_{75}\text{Re} + ^{1}_{1}\text{H}$
  - **b.**  ${}^{9}_{4}\text{Be} + {}^{4}_{2}\text{He} \longrightarrow ? + {}^{1}_{0}n$
  - **c.**  $^{22}_{11}$ Na + ?  $\longrightarrow ^{22}_{10}$ Ne
- **36.** Write the nuclear equation for the release of a positron by  ${}^{117}_{54}$ Xe.

# **Sample Problem B** Determining the Age of an Artifact or Sample

- **37.** Copper-64 is used to study brain tumors. Assume that the original mass of a sample of copper-64 is 26.00 g. After 64 hours, all that remains is 0.8125 g of copper-64. What is the half-life of this radioactive isotope?
- **38.** The half-life of thorium-234 is 24.10 days. How many days until only one-sixteenth of a 52.0 g sample of thorium-234 remains?
- **39.** The half-life of carbon-14 is 5715 y. How long will it be until only half of the carbon-14 in a sample remains?

# **Sample Problem C** Determining the Original Mass of a Sample

- **40.** The half-life of one radon isotope is 3.8 days. If a sample of gas contains 4.38 g of radon-222, how much radon will remain in the sample after 15.2 days?
- **41.** After 4797 y, how much of an original 0.450 g of radium-226 remains? The half-life of radium-226 is 1599 y.
- **42.** The half-life of cobalt-60 is 10.47 min. How many milligrams of Co-60 remain after 104.7 min if you start with 10.0 mg of Co-60?

## **MIXED REVIEW**

**43.** Calculate the neutron-proton ratios for the following nuclides, and determine where they lie in relation to the band of stability.

<b>a.</b> <sup>235</sup> <sub>92</sub> U	<b>c.</b> <sup>56</sup> <sub>26</sub> Fe
16	1.50

**b.**  ${}^{16}_{8}$ O **d.**  ${}^{156}_{60}$ Nd

- **44.** Calculate the binding energy per nucleon of  $^{238}_{92}$ U in joules. The atomic mass of a  $^{238}_{92}$ U nucleus is 238.050 784 amu.
- **45.** The energy released by the formation of a nucleus of  ${}^{56}_{26}$ Fe is  $7.89 \times 10^{-11}$  J. Use Einstein's equation,  $E = mc^2$ , to determine how much mass is lost (in kilograms) in this process.
- **46.** What nuclear process is occuring in the sun shown? Also, write a nuclear reaction that describes this process.



- **47.** The radiation given off by iodine-131 in the form of beta particles is used to treat cancer of the thyroid gland. Write the nuclear equation to describe the decay of an iodine-131 nucleus.
- **48.** The parent nuclide of the thorium decay series is  ${}^{232}_{90}$ Th. The first four decays are as follows: alpha emission, beta emission, beta emission, and alpha emission. Write the nuclear equations for this series of emissions.
- **49.** The half-life of radium-224 is 3.66 days. What was the original mass of radium-224 if 0.0500 g remains after 7.32 days?
- **50.** How many milligrams remain of a 15.0 mg sample of radium-226 after 6396 y? The half-life of this isotope is 1599 y.
- **51.** The mass of a  ${}_{3}^{7}$ Li atom is 7.016 00 amu. Calculate its mass defect.
- **52.** Determine whether each of the following nuclear reactions involves alpha decay, beta decay, positron emission, or electron capture.

- **a.**  ${}^{234}_{90}\text{Th} \longrightarrow {}^{0}_{-1}e + {}^{234}_{91}\text{Pa}$  **b.**  ${}^{238}_{92}\text{U} \longrightarrow {}^{4}_{2}\text{He} + {}^{234}_{90}\text{Th}$ **c.**  ${}^{15}_{8}\text{O} \longrightarrow {}^{0}_{+1}e + {}^{15}_{7}\text{N}$
- **53.** Uranium-238 decays through alpha decay with a half-life of  $4.46 \times 10^9$  y. How long would it take for seven-eighths of a sample of uranium-238 to decay?
- **54.** Write the nuclear equation for the release of an alpha particle by  ${}^{157}_{70}$ Yb.
- **55.** The half-life of iodine-131 is 8.02 days. What percentage of an iodine-131 sample will remain after 40.2 days?
- **56.** The mass of a  $^{20}_{10}$ Ne atom is 19.992 44 amu. Calculate its mass defect.
- **57.** Calculate the nuclear binding energy of one lithium-6 atom. The measured atomic mass of lithium-6 is 6.015 amu.
- **58.** Write the nuclear equation for the release of a beta particle by  ${}^{210}_{82}$ Pb.
- **59.** The half-life of an element *X* is 5.25 y. How many days are required for one-fourth of a given amount of *X* to decay?
- 60. Complete the following nuclear reactions. a.  ${}^{12}_{5}B \rightarrow {}^{12}_{6}C + ?$ b.  ${}^{225}_{89}Ac \rightarrow {}^{221}_{87}Fr + ?$ c.  ${}^{63}_{28}Ni \rightarrow ? + {}^{0}_{-1}e$ d.  ${}^{212}_{83}Bi \rightarrow ? + {}^{4}_{2}He$
- **61.** Actinium-217 decays by releasing an alpha particle. Write an equation for this decay process, and determine what element is formed.
- **62.** Indicate if the following equations represent fission reactions or fusion reactions.
  - **a.**  ${}_{1}^{1}H + {}_{1}^{2}H \longrightarrow {}_{2}^{3}He + \gamma$
  - **b.**  ${}^{1}_{0}n + {}^{235}_{92}U \longrightarrow {}^{146}_{57}La + {}^{87}_{35}Br + {}^{1}_{0}n$
  - **c.**  ${}^{21}_{10}\text{Ne} + {}^{4}_{2}\text{He} \longrightarrow {}^{24}_{12}\text{Mg} + {}^{1}_{0}n$
  - **d.**  ${}^{208}_{82}\text{Pb} + {}^{58}_{26}\text{Fe} \longrightarrow {}^{265}_{108}\text{Hs} + {}^{1}_{0}n$

- **63.** Predict whether the total mass of the 26 protons and neutrons that make up the iron nucleus will be more, less, or equal to 55.845 amu, the mass of an iron atom from the periodic table. If it is not equal, explain why not.
- **64.** A sample of francium-212 will decay to onesixteenth its original amount after 80 min. What is the half-life of francium-212?
- **65.** Identify which of the four common types of nuclear radiation (beta, neutron, alpha, or gamma) correspond to the following descriptions:
  - **a.** an electron
  - **b.** uncharged particle
  - c. can be stopped by a piece of paper
  - d. high-energy light
- **66.** Calculate the time required for three-fourths of a sample of cesium-138 to decay given that its half-life is 32.2 min.
- **67.** Calculate that half-life of cesium-135 if seven-eighths of a sample decays in  $6 \times 10^6$  y.
- **68.** An archaeologist discovers a wooden mask whose carbon-14 to carbon-12 ratio is one-sixteenth the ratio measured in a newly fallen tree. How old does the wooden mask seem to be, given this evidence?
- **69.** The half-life of tritium,  ${}_{1}^{3}$ H, is 12.3 y. How long will it take for seven-eighths of the sample to decay?
- **70.** It takes about  $10^6$  y for just half the samarium-149 in nature to decay by alpha-particle emission. Write the decay equation, and find the isotope that is produced by the reaction.
- **71.** Describe some of the similarities and differences between atomic electrons and beta particles.

## **CRITICAL THINKING**

**72.** Medium-mass nuclei have larger binding energies per nucleon than heavier nuclei do. What can you conclude from this fact?

- **73.** Why are elevated temperatures necessary to initiate fusion reactions but not fission reactions?
- **74.** Why is the constant rate of decay of radioactive nuclei so important in radioactive dating?
- **75.** Why would someone working around radioactive waste in a landfill use a radiation monitor instead of a watch to determine when the workday is over? At what point would that person decide to stop working?
- **76.** Explain why charged particles do not penetrate matter deeply.

#### **ALTERNATIVE ASSESSMENTS**

- **77.** Research some important historical findings that have been validated through radioactive dating. Report your findings to the class.
- **78.** Design an experiment that illustrates the concept of half-life.
- **79.** Research and evaluate environmental issues regarding the storage, containment, and disposal of nuclear wastes.
- **80.** Suppose you are an energy consultant who has been asked to evaluate a proposal to build a power plant in a remote area of the desert. Research the requirements for each of the following types of power plant: nuclear-fission power plant, coal-burning power plant, solar-energy farm. Decide which of these power plants would be best for its surroundings, and write a paragraph supporting your decision.

#### **CONCEPT MAPPING**

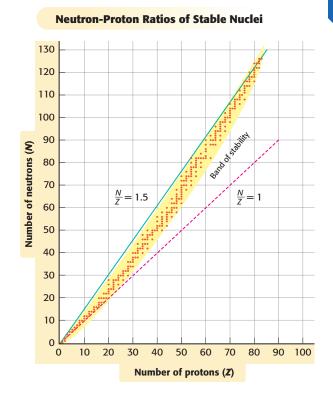


**81.** Use the following terms to complete the concept map below: *critical mass, chain reaction, nuclear fission,* and *nucleon.* 



Study the graph below, and answer the questions that follow. For help in interpreting graphs, see Appendix B, "Study Skills for Chemistry."

- **82.** Do stable nuclei that have *N/Z* numbers approximately equal to 1 have small or large atomic numbers?
- **83.** Do stable nuclei that have *N*/*Z* numbers approximately equal to 1.5 have small or large atomic numbers?
- **84.** Calculate the *N*/*Z* number for a nucleus A that has 70 neutrons and 50 protons.
- **85.** Calculate the *N*/*Z* number for a nucleus B that has 90 neutrons and 60 protons.
- **86.** Does nucleus A or nucleus B have an N/Z number closer to 1.5?



# TECHNOLOGY AND LEARNING

#### **87. Graphing Calculator**

# Calculating the Amount of Radioactive Material

The graphing calculator can run a program that graphs the relationship between the amount of radioactive material and elapsed time. Given the half-life of the radioactive material and the initial amount of material in grams, you will graph the relationship between the amount of radioactive material and the elapsed time. Then, with the elapsed time, you will trace the graph to calculate the amount of radioactive material.

**Go to Appendix C.** If you are using a TI-83 Plus, you can download the program **RADIOACT** and run the application as directed. If you are using another calculator, your teacher will provide you with keystrokes and data sets to use. After you have run the program, answer these questions.

- **a.** Determine the amount of neptunium-235 left after 2.0 years, given the half-life of neptunium-235 is 1.08 years and the initial amount was 8.00 g.
- **b.** Determine the amount of neptunium-235 left after 5.0 years, given the half-life of neptunium-235 is 1.08 years and the initial amount was 8.00 g.
- **c.** Determine the amount of uranium-232 left after 100 years, given the half-life of uranium-232 is 69 years and the initial amount was 10.0 g.

# **STANDARDIZED TEST PREP**



# UNDERSTANDING CONCEPTS

#### Directions (1-3): For each question, write on a separate sheet of paper the letter of the correct answer.



Which of the following changes occurs when a nucleus is formed?

- **A.** Mass is gained.
- **B.** Energy is absorbed.
- **C.** Mass is converted to energy.
- **D.** Electrons and protons combine to form neutrons.

Why doesn't the electrical repulsion between protons cause all nuclei larger than hydrogen to break apart?

- **F.** The atom's electrons neutralize the charge on the protons.
- **G.** The protons are separated by enough distance to withstand the repulsive force.
- H. All nuclei do break apart but most have a long enough half-life so it is not detected.
- I. The protons and neutrons are held together by a force that is stronger than the repulsion.

3 When an atom emits a beta particle, how does its mass change?

A.	-4	С.	0
B.	-1	D.	+1

#### Directions (4-6): For each question, write a short response.



4 Use binding energy to explain why lighter elements, such as hydrogen and helium, are much more likely than heavier elements to undergo nuclear fusion.

A sample of strontium-90 is found to have decayed to one-eighth its original amount after 87.3 years. What is its half-life?

6 Explain the function of control rods in a nuclear reactor.

# **READING SKILLS**

Directions (7–9): Read the passage below. Then answer the questions.

Radioactive isotopes are often used as "tracers" to follow the path of an element through a chemical reaction. For example, using radiotracers chemists have determined that the oxygen atoms in  $O_2$  that are produced by a green plant during photosynthesis come from the oxygen in water and not the oxygen in carbon dioxide.

7

Which of the following is a reason that radioactive isotopes can be used as radiotracers to monitor reactions?

- **F.** The chemical reactions of radioisotopes are different from those of other isotopes.
- G. Molecules containing radioisotopes can easily separate from molecules through chemical separation techniques.
- **H.** Radioisotopes are expensive to isolate from nature or to produce.
- I. Radiation can pass through cell walls and other materials, so it can be monitored in plant and animal tissues.

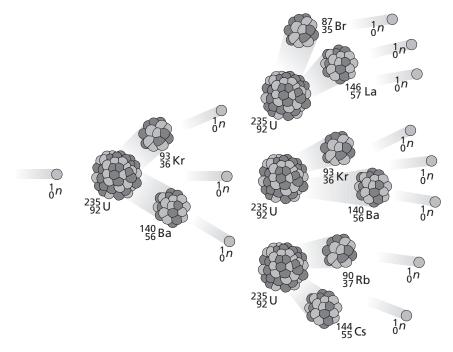
8 How could you design an experiment to determine which molecule is the source of the oxygen produced by photosynthesis?

9 Why would scientists want to determine which molecule contributes the oxygen atoms that form oxygen molecules during photosynthesis?

### **INTERPRETING GRAPHICS**

*Directions (10–12):* For *each* question below, record the correct answer on a separate sheet of paper.

The diagram below shows what happens when a neutron strikes a uranium-235 nucleus. Use it to answer questions 10 through 12.



- 10 The chain reaction shown here generates a large amount of energy. What is the source of the energy produced?
  - **A.** destruction of neutrons
  - **B.** lost mass that is converted to energy
  - C. electrical repulsion between the nuclei produced by fission
  - **D.** decrease in binding energy per nucleon as the uranium nucleus breaks apart
- Which of the following is a way to control this nuclear chain reaction?F. Add an element, such as cadmium, that absorbs neutrons.
  - **G.** Enclose the critical mass of uranium inside a container made of a dense metal such as lead.
  - **H.** Increase the concentration of the reaction products to shift the equilibrium toward the reactants.
  - **I.** Compress the uranium into a very small volume so that most of the neutrons escape without hitting a nucleus.
- Write a balanced equation for the nuclear reaction that produces krypton-93 and barium-140 from uranium-235.



Test questions may not be arranged in order of increasing difficulty. If you are unable to answer a question, mark it and move on to another question.



#### CHAPTER



# CARBON AND ORGANIC COMPOUNDS

Tomatoes contain many compounds of carbon, including some that have properties that help people stay healthy. Two of these compounds are lycopene and beta-carotene. Lycopene gives tomatoes their red color and is believed to help prevent heart disease and some forms of cancer. In the human body, beta-carotene is converted to vitamin A, an essential nutrient.

Like the vine that supports the tomatoes in this picture, carbon forms the backbone for the chemicals that make up living organisms. In this chapter, you will learn about the nature of carbon and its many compounds.

# START-UPACTIVITY

# **Testing Plastics**

#### **PROCEDURE**

- **1.** Examine **two plastic samples** with a **magnifying lens** to look for any structural differences.
- **2.** To test the rigidity of each sample, try to bend both pieces.
- **3.** To test the hardness of each sample, press into each sample with your fingernail and try to make a permanent mark.
- 4. To test the strength of each sample, try tearing each plastic piece.

#### **ANALYSIS**

- 1. Which plastic sample would you use to hold liquids?
- **2.** What physical differences did you observe between the two samples?
- **3.** Why do you think most communities recycle only one of these plastics?

# **Pre-Reading Questions**

- How many covalent bonds can a carbon atom form?
- 2 How does the structure of a compound affect its chemical reactivity?
- 3 What are two possible ways to show the structure of CH<sub>4</sub>?



#### **SECTION 1**

**Compounds of Carbon** 

#### **SECTION 2**

Names and Structures of Organic Compounds

# SECTION 3 Organic Reactions



#### S E C T I O N

# Compounds of Carbon

#### **Key Terms**

- hydrocarbon
- alkane
- alkene
- alkyne
- aromatic hydrocarbon
- functional group
- isomer




#### **O**BJECTIVES


- **Explain** the unique properties of carbon that make the formation of organic molecules possible.
- **Relate** the structures of diamond, graphite, and other allotropes of carbon to their properties.
- **Describe** the nature of the bonds formed by carbon in alkanes, alkenes, alkynes, aromatic compounds, and cyclic compounds.
- **Classify** organic compounds such as alcohols, esters, and ketones by their functional groups.
- **Explain** how the structural difference between isomers is related to the difference in their properties.

## **Properties of Carbon**

The water bottle shown in **Figure 1** is made of a strong but flexible plastic. These properties result from the bonds formed by the carbon atoms that make up the plastic. Carbon atoms nearly always form covalent bonds. Three factors make the bonds that carbon atoms form with each other unique.

First, even a single covalent bond between two carbon atoms is quite strong. In contrast, the single covalent bond that forms between two oxygen atoms, such as in hydrogen peroxide (HO—OH), is so weak that this compound decomposes at room temperature. Second, carbon compounds are not extremely reactive under ordinary conditions. Butane,  $C_4H_{10}$ , is stable in air, but tetrasilane,  $Si_4H_{10}$ , catches fire spontaneously in air. Third, because carbon can form up to four single covalent bonds, a wide variety of compounds is possible.






a Diamond is a carbon allotrope in

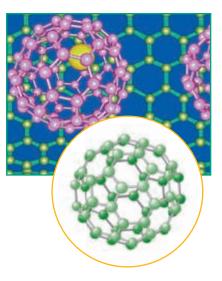
which the atoms are densely packed

in a tetrahedral arrangement.

Figure 2



**b** Graphite is a carbon allotrope in which the atoms form separate layers that can slide past one another.



**c** Buckminsterfullerene is a carbon allotrope in which 60 carbon atoms form a sphere.

#### **Carbon Exists in Different Allotropes**

As an element, carbon atoms can form different bonding arrangements, or *allotropes*. Three carbon allotropes are illustrated in **Figure 2.** As shown in **Figure 2a**, a diamond contains an enormous number of carbon atoms that form an extremely strong, tetrahedral network, which makes diamond the hardest known substance.

In contrast, graphite, another allotrope of carbon, is very soft. As illustrated in **Figure 2b**, the carbon atoms in graphite are bonded in a hexagonal pattern and lie in planes. The covalent bonds in each plane are very strong. However, weaker forces hold the planes together so that the planes can slip past each other. The sliding layers make graphite useful as a lubricant and as pencil lead. As you write with a pencil, the graphite layers slide apart, leaving a trail of graphite on the paper.

#### **Other Carbon Allotropes Include Fullerenes and Nanotubes**

In the mid-1980s, another type of carbon allotrope, the fullerene, was discovered. As illustrated in **Figure 2c**, fullerenes consist of near-spherical cages of carbon atoms. The most stable of these structures is  $C_{60}$ , which is formed by 60 carbon atoms arranged in interconnecting rings. The discoverers of these allotropes named  $C_{60}$  *buckminsterfullerene* in honor of the architect and designer Buckminster Fuller, whose geodesic domes had a similar shape. These allotropes can be found in the soot that forms when carbon-containing materials burn with limited oxygen.

In 1991, yet another carbon allotrope was discovered. Hexagons of carbon atoms were made to form a hollow cylinder known as a *nanotube*. A nanotube has a diameter about 10 000 times smaller than a human hair. Despite its thinness, a single nanotube is between 10 and 100 times stronger than steel by weight. Scientists are currently experimenting to find ways in technology and industry to use the unique properties of nanotubes.





# **Organic Compounds**

Most compounds of carbon are referred to as organic compounds. Organic compounds contain carbon, of course, and most also contain atoms of hydrogen.

In addition to hydrogen, many other elements can bond to carbon. These elements include oxygen, nitrogen, sulfur, phosphorus, and the halogens. These bonded atoms are found in the different types of organic compounds found in living things, including proteins, carbohydrates, lipids (fats), and nucleic acids. In addition, these atoms are used to make a wide variety of synthetic organic compounds including plastics, fabrics, rubber, and pharmaceutical drugs. Figure 3 shows examples of some natural and synthetic organic compounds.


More than 12 million organic compounds are known, and thousands of new ones are discovered or synthesized each year. There are more known compounds of carbon than compounds of all the other elements combined. To make the study of these many organic compounds easier, chemists group those with similar characteristics. The simplest class of organic compounds are those that contain only carbon and hydrogen and are known as **hydrocarbons.** Hydrocarbons can be classified into three categories based on the type of bonding between the carbon atoms.

#### hydrocarbon

an organic compound composed only of carbon and hydrogen

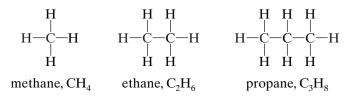
#### **Figure 3**

**a** This shirt and the paper are both made of cellulose. Cellulose is made from chains of glucose molecules.



#### **Alkanes Are the Simplest Hydrocarbons**

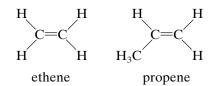
The simplest hydrocarbons, **alkanes**, have carbon atoms that are connected only by single bonds. Three examples include methane, ethane, and propane. The structural formulas for each of these alkanes are drawn as follows.



If you examine the structural formulas for these three alkanes, you will notice that each member of the series differs from the one before by one carbon atom and two hydrogen atoms. This difference is more obvious when you compare the molecular formulas of each compound. The molecular formulas of the alkanes fit the general formula  $C_n H_{2n+2}$ , where n represents the number of carbon atoms. If the alkane contains 30 carbon atoms, then its formula is  $C_{30}H_{62}$ .

#### **Many Hydrocarbons Have Multiple Bonds**

The second class of hydrocarbons is the **alkenes**, which contain at least one double bond between two carbon atoms. The structural formulas for two alkenes are drawn as follows.



Because alkenes with one double bond have twice as many hydrogen atoms as carbon atoms, their general formula is written  $C_n H_{2n}$ .

The third class of hydrocarbons is the **alkynes**, which contain at least one triple bond between two carbon atoms. The simplest alkyne is ethyne,  $C_2H_2$ , which is shown in Figure 4. The general formula for an alkyne with one triple bond is  $C_n H_{2n-2}$ .

#### alkane

a hydrocarbon characterized by a straight or branched carbon chain that contains only single bonds



#### alkene

a hydrocarbon that contains one or more double bonds

#### alkyne

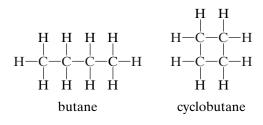
a hydrocarbon that contains one or more triple bonds



Ethyne, commonly called acetylene, is one of the very few alkynes that are of practical importance. This welder is using an acetylene torch.

#### **Carbon Atoms Can Form Rings**

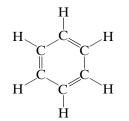
Carbon atoms that form covalent bonds with one another can be arranged in a straight line or in a ring structure. They can also be branched. For example, 4 carbon atoms and 10 hydrogen atoms can be arranged to form butane,  $C_4H_{10}$ , which has a linear structure. Four carbon atoms can also form a compound called cyclobutane,  $C_4H_8$ , which has a ring structure.



Notice that the prefix *cyclo*- is added to the name of the alkane to indicate that it has a ring structure.

#### **Benzene Is an Important Ring Compound**

A most important organic ring compound is the hydrocarbon benzene,  $C_6H_6$ . Benzene is the simplest member of a class of organic compounds known as **aromatic hydrocarbons.** These compounds have a variety of practical uses from insecticides to artificial flavorings. Benzene can be drawn as a six-carbon ring with three double bonds, as shown below.



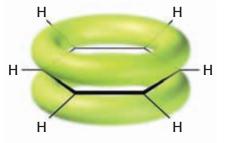
However, experiments show that all the carbon-carbon bonds in benzene are the same. In other words, benzene is a molecule with resonance structures. **Figure 5** illustrates how the electron orbitals in benzene overlap to form continuous molecular orbitals known as delocalized clouds. The following structural formula is often used to show the ring structure of benzene.



The hexagon represents the six carbon atoms, while the circle represents the delocalized electron clouds. The hydrogen atoms are not shown in this simplified structural formula.



Electron orbitals in benzene overlap to form continuous orbitals that allow the delocalized electrons to spread uniformly over the entire ring.



#### aromatic hydrocarbon

a member of the class of hydrocarbons (of which benzene is the first member) that consists of assemblages of cyclic conjugated carbon atoms and that is characterized by large resonance energies

#### Topic Link

Refer to the "Covalent Compounds" chapter for a discussion of resonance structures.



# **Other Organic Compounds**

Hydrocarbons are only one class of organic compounds. The other classes of organic compounds include other atoms such as oxygen, nitrogen, sulfur, phosphorus, and the halogens along with carbon (and usually hydrogen).

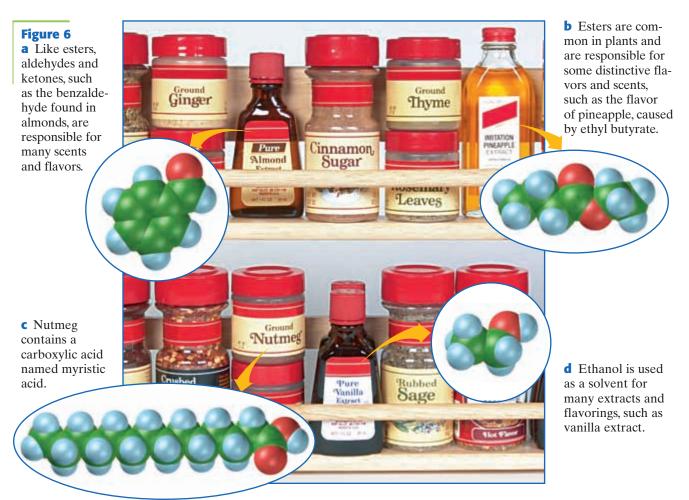
Less than 200 years ago, scientists believed that organic compounds could be made only by living things. The word *organic* that is used to describe these compounds comes from this belief. Then in 1828 a German chemist named Friedrich Wöhler synthesized urea, an organic compound, from inorganic substances.

#### **Many Compounds Contain Functional Groups**

Like most organic compounds, urea contains a group of atoms that is responsible for its chemical properties. Such a group of atoms is known as a **functional group.** Many common organic functional groups can be seen in **Figure 6.** Because single bonds between carbon atoms are rarely involved in most chemical reactions, functional groups, which contain bonds between carbon atoms and atoms of other elements, are often responsible for how an organic compound reacts. Organic compounds are commonly classified by the functional groups they contain. **Table 1** on the next page provides an overview of some common classes of organic compounds and their functional groups.

#### functional group

the portion of a molecule that is active in a chemical reaction and that determines the properties of many organic compounds



# Table 1 Classes of Organic Compounds

Class	Functional group	Example	Use
Alcohol	-OH	H OHH H—C—C—C—H H H H 2-propanol	disinfectant
Aldehyde	о —С—Н	O U C H benzaldehyde	almond flavor
Halide	—F, Cl, Br, I	Cl F-C-Cl Cl trichlorofluoromethane (Freon-11)	refrigerant
Amine		$H_{3}C$ $H_{3}C$ $H_{3}C$ $H_{3}C$ $H_{3}C$ $H_{3}C$ $C$ $C$ $C$ $C$ $C$ $C$ $C$ $C$ $C$	beverage ingredient
Carboxylic acid	О Ш —С—ОН	$\begin{array}{ccccccccccccc} H & H & H & H & H & H & H & H & H & H $	soap-making ingredient
Ester	0    -C-O-	H H H O H H 	perfume ingredient
Ether	-0	$O$ $CH_3$ methyl phenyl ether (anisole)	perfume ingredient
Ketone	O —C—	H O H $H - C - C - C - H$ $H - H$ $H - C - C - H$ $H - H$	solvent in nail-polish remover

#### **Functional Groups Determine Properties**

The presence of a functional group in an organic compound causes the compound to have properties that differ greatly from those of the corresponding hydrocarbon. In fact, while molecules of very different sizes with the same functional group will have similar properties, molecules of similar sizes with different functional groups will have very different properties.

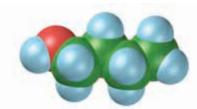
Compare the structural formulas of the molecules shown in Table 2. Notice that each of these molecules consists of four carbon atoms joined to one another by a single bond and arranged in a linear fashion. Notice, however, that each molecule, with the exception of butane, has a different functional group attached to one or more of these carbon atoms. As a result, each molecule has properties that differ greatly from butane.

For example, compare the boiling point of butane with those of the other compounds in Table 2. Butane is a gas at room temperature. Because of the symmetrical arrangement of the atoms, butane is nonpolar. Because the intermolecular forces between butane molecules are weak, butane has very low boiling and melting points and a lower density than the other four-carbon molecules.

Next compare the structural formulas of butane and 1-butanol in Table 2. Notice that the only difference between these two molecules is the presence of the functional group -OH on one of the carbon atoms in 1-butanol. The presence of this functional group causes 1-butanol to exist as a liquid at room temperature with much higher melting and boiling points and a significantly greater density than butane.

Table 2         Comparing Classes of Organic Compounds				
Name	Structural formula	Melting point (°C)	Boiling point (°C)	Density (g/mL)
Butane	$\begin{array}{cccccc} H & H & H & H \\ & &   &   &   &   \\ H - C - C - C - C - C - H \\ &   &   &   \\ H & H & H \end{array}$	-138.4	-0.5	0.5788
1-butanol	$\begin{array}{ccccc} H & H & H & H \\ I &   &   &   &   \\ HO - C - C - C - C - C - H \\ I &   &   &   \\ H & H & H & H \end{array}$	-89.5	117.2	0.8098
Butanoic acid	$\begin{array}{ccccc} {\rm O} \ \ {\rm H} \ \ {\rm H} \ \ {\rm H} \\ {\rm H} \\ {\rm H} {\rm O} {\rm -C} {\rm -C} {\rm -C} {\rm -C} {\rm -H} \\ {\rm I} & {\rm I} \\ {\rm H} & {\rm H} \end{array}$	-4.5	163.5	0.9577
2-butanone	$\begin{array}{ccccc} H & O & H & H \\   & \  & \  &   &   \\ H - C - C - C - C - C - H \\   &   &   \\ H & H & H \end{array}$	-86.3	79.6	0.8054
Diethyl ether	$\begin{array}{ccccc} H & H & H & H & H \\   &   &   &   &   \\ H - C - C - O - O - C - C - H \\   &   &   &   \\ H & H & H & H \end{array}$	-116.2	34.5	0.7138

**Figure 7** Both of these molecules are alcohols. They are isomers of each other because they both have the molecular formula  $C_4H_{10}O$ .



1-butanol



2-methyl-1-propanol (isobutyl alcohol)

#### **Different Isomers Have Different Properties**

Examine the two molecules shown in **Figure 7**. Both have the same molecular formula:  $C_4H_{10}O$ . They differ, however, in the way in which their atoms are arranged. These two molecules are known as **isomers**. Isomers are compounds that have the same formula but differ in their chemical and physical properties because of the difference in the arrangement of their atoms. The greater the structural difference between two isomers, the more significant is the difference in their properties. Because the structural difference between the two isomers shown in **Figure 7** is minor, both molecules have similar boiling points and densities.



#### **UNDERSTANDING KEY IDEAS**

- **1.** List the three factors that make the bonding of carbon atoms unique.
- **2.** What are allotropes?
- **3.** How are alkanes, alkenes, and alkynes similar? How are they different from each other?
- **4.** Draw the simplified representation of the resonance structure for benzene.
- **5.** List four elements other than carbon and hydrogen that can bond to carbon in organic compounds.
- 6. What is an aromatic compound?
- **7.** What is a functional group?
- **8.** What is an isomer? What do two molecules that are isomers of each other have in common?

#### **CRITICAL THINKING**

- **9.** Draw a structural formula for the straightchain hydrocarbon with the molecular formula C<sub>3</sub>H<sub>6</sub>. Is this an alkane, alkene, or alkyne?
- **10.** Can molecules with molecular formulas  $C_4H_{10}$  and  $C_4H_{10}O$  be isomers of one another? Why or why not?
- **11.** Draw a structural formula for an alkyne that contains seven carbon atoms.
- **12.** Draw the structural formulas for two isomers of  $C_4H_{10}$ .
- 13. Why is benzene not considered a cycloalkene even though double bonds exist between the carbon atoms that are arranged in a ring structure?
- **14.** Write the molecular formulas for an alkane, alkene, and alkyne with 5 carbon atoms each. Why are these three hydrocarbons not considered isomers?
- **15.** Draw  $C_4H_6$  as a cycloalkene.

# isomer

one of two or more compounds that have the same chemical composition but different structures

#### S E C T I O N



# Names and Structures of Organic Compounds

#### **Key Terms**

- saturated hydrocarbon
- unsaturated hydrocarbon

#### **OBJECTIVES**

- Name simple hydrocarbons from their structural formulas.
- Name branched hydrocarbons from their structural formulas.
- **Identify** functional groups from a structural formula, and assign names to compounds containing functional groups.
- **Draw** and interpret structural formulas and skeletal structures for common organic compounds.

# **Naming Straight-Chain Hydrocarbons**

Inorganic carbon compounds, such as carbon dioxide, are named by using a system of prefixes and suffixes. Organic compounds have their own naming scheme, which includes prefixes and suffixes that denote the class of organic compound. Learning just a few rules will help you decipher the names of most common organic compounds.

For example, the names of all alkanes end with the suffix *-ane*. The simplest alkane is methane,  $CH_4$ , the main component of natural gas. **Table 3** lists the names and formulas for the first 10 straight-chain alkanes. For alkanes that consist of five or more carbon atoms, the prefix comes from a Latin word that indicates the number of carbon atoms in the chain.

ladie 3 Straight-Chain Alkane Nomenclature			
Number of carbon atoms	Name	Formula	
1	methane	$CH_4$	
2	ethane	CH <sub>3</sub> —CH <sub>3</sub>	
3	propane	CH <sub>3</sub> —CH <sub>2</sub> —CH <sub>3</sub>	
4	butane	CH <sub>3</sub> —CH <sub>2</sub> —CH <sub>2</sub> —CH <sub>3</sub>	
5	pentane	CH <sub>3</sub> —CH <sub>2</sub> —CH <sub>2</sub> —CH <sub>2</sub> —CH <sub>3</sub>	
6	hexane	CH <sub>3</sub> —CH <sub>2</sub> —CH <sub>2</sub> —CH <sub>2</sub> —CH <sub>2</sub> —CH <sub>3</sub>	
7	heptane	CH <sub>3</sub> —CH <sub>2</sub> —CH <sub>2</sub> —CH <sub>2</sub> —CH <sub>2</sub> —CH <sub>2</sub> —CH <sub>3</sub>	
8	octane	CH <sub>3</sub> —CH <sub>2</sub> —CH <sub>2</sub> —CH <sub>2</sub> —CH <sub>2</sub> —CH <sub>2</sub> —CH <sub>2</sub> —CH <sub>3</sub>	
9	nonane	CH <sub>3</sub> —CH <sub>2</sub> —CH <sub>3</sub>	
10	decane	CH <sub>3</sub> -CH <sub>2</sub> -CH <sub>3</sub>	

#### Table 3 Straight-Chain Alkane Nomenclature

#### saturated hydrocarbon

an organic compound formed only by carbon and hydrogen linked by single bonds

#### unsaturated hydrocarbon

a hydrocarbon that has available valence bonds, usually from double or triple bonds with carbon



#### **PREPARING FOR YEAR-END EVALUATIONS**

As you approach the completion of your study of chemistry, you should start preparing for any final exams or standardized tests that you will be taking. The best way to begin is by developing a schedule for the remainder of the school year. Map out a schedule that involves spending more time on topics that you studied early in the course or ones that you found more difficult.

#### Naming Short-Chain Alkenes and Alkynes

The scheme used to name straight-chain hydrocarbons applies to both saturated and unsaturated compounds. A **saturated hydrocarbon** is a hydrocarbon in which each carbon atom forms four single covalent bonds with other atoms. The alkanes are saturated hydrocarbons. An **unsaturated hydrocarbon** is a hydrocarbon in which not all carbon atoms have four single covalent bonds. The alkenes and alkynes are unsaturated hydrocarbons.

The rules for naming an unsaturated hydrocarbon with fewer than four carbon atoms are similar to those for naming alkanes. A two-carbon alkene is named *ethene*, with the suffix *-ene* indicating that the molecule is an alkene. A three-carbon alkyne is named *propyne*, with the suffix *-yne* indicating that the molecule is an alkyne.

#### **Naming Long-Chain Alkenes and Alkynes**

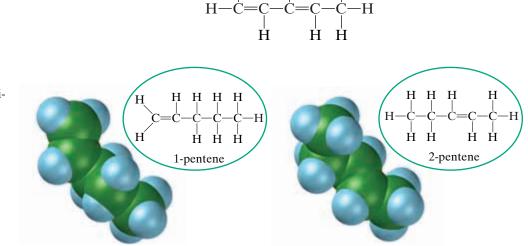
The name for an unsaturated hydrocarbon containing four or more carbon atoms must indicate the position of the double or triple bond within the molecule. First number the carbon atoms in the chain so that the first carbon atom in the double bond has the lowest number. Examine **Figure 8**, which shows structural formulas for two alkenes with five carbon atoms.

The correct name for the alkene shown on the left in **Figure 8** is *1-pentene*. The molecule is correctly numbered from left to right because the first carbon atom with the double bond must have the lowest number. The name *1-pentene* indicates that the double bond is present between the first and second carbon atoms. The alkene shown on the right in **Figure 8** is correctly named *2-pentene*, indicating that the double bond is present between the second and third carbon atoms. Note that 1-pentene and 2-pentene are the only possible pentenes, because 3-pentene would be the same molecule as 2-pentene and the lower numbering is preferred.

If there is more than one multiple bond in a molecule, number the position of each multiple bond, and use a prefix to indicate the number of multiple bonds. For example, the following molecule is called *1,3-pentadiene*. (Note the placement of the prefix *di*-.)

Η

Η



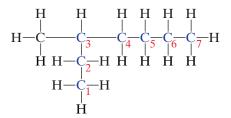
Η

#### Figure 8

Both the names and structural formulas indicate the position of the double bond in each alkene. Notice that you cannot tell from the space-filling models where the double bond is located.

## **Naming Branched Hydrocarbons**

When naming a hydrocarbon that is not a simple straight chain, first determine the number of carbon atoms in the longest chain. It can be named based on the corresponding alkane in **Table 3**. The longest chain may not appear straight in a structural formula, as in the example below.



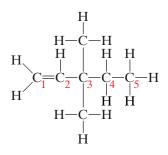
The "parent" chain in the compound shown above contains seven carbon atoms, so it is heptane. Next, number the carbon atoms on the parent chain so that any branches on the chain have the lowest numbers possible.

#### Name the Attached Groups and Indicate Their Positions

In the structural formula above, all the numbered carbon atoms, with one exception, are bonded only to hydrogen atoms. The one exception is the third carbon atom, which has a  $-CH_3$  group attached. This group is known as a *methyl group*, because it is similar to a methane molecule, but with one less hydrogen atom. Because the methyl group is attached to the third carbon, the complete name for this branched alkane is *3-methylheptane*.

You can omit the numbers if there is no possibility of ambiguity. For example, a propane chain can have a methyl group only on its second carbon (if the methyl group were on the first or third carbon of propane, the molecule would be butane). So, what you might want to call *2-methylpropane* would be called *methylpropane*.

With unsaturated hydrocarbons that have attached groups, the longest chain containing the double bond is considered the parent compound. In addition, if more than one group is attached to the longest chain, the position of attachment of each group is given. Prefixes are used if the same group is attached more than once. Examine the following structural formula for a branched alkene.

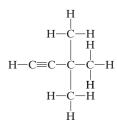


The chain containing the double bond has five carbon atoms. Therefore, the compound is a pentene. Notice that the first carbon atom has a double bond, making the chain 1-pentene. Because two methyl groups are attached to the third carbon atom, the correct name for this branched alkene is *3,3-dimethyl-1-pentene*.

# SAMPLE PROBLEM A

# Naming a Branched Hydrocarbon

Name the following hydrocarbon.



#### 1 Gather information.

• The triple bond makes the branched hydrocarbon an alkyne.

#### 2 Plan your work.

- Identify the longest continuous chain (the "parent" chain), and name it.
- Number the parent chain so that the triple bond is attached to the carbon atom with the lowest possible number.
- Name the groups that make up the branches.
- Identify the positions that the branches occupy on the longest chain.

#### 3 Name the structure.

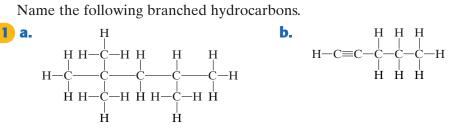
- The longest continuous chain has four carbon atoms.
- The parent chain is butyne.
- The numbering begins with the triple bond.
- Two methyl, —CH<sub>3</sub>, groups are present.
- Both methyl groups are attached to the third carbon atom.
- The name of this branched hydrocarbon is 3, 3-dimethyl-1-butyne.



• The parent name *butyne* indicates that four carbon atoms are present in the longest chain. The 1-butyne indicates that the first carbon atom has a triple bond. The 3,3-dimethyl- indicates that two methyl groups,  $-CH_3$ , are attached to the third carbon atom in the longest chain.





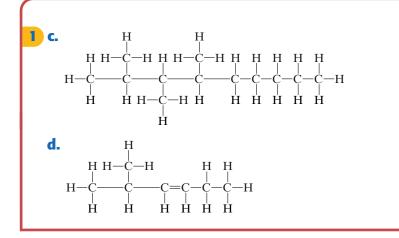


#### PRACTICE HINT

Many organic structural formulas look quite confusing, but keep in mind that the name will be based on one of the simple alkane names listed in **Table 3**.

H−C≡C-

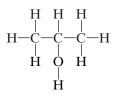
#### PRACTICE





#### **Names of Compounds Reflect Functional Groups**

Names for organic compounds with functional groups are based on the same system used for hydrocarbons with branched chains. First, the longest chain is named. Then a prefix or suffix indicating the functional group is added to the hydrocarbon name. **Table 4** lists the prefixes and suffixes for various functional groups. When necessary, the position of the functional group is noted in the same way that the position of hydrocarbon branches is noted. Consider the following structural formula.



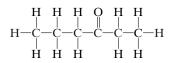
Because the longest chain consists of three carbon atoms, the name for this compound is based on propane. From **Table 1**, you can see that the presence of the —OH functional group classifies this compound as an alcohol. Therefore, as indicated by **Table 4**, the name for this compound is *propanol*, whose suffix *-ol* indicates that this molecule is an alcohol. Because the functional group is attached to the second carbon atom, the correct name for this compound is *2-propanol*. A number of organic compounds are often referred to by their common names, even by chemists. The common name for 2-propanol is *isopropyl alcohol*.

Table 4         Naming Compounds with Functional Groups				
Class of compound	Suffix or prefix	Example		
Alcohol	-ol	propanol		
Aldehyde	-al	butanal		
Amine	-amine or amino-	methylamine		
Carboxylic acid	-oic acid	ethanoic acid		
Ketone	-one	propanone		

## SAMPLE PROBLEM B

## Naming a Compound with a Functional Group

Name the following organic compound.



#### **1** Gather information.

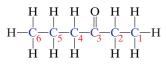
• Notice that the functional group indicates that this compound is a ketone.

#### 2 Plan your work.

- Identify the longest continuous chain (the "parent" chain), and name it.
- Number the parent chain so that the functional group is attached to the carbon atom with the lowest possible number.
- Identify the position that the functional group occupies on the longest chain.
- Name the organic compound.

#### **3** Name the structure.

- The longest continuous chain has six carbon atoms: the parent chain is hexane.
- The carbon atoms are numbered from right to left to give the ketone functional group the lowest number.



• The name of this organic compound is *3-hexanone*.

#### **4** Verify your results.

• The name *3-hexanone* indicates that six carbon atoms are present in the parent chain. The suffix *-one* indicates that this compound is a ketone. The *3-* indicates that the functional group is attached to the third carbon atom in the parent chain.

#### PRACTICE

1

Name the following organic compounds.



a. 
$$H OH$$
 c.  $H H H O$ 
 $H - C - C - H$ 
 $H - C - C - C - C - C - OH$ 
 $H H$ 
 $H - C - C - C - C - OH$ 
 $H H$ 
 $H H$ 

#### **PRACTICE HINT**

The steps to follow for naming organic compounds with functional groups are similar to those for naming branched hydrocarbons.

# **Representing Organic Molecules**

**Table 5** shows four ways of representing the organic molecule cyclohexane. Each type of model used to represent an organic compound has both advantages and disadvantages. Each one highlights a different feature of the molecule, from the number and kinds of atoms in a chemical formula to the three-dimensional shape of the space-filling model. Keep in mind that a picture or model cannot fully convey the true three-dimensional shape of a molecule or show the motion within a molecule caused by the atoms' constant vibration.

#### **Structural Formulas Can Be Simplified**

Structural formulas are sometimes represented by what are called *skele-tal structures*, which show bonds, but leave out some or even all of the carbon and hydrogen atoms. You have already seen the skeletal structure for benzene, which is a hexagon with a ring inside it.

A skeletal structure usually shows the carbon framework of a molecule only as lines representing bonds. These lines are often drawn in a zigzag pattern to indicate the tetrahedral arrangement of bonds between a carbon atom and other atoms. Carbon atoms are understood to be at each bond along with enough hydrogen atoms so that each carbon atom has four bonds. Atoms other than carbon and hydrogen are always shown, which highlights any functional groups present.

Table 5         Types of Molecular Models				
Type of model	Example	Advantages	Disadvantages	
Chemical formula	$C_{6}H_{12}$	shows number of atoms in a molecule	does not show bonds, atom sizes, or shape	
Structural formula	H H H H H H H H H H H H H H H H H H H	shows arrangement of all atoms and bonds in a molecule	does not show actual shape of molecule or atom sizes; larger molecules can be too complicated to draw easily	
Skeletal structure		shows arrangements of carbon atoms; is simple	does not show actual shape or atom sizes; does not show all atoms or bonds	
Space-filling model	8	shows three- dimensional shape of molecule; shows most of the space taken by electrons	uses false colors to differentiate between elements; bonds are not clearly indicated; parts of large molecules may be hidden	



**c** ... chemists usually draw its skeletal structure instead. The presence of a benzene ring indicates that it is an aromatic compound.

# SAMPLE PROBLEM C

# **Drawing Structural and Skeletal Formulas**

Draw both the structural formula and the skeletal structure for 1,2,3-propanetriol.

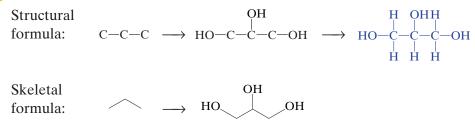
#### 1 Gather information.

- The name *propanetriol* indicates that the molecule is an alcohol that consists of three carbon atoms making up the parent chain.
- The suffix *-triol* indicates that three alcohol groups are present.
- The 1,2,3- prefix indicates that an alcohol group is attached to the first, second, and third carbon atoms.

#### **2** Plan your work.

- Draw the carbon framework showing the parent chain.
- Add the alcohol groups to the appropriate carbon atoms.
- Add enough hydrogen atoms so that each carbon atom has four bonds.
- Show the carbon framework as a zigzag line.
- Include the functional groups as part of the skeletal structure.

#### **3** Draw the structures.



#### **4** Verify your results.

- The structural formula should show all bonds and atoms in the compound 1, 2, 3-propanetriol.
- The skeletal formula should show only carbon-carbon bonds plus any functional groups present in the molecule.

#### PRACTICE HINT

Unless it is a part of a functional group, hydrogen is not shown in a skeletal structure. In the sample, the hydrogens shown are part of the alcohol functional group. The other hydrogen atoms bonded to carbon are not shown.

## PRACTICE

Draw both structural and skeletal formulas for each of the following compounds.

2-octanone

butanoic acid

3 1,1,1,2-tetrabromobutane(Hint: *Bromo-* indicates that a Br atom is attached to the parent chain.)

4 2,2-dichloro-1,1-difluoropropane (Hint: Both Cl and F atoms are attached to the parent chain.)



# **2** Section Review

# **UNDERSTANDING KEY IDEAS**

- **1.** How does a saturated hydrocarbon differ from an unsaturated hydrocarbon?
- **2.** What does the prefix *dec* indicate about the composition of an organic compound?
- **3.** What is the functional group for an aldehyde?
- **4.** How are the carbon atoms in the parent chain numbered in a branched alkene or alkyne?
- **5.** Which class of compounds forms the basis for naming most other carbon compounds?

## **PRACTICE PROBLEMS**

**6.** Name the following branched hydrocarbon. (Hint: The ---CH<sub>2</sub>---CH<sub>3</sub> group is an ethyl group.)

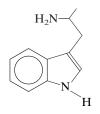
$$CH_{3} \rightarrow CH_{2} CH_{3} \rightarrow CH_{2} - CH_{2} - CH_{2} CH_{2} - CH_{3}$$

7. Name the following branched hydrocarbon.



- **8.** Draw the structural formula for dichloromethane.
- **9.** Draw the structural and skeletal formulas for 2-bromo-4-chloroheptane.
- **10.** Write the molecular formula for the compound with the following skeletal structure.

(Hint: Draw a full structural formula, and include all the carbon and hydrogen atoms in your count.)



## **CRITICAL THINKING**

- **11.** Why do the names of organic acids not contain any numbers to indicate the position of the functional group?
- **12.** What is incorrect about the name *nonene*?
- **13.** How is methanol different from methanal? How are they similar?
- **14.** How many double bonds are present in 1,3-butadiene? Where are they located in the molecule?

#### S E C T I O N

# **Organic Reactions**

#### **Key Terms**

- substitution reaction
- addition reaction
- polymer
- condensation reaction
- elimination reaction

#### substitution reaction

a reaction in which one or more atoms replace another atom or group of atoms in a molecule

#### addition reaction

a reaction in which an atom or molecule is added to an unsaturated molecule

#### **O**BJECTIVES

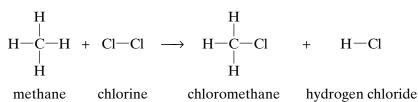
- **Describe** and distinguish between substitution and addition reactions.
- **Describe** and distinguish between condensation and elimination reactions.

# **Substitution and Addition Reactions**

The single bonds between carbon and hydrogen atoms in organic compounds are not highly reactive. However, these compounds do participate in a variety of chemical reactions, one of which is called a *substitution reaction*. A **substitution reaction** is a reaction in which one or more atoms replace another atom or group of atoms in a molecule. Another type of reaction involving organic compounds is an **addition reaction** in which an atom or molecule is added to an unsaturated molecule and increases the saturation of the molecule.

#### Halogens Often Replace Hydrogen Atoms

As saturated hydrocarbons, the alkanes have the lowest chemical reactivity of organic compounds. However, under certain conditions these compounds can undergo substitution reactions, especially with the halogens. An example of such a reaction is that between an alkane, such as methane, and a halogen, such as chlorine. In this substitution reaction, a chlorine atom replaces a hydrogen atom on the methane molecule.

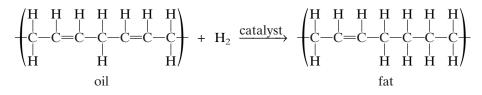


The substitution reactions can continue, replacing the remaining hydrogen atoms in the methane molecule one at a time. The products are dichloromethane, trichloromethane, and tetrachloromethane. Trichloromethane is commonly known as *chloroform*, which was once used as an anesthetic. The common name for tetrachloromethane is carbon *tetrachloride*, which for many years was commonly used as a solvent.

Because the single covalent bonds are hard to break, catalysts are often added to the reaction mixture. For example, trichlorofluoromethane, CCl<sub>3</sub>F, commonly known as *Freon-11*, was used as a refrigerant. It was made by a substitution reaction catalyzed by SbF<sub>3</sub>.

#### **Hydrogenation Is a Common Addition Reaction**

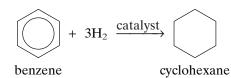
A common type of addition reaction is hydrogenation, in which one or more hydrogen atoms are added to an unsaturated molecule. As a result of hydrogenation, the product of the reaction contains fewer double or triple bonds than the reactant. Hydrogenation is used to convert vegetable oils into fats. Vegetable oils are long chains of carbon atoms with many double bonds. When hydrogen gas is bubbled through an oil, double bonds between carbon atoms in the oil are broken and hydrogen atoms are added. Only a portion of the very long oil and fat molecules are shown in the following hydrogenation reaction.



#### **Making Consumer Products by Hydrogenation**

The margarine and vegetable shortening shown in **Figure 10** are two products made by the hydrogenation of oil. Although they contain double bonds, oils are still not very reactive. As a result, the hydrogenation of an oil requires the addition of a catalyst and temperatures of about 260°C.

Another application of hydrogenation is the manufacture of cyclohexane from benzene as shown by the following reaction.



Over 90% of the cyclohexane that is made is used in the manufacture of nylon. The rest is used mostly as a solvent for paints, varnish, and oils.



#### polymer

a large molecule that is formed by more than five monomers, or small units



#### **Some Addition Reactions Form Polymers**

The addition reactions you have examined so far involve adding atoms to a molecule. Some addition reactions involve joining smaller molecules together to make larger ones. The smaller molecules are known as *monomers*. The larger molecule that is made by the addition reaction is called a **polymer**.

Consider how polyethylene is made. Polyethylene is a strong but flexible plastic used to make a variety of consumer products, including the water bottle shown at the beginning of this chapter. The monomer from which polyethylene is made is ethene,  $C_2H_4$ . Because ethene is commonly known as *ethylene*, the polymer it forms is often called *polyethylene*. The following equation shows how a portion of the polymer forms. Notice that these are condensed formulas that show all the atoms but not the bonds between the carbon and hydrogen atoms.

 $CH_2 = CH_2 + CH_2 = CH_2 \longrightarrow -CH_2 - CH_2 -$ 

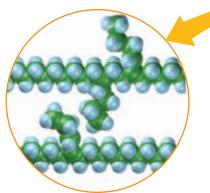
#### **Monomers Can Be Added in Different Ways**

Notice the open single bonds at each end of the product in the reaction shown above. An ethene molecule can be added at each end. The process of adding ethene molecules, one at each end, continues until polyethylene is eventually produced. Polyethylene is a very long alkane polymer chain. These chains form a product that is strong yet flexible.


Occasionally, monomers are added so that a chain branches. For example, an ethene monomer is sometimes added to form a side chain. A polymer with many side chains remains flexible. Such polymers are used to manufacture the plastic that wraps a variety of consumer products such as those shown in **Figure 11**.

#### Figure 11

Plastic wrap is used to protect foods from spoiling. It is flexible because the side chains in the polymer prevent side-by-side molecules from packing together rigidly.







#### Figure 12

Nylon 66, shown here being wound onto a stirring rod, is one of the most widely used of all synthetic polymers.

## **Condensation and Elimination**

Polymers can also be formed by a **condensation reaction** in which two molecules combine, usually accompanied by the loss of a water molecule. The formation of water as a reaction product is the reason for the name of this type of reaction. In some instances, hydrochloric acid is formed as a byproduct of a condensation reaction.

Another type of reaction that produces water is known as an *elimination reaction*. An **elimination reaction** is a reaction in which a simple molecule is removed from adjacent carbon atoms on the same organic molecule. Another simple molecule that can be a product of an elimination reaction is ammonia.

#### **Condensation Reactions Produce Nylon**

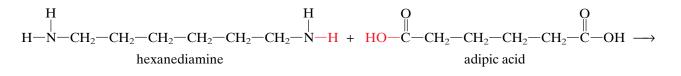
**Figure 12** shows a polymer being formed in a condensation reaction. The bottom layer in the beaker shown in **Figure 12** is hexanediamine, an organic molecule with an amine group at each end. The top layer in the beaker is adipic acid, an organic molecule with a carboxyl group at each end. The condensation reaction takes place between an amine group on hexanediamine and a carboxyl group on adipic acid as shown below.

#### condensation reaction

a chemical reaction in which two or more molecules combine to produce water or another simple molecule

#### elimination reaction

a reaction in which a simple molecule, such as water or ammonia, is removed and a new compound is produced



Notice that a water molecule is eliminated when an H atom from the amine group and an —OH group from the carboxyl group are removed. Another adipic acid molecule is then added to the amine group shown on the left, while another hexanediamine molecule is added to the carboxyl group shown on the right. This process continues, linking hundreds of reactants to form a product called *nylon 66*.

#### Figure 13

These colorful threads are made from polyester that can be woven into fabrics to make many types of clothing.



#### **Many Polymers Form by Condensation Reactions**

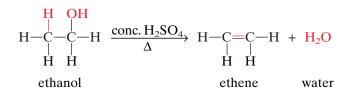
In addition to nylon 66, many other polymers are made by condensation reactions. The polymer shown in **Figure 13** is polyethylene terephthalate, abbreviated PET, which is used to make permanent-press clothing and soda bottles. The following formulas show how two monomers are combined in this condensation reaction.

$$n\text{HO}-\text{CH}_2-\text{CH}_2-\text{OH} + n\text{HO}-\text{C}-\text{OH} \rightarrow (O-\text{CH}_2-\text{CH}_2-\text{OH}) \rightarrow (O-\text{CH}_2-\text{CH}_$$

Notice that the first reactant shown is an alcohol because it contains two —OH groups. The second reactant shown is an organic acid because it contains two —COOH groups. When PET is made, water is formed from an —H from the alcohol and an —OH from the acid. The two monomers then bond. The functional group present in the product shown above classifies this molecule as an ester. Therefore, PET is a polyester.

#### **Elimination Reactions Often Form Water**

An elimination reaction involves the removal of a small molecule from two adjacent carbon atoms, as shown below.



The acid catalyzes a reaction that eliminates water from the ethanol molecule, which leaves a double bond.



#### Figure 14

An elimination reaction occurs when sucrose and concentrated sulfuric acid are mixed. Water is formed, which leaves a product that is mostly carbon.

**Figure 14** shows another example of an elimination reaction; one whose results can be seen easily. When sucrose reacts with concentrated sulfuric acid, water is eliminated, which leaves behind mostly carbon. Carbon is the black substance you can see forming in the photos and rising out of the beaker on the far right.

# **3** Section Review

#### **UNDERSTANDING KEY IDEAS**

- **1.** Explain why an addition reaction increases the saturation of a molecule.
- **2.** What molecule is often a product of both condensation and elimination reactions?
- **3.** What kind of organic reaction can form fluoromethane, CH<sub>3</sub>F, from methane?
- **4.** Give an example of a polymer, and tell what monomers it consists of.
- **5.** How does a condensation reaction get its name?
- **6.** Name the type of organic reaction that results in the formation of a double bond.

#### **CRITICAL THINKING**

- **7.** Explain why alkanes do not undergo addition reactions.
- **8.** Explain how an elimination reaction can be considered the opposite of an addition reaction.
- **9.** Draw the skeletal structure of part of a polyethylene molecule consisting of eight monomers.
- **10.** Can two different monomers be involved in an addition reaction? Why or why not?
- **11.** Why is a molecule with only one functional group unable to undergo a condensation reaction to form a polymer?
- **12.** Why does a substitution reaction involving an alkane and a halogen not increase the saturation of the organic compound?



# **CONSUMER FOCUS**



# Recycling Codes for Plastic Products

More than half the states in the United States have enacted laws that require plastic products to be labeled with numerical codes that identify the type of plastic used in them.

# **Sorting your plastics**

Used plastic products can be sorted by the codes shown in **Table 6** and properly recycled or processed. Only Codes 1 and 2 are widely accepted for recycling. Codes 3 and 6 are rarely recycled. Find out what types of plastics are recycled in your area. If you know what the codes mean, you will have an idea of how successfully a given plastic product can be recycled. This information may affect your decision to buy or not buy particular items.

#### Questions

- What do the recycling codes on plastic products indicate?
   Why is it important to sort
- plastics before recycling them?

Table 6Recycling Codes for Plastic Products				
Recycling code	Type of plastic	Physical properties	Examples	Uses for recycled products
1	polyethylene terephthalate (PET)	tough, rigid; can be a fiber or a plastic; solvent resistant; sinks in water	soda bottles, clothing, electrical insulation, automobile parts	backpacks, sleeping bags, carpet, new bottles, clothing
2	high density polyethylene (HDPE)	rough surface; stiff plastic; resistant to cracking	milk containers, bleach bottles, toys, grocery bags	furniture, toys, trash cans, picnic tables, park benches, fences
3	polyvinyl chloride (PVC)	elastomer or flexible plastic; tough; poor crystallization; unstable to light or heat; sinks in water	pipe, vinyl siding, automobile parts, clear bottles for cooking oil, bubble wrap	toys, playground equipment
4	low density polyethylene (LDPE)	moderately crystalline, flexible plastic; solvent resistant; floats on water	shrink wrapping, trash bags, dry-cleaning bags, frozen-food packaging, meat packaging	trash cans, trash bags, compost containers
5	polypropylene (PP)	rigid, very strong; fiber or flexible plastic; lightweight; heat-and-stress- resistant	heatproof containers, rope, appliance parts, outdoor carpet, luggage, diapers, automobile parts	brooms, brushes, ice scrapers, battery cable, insulation, rope
6	polystyrene (P/S, PS)	somewhat brittle, rigid plastic; resistant to acids and bases but not organic solvents; sinks in water, unless it is a foam	fast-food containers, toys, videotape reels, electrical insulation, plastic utensils, disposable drinking cups, CD jewel cases	insulated clothing, egg cartons, thermal insulation

# CHAPTER HIGHLIGHTS

#### **KEY TERMS**

hydrocarbon alkane alkene alkyne aromatic hydrocarbon functional group isomer

#### **KEY IDEAS**

#### **SECTION ONE** Compounds of Carbon

- The properties of carbon allotropes depend on the arrangement of the atoms and how they are bonded to each other.
- The simplest organic compounds are the hydrocarbons, which consist of only carbon and hydrogen atoms.
- Alkanes, alkenes, and alkynes are hydrocarbons. Organic compounds containing one or more rings with delocalized electrons are aromatic hydrocarbons.
- Organic compounds are classified by their functional groups.

#### **SECTION TWO** Names and Structures of Organic Compounds

- The names of the alkanes form the basis for naming most other organic compounds.
- When an organic compound is named, the parent chain is identified, and the carbon atoms are numbered so that any branches or multiple bonds have the lowest possible numbers.
- Organic molecules can be represented in various ways, and each model has advantages and disadvantages.

#### **SECTION THREE** Organic Reactions

- In a substitution reaction, an atom or group of atoms is replaced.
- In an addition reaction, an atom or group of atoms is added to replace a double or triple bond.
- Polymers are very long organic molecules formed by successive addition of monomers and are used in plastics.
- In a condensation reaction, two molecules or parts of the same molecule combine, which usually forms water.
- In an elimination reaction, a molecule, usually water, is formed by combining atoms from adjacent carbon atoms.

#### **KEY SKILLS**

**Naming a Branched Hydrocarbon** Sample Problem A p. 690 Naming a Compound with a Functional Group Sample Problem B p. 692 **Drawing Structural and Skeletal Formulas** Sample Problem C p. 694

saturated hydrocarbon unsaturated hydrocarbon

substitution reaction addition reaction polymer condensation reaction elimination reaction



# **USING KEY TERMS**

- **1.** The benzene ring is the simplest member of what class of organic compounds?
- Two compounds may have the same molecular formulas but different structural formulas. Each of these compounds is known as a(n)
- **3.** What class of organic compounds includes all saturated hydrocarbons?
- **4.** If an element exists in more than one bonding pattern, what term is used for each of these forms?
- **5.** What type of reaction involves the replacement of a hydrogen atom by a halogen atom?
- **6.** The chemical and physical properties of an organic compound are largely determined by the presence of a(n) \_\_\_\_\_.
- **7.** Which two types of organic reactions usually form small molecules such as water?
- **8.** What type of molecule results when many smaller units are joined in addition reactions?
- **9.** The hexagon and circle often used to depict a benzene molecule is an example of what kind of structure?

# **UNDERSTANDING KEY IDEAS**

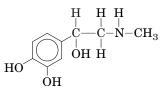
#### **Compounds of Carbon**

- **10.** Explain why alkynes are more reactive than alkanes.
- **11. a.** Why is diamond so hard and strong?
  - **b.** Why is graphite so soft and easy to break apart?

- **12.** How are fullerenes and nanotubes alike? How are they different?
- **13.** What is the molecular formula for the alkane that contains 14 carbon atoms?
- **14.** Draw the two possible resonance structures for benzene.
- **15.** Explain the connection between the strength of the carbon-carbon single bond and the ability of carbon to be the basis of large molecules.
- **16.** How does pentane differ from cyclopentane?
- **17.** Explain why isomers have different chemical and physical properties.
- **18.** Explain why the properties of butane differ from those of butanol.

#### Names and Structures of Organic Compounds

- **19.** Use **Table 4** to identify the functional group from the name for each of the following organic compounds.
  - a. propanol
  - **b.** ethanoic acid
  - c. propanal
  - **d.** hexanone
- **20.** What functional groups are present in a molecule of adrenaline, whose structural formula is shown below?



**21.** What group of organic compounds forms the basis for naming the other organic compounds?

- **22.** What rule must be followed when the carbon atoms in an alkene or alkyne is numbered?
- **23.** How does a skeletal structure differ from a structural formula? How are they the same?
- **24.** Why is the name *pentyne* not completely correct?
- **25.** What information does the name *1-aminobutane* provide about the structure of this organic compound?
- **26.** List the main advantage and disadvantage of using a skeletal structure as a model.

#### **Organic Reactions**

- **27.** What are two reactions by which polymers can be formed?
- **28.** Compare substitution and addition reactions.
- **29.** What is the structural requirement for a molecule to be a monomer in an addition reaction?
- **30.** Explain what hydrogenation is.
- **31.** How does adding monomers as branches to a parent chain affect the properties of a polymer?
- **32.** What is the difference between condensation and elimination?
- **33.** Why are catalysts added to substitution reactions involving alkanes?
- **34.** What is the chemical difference between an oil and a fat?
- **35.** How are a nylon and polyethylene similar? How are they different?

# **PRACTICE PROBLEMS**



**36.** Name the following compounds.

a. 
$$CH_3$$
  
 $CH_3-C=CH-C-CH_3$   
 $I$   
 $CH_3$   
 $CH_3$   

**b.**  $CH_3$  $CH_3-CH_2-C-C=C-CH_3$  $CH_3$ 

**c.** 
$$CH_3-CH_2-C=CH-CH_2-CH_3$$

**d.** 
$$CH_3-CH=C-CH_2-CH_2-CH_2-CH_3$$

- **37.** Draw the structural formulas for each of the following compounds.
  - **a.** 1,4-dichlorohexane
  - **b.** 2-bromo-4-chloroheptane
- **38.** Name the following organic compounds, and then write the molecular formula for each compound.



**39.** The skeletal structure for proline, an amino acid, is shown below. Draw its structural formula.



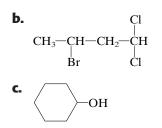
- **40.** Name the following alcohols.
  - a. CH<sub>3</sub>-OH
    b. OH CH<sub>3</sub>-CH-CH<sub>2</sub>-OH
    c. OH CH<sub>3</sub>-CH-CH<sub>2</sub>-CH<sub>3</sub>
    d. OH CH<sub>3</sub>-CH<sub>2</sub>-CH<sub>2</sub>-CH<sub>2</sub>-CH<sub>3</sub>

**41.** Draw skeletal structures for the following organic compounds.

- a. 2,3,4-trichloropentane
- **b.** 2,2 dichloro-1,1-difluoropropane

**42.** Name the following compounds.

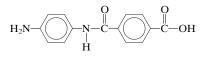
$$CH_3$$
-CH<sub>2</sub>-CH<sub>2</sub>-CH<sub>2</sub>-CH<sub>2</sub>-CH<sub>3</sub>



# **CRITICAL THINKING**

a.

- **43.** Explain why some alcohols and organic acids are soluble in water, whereas hydrocarbons are virtually insoluble.
- **44.** Copolymers are made from two different monomers. For example, some plastic food wrap is an addition polymer made from 1,1-dichloroethene and chloroethene. Draw a possible structure for this copolymer showing a structure that is four monomers in length.
- **45.** When propyne reacts with  $H_2$  under the proper conditions, the triple bond is broken and hydrogen atoms are added to the alkyne to form an alkane.
  - **a.** Draw the structural formula for the alkane product.
  - **b.** What is the name of this alkane?
- **46.** When 2-methylpropene is mixed with HI, 2-iodo-2-methylpropane is produced.
  - **a.** Draw the structural formula for the organic reactant.
  - **b.** Draw the structural formula of the product.
- **47.** The Kevlar<sup>TM</sup> that is used in bulletproof vests is a condensation polymer that can be made from the following monomer.



Draw a portion of a Kevlar<sup>TM</sup> polymer showing four molecules of a monomer that have combined.

- **48.** Draw two structural formulas for an alcohol with the molecular formula  $C_3H_8O$ .
- **49.** Classify the organic compounds shown below by their functional groups.

# **ALTERNATIVE ASSESSMENT**

- **50.** Dimethyl mercury is an organic compound that poses a serious environmental threat to all living things. Research how this compound affects living things. Include information on whether dimethyl mercury poses a threat to your local environment. If so, determine what is being done to eliminate this problem.
- **51.** Environmental concerns have led to the development of plastics that are labeled "biodegradable." Devise a set of experiments to study how well biodegradable plastics break down. If your teacher approves your plan, carry out your experiments on various consumer products labeled "biodegradable."

# **CONCEPT MAPPING**

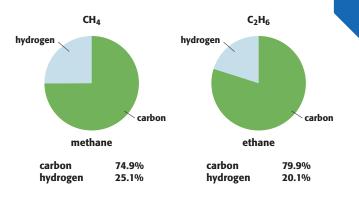


**52.** Use the following terms to create a concept map: *organic reactions, substitution, addition, condensation, hydrogen, halogen, and water.* 



Study the graph below, and answer the questions that follow. For help in interpreting graphs, see Appendix B, "Study Skills for Chemistry."

- **53. a.** Determine the percentage composition by weight of hexane,  $C_6H_{14}$ .
  - **b.** Using the charts to the right as a model, make a pie chart for hexane using a protractor to draw the correct sizes of the pie slices. (Hint: A circle has 360°. To draw the correct angle for each slice, multiply each percentage by 360°.)
- **54. a.** Compare the charts for methane, ethane, and hexane. In which of these three charts is the slice for carbon the largest?
  - **b.** In which of the three charts is the slice for carbon the smallest?
- 55. Based on your answers to the previous item, complete the following statement: For saturated hydrocarbons, as the number of carbon atoms in the molecule increases, the percentage of carbon in the molecule will \_\_\_\_\_\_.



- **56. a.** Determine the percentage composition of hexene,  $C_6H_{12}$ .
  - **b.** Using the charts above as a model, make a pie chart for hexene.
  - **c.** Compare the charts for hexane and hexene. Which of these charts shows a larger slice for carbon?



#### **57. Graphing Calculator**

#### Hydrocarbon formulas

The graphing calculator can run a program that can tell you the formula of any straightchain hydrocarbon, provided you indicate the number of carbons and the number of double bonds in the compound.

**Go to Appendix C.** If you are using a TI-83 Plus, you can download the program HYDROCAR and run the application as directed. If you are using another calculator, your teacher will provide you with keystrokes and data sets to use. At the prompts, enter the number of carbon atoms and the number of double bonds in the molecule. Run the program as needed to answer the following questions.

- **a.** Dodecane is an alkane with 12 carbons and no double bonds. What is its formula?
- **b.** The name 1,5-hexadiene describes a molecule with six carbons (hexa–) and two double bonds (–diene). What is its formula?
- **c.** What is the formula for 1, 3, 5-hexatriene?
- **d.** What is the formula for 3-nonene?
- e. What is the formula for 1,3,5,7-octatetraene?
- f. What is the formula for 2,4,6-octatriene?

# **STANDARDIZED TEST PREP**



# UNDERSTANDING CONCEPTS

Directions (1-3): For each question, write on a separate sheet of paper the letter of the correct answer.

- 1 Which of these formulas represents a saturated hydrocarbon?
  - **A.**  $C_2H_2$
  - **B.**  $C_4H_{10}$
  - **C.**  $C_5H_{10}$
  - **D.**  $C_6H_6$

2 Which of these is the product of the hydrogenation of benzene?

- **F.** benzyl hydride
- G. cyclohexane
- **H.** hexane
- I. 1-hexanol
- 3 Which of the following occurs during an addition reaction?
  - **A.** The saturation of a molecule is increased.
  - **B.** Single bonds are replaced by double bonds.
  - **C.** A number of monomers react to form a polymer.
  - **D.** One or more atoms replace another atom or group of atoms.

### Directions (4-6): For each question, write a short response.



Why is ethyne, also known as acetylene, used in welding torches instead of ethane which also has two carbon atoms?



5 Why does a hydrogenation reaction never include an alkane as a reactant?

6 Sunflower oil contains polyunsaturated fat molecules. What does polyunsaturated mean?

# **READING SKILLS**

Directions (7–8): Read the passage below. Then answer the questions.

In the early part of the nineteenth century, chemists were unable to synthesize most carbon-containing compounds, unless they started with a material that had been produced by a living organism. The predominant theory was that there was a force inherent in living organisms that had to be used to make these compounds. In 1828 a German chemist, Friedrich Wöhler, succeeded in making an organic compound, urea, starting with inorganic chemicals. Although many chemists did not immediately accept that there was no living force involved in making organic molecules, the results prompted other scientists to perform experiments that led to synthesis of a variety of carbon compounds from inorganic sources and eventually new chemical theories.



7 Why did Wöhler's synthesis of urea from inorganic compounds mean that the theory about organic materials had to be reevaluated?

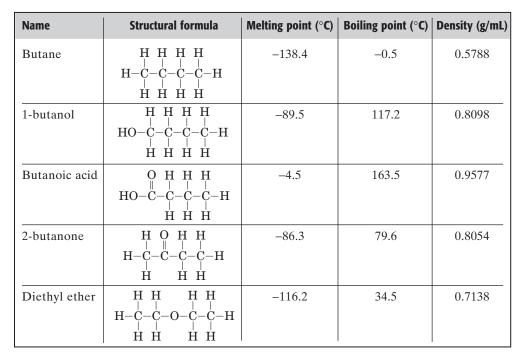
- **F.** It showed that other chemists were wrong.
- **G.** It proved that urea is not an organic compound.
- **H.** New data was not consistent with the existing theory.
- **I.** There is no special force existant that organisms use to make compounds.

8 Why wasn't the theory that living organisms contributed special characteristics to organic compounds immediately replaced in the scientific community as soon as Wöhler announced his results?

# **INTERPRETING GRAPHICS**

Directions (9–12): For each question below, record the correct answer on a separate sheet of paper.

Use the table below to answer questions 9 through 12.



#### **Comparing Classes of Organic Compounds**



9 Which of the following statements is supported by the data in the table? **A.** The density of an organic molecule is primarily a function of the number of carbons it contains.

- **B.** A double bond between carbon and oxygen increases the boiling point more than a single bond.
- **C.** The increase in melting and boiling points of organic compounds is related to the polarity of functional groups.
- **D.** The increase in melting and boiling points of oxygen-containing organic molecules compared to hydrocarbons is primarily due to the polarity of the oxygen-hydrogen bond.

10 What is the main reason that the melting point of 2-butanone differs from that of butane?

- **F.** the loss of a hydrogen atom
- **G.** the increase in molecular size
- **H.** the increase in intermolecular forces
- **I.** the presence of oxygen in the molecule



I Identify two pairs of isomeric compounds among those in the table.

12 In °C, by how much does the introduction of a hydroxyl group on the end carbon of the butane molecule increase the melting point?



For questions requiring an extended response, make an outline listing the key points of your response before you begin writing.

CHAPTER

# BIOLOGICAL CHEMISTRY

A spider web can stop an insect that is flying at top speed, and a single thread of spider silk can hold the weight of a spider that is large in size. Scientists have marveled that a material as lightweight as spider silk can be so strong. The silk that spiders use to form their webs is made up of a biological chemical a protein—called fibroin. Scientists are searching for ways to use fibroin to make building materials that are strong and lightweight, like spider silk. The study of spider silk is just one example of how biological chemists are looking to nature to solve problems in the industrial world.

**SAFETY PRECAUTIONS** 

# **START-UPACTIVITY**

# **Exploring Carbohydrates**

# PROCEDURE

- 1. Measure out one-half teaspoon of sugar into a small beaker.
- **2.** Measure out one-half teaspoon of **cornstarch** into a **second small beaker.**
- **3.** Your teacher will provide you with a **slice of apple**, a **slice of potato**, and a **slice of turkey**.
- 4. Add a drop of iodine solution to all five samples.

# **ANALYSIS**

- **1.** In the presence of starch, iodine turns dark blue-black. Note which samples test positive for starch.
- **2.** Explain your observations.

# **Pre-Reading Questions**

- 1 Describe at least one way that the laws of chemistry apply to living systems.
- 2 What biological molecule contains the information that determines your traits?
- 3 In chemical terms, what is the purpose of the food we eat?

# CONTENTS 2

# SECTION 1 Carbohydrates and Lipids

**SECTION 2** 

Proteins

SECTION 3

**Nucleic Acids** 

SECTION 4 Energy in Living Systems



# S E C T I O N

# **Carbohydrates and Lipids**

#### **Key Terms**

- carbohydrate
- monosaccharide
- disaccharide
- polysaccharide
- condensation reaction
- hydrolysis
- lipid

#### carbohydrate

any organic compound that is made of carbon, hydrogen, and oxygen and that provides nutrients to the cells of living things

#### monosaccharide

a simple sugar that is the basic subunit of a carbohydrate

#### disaccharide

a sugar formed from two monosaccharides

#### polysaccharide

one of the carbohydrates made up of long chains of simple sugars; polysaccharides include starch, cellulose, and glycogen

#### **O**BJECTIVES


- Describe the structure of carbohydrates.
  - **Relate** the structure of carbohydrates to their role in biological systems.
    - **Identify** the reactions that lead to the formation and breakdown of carbohydrate polymers.
- **Describe** a property that all lipids share.

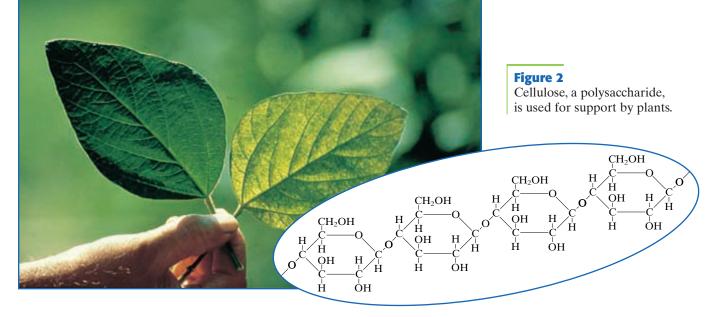
# **Carbohydrates in Living Systems**

Most of the energy that you get from food comes in the form of **carbohydrates.** For most of us, starch, found in such foods as potatoes, bread, and rice, is our major carbohydrate source. Sugars—in fruit, honey, candy, and many packaged foods—are also carbohydrates. Plants make carbohydrates, such as the starch in potato tubers, shown in **Figure 1**.

Raw potato is difficult to digest because the starch is present in tight granules. Cooking bursts the granules, so that starch can be attacked by our digestive juices. During digestion, the starch is broken down into another carbohydrate called glucose, which—unlike starch—can be carried by the bloodstream.

Carbohydrates are compounds of carbon, hydrogen, and oxygen. They usually have the general formula  $C_{6n}H_{10n+2}O_{5n+1}$ . When n = 1 (6 C atoms), the carbohydrate is a **monosaccharide**; glucose is an example. A **disaccharide** is a carbohydrate with n = 2 (12 C atoms). Starch is an example of a **polysaccharide**, in which *n* can be many thousands.





#### **Carbohydrates Have Many Functions**

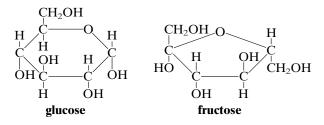
Starch is the polysaccharide that plants use for storing energy. Many animals make use of a similar energy-storage carbohydrate called *glycogen*. It is often stored in muscle tissue as an energy source.

Mammals rely on bones and muscles, which are made primarily of proteins, to give their bodies structure and support. However, insects and crustaceans, such as crabs and lobsters, rely on hard shells made of the polysaccharide chitin for structure.

The carbohydrate you come into contact with the most is the one you are looking at right now—cellulose, in paper, which comes from wood fiber. Cellulose is the most abundant organic compound on Earth. It is the polysaccharide that most plants use to give their structures rigidity. The leaves, stems, and roots of these plants are all made of cellulose, shown in **Figure 2**.

#### **Structure of Simple Sugars**

To a chemist, *sugar* is the name given to all monosaccharides and disaccharides. To a cook, *sugar* means one particular disaccharide, sucrose. The cyclic sugar glucose is important to the body because it is the chemical that the bloodstream uses to carry energy to every cell in the body. Shown below are the structures for glucose,  $C_6H_{12}O_6$ , and fructose, another sugar.



The glucose molecule has a ring made of six atoms—five carbon atoms and one oxygen atom. A sixth carbon atom is part of a  $-CH_2OH$  side chain. Four other hydroxyl, -OH, groups connect to the carbons in the ring, as do four H atoms. The fructose molecule has a ring of five atoms, four carbon and one oxygen. Fructose has two  $-CH_2OH$  side chains. Fructose and glucose have the same molecular formula,  $C_6H_{12}O_6$ , even though they have very different structures.



#### **Figure 3** Three different disaccharides-sucrose, maltose, CH<sub>2</sub>OH and lactose-are present CH<sub>2</sub>OH<sub>2</sub>O Н Н Η in a malted milk shake. Ĥ QН Н н ĊH<sub>2</sub>OH ÓH ( ÓН Ĥ ÓН Sucrose CH<sub>2</sub>OH CH<sub>2</sub>OH Η Η Η Ĥ

OH

Ĥ

CH<sub>2</sub>OH

ÓΗ`Ċ

OH

Ĥ

Ĥ

Ĥ

OH

Η

ÓН

Η

ÓН

Ĥ

Lactose

Maltose

Н

### **Sugars Combine to Make Disaccharides**

OH

Ĥ

H OH

Η̈́

CH<sub>2</sub>OH

н

ÓН

ÓΗ

OH

Ĥ

ÓН

Monosaccharides, such as glucose, have one ring. However, two can combine to form a double-ringed disaccharide. Three examples of disaccharides—lactose, maltose, and sucrose—are found in the malted milk shake shown in **Figure 3**. Notice that the disaccharides are each made up of two monosaccharides. Each molecule of maltose, the sugar that adds to the flavor of malted milk shakes, is made up of two glucose units. Each molecule of sucrose, the sugar you use to sweeten food, is made up of a glucose and a fructose unit.

#### **Structure of Polysaccharides**

Just as two monosaccharides combine to form a disaccharide, many monosaccharides or disaccharides can combine to form a long chain called a polysaccharide. Polysaccharides may be represented by the general formula below or by structural models such as the ones shown in **Figures 1 and 2**.

$$\cdots O - (C_6H_{10}O_4) - O - ($$

Earlier, you learned about the linking together of small molecular units in a process known as *polymerization*. Polymerization is a series of synthesis reactions that link many monomers together to make a very large, chainlike molecule. The formation of polysaccharides is similar to polymerization. In fact, polysaccharides and other large, chainlike molecules found in living things are called *biological polymers*. Amylose, a biological polymer listed in **Table 1**, is a form of starch.



Refer to the "Carbon and Organic Compounds" chapter for a discussion of polymers.

Table 1         Types of Carbohydrates				
Туре	Example	Role		
Monosaccharides	fructose	sweetener found in fruits		
	glucose	cell fuel		
Disaccharides	sucrose sweetener (table sugar)			
Polysaccharides	chitin	insect exoskeleton, support, protection		
	amylose	energy storage (plants)		
	glycogen	energy storage (animals)		

.

# **Carbohydrate Reactions**

. .

- -

Photosynthesis and respiration, described later, are the main ways that carbohydrates are made and broken down in living systems. These processes are also the primary ways that living things capture and use energy. Thus, carbohydrate reactions play a major role in the chemistry of life.

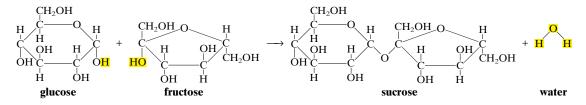
# **Formation of Disaccharides and Polysaccharides**

Because glucose and other sugars dissolve easily in water, they are not useful for long-term energy storage. This is why living things change sugars to starch or glycogen, neither of which is soluble in water.

Disaccharides and polysaccharides are formed from sugars during **condensation reactions,** in which water is a byproduct. Though there are many more steps that are not shown here, the net equation below describes the formation of the disaccharide sucrose.

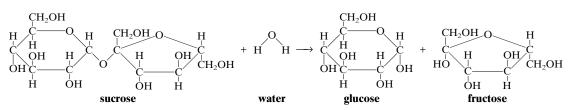
#### condensation reaction

a chemical reaction in which two or more molecules combine to produce water or another simple molecule



# **Breakdown of Carbohydrates**

When an organism is ready to use energy that was previously stored as a polysaccharide, a different kind of reaction takes place. Polysaccharides are changed back to sugars during **hydrolysis** reactions. In these reactions, the decomposition of a biological polymer takes place along with the breakdown of a water molecule, as shown in the equation below.



The reaction is the reverse of the condensation reaction by which sucrose formed. In humans, polysaccharides, such as starch and glycogen, and disaccharides, such as sucrose, are broken down in this way to make glucose.

#### hydrolysis

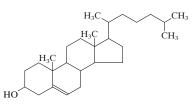
a chemical reaction between water and another substance to form two or more new substances

#### lipid

a type of biochemical that does not dissolve in water, including fats and steroids; lipids store energy and make up cell membranes

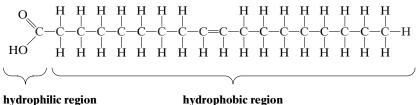
#### **Figure 4**

Like all steroids, cholesterol has a structure with four connected rings.



# Lipids

**Lipids** are a class of biological molecules that do not dissolve in water. However, they generally can have a polar, hydrophilic region at one end of the molecule. For example, the lipid shown below is oleic acid, which is found in the fat of some animals.



# hydrophilic region

The hydrophilic region on the right side of the molecule allows it to interact with polar molecules. The hydrophobic region on the left side of the molecule allows it to interact with nonpolar molecules.

Lipids have a variety of roles in living systems. They are used in animals for energy storage as fats. Cell membranes are made up of lipids called *phospholipids*. Steroids—such as cholesterol, shown in Figure 4 are lipids used for chemical signaling. Waxes, such as those found in candles and beeswax are also lipids.

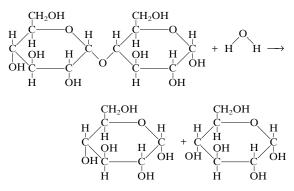


# UNDERSTANDING KEY IDEAS

- 1. Describe the general chemical formula of carbohydrates.
- 2. What do chemists mean by a *sugar*, and what are the two principal classes of sugars?
- **3.** What role do carbohydrates play in the survival of animals and plants?
- **4.** Name several polysaccharides, and explain the biological role of each.
- **5.** What is the molecular formula of glucose, and what is the role of this compound in human body systems?
- **6.** What names are given to the reactions by which large carbohydrate molecules are built up and broken down?
- **7.** How does the formation of a biological polymer compare to the formation of most manufactured polymers?
- **8.** What property do all lipids share?

# **CRITICAL THINKING**

- **9.** What is the formula of the compound formed by the condensation of two disaccharides?
- **10.** Why do we cook starchy foods?
- **11.** Classify the following carbohydrates into monosaccharides, disaccharides, or polysaccharides: cellulose, glucose, lactose, starch, maltose, sucrose, chitin, and fructose.
- **12.** Why is glycogen often called *animal starch*?
- 13. a. What type of reaction does the following equation describe?
  - **b.** Name the reactants and the products.



# S E C T I O N



# Proteins

#### **Key Terms**

- protein
- amino acid
- polypeptide
- peptide bond
- enzyme
- denature

#### **O**BJECTIVES

- **Describe** the general amino acid structure.
- 2) **Explain** how amino acids form proteins through condensation reactions.
- **Explain** the significance of amino-acid side chains to the threedimensional structure and function of a protein.
  - **Describe** how enzymes work and how the structure and function of an enzyme is affected by changes in temperature and pH.

# **Amino Acids and Proteins**

A **protein** is a biological polymer that is made up of nitrogen, carbon, hydrogen, oxygen, and sometimes other elements. Our bodies are mostly made out of proteins. For example, the most abundant protein in your body is collagen, which is found in skin and bones. Your hair has structural proteins, such as keratin, shown in **Figure 5.** Proteins in muscles allow your muscles to contract, making body movement possible.

Different proteins have different physical properties. Some—such as casein in milk, ovalbumin in egg whites, and hemoglobin in blood—are water-soluble. Others—such as keratin in hair, fibroin in spider silk, and collagen in connective tissue—are flexible solids.

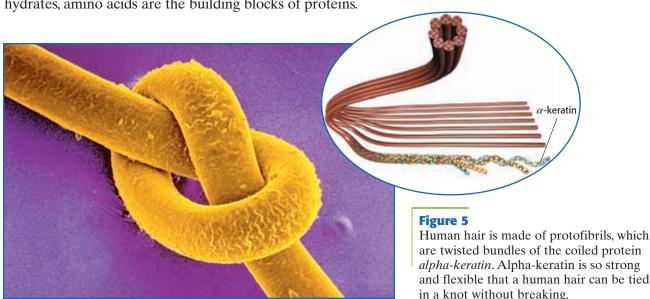
What do all these proteins have in common? They are all made up of **amino acids.** In the same way that sugars are the building blocks of carbo-hydrates, amino acids are the building blocks of proteins.

#### protein

an organic compound that is made of one or more chains of amino acids and that is a principal component of all cells

#### amino acid

any one of 20 different organic molecules that contain a carboxyl and an amino group and that combine to form proteins



Name	Structure	Role	Name	Structure	Role
Cysteine	$\begin{array}{c} SH\\ -CH_2\\ H_2N-C-COOH\\ H\end{array}$	cross-links to other cysteine units	Valine	$\begin{array}{c} H_{3}C \\ CH \\ H_{2}N - C - COOH \\ H \\ H \end{array}$	contributes to hydrophobicity (nonpolar)
Glutamic acid	$O OH CH_2 CH_2 CH_2 H_2N-C-COOH H$	gives an acidic side chain	Asparagine	$\begin{array}{c} O \\ C \\ C \\ C \\ H_2 \\ H_2 \\ N - C \\ H \end{array}$	gives hydrogen- bonding sites (polar)
Glycine	H H <sub>2</sub> N-C-COOH H	acts as a spacer	Histidine	H $H$ $H$ $H$ $H$ $H$ $H$ $H$ $H$ $H$	gives a basic side chain

#### Table 2 Structures and Roles of Several Amino Acids

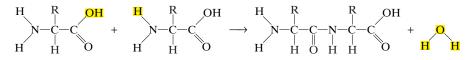
#### **Amino-Acid Structure and Protein Synthesis**

Amino refers to the  $-NH_2$  group of atoms. Generally, organic acids have the carboxylic acid group, -COOH. Thus, amino acids are compounds that have both the basic  $-NH_2$  and the acidic -COOH groups. There are 20 amino acids from which natural proteins are made. All of them have the same basic structure shown below. The *R* represents a side chain.

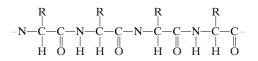
$$\begin{array}{c} H \\ N \\ - C \\ H \\ H \\ H \\ \end{array} \begin{array}{c} OH \\ O \\ OT \\ H \\ H \\ \end{array} \begin{array}{c} R \\ - C \\ OT \\ H \\ H \\ \end{array} \begin{array}{c} R \\ - C \\ - C \\ OOH \\ H \\ \end{array}$$

A side chain is a chemical group that differs from one amino acid to another. **Table 2** shows the detailed structure of six of these amino acids.

The reaction by which proteins are made from amino acids is similar to the condensation of carbohydrates. A water molecule forms from the –OH of the carboxylic acid group of one amino acid and an –H of the amino group of another. The condensation of amino acids is shown below.



The biological polymer that forms is called a **polypeptide.** The link that joins the N and C atoms of two different amino acids in a protein is called a **peptide bond.** In protein synthesis, hundreds of peptide bonds are formed one after another. This process makes a long polypeptide chain. The chain's backbone has the pattern -N-C-C-N-C-C-N-C-C-. Half the C atoms have side chains (R), as shown below.





polypeptide

a long chain of several amino acids

#### peptide bond

the chemical bond that forms between the carboxyl group of one amino acid and the amino group of another amino acid

**718** Chapter 20

#### **Properties and Interactions of Side Chains**

The properties of a part of a polypeptide chain depend on the properties of the side chains present. For example, the side chain of glutamic acid is acidic. The side chain of histidine is basic. The side chains of asparagine and several other amino acids are strongly polar. On the other hand, amino acids with nonpolar side groups, such as valine, are nonpolar.

Some amino acid side chains can form ionic or covalent bonds with other side chains. Cysteine is a unique amino acid, because the -SH group in cysteine can form a covalent bond with other cysteine units. Two cysteine units, at different points on a protein molecule, can bond to form a disulfide bridge, shown in Figure 6. Such bonding can form a looped protein or link two separate polypeptides. In fact, curly hair is a result of the presence of disulfide bridges in hair protein. Some amino acid side chains can form ionic bonds with other amino acid side chains. These bonds also link different points on a protein. For example, glutamic acid can give up a proton to histidine. When this happens, an ionic bond will form between the two amino acids.

Also, weaker interactions can affect how segments of proteins interact with one another. You have read about these interactions in earlier chapters. Two are shown in Figure 6. One of these weak interactions is between the nonpolar hydrocarbon side chains present on many amino acids. These groups are hydrophobic and do not tend to be found in polar and ionic environments. Instead, nonpolar segments of a protein tend to be found with nonpolar molecules or with other nonpolar segments of the same protein.

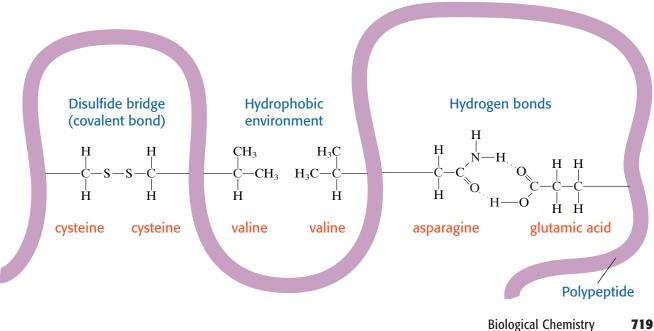
The side chains of certain amino acids, such as asparagine, allow for another kind of interaction-hydrogen bonding. The hydrogen atoms on hydroxyl groups, -OH, and amino groups, -NH<sub>2</sub>, are drawn to places where they can hydrogen bond to oxygen atoms, especially to carboxyl groups, -C=O, in the polypeptide backbone or in the side chains.



and Intermolecular Forces" chapter for a discussion of intermolecular forces.

#### **Figure 6**

Four different kinds of interaction between side chains on a polypeptide molecule help to make the shape that a protein takes. Three are shown here.



#### **Four Levels of Protein Structure**

Proteins are not just long polypeptide chains. Because of the interactions of the side chains and other forces, each protein usually folds up into a unique shape. The three-dimensional shape that the chain forms gives characteristic properties to each protein. If a polypeptide chain folds into the wrong shape, it can function differently. It may also be unable to carry out its biological role. The levels of protein structure are shown in **Table 3**.

The amino-acid sequence of the polypeptide chain is said to be the *primary structure* of a protein. Thus, the primary structure of a protein is simply the order in which the amino acids bonded together.

Most proteins have segments in which the polypeptide chain is coiled or folded. These coils and folds are often held in place by hydrogen bonding. They give the protein its *secondary structure*. Two common kinds of secondary structures are the *alpha helix* and the *beta pleated sheet*, both of which are shown in the table. The alpha ( $\alpha$ ) helix is shaped like a coil with hydrogen bonds that form along a single segment of a polypeptide. The beta ( $\beta$ ) pleated sheet is shaped like an accordion with hydrogen bonds that form between adjacent polypeptide segments.

In alpha-keratin, shown in **Figure 5**, the entire length of the protein has an  $\alpha$ -helix structure. However, other proteins will have only sections that are  $\alpha$ -helixes. Different sections of the same protein may have a pleated sheet secondary structure. These different sections of a protein can fold in different directions. These factors, combined with the intermolecular forces acting between side chains give each protein a distinct three-dimensional shape. This shape is the *tertiary structure* of the protein.

A *quaternary structure* arises when different polypeptide chains that have their own three-dimensional structure come together to form a larger protein. For example, four separate polypeptides make up a single molecule of hemoglobin, the protein that carries  $O_2$  within red blood cells.

Primary	Secondary	Tertiary	Quaternary
structure	structure	structure	structure
valine proline	α-helix β-pleated sheet	and a service	And the second s

#### Table 3 Levels of Protein Structure

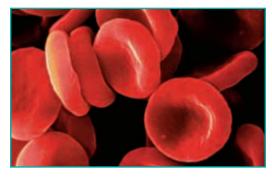
#### **Amino-Acid Substitution Can Affect Shape**

The sequence of amino acids—the primary structure—helps dictate the protein's final shape. A substitution of just one amino acid in the polypep-tide sequence can have major effects on the final shape of the protein.

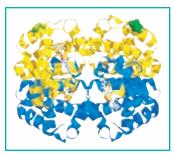
A hereditary blood cell disease called *sickle cell anemia* gives one example of the importance of amino-acid sequence. As the blood circulates, hemoglobin proteins in red blood cells pick up oxygen in the lungs and deliver it to all regions of the body. Normal red blood cells have the dimpled disk shape shown on the left in **Figure 7**. However, people with sickle cell anemia have blood cells with a crescent, or "sickle," shape. These cells are less efficient at carrying oxygen, which can cause respiration difficulties. Worse, the sickled cells tend to clump together in narrow blood vessels, causing clotting and sometimes death.

The cause of the sickle cell shape lies in the amino-acid sequence of the polypeptide. In sickle cell hemoglobin, the sixth amino acid in one of the polypeptide chains is valine. The sixth amino acid in healthy hemoglobin is glutamic acid. Because of the difference in only one amino acid, the entire shape of the hemoglobin is different in the unhealthy blood cells. This tiny change in the primary structure of the protein is enough to affect the health and life of people who have this disease.

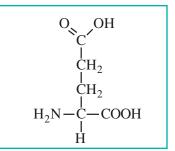
#### Figure 7



**a** The round, flat shape of healthy red blood cells shows they have normal hemoglobin molecules.



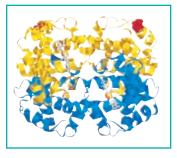
**b** Hemoglobin consists of four polypeptide chains; a fragment of one chain is shown in green.



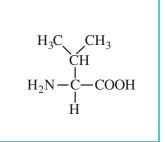
**c** Each of the chains is a polymer of 141 or 146 amino acid units, such as the glutamic acid monomer shown here.



**d** Because of their shape, sickle cells clog small blood vessels.



• A genetic mutation causes one glutamic acid to be replaced by valine in the hemoglobin molecules, as shown in red.



**f** The sickle shape of the cell comes from the different shape of the hemoglobin caused by the valine substitution.

#### enzyme

a type of protein that speeds up metabolic reactions in plant and animals without being permanently changed or destroyed

#### Topic Link

Refer to the "Reaction Rates" chapter for a discussion of catalysis.

### **Enzymes**

An **enzyme** is a protein that catalyzes a chemical reaction. Almost all of the chemical reactions in living systems take place with the help of enzymes. In fact, some biochemical processes would not take place at all without enzymes.

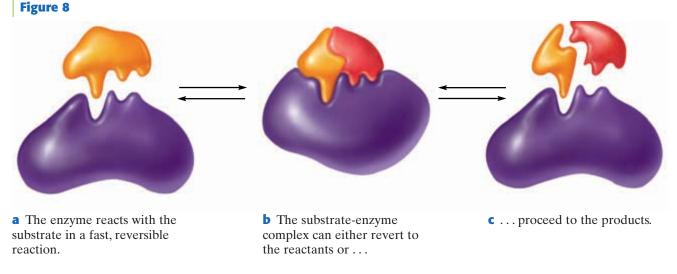
Enzymes have remarkable catalytic power. For example, blood cells change carbon dioxide,  $CO_2$ , to carbonic acid,  $H_2CO_3$ , which is easily carried to the lungs. Once in the lungs, carbonic acid decomposes back into carbon dioxide so that the  $CO_2$  can be exhaled by the lungs. The reaction described by the equation below takes place in our lungs and tissues.

$$CO_2(aq) + H_2O(l) \rightleftharpoons H_2CO_3(aq)$$

The enzyme *carbonic anhydrase* allows this reaction to take place 10 million times faster than it normally would. The forward and reverse processes are accelerated equally. Hence the reaction's equilibrium constant is unaffected by the enzyme's presence. Enzymes are very efficient. A single molecule of carbonic anhydrase can cause 600 000 carbon dioxide molecules to react each second.

#### **How Enzymes Work**

In the late 19th century, the German chemist Emil Fischer proposed that enzymes work like a lock and key. That is, only an enzyme of a specific shape can fit the reactants of the reaction that it is catalyzing. A model of an enzyme mechanism is shown in **Figure 8.** Only a small part of the enzyme's surface, known as the *active site*, is believed to make the enzyme active. In reactions that use an enzyme, the reactant is called a *substrate*. The substrate has bumps and dips that fit exactly into the dips and bumps of the active site, much like three-dimensional puzzle pieces. Also, the active site has groups of side chains that form hydrogen bonds and other interactions with parts of the substrate. While the enzyme and the substrate hold this position, the bond breaking (or bond formation) takes place and the products are released. Once the products are released, the enzyme is available for a new substrate.



Scientists have added to Fischer's idea and suggested that some enzymes are flexible structures. An enzyme might wrap its active site around the substrate as the substrate approaches. Further flexing of the enzyme causes some bonds in the substrate to break and frees the products. Whatever the actual mechanism of an enzyme, its shape is very important to its ability to catalyze a reaction. Because protein function depends so much on the shape of the protein, changing a protein's shape can inactivate a protein.

#### **Denaturing an Enzyme Destroys Its Function**

You do not have to change the primary structure of an enzyme to inactivate it. You can **denature** a protein. To denature a protein means to cause it to lose its tertiary and quaternary structures so that the polypeptide becomes a random tangle. Mild changes, such as shifts in solvent, temperature, pH, or salinity, may be enough to denature the enzyme. For example, the enzymatic ability to decompose hydrogen peroxide is lost by plant and animal cells when they are heated.

Of course, many proteins other than enzymes can also be easily denatured. When you prepare protein foods for meals you are usually denaturing proteins. For example, when you cook an egg, the egg white changes from runny and clear to firm and white, because the proteins are denatured by the change in temperature. Denaturing is the reason you can "cook" some foods without heating them. For example, when you make a dish called *ceviche* (suh VEE CHAY), you denature the proteins in raw fish by changing the pH of the protein's environment. By marinating the fish in acidic lime juice, you are denaturing the proteins much in the same way as if you heated the fish. Some recipes for pickled herring work in the same way, using vinegar (acetic acid) to denature the raw fish proteins.

#### denature

to change irreversibly the structure or shape—and thus the solubility and other properties—of a protein by heating, shaking, or treating the protein with acid, alkali, or other species



# **Denaturing an Enzyme**

#### PROCEDURE

- 1. Get 15 potato cubes from your teacher. Place one potato cube on a paper plate.
- 2. Using a dropper, drop hydrogen peroxide solution onto the potato cube. Note the amount of bubbling (the enzymatic activity). Let this

amount of bubbling count as a score of 10.

- **3.** Place the remaining potato cubes in a **beaker of water** at room temperature. Place the beaker on a preheated **hot plate** that remains switched on.
- **4.** Using **tongs**, remove one cube every 30 s, and test its enzymatic activity, assigning

#### SAFETY PRECAUTIONS



a score between 0 and 10 based on the amount of bubbling.

#### ANALYSIS

- **1.** Graph the enzymatic activity score versus heating time.
- **2.** What happens to the enzymatic activity of a potato with heating? Explain.

# **Curbing Enzyme Action**

Enzymes can be too strong by themselves. One example of an overly strong enzyme is a *proteolytic* (or protein-splitting) enzyme called *trypsin*, which plays a part in the digestion of protein food. Trypsin is used in the small intestine to help break down proteins into amino acids through hydrolysis. However, the small intestine is itself made of proteins, which can also be broken down by trypsin! Rather than producing trypsin that will destroy its own organs, the body makes an inactive form of trypsin, a protein called *trypsinogen*.

Trypsinogen is stored in the pancreas. It is added to semidigested food as it passes through the small intestine. Small amounts of another protein, *enteropeptidase*, which is enzymatically active, are also added. When an enteropeptidase molecule meets a molecule of trypsinogen, enteropeptidase attacks one of the bonds in trypsinogen. When this bond is broken, one of the products is trypsin. Thus, this strong enzyme is made only at a time and place when it can break down food with the fewest dangerous side effects.

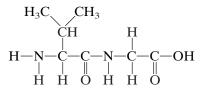


# **UNDERSTANDING KEY IDEAS**

- **1.** Describe the meaning of the two parts of the name *amino acid*.
- **2.** Draw the general structure of an amino acid.
- **3.** What is a peptide bond, and what name is given to enzymes that catalyze its hydrolysis?
- **4. a.** Identify three side chains found in amino acids.
  - **b.** Draw the three amino acids that have these side chains.
  - **c.** What property does each of these chains give to a polypeptide chain?
- 5. What causes sickle cell anemia?
- 6. Describe the secondary structure of proteins.
- **7.** What is meant by *denaturing* an enzyme, and what changes in conditions might bring it about?
- **8.** Briefly describe how enzymes are believed to work to catalyze a reaction.

# **CRITICAL THINKING**

- **9.** What do condensation of sugars and condensation of amino acids have in common?
- **10.** What different meanings do the words *polypeptide* and *protein* have?
- **11.** List four different ways in which one part of a polypeptide chain may interact with another part. List them in the order that reflects *decreasing* strength of the interaction. (Hint: Apply what you have learned in previous chapters about the strength of different types of bonds and intermolecular forces.)
- **12.** Proteolytic enzymes catalyze the hydrolysis of polypeptides. Predict the products if you carried out the hydrolysis of the following molecule, a dipeptide.



### S E C T I O N



# **Nucleic Acids**

#### **Key Terms**

- nucleic acid
- DNA
- gene
- DNA fingerprint
- clone
- recombinant DNA

#### **O**BJECTIVES

- **Relate** the structure of nucleic acids to their function as carriers of genetic information.
- **Describe** how DNA uses the genetic code to control the synthesis of proteins.
- **Describe** important gene technologies and their significance.

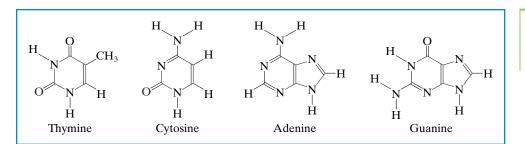
# **Nucleic Acids and Information Storage**

You are probably like one or both of your parents in personality or physical features. Some traits may be due to the environment you grew up in, but many traits you inherited from your parents. Before you were born, you began as a single cell that had equal amounts of information from your mother and father about *their* hereditary characteristics. As that cell divided and redivided, that information was duplicated and now resides in every cell of your body.

Hereditary information is not just about the shape and color of your eyes, but also about the very fact that you have eyes—and that you are a human and not a snail or a cabbage. All that information, including the "construction plans" for building your body, is stored chemically in compounds called **nucleic acids.** 

#### **Nucleic-Acid Structure**

Like polysaccharides and polypeptides, nucleic acids are biological polymers. Nucleic acids are formed from equal numbers of three chemical units: a sugar, a phosphate group, and one of several nitrogenous bases. The "backbone" of the nucleic acid is a -sugar-phosphate-sugar-phosphate-chain, with various nitrogenous bases connected to the sugar units. **Figure 9** shows the structures of the four most common nitrogenous bases.



#### nucleic acid

an organic compound, either RNA or DNA, whose molecules are made up of one or two chains of nucleotides and carry genetic information

#### Figure 9

There are four common nitrogenous bases of nucleic acids. Thymine and cytosine bases have a single six-membered ring. Adenine and guanine bases have connected sixand five-membered rings.

#### DNA

deoxyribonucleic acid, the material that contains the information that determines inherited characteristics

internet connect

Topic: DNA

www.scilinks.ord

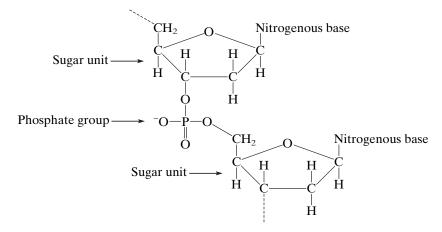
SciLinks code: HW4042

INKS. Teachers Asso

#### Deoxyribonucleic Acid, or DNA

*Deoxyribonucleic acid* is the full name of the most famous nucleic acid, which is usually known by the abbreviation **DNA.** DNA acts as the biochemical storehouse of genetic information in the cells of all living things.

The sugar in DNA is *deoxyribose*, which has a ring in which four of the atoms are carbon and the fifth atom is oxygen. The phosphate group comes from phosphoric acid,  $(HO)_3PO$ . Two of the –OH groups from the phosphoric acid condense with the –OH groups on two different sugar molecules, linking all three together as shown below.



The nitrogenous bases connect to the sugar units in the backbone. There is one base per sugar unit. Any one of the four bases—adenine, guanine, thymine, and cytosine—is connected along the strand at the sugar units. All genetic information is encoded in the sequence of the four bases, which are abbreviated to A, G, T, and C. Just as history is written in books using a 26-letter alphabet, heredity is written in DNA using a 4-letter alphabet.

Living things vary in the size and number of DNA molecules in their cells. Cells may have just one or many molecules of DNA. Some bacteria cells have a single molecule of DNA that has about 8 million bases. Human cells have 46 molecules of DNA that have a total of about 6 billion bases.

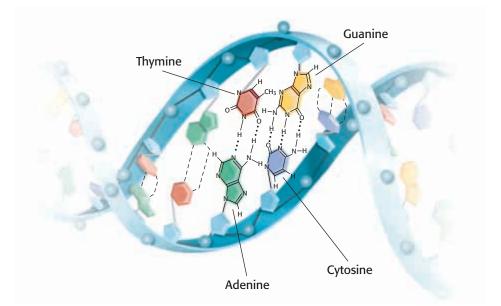


Figure 10

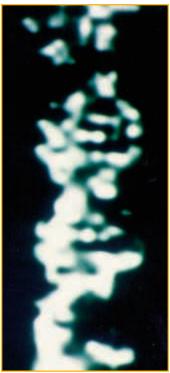
The three-dimensional structure of DNA is made stable by hydrogen bonding between base pairs.



#### **DNA's Three-Dimensional Structure**

There are single strands of DNA, but the biological polymer is mostly found as a double helix in which two DNA strands spiral around each other as shown in **Figure 11**. The two strands are not duplicates of each other. Instead, they are complementary. This means that where an adenine (A) is found in one strand, thymine (T) is found in the other. Likewise, a guanine (G) in one strand is matched with a cytosine (C) in the other.

The reason for the complementary nature of DNA can be seen in **Figure 10.** When A and T are lined up opposite each other, the two bases are ideally placed for forming two hydrogen bonds, which bond the two strands together. Likewise, G and C can easily form three hydrogen bonds between themselves. No other pairing can form the right hydrogen bonds to keep the strands together. Thus, the three-dimensional configuration of DNA looks like a twisted ladder or spiral staircase, with A–T and G–C base pairs providing the rungs or steps.



#### Figure 11

The double helix of DNA can be seen by scanningtunneling microscopy (above) or shown as a molecular model (above left).



# **Isolation of Onion DNA**

#### PROCEDURE

- 1. Place 5 mL of onion extract in a test tube. The extract was taken from whole onions that were processed in a laboratory.
- Hold the test tube at a 45° angle. Use a pipet to add
   mL of ice-cold ethanol to the tube one drop at a time. Note: Allow the ethanol to run slowly down the side of the tube so that it forms a distinct layer.
- **3.** Let the test tube stand for 2-3 min.
- **4.** Insert a **glass stirring rod** into the boundary between the onion extract and ethanol. Gently twirl the stirring rod by rolling the handle between your thumb and finger.
- **5.** Remove the stirring rod from the liquids, and examine any material that has stuck to it. You are looking at onion DNA. Touch the





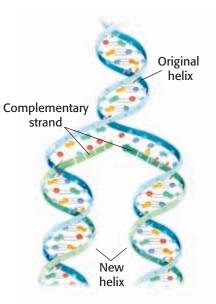
DNA to the lip of the test tube, and observe how it acts as you try to remove it.

#### ANALYSIS

- **1.** Why do you think the DNA is now visible?
- **2.** How has the DNA changed from when it was undisturbed in the onion's cells?

Figure 12

DNA replicates by building complementary strands on the single strands that form as the original helix unwinds.





#### gene

a segment of DNA that is located in a chromosome and that codes for a specific hereditary trait



# **DNA Replication**

There is a copy of your DNA in each cell in your body, because DNA is able to replicate itself efficiently. To begin replication, a part of the double helix unwinds, providing two strands. Each strand acts as a template for the making of a new strand. New nucleic acid units made by the cell meet up one by one with their complementary bases on the template. Hydrogen bonds form between the correct base pairs: A to T, T to A, C to G, and G to C. As the nucleic acid units line up on the template strand, covalent bonds form between the sugars and phosphate groups of neighboring units or the complementary strand, as shown in **Figure 12.** Eventually, the original double helix is replaced by two perfect copies.

# **RNA and Protein Synthesis**

Our proteins determine what our cells do. However, our DNA determines what these proteins are made of. A **gene** is a segment of DNA that has the code for the amino acid sequence to build a polypeptide. The way that the gene is translated into an amino-acid sequence is elaborate. It uses many proteins and another nucleic acid, *ribonucleic acid*, or RNA.

Protein synthesis begins with the cell making an RNA strand that codes for a specific protein. The DNA double helix unwinds and RNA units match up with the DNA bases. The process is similar to DNA replication. However, instead of using DNA units, the cell uses RNA units, which differ from DNA by an oxygen on the sugar unit and in one of the bases. RNA has the base *uracil*, shown in **Figure 13**, instead of thymine. The uracil bases hydrogen-bond with the adenine on the DNA strand, as in the following base sequence.

DNA strand: C C C C A C C C T A C G G T G RNA strand: G G G G U G G G A U G C C A C

The cell then uses the RNA strand as instructions for building a protein. Amino acids line up according to the sequence of bases in the RNA. The polypeptide chain grows as bonds form between the amino acids.

# **The Genetic Code**

There are 20 different amino acids but only four RNA bases. Thus, a single base cannot specify a single amino acid. In fact, a group of three, or a *triplet* of bases in RNA indicates a particular amino acid. For example, the sequence of bases GUC causes valine to be added to a growing polypeptide. The complete *genetic code* lists the RNA triplets and their corresponding amino acids. You can use **Skills Toolkit 1** to decode RNA sequences to their corresponding amino acid sequences, as shown below.

H H			
O H H			
Н			
Uracil			

RNA strand:	GGG	GUG	GGA	UGC	CAC
amino acid:	glycine	valine	glycine	cysteine	histidine

Because there are  $4^3 = 64$  triplet combinations of the four bases, most of the 20 amino acids are encoded by more than one triplet. Almost all living things use the same code to translate their proteins.

#### Figure 13

Uracil is a nitrogenous base that is unique to RNA. Uracil pairs with adenine.

# **Using the Genetic Code**

This table shows the triplet codes of RNA that specify each of the 20 amino acids. The triplets UAA, UAG, UGA, and AUG signal the end of the gene and the start of the next gene.

- **1.** Find the first base of the RNA triplet along the left side of the table.
- **2.** Follow that row to the right until you are beneath the second base triplet.

SKILLS

**3.** Move up or down in that section until you are even, on the right side of the chart, with the third base of the triplet.

First base	U	Sec C	cond base A	G	Third base
U	UUU UUC UUA	UCU UCC UCA Serine	UAU UAC UAA	UGU UGC UGA—Stop	U C A
	UUG	UCG	UAA Stop	UGG—Tryptophan	G
	CUU	CCU		CGU	U
с	CUC Leucine		CAU CAC Histidine	CGC Arginine	С
-	CUA	CCA	CAA CAG Glutamine	CGA	Α
	CUG	CCG	CAG	CGG	G
	AUU	ACU	AAU AAC Asparagine	AGU AGC Serine	U
Α	AUC Isoleucine	ACC Threonine			С
	AUA	ACA	AAA Lysine	AGA	Α
	AUG—Start	ACG	AAG Lysine	AGG Arginine	G
	GUU	GCU	GAU Aspartia said	GGU	U
G	GUC Valine	GCC Alanine	GAC Aspartic acid	GGC Glycine	С
U	GUA	GCA	GAA	GGA	Α
	GUG	GCG	GAG Glutamic acid	GGG	G

#### **The Genetic Code**



#### **DNA fingerprint**

the pattern of bands that results when an individual's DNA sample is fragmented, replicated, and separated



#### Figure 14

Scientists study images called autoradiographs, which show the pattern of nitrogenous bases in the DNA of an organism.

# **Gene Technology**

After learning the role that DNA plays in life, biological chemists have gone on to research ways of using DNA that differ from natural processes. These efforts have many benefits and promise many more to come. But at the same time, gene technology has raised fears about the possibilities of misuse or mistake, as well as ethical issues about the uniqueness and sanctity of life.

### **Mapping and Identifying DNA**

There are thought to be about 30 000 genes in human DNA. However, genes are only a tiny part of our DNA. There are large parts of our DNA that either have no function or have functions that have not been found yet.

Both the coding and noncoding base sequences differ from person to person. Unless you have an identical twin, the chance that someone else shares your DNA pattern is next to zero. Because no one else has the same DNA as you, your DNA pattern gives a unique "fingerprint" of you and your cells. Scientists use a technique called **DNA fingerprinting** to identify where a sample of DNA comes from. In DNA fingerprinting, scientists compare *autoradiographs* of DNA samples, such as those shown in **Figure 14.** Autoradiographs are images that show the DNA's pattern of nitogenous bases.

You may have heard that DNA fingerprinting is used in forensics to prove whether a suspect can be linked to a crime. There are other applications. Two people who are closely related to each other have DNA patterns that are more similar than the DNA of two unrelated people, so DNA is useful in identifying a person's family members and tracing heredity. Likewise, because species that share a common extinct ancestor have similar DNA patterns, scientists can track presumed evolutionary links.

# **Identifying DNA from Small Samples**

It takes a lot of DNA to make a DNA fingerprint. However, forensic applications of DNA fingerprinting can make use of a single hair, or the smallest trace of blood. Scientists can use small samples of DNA because they can rapidly copy, or "amplify," DNA strands. By making many copies of a tiny sample of DNA, a scientist can make enough DNA to see the pattern of bases.

Scientists use a method called *polymerase chain reaction*, or PCR, which replicates a short "targeted" sequence of double-stranded DNA. Large amounts of the four monomeric components of DNA are added to a solution that has the DNA, an enzyme, and *primers*. A primer is a short length of single-stranded DNA that has the complementary sequence of the first few bases of the target. The solution is then subjected to a number of heating-cooling cycles. Heating denatures the DNA and separates the double strands. Cooling causes the primer to connect to the end of the target. The enzyme then replicates the DNA using the primer as a starting point. In this way, the amount of DNA is doubled during each cooling. After 20 cycles, the amount of DNA increases by a factor of 2<sup>20</sup>, or more than 1 million.



#### Figure 15

**a** Each of these identical twins has the same genetic information as her sister.



**b** Growers can produce many orchids by artificial cloning of the meristem tissue of a single orchid plant.



**c** The kitten at left is an artificial clone of an adult calico cat.

#### Cloning

Identical twins arise from the chance splitting of a group of embryonic cells early in the growth of a human baby. Each cell of a very young embryo can grow into a complete organism, but this ability is lost as an embryo grows larger and its cells become more specialized.

Undifferentiated cells are cells that have not yet specialized to become part of a specific tissue in the body. These cells include *stem cells* in animals and *meristem* cells in plants, which may be cultured artificially so they grow into complete organisms. These organisms are genetically identical to the organisms from which the cells were harvested and are **clones** of their "parent." Cloning a mammal is a difficult task. However, it was accomplished in 1997 by Scottish scientist Ian Wilmut. His work produced a sheep named Dolly. Dolly's genes were taken from the mammary cell of one sheep and placed in the enucleated, or empty, egg cell of another sheep. Dolly's embryo was then raised in the uterus of a third sheep. Scientists have artificially cloned many other living things—not only sheep, but plants, such as orchids, and other animals, such as the kitten shown in **Figure 15**.

#### clone

an organism that is produced by asexual reproduction and that is genetically identical to its parent; to make a genetic duplicate

#### **Recombinant DNA**

The greatest advances in gene technology have come from *recombinant DNA technology*. Making use of proteins that cut and reconnect DNA molecules, scientists have learned to insert genes from one species into the DNA of another. When this **recombinant DNA** is placed in a cell, the cell is able to make the protein coded by the foreign gene.

The earliest success was in redesigning the DNA of bacteria to make human insulin, a protein that people with diabetes lack. Many proteins can be made in this way, and drug companies are rapidly finding ways to cure diseases and make life-saving drugs using recombinant DNA.

Bacteria are not the only living things that have been treated with recombinant DNA. Plants have been made more resistant to insects and frost damage. Spiders do not make large quantities of spider silk proteins, which may be used as strong building materials, so genetically changed goats with spider genes make milk that has these potentially useful proteins. This very active scientific field has grown much since the late 1900s.

Though genetically changed organisms offer new solutions to many difficult problems, many people worry about the drawbacks of using such technologies. For example, a genetically changed organism may thrive so well in an ecosystem that natural organisms cannot compete and are wiped out. Also, some people object to products that come from recombinant DNA because of ethical issues about the creation of new life forms for human use.

# **3** Section Review

# **UNDERSTANDING KEY IDEAS**

recombinant DNA

DNA molecules that are

artificially created by combining DNA from different sources

- **1.** From what three components is DNA made?
- **2.** Describe the three-dimensional shape of DNA.
- **3.** Describe how DNA uses the genetic code to control the synthesis of proteins.
- **4.** Why is a very small trace of blood enough for DNA fingerprinting?
- **5.** What was the first protein to be made commercially by recombinant DNA technology?

# **PRACTICE PROBLEMS**

**6.** For what sequence of amino acids does the RNA base sequence AUGAAGUUUG-GCUAA code?

- **7.** A segment of a DNA strand has the base sequence ACGTTGGCT.
  - **a.** What is the base sequence in a complementary strand of RNA?
  - **b.** What is the corresponding amino acid sequence?
  - **c.** What is the base sequence in a complementary strand of DNA?

# **CRITICAL THINKING**

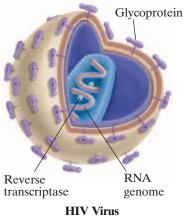
- 8. Why might identical twins be called clones?
- **9.** What features of the four base pairs make them ideal for holding DNA strands together?
- **10.** Is it possible to specify the 20 amino acids using only two base pairs as the code? Explain.

# SCIENCE AND TECHNOLOGY



# **Protease Inhibitors**

HIV, or human immunodeficiency virus, is the virus that causes AIDS by severely weakening the human immune system. Since the discovery of HIV in 1983, scientists have searched for drugs that will combat the growth of the virus in human cells. Protease inhibitors are one of



the newest classes of drugs to be developed.

Viruses are not living cells. They are bits of genetic material (RNA or DNA) combined with protein molecules. Viruses enter (infect) cells and release their genetic material. The cell uses this genetic material as a code to make more viruses.

The HIV virus is a *retrovirus*, a virus that contains RNA, which it carries into the cell along with an enzyme called *reverse* transcriptase. The HIV virus uses the reverse transcriptase enzyme to make a DNA copy of the RNA genetic pattern. The DNA segment enters the cell's nucleus, where it becomes a part of the cell's genes. There, it causes the cell to make all of the parts needed to make new viruses. The new viruses assemble and leave the cell to infect new cells. The cell is usually destroyed in the process.

# **Inhibiting Viral Reproduction**

Most of the drugs that have been used to treat HIV infections are compounds that inhibit the reverse transcriptase enzyme, in turn preventing the RNA from forming a DNA copy. The new drugs, protease inhibitors, do their work after the parts of the virus have been made. The polypeptides that are needed to put together new viruses must be cut apart into the individual proteins. Protease is an enzyme that breaks the polypeptides in the right places. Inhibiting protease keeps many of the new viruses from forming.

# Questions

- 1. Research to find out more about HIV. Identify the kind of cells the virus attacks, and describe how the viral infection leads to AIDS.
- 2. Find out more about other retroviruses. How are drugs used to combat infections caused by these retroviruses?

**AREER APPLICATION** 



# **Nurse Practitioner**

A nurse practitioner does all of the things that registered nurses in hospitals or physicians' offices do. In fact, most nurse practitioners (NPs) begin as nurses and, after a few years of experience, study to become a nurse practitioner. Nurse practitioners have some of the same responsibilities as physicians. NPs can do extensive diagnoses of disease, carry out medical tests, counsel families, and in some cases, prescribe medicine. They often have specialties, such as pediatrics, mental health, or geriatrics. For some families, the NP is the primary health care provider.



# S E C T I O N



# **Energy in Living Systems**

#### **Key Terms**

- photosynthesis
- respiration
- ATP



#### photosynthesis

the process by which plants, algae, and some bacteria use sunlight, carbon dioxide, and water to produce carbohydrates and oxygen

#### Figure 16

Plants use carbon dioxide, water, and sunlight to produce oxygen and glucose. Glucose is used by plants and animals to produce chemical energy in the form of a substance called *ATP*.

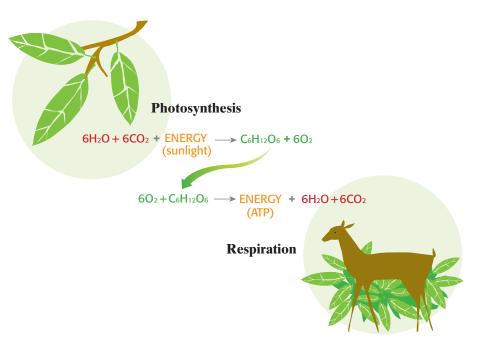
### **O**BJECTIVES

- **Explain** how plants use photosynthesis to gather energy.
- **Explain** how plants and animals use energy from respiration to carry out biological functions.

# **Obtaining Energy**

Moving our muscles is one way in which we use energy, but many other ways that we use energy are harder to see. We use energy in digesting our food, in pumping our blood, in keeping warm, and in making the many compounds that our bodies need to function and grow. Energy is needed for every action of every organ in our bodies. All living things need energy to build and repair themselves and to fuel their activities. With rare exceptions, all forms of life on Earth draw energy ultimately from sunlight. Green plants get energy directly from the sun's rays through the process of **photosynthesis.** Other living things rely on plants, directly or indirectly, as their source of energy.

The flow of energy throughout an ecosystem is related to the carbon cycle. The carbon cycle follows carbon atoms as they become part of one compound and then another. The reactions that involve these carbon compounds, shown in **Figure 16**, give plants and animals the energy that they need.

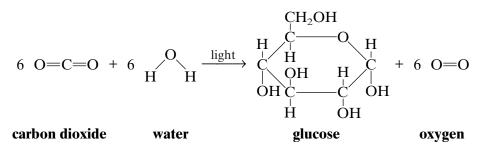


#### **Plants Use Photosynthesis as a Source of Carbohydrates**

Look at the diagram of the carbon cycle shown in **Figure 16.** Notice that the reactants needed for the second equation—glucose and oxygen—are produced in the first equation, photosynthesis. And the reactants and conditions needed for the first equation—carbon dioxide, water, and energy—are produced in the second equation, although the energy is in a different form.

Most plants use *chlorophyll*, a magnesium-containing organic molecule, to capture the energy of sunlight. The light absorbed by the chlorophyll is mostly from the red and the blue regions of the visible spectrum. What is reflected is green light, from the central region of the spectrum, which accounts for the color of most plants.

The overall chemistry of photosynthesis, which takes place in green plants and many other living things, such as the algae in **Figure 17**, is described by the following endothermic equation.



#### Animals Consume Carbohydrates as a Source of Energy

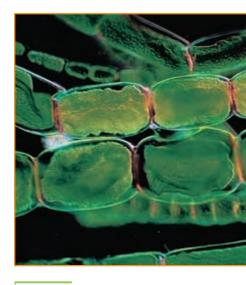
The carbohydrates that plants make by photosynthesis are used as a source of energy, not only by plants themselves, but also by animals.

Both plants and animals need carbohydrates for energy, and both plants and animals store simple carbohydrates by making them into larger carbohydrate polymers, such as starch and glycogen. Because animals cannot make carbohydrates directly from the sun's energy as plants do, animals eat plants or other animals to obtain the carbohydrates that plants have made. **Figure 18** shows one way that we get plant carbohydrates. Once an animal eats a plant, it breaks the plant's larger carbohydrates down into simpler carbohydrates, such as glucose. Glucose, which is soluble in blood, can be carried to the rest of the body for energy use.



#### Figure 18


Carbohydrates, such as the starch found in this baked potato, are the main energy source for most humans.



#### Figure 17

Green plants and algae have chlorophyll, a multiringed compound that contains magnesium.





#### Figure 19

Muscular activity leads to an increase in respiration rate.

#### respiration

the process by which cells produce energy from carbohydrates; atmospheric oxygen combines with glucose to form water and carbon dioxide

# **Using Energy**

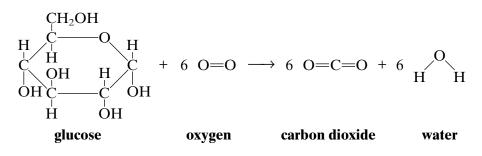
Glucose itself is changed into a more readily available source of energy through *respiration*. The equation for chemical respiration is shown in **Figure 16.** In everyday speech, *respiration* means getting gases into and out of the lungs. In biological chemistry, **respiration** refers to the entire process of getting oxygen into body tissues and allowing it to react with glucose to generate energy.

# **Respiration Requires Oxygen and Glucose**

You may have noticed that you breathe more heavily when you exercise, as does the runner in **Figure 19.** This is because you need to get more oxygen into your system and you need to remove carbon dioxide more rapidly from your system.

The lungs move oxygen from the air into the blood as oxygencarrying hemoglobin. The lungs also move carbon dioxide out of the blood—where it is present as  $HCO_3^-(aq)$  and  $H_2CO_3(aq)$ —and into the air. The bloodstream carries oxygen and glucose to all the cells of your body for respiration. The bloodstream must also remove the products of respiration. That is, it takes carbon dioxide to the lungs, and it takes water to the kidneys.

Chemical respiration, or *cellular respiration*, takes place in the cells of a plant or animal and is fueled by glucose and oxygen. The overall process is the opposite of the photosynthesis reaction, as shown in the following equation.



For every molecule of glucose that is broken down by respiration, six molecules of oxygen,  $O_2$ , are consumed. The overall process produces six molecules of carbon dioxide,  $CO_2$ , and six molecules of water.

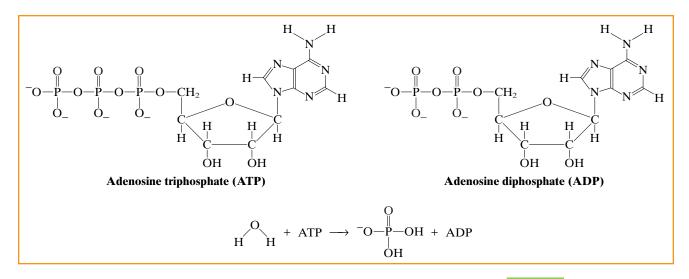
# **Respiration Is Exothermic**

While photosynthesis takes in energy, respiration gives off energy. The thermodynamic values for the equation below show that the reaction is very exothermic ( $\Delta H = -1273 \text{ kJ}$ ) and highly spontaneous ( $\Delta G = -2880 \text{ kJ}$ ).

$$C_6H_{12}O_6(aq) + 6O_2(g) \longrightarrow 6CO_2(g) + 6H_2O(l)$$

However, the goal of cellular respiration is not to liberate energy as heat or light but to produce chemical energy in the form of special polyatomic ions, as discussed next.





#### Adenosine Triphosphate and Adenosine Diphosphate

Adenosine triphosphate, **ATP**, and adenosine diphosphate, ADP, are the high-energy and low-energy forms of a chemical that acts as energy "cash" in biological systems. The structures of ATP and ADP are shown in **Figure 20**. The main structural difference between them is that ATP has an extra phosphate group,  $-PO_3^-$ .

The hydrolysis of ATP to ADP is exothermic ( $\Delta H = -20$  kJ) and spontaneous, as the following equation shows.

$$ATP(aq) + H_2O(l) \longrightarrow ADP(aq) + H_2PO_4(aq) \qquad \Delta G = -31 \text{ kJ}$$

Many reactions in a cell would not take place spontaneously if left alone. These reactions can "use" the spontaneity of ATP hydrolysis to take place by coupling with the ATP  $\rightarrow$  ADP reaction. ATP hydrolysis thus allows these other nonspontaneous reactions to take place.

#### **The Two Stages of Cellular Respiration**

Cellular respiration has two stages. Both stages produce ATP. The first stage of cellular respiration includes *glycolysis*. The name means "glucose-splitting," which makes sense because the six-carbon glucose is split into two molecules of pyruvic acid,  $CH_3COCOOH$  or  $C_3H_4O_3$ . The glycolysis reaction has about a dozen steps. Other products react further to make more ATP. The net gain of eight ATP is shown in the following equation.

$$C_6H_{12}O_6 + O_2 + 8ADP + 8H_2PO_4^- \longrightarrow 2C_3H_4O_3 + 8ATP + 10H_2O$$

The second stage of cellular respiration, called the *Kreb's cycle*, also has several steps. The overall result is the oxidation of pyruvic acid to form  $CO_2$ , as shown in the following equation.

$$2C_{3}H_{4}O_{3} + 5O_{2} + 30ADP + 30H_{2}PO_{4}^{-} \rightarrow 6CO_{2} + 30ATP + 34H_{2}O$$

The two stages together produce 38 ATP ions per glucose molecule. The reaction for glucose has an enthalpy change of -1273 kJ. Thus,  $(38 \times -20 \text{ kJ})/(-1273 \text{ kJ})$  or 60% of the energy of glucose has been stored as ATP. The remaining energy helps to keep the body warm.

#### Figure 20

The hydrolysis of ATP produces ADP and releases energy.

#### ATP

adenosine triphosphate, an organic molecule that acts as the main energy source for cell processes; composed of a nitrogenous base, a sugar, and three phosphate groups



able 4 Approximate Cost of Daily Activities					
Activity (for 30 min)	Energy required (kJ)	ATP required (mol)			
Running	1120	56			
Swimming	840	42			
Bicycling	1400	70			
Walking	560	28			

# Table 4 Approximate "Cost" of Daily Activities

# **ATP Is Energy Currency**

The conversion of ATP to ADP gives the energy needed for many cellular activities. So, ATP represents energy that is immediately available in the cell. Also, ATP is continuously resynthesized by cellular respiration as long as an organism is alive.

On the molecular level, there are three kinds of work that a cell does, and ATP gives the energy needed for them all. ATP gives the energy needed for *synthetic work*, making compounds that do not form spontaneously because they are accompanied by a positive  $\Delta G$ . By coupling the reaction to the ATP  $\rightarrow$  ADP conversion, the overall process becomes spontaneous. ATP also gives the energy needed for *mechanical work*. The ATP  $\rightarrow$  ADP conversion changes the shape of muscle cells, which allows muscles to flex and move. Finally, the ATP  $\rightarrow$  ADP conversion fuels *transport work*, carrying solutes across a membrane. Again, the ATP  $\rightarrow$ ADP conversion is harnessed to allow specific proteins in the membrane to pump ions into or out of the cell. **Table 4** shows just how much ATP is needed for some daily activities.



# **UNDERSTANDING KEY IDEAS**

- **1.** What are two reactions that involve carbon and together give plants energy?
- **2.** Write the chemical reaction representing the photosynthesis of glucose.
- **3.** What role does the bloodstream play in respiration?
- **4.** Write the net equation for the reaction that makes ATP and pyruvic acid from glucose during cellular respiration.
- **5.** Briefly, what biological role is played by ATP?

# **CRITICAL THINKING**

- **6.** To some small extent, plants make some ATP during photosynthesis. Why can't plants use photosynthesis as an energy source all the time instead of making carbohydrates?
- **7.** In what sense is it true to say that sunlight fills the energy needs of a cheetah?
- **8.** Explain the roles of glycogen, glucose, and ATP as energy sources in animals.
- **9.** For chemical reactions, Gibbs energy is a more important quantity than enthalpy. Show that the efficiency of the glucose to ATP conversion in terms of  $\Delta G$  is only 41%.
- **10.** Explain how nonspontaneous biochemical reactions can take place with the help of ATP.

Magnesium

Where is Mg? **Earth's crust** 2.5% by mass

Sea water 0.13% by mass



#### **Magnesium: An Unlimited Resource**

Extracting magnesium from sea water is an efficient and economical process. Sea water is mixed with lime, CaO, from oyster shells to form insoluble magnesium hydroxide, Mg(OH)<sub>2</sub>, which can be easily filtered out. Hydrochloric acid is added to the solid to form magnesium chloride. The electrolysis of molten magnesium chloride will produce pure magnesium metal.

#### Industrial Uses

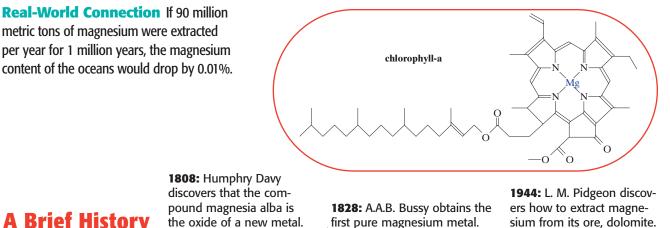
- Magnesium oxide, MgO, is used in paper manufacturing, as well as in fertilizers, medicine, and household cleaners.
- Aqueous magnesium hydroxide, Mg(OH)<sub>2</sub>, is known as *milk of magnesia*, an antacid.
- Magnesium alloys are used in aircraft fuselages, engine parts, missiles, luggage, optical and photo equipment, lawn mowers, and portable tools.



24.3050

 $[Ne]3s^2$ 

Spinach is a good source of dietary magnesium. Magnesium is the central atom in the green plant pigment chlorophyll.



**A Brief History** 

#### 1800

1833: Michael Faraday makes magnesium metal through the electrolysis of molten magnesium chloride.

first pure magnesium metal.

sium from its ore, dolomite.

#### 1900

1852: Robert Bunsen designs an electrolytic cell that allows molten Mg to be collected without burning when it makes contact with the air.

#### Questions

1700

- 1. Find out more about chlorophyll. How is chlorophyll's structure important to its role in photosynthesis?
- 2. Magnesium is used to make fireworks. Find out what property makes this substance useful in fireworks.



# **CHAPTER HIGHLIGHTS**

#### **KEY IDEAS**

#### **SECTION ONE** Carbohydrates and Lipids

- Carbohydrates are compounds of carbon, hydrogen, and oxygen made by living things for energy storage and support. They can be ringed and have many –OH groups.
- Carbohydrates are classified into monosaccharides, disaccharides, or polysaccharides according to the number of rings present. The smaller carbohydrates are called *sugars*.
- Sugars combine by condensation, a reaction in which a water molecule is formed. The reverse reaction, hydrolysis, breaks down polysaccharides into smaller carbohydrate units.
- Lipids are nonpolar molecules that include fats, phospholipids, steroids, and waxes.

#### **SECTION TWO** Proteins

- The 20 amino acids from which proteins are formed all have the formula H<sub>2</sub>N-CHR-COOH. They differ in the identity of *R*, which stands for different side chains.
- Proteins are formed by condensation of amino acids.
- The form and function of a protein depends on its three-dimensional shape, which itself depends on the amino acid sequence in the polypeptide chain.

#### **SECTION THREE** Nucleic Acids

- Nucleic acids are made of -phosphate-sugar-phosphate-sugar- chains with nitrogenous bases connected to the sugar units.
- DNA uses four bases and forms a double helix by specific A–T and G–C pairing. Replication can take place only when the helix splits apart.
- The arrangement of base triplets on DNA encodes genetic information by dictating the synthesis of proteins.
- Gene technologies involve working with DNA and include DNA fingerprinting, cloning, and recombinant DNA.

#### **SECTION FOUR** Energy in Living Systems

- Green plants use solar energy, carbon dioxide, and water to synthesize glucose during photosynthesis.
- The reverse of photosynthesis is respiration, in which glucose is broken down into carbon dioxide and water. Energy is harvested in the process by the production of about 38 ATP ions per glucose molecule.
- Through the release of energy during the breaking of its third phosphate bond, ATP fuels life's processes: motion, synthesis, and transport.

#### **KEY TERMS**

carbohydrate monosaccharide disaccharide polysaccharide condensation reaction hydrolysis lipid

protein amino acid polypeptide peptide bond enzyme denature

nucleic acid DNA gene DNA fingerprint clone recombinant DNA

photosynthesis respiration ATP

#### **KEY SKILLS**

**Using the Genetic Code** Skills Toolkit 1 p. 729

# CHAPTER REVIEW 20

#### **USING KEY TERMS**

- **1.** What do all carbohydrates have in common?
- 2. How are carbohydrates classified?
- **3.** What type of reaction changes sugars into polysaccharides?
- 4. Where are peptide bonds found?
- **5.** Describe and name the four different levels of protein structure.
- **6.** What is an enzyme, and what is a proteolytic enzyme?
- **7.** Contrast the terms nucleic acid, DNA, and gene.
- 8. Name three examples of gene technologies.
- 9. Describe how green plants use sunlight.
- **10.** What does *respiration* mean in everyday language, and what larger meaning does it have in biological chemistry?
- **11.** Describe the role of ATP and what the name *ATP* stands for.

#### **UNDERSTANDING KEY IDEAS**

#### **Carbohydrates and Lipids**

- **12.** What different roles do the polysaccharides starch and cellulose play in plant systems?
- **13.** Both cholesterol and oleic acid are lipids. What property do they have in common?

#### **Proteins**

- **14.** List the four groups attached to the central carbon of an amino acid.
- **15.** What are the products of protein synthesis?

- **16.** How is a disulfide bridge formed?
- **17.** What is the *lock-and-key* model of enzyme action?

#### **Nucleic Acids**

- **18.** Describe the structure of a DNA molecule and what the name *DNA* stands for.
- **19.** In DNA replication, why is a G on the original strand partnered by a C on the complementary strand, and not by an A, a T, or a G?
- **20.** What is the genetic code? Give an example of how it is used.
- **21.** What is recombinant DNA technology?
- **22.** Describe the procedure for DNA amplification by polymerase chain reaction (PCR).

#### **Energy in Living Systems**

- **23.** Identify the specialized molecule that absorbs light in photosynthesis.
- **24.** Write the balanced chemical equation that describes the overall process in photosynthesis.
- **25.** Explain why plants are generally green.
- **26.** What is glycolysis?
- **27.** How are living things able to respond immediately to energy-demanding situations?

### PRACTICE PROBLEMS

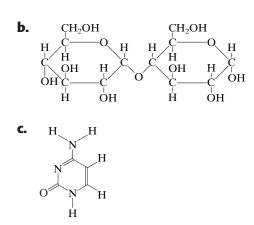
#### Skills Toolkit 1 Using the Genetic Code

28. What sequence of amino acids do the following RNA base sequences code?a. AAG AUU GGA CACb. AUG UCU UCG AGU UCA UAG

- **29.** A segment of a DNA strand has the base sequence TACACACGTTGGATT.
  - **a.** What is the base sequence in a complementary strand of RNA?
  - **b.** What is the corresponding amino acid sequence?
- **30. a.** Write one possible RNA sequence that codes for the following amino acids: aspartic acid-glutamine-tryptophan.
  - **b.** What is the sequence in a complementary strand of DNA?

#### **MIXED REVIEW**

- **31.** Imagine that you have created a very short polypeptide from the following RNA sequence: GACGAAGGAGAG.
  - **a.** What is the amino acid sequence of the polypeptide?
  - **b.** What property does the polypeptide have?
- 32. Write balanced chemical equations to describe the following metabolic processes:
  (a) starch → glucose; (b) glucose → carbon dioxide; (c) ATP → ADP.
- **33.** Identify each of the following structures as a carbohydrate, an amino acid, or a nitrogenous base.
  - a. SH  $CH_2$   $H_2N$ -COOH H



#### **CRITICAL THINKING**

- **34.** Explain how a similar reaction forms three kinds of biological polymers: polysaccharides, polypeptides, and nucleic acids.
- **35.** How is it possible to denature a protein without breaking the polypeptide chain?
- **36.** Why is a special molecule, hemoglobin, needed to move oxygen *from* the lungs, while no molecule is needed to move carbon dioxide *to* the lungs?
- **37.** Compare the advantages and disadvantages of DNA fingerprinting compared with literal fingerprints as a forensic tool.
- **38.** A lab technician sweeps his hair back while he prepares a sample for polymerase chain reaction (PCR). Later, the DNA fingerprinting tests of the sample indicate that the lab technician was at the scene of the crime. What other explanation is there for the results of the DNA test?
- **39.** Explain how all of the following statements can be true: "Many plants use *starch* to provide energy"; "Energy is supplied by *glucose* in both plants and animals"; and "*ATP* is the energy source in all living cells."

#### **ALTERNATIVE ASSESSMENT**

- **40.** News reports about gene technology are sometimes one-sided, stressing the advantages but ignoring the dangers, or vice versa. Find such a report and write "the other side of the story."
- **41.** Research to find out more about the structure of phospholipids and the properties that make them ideal for the construction of cell membranes.

#### **CONCEPT MAPPING**

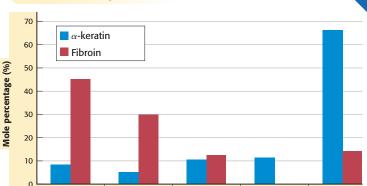


**42.** Use the following terms to create a concept map: *DNA*, *polypeptides*, *amino acids*, *nucleic acids*, and *carbohydrates*.

### FOCUS ON GRAPHING

Study the graph below, and answer the questions that follow. For help in interpreting graphs, see Appendix B, "Study Skills for Chemistry."

- **43.** What characteristic of the two proteins in this bar graph is being compared?
- 44. The two proteins compared are α-keratin in wool and fibroin in spider silk. Which color represents the protein found in wool?
- **45.** According to the graph, what is significant about spider fibroin protein?
- **46.** What are the mole percentages of alanine in  $\alpha$ -keratin and fibroin?
- **47.** Why do you think the mole percentages of all of the amino acids are not shown?
- 48. Spider fibroin protein is a much stronger material than α-keratin in wool. Violet would like to create a strong protein for



Serine

Amino Acid

Cvsteine

Other<sup>3</sup>

#### Amino Acid Composition of Proteins in Wool and Silk

manufacturing fishing line. What amino acids might she decide to use to build the protein? Use the graph to support your answer.

Alanine

Glycine

### TECHNOLOGY AND LEARNING

#### **49. Graphing Calculator**

#### Polypeptides and Amino Acids

**Go to Appendix C.** If you are using a TI-83 Plus, you can download the program PEPTIDE and run the application as directed. If you are using another calculator, your teacher will provide you with keystrokes to use. There are 20 amino acids that occur in proteins found in nature. The program will prompt you to input a number of amino acids. After you do, press ENTER. The program will respond with the number of different straight-chain polypeptides possible given that number of amino acid units.

**a.** Aspartame is an artificial sweetener that is a dipeptide, a protein made of two amino acids. How many possible dipeptides are there?

**b.** Enkephalins produced in the brain serve to help the body deal with pain. Several of them are pentapeptides. That is, they are polypeptides made of five amino acids. How many different pentapeptides are there?

**c.** The calculator uses the following equation: number of polypeptides =  $20^{(number of amino acids)}$ 

This equation can also be expressed as:

number of polypeptides =

 $(2^{(number of amino acids)})(10^{(number of amino acids)})$ 

Given this equation, estimate how many possible polypeptides there are that are made of 100 amino acids? (Hint: The answer is too large for your calculator. However, you can use the graphing calculator to find the value of  $2^{(number of amino acids)}$ .)

## **U** STANDARDIZED TEST PREP



#### UNDERSTANDING CONCEPTS

Directions (1-3): For each question, write on a separate sheet of paper the letter of the correct answer.

- **1** During enzyme catalysis, to which of these does a substrate bind?
  - A. DNA
- **C.** a disulfide bridge
- **B.** an active site
- **D.** a monosaccharide
- 2 Why don't lipids dissolve in water?
  - **F.** One end of the molecule is hydrophilic.
  - **G.** A large portion of the molecule is hydrophobic.
  - H. The molecule contains one or more double bonds.
  - **I.** Lipid molecules have no functional groups, so they do not interact with water.

3 What is the function of the conversion of ATP to ADP in cellular respiration?

- **A.** It absorbs excess energy for later use.
- **B.** It catalyzes the breaking apart of a glucose molecule.
- **C.** It provides the energy needed to allow nonspontaneous reactions to occur.
- **D.** It produces the oxygen necessary for the reactions involved in the Kreb's cycle.

#### Directions (4-6): For each question, write a short response.



In terms of energy, how do photosynthesis and cellular respiration differ?

5 In addition to the polysaccharide, what two substances are required for the reaction that converts polysaccharides into sugars inside cells?

**6** For the hydrolysis of ATP,  $\Phi H = -21 \text{ kJ/mol}$ . What information does this  $\Phi H$  value provide about the reaction?

#### **READING SKILLS**

Directions (7-8): Read the passage below. Then answer the questions.

In 1953 James Watson and Francis Crick proposed a model for the structure of the DNA molecule, based on data about the size and function of the molecule. They built a physical model of their proposed structure in order to help them understand how the molecule functions. Their proposed structure, which consisted of a double helix of two complementary polymer chains, enabled them to predict how DNA replicates.



7 Why is the double helix structure important to the function of DNA molecules?

- **F.** The bases could not link together in the correct order in any other form.
- **G.** DNA molecules would be too large if they did not form a double helix.
- H. The double helix allows two complementary, but separable, sequences to exist.
- **I.** The double helix shape is the only arrangement that allows the two strands to join together with covalent bonds.
- 8 Why could PCR techniques not be developed until after the current model of DNA had been proposed?
  - A. Until the model was developed, scientists could not identify the components of DNA.
  - **B.** People objected to using DNA on ethical grounds.
  - **C.** DNA molecules are too small to see with a conventional microscope.
  - **D.** The replication process can only be understood in the context of the arrangement of the components of DNA.

#### **INTERPRETING GRAPHICS**

Directions (9–13): For each question below, record the correct answer on a separate sheet of paper.



9 Which of the following statements about enzyme catalysis is true?

- **F.** The enzyme molecule is used only once.
- **G.** The reactant binds to an active site on the enzyme.
- **H.** The enzyme must be denatured before it can participate in a reaction.
- I. Reaction energy must be supplied to cause the enzyme to form the proper shape.

The table below shows three levels of protein structure. Use it to answer questions 10 through 13.

#### **Levels of Protein Structure**

Primary structure	Secondary structure	Tertiary structure
valine proline	$\beta$ -pleated sheet	

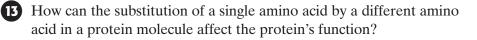
- 10 What is considered the primary structure of a protein molecule?
  - **A.** the sequence of amino acids held together by covalent bonds
  - **B.** a chain of sugar molecules held together in a long polymeric chain
  - **C.** groups of amino acids held into a rigid structure by hydrogen bonding
  - **D.** a three-dimensional model of the monomers involved in forming the protein molecule

11 Which of these bond types is primarily responsible for defining the secondary structure of a protein?

- **F.** covalent
- **G.** hydrogen
- **H.** ionic
- I. metallic

12 What forces are primarily responsible for the secondary structure of a protein?

- A. covalent bonds that form a bridge across sections of the chain
- **B.** interactions between parts of the protein that have partial electric charges
- **C.** the grouping of several different protein chains to form a large superstructure
- **D.** attractive and repulsive forces of molecules around the protein such as water and fats





If you come upon a word you do not know, try to identify its prefix, suffix, or root. Sometimes knowing even one part of the word will help you answer the question.

# LABORATORY PROGRAM

00 mi



Working in the World of a Chemist748
Materials List for Investigations750
Safety in the Chemistry Laboratory751
Safety Quiz755

#### **Skills Practice Labs and Inquiry Labs**

Skills Practice Lab 1: Inquiry Lab 1:	Laboratory Techniques Conservation of Mass—Percentage of Water in Popcorn	
Skills Practice Lab 2: Inquiry Lab 2:	Separation of Mixtures	
Skills Practice Lab 3: Inquiry Lab 3:	Flame Tests	
Skills Practice Lab 4:	The Mendeleev Lab of 1869	778
Skills Practice Lab 7: Inquiry Lab 7:	Percent Composition of Hydrates Hydrates—Gypsum and Plaster of Paris	
Skills Practice Lab 9: Inquiry Lab 9:	Stoichiometry and Gravimetric Analysis	
Skills Practice Lab 10:	Calorimetry and Hess's Law	792
Skills Practice Lab 13:	Paper Chromatography of Colored Markers	800
Skills Practice Lab 15A: Skills Practice Lab 15B: Inquiry Lab 15B:	Drip-Drop Acid-Base Experiment Acid-Base Titration of an Eggshell Acid-Base Titration—Industrial Spill	808
Skills Practice Lab 16:	Reaction Rates	814
Skills Practice Lab 17: Inquiry Lab 17:	Redox Titration	
Skills Practice Lab 19:	Polymers and Toy Balls	824



### Working in the World of a Chemist

#### **Meeting Today's Challenges**

Even though you have already taken science classes with lab work, you will find the two types of laboratory experiments in this book organized differently from those you have done before. The first type of lab is called a Skills Practice Lab. Each Skills Practice Lab helps you gain skills in lab techniques that you will use to solve a real problem presented in the second type of lab, which is called an Investigation. The Skills Practice Lab serves as a Technique Builder, and the Investigation is presented as an exercise in Problem Solving.


Both types of labs refer to you as an employee of a professional company, and your teacher has the role of supervisor. Lab situations are given for real-life circumstances to show how chemistry fits into the world outside of the classroom. This will give you valuable practice with skills that you can use in chemistry and in other careers, such as creating a plan with available resources, developing and following a budget, and writing business letters.

As you work in these labs, you will better understand how the concepts you studied in the chapters are used by chemists to solve problems that affect life for everyone.

#### **Skills Practice Labs**

The Skills Practice Labs provide step-by-step procedures for you to follow, encouraging you to make careful observations and interpretations as you progress through the lab session. Each Skills Practice Lab gives you an opportunity to practice and perfect a specific lab technique or concept that will be needed later in an Investigation.





### What Should You Do Before a Skills Practice Lab?

Preparation will help you work safely and efficiently. The evening before a lab, be sure to do the following:

- Read the lab procedure to make sure you understand what you will do.
- Read the safety information that begins on page 751, as well as any safety information provided in the lab procedure itself.
- Write down any questions you have in your lab notebook so that you can ask your teacher about them before the lab begins.
- Prepare all necessary data tables so that you will be able to concentrate on your work when you are in the lab.

### What Should You Do After a Skills Practice Lab?

Most teachers require a lab report as a way of making sure that you understand what you are doing. Your teacher will give you specific details about how to organize your lab reports, but most lab reports will include the following:

♦ title of the lab

- summary paragraph(s) describing the purpose and procedure
- data tables and observations that are organized and comprehensive
- worked-out calculations with proper units
- answers that are, boxed, circled, or highlighted for items in the Analysis and Interpretation, Conclusion, and Extensions sections

#### **Inquiry Labs**

The Inquiry Labs differ from Skills Practice Labs because they do not provide step-by-step instructions. In each Inquiry Lab, you are required to develop your own procedure to solve a problem pre-



sented to your company by a client. You must decide how much money to spend on the project and what equipment to use. Although this may seem difficult. Inquiry Labs contain a number of clues about how to successfully solve the problem.

#### What Should You Do Before an Inquiry Lab?

Before you will be allowed to work on the lab, you must turn in a preliminary report. Usually, you must describe in detail the procedure you plan to use, provide complete data tables for the data and observations you will collect, and list exactly what equipment you will need and the costs. Only after your teacher, acting as your supervisor, approves your plans are you allowed to proceed. Before you begin writing a preliminary report, follow these steps.

- Read the Inquiry Lab thoroughly, and search for clues.
- Jot down notes in your lab notebook as you find clues.
- Consider what you must measure or observe to solve the problem.

- Think about Skills Practice Labs you have done that used a similar technique or reaction.
- Imagine working through a procedure, keeping track of each step, and determining what equipment you need.
- Carefully consider whether your approach is the best, most efficient one.

#### What Should You Do After an Inquiry Lab?

After you finish, organize a report of your data as described in the Memorandum. This is usually in the form of a one- or two-page letter to the client. Your teacher may have additional requirements for your report. Carefully consider how to convey the information the client needs to know. In some cases, a graph or diagram can communicate information better than words can.

If you need help with graphing or with using significant figures, ask your teacher.



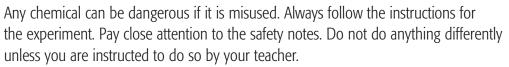
#### **Materials List for Inquiry Labs**

Refer to the Equipment and Chemical lists below when planning your procedure for the Inquiry Labs. Include in your budget only the items you will need to solve the problem presented to your company by the client. Remember, you must always include the cost of lab space and the standard disposal fee in your budget.

Equipment	Equipment (continued)	
Aluminum foil	Plastic bags	
Balance	Ring stand/ring/wiregauze or pipestem	
Beaker, 250 mL	triangle	
Beaker, 400 mL	Ring stand with buretclamp	
Beaker tongs	Rubber policeman	
Büchner funnel	Spatula	
Bunsen burner/related equipment	Spectroscope	
Buret	Standard disposal fee	
Cobalt glass plate	Stopwatch	
Crucible and cover	6 test tubes/holder/rack	
Crucible tongs	Thermistor probe	
Desiccator	Thermometer	
Drying oven	Wash bottle	
Erlenmeyer flask, 250 mL	Watch glass	
Evaporating dish	Weighing paper	
Filter flask with sink attachment	Reagents and Additional Materials	
Filter paper		
Flame-test wire	Ring stand with buret clamp	
Glass funnel	Rubber policeman	
Glass plate	- Spatula	
Glass stirring rod	- Spectroscope	
Graduated cylinder,100 mL	- Standard disposal fee	
Hot plate	- Stopwatch	
Index card (3 in. x 5 in.)	Ring stand with buretclamp	
Lab space/fume hood/utilities	Rubber policeman	
Litmus paper	- Spatula	
Magnetic stirrer	6 test tubes/holder/rack	
Mortar and pestle	Thermistor probe	
Paper clips	- Thermometer	
pH meter	Wash bottle	
-	Watch glass	

#### SAFETY

### Safety in the Chemistry Laboratory



Chemicals, even water, can cause harm. The challenge is to know how to use chemicals correctly. If you follow the rules stated below, pay attention to your teacher's directions, and follow the precautions on chemical labels and in the experiments, then you will be using chemicals correctly.

#### **These Safety Precautions Always Apply in the Lab**

#### 1. Always wear a lab apron and safety goggles.

Laboratories contain chemicals that can damage your clothing even if you aren't working on an experiment at the time. Keep the apron strings tied.

Some chemicals can cause eye damage and even blindness. If your safety goggles are uncomfortable or if they cloud up, ask your teacher for help. Try lengthening the strap, washing the goggles with soap and warm water, or using an anti-fog spray.

#### **2.** Do not wear contact lenses in the lab.

Even if you wear safety goggles, chemicals can get between contact lenses and your eyes and cause irreparable eye damage. If your



doctor requires you to wear contact lenses instead of glasses, then you should wear eyecup safety goggles in the lab. Ask your doctor or your teacher how to use this very important and special eye protection.

#### **3. NEVER WORK ALONE IN THE LABORATORY.** Do lab work only under the supervision of

your teacher.

#### 4. Wear the right clothing for lab work.

Necklaces, neckties, dangling jewelry, long hair, and loose clothing can knock things over or catch on fire. Tuck in neckties, or take them off. Do not wear a necklace or other dangling jewelry, including hanging earrings. It also might be a good idea to remove your wristwatch so that it is not damaged by a chemical splash.

Pull back long hair, and tie it in place. Wear cotton clothing if you can. Nylon and polyester fabrics burn and melt more readily than cotton does. It's best to wear fitted garments, but if your clothing is loose or baggy, tuck it in or tie it back so that it does not get in the way or catch on fire. It is also important to wear pants, not shorts or skirts.

Wear shoes that will protect your feet from chemical spills. Do not wear open-toed shoes or sandals or shoes with woven leather straps. Shoes made of solid leather or polymer are preferred over shoes made of cloth.

### **5.** Only books and notebooks needed for the experiment should be in the lab.

Do not bring textbooks, purses, bookbags, backpacks, or other items into the lab; keep these things in your desk or locker.

### **6.** Read the entire experiment before entering the lab.

Memorize the safety precautions. Be familiar with the instructions for the experiment. Only materials and equipment authorized by your teacher should be used. When you do your lab work, follow the instructions and safety precautions described in the experiment.

#### 7. Read chemical labels.

Follow the instructions and safety precautions stated on the labels.

### 8. Walk with care in the lab.

Sometimes you will have to carry chemicals from the supply station to your lab station. Avoid bumping into other students and spilling the chemicals. Stay at your lab station at other times.

### **9.** Food, beverages, chewing gum, cosmetics, and smoking are NEVER allowed in the lab.

(You should already know this.)

### **10.** NEVER taste chemicals or touch them with your bare hands.

Keep your hands away from your face and mouth while working, even if you are wearing gloves.

#### 11. Use a sparker to light a Bunsen burner.

Do not use matches. Be sure that all gas valves are turned off and that all hot plates are turned off and unplugged when you leave the lab.

### **12.** Be careful with hot plates, Bunsen burners, and other heat sources.

Keep your body and clothing away from flames. Do not touch a hot plate after it has just been turned off because it is probably still hot. The same is true of glassware, crucibles, and other things that have been removed from the flame of a Bunsen burner or from a drying oven.

### **13.** Do not use electrical equipment with frayed or twisted wires.

### **14.** Be sure your hands are dry before you use electrical equipment.

Before plugging an electrical cord into a socket, be sure the equipment is turned off. When you are finished with the equipment, turn it off. Before you leave the lab, unplug the equipment, but be sure to turn it off FIRST.

### **15.** Do not let electrical cords dangle from work stations.

Dangling cords can cause tripping or electrical shocks. The area under and around electrical equipment should be dry, and cords should not lie in puddles of spilled liquid.

### **16.** Know fire-drill procedures and the locations of exits.

- **17.** Know the location and operation of safety showers and eyewash stations.
- **18.** If your clothes catch on fire, walk to the safety shower, stand under it, and turn it on.





**19.** If you get a chemical in your eyes, walk immediately to the eyewash station, turn it on, and lower your head so that your eyes are in the running water.

Hold your eyelids open with your thumbs and fingers, and roll your eyeballs around. Flush your eyes continuously for at least 15 minutes. Call out to your teacher as you do this.

**20.** If you spill anything on the floor or lab bench, call your teacher rather than trying to clean it up by yourself.

Your teacher will tell you if it is OK for you to do the cleanup; if not, your teacher will know how the spill should be cleaned up safely.

**21.** If you spill a chemical on your skin, wash the chemical off at the sink and call your teacher.

If you spill a solid chemical on your clothing, brush it off carefully without scattering it onto somebody else, and call your teacher. If you get liquid on your clothing, wash it off right away using the faucet at the sink, and call your teacher. If the spill is on your pants or somewhere else that will not fit under the sink faucet, use the safety shower. Remove the pants or other affected clothing while you are under the shower, and call your teacher. (It may be temporarily embarrassing to remove pants or other clothing in front of your class, but failing to flush that chemical off your skin could cause permanent damage.)

### **22.** The best way to prevent an accident is to stop it before it happens.

If you have a close call, tell your teacher so that you and your teacher can find a way to prevent it from happening again. Otherwise, the next time, it could be a harmful accident instead of just a close call. If you get a headache, feel sick to your stomach, or feel dizzy, tell your teacher immediately.

### **23.** All accidents, no matter how minor, should be reported to your teacher.

#### **24.** For all chemicals, take only what you need.

If you take too much and have some left over, DO NOT put it back in the bottle. If a chemical is accidently put into the wrong bottle, the next person to use it will have a contaminated sample. Ask your teacher what to do with leftover chemicals.

#### **25.** NEVER take any chemicals out of the lab.


### 26. Horseplay and fooling around in the lab are very dangerous.

NEVER be a clown in the laboratory.

#### **27.** Keep your work area clean and tidy.

After your work is done, clean your work area and all equipment.

- **28.** Always wash your hands with soap and water before you leave the lab.
- **29.** All of these rules apply all of the time you are in the lab.



#### SAFETY SYMBOLS



#### **CLOTHING PROTECTION**

Wear laboratory aprons in the laboratory. Keep the apron strings tied so that they do not dangle.



#### EYE SAFETY

• Wear safety goggles in the laboratory at all times. Know how to use the eyewash station.



#### **CLEAN UP**

- Keep your hands away from your face and mouth.
- Always wash your hands before leaving the laboratory.



#### **CHEMICAL SAFETY**

- Never taste, eat, or swallow any chemicals in the laboratory. Do not eat or drink any food from laboratory containers. Beakers are not cups, and evaporating dishes are not bowls.
- Never return unused chemicals to their original containers.
- It helps to label the beakers and test tubes containing chemicals. (This is not a new rule, just a good idea.)
- Never transfer substances by sucking on a pipet or straw; use a suction bulb.



#### WASTE DISPOSAL

Some chemicals are harmful to our environment. You can help protect the environment by following the instructions for proper disposal.



#### **GLASSWARE SAFETY**

Never place glassware, containers of chemicals, or anything else near the edges of a lab bench or table.



#### HAND SAFETY

If a chemical gets on your skin or clothing or in your eyes, rinse it immediately, and alert your teacher.



#### **CAUSTIC SAFETY**

If a chemical is spilled on the floor or lab bench, tell your teacher, but do not clean it up yourself unless your teacher says it is OK to do so.



#### **HEATING SAFETY**

When heating a chemical in a test tube, always point the open end of the test tube away from yourself and other people.

### **Safety Quiz**

Refer to the list of rules on p. 751–753, and identify whether a specific rule applies or whether the rule presented is a new rule.

- **1.** Tie back long hair, and confine loose clothing. (Rule ? applies)
- 2. Never reach across an open flame. (Rule ? applies)
- **3.** Use proper procedures when lighting Bunsen burners. Turn off hot plates, Bunsen burners, and other heat sources when they are not in use. (Rule ? applies)
- Heat flasks or beakers on a ring stand with wire gauze between the glass and the flame. (Rule ? applies)
- **5.** Use tongs when heating containers. Never hold or touch containers while heating them. Always allow heated materials to cool before handling them. (Rule ? applies)
- **6.** Turn off gas valves when they are not in use. (Rule ? applies)
- **7.** Use flammable liquids only in small amounts. (Rule ? applies)
- **8.** When working with flammable liquids, be sure that no one else is using a lit Bunsen burner or plans to use one. (Rule ? applies)
- **9.** What additional rules apply to every lab? (Rule ? applies)
- **10.** Check the condition of glassware before and after using it. Inform your teacher of any broken, chipped, or cracked glassware because it should not be used. (Rule ? applies)
- **11.** Do not pick up broken glass with your bare hands. Place broken glass in a specially designated disposal container. (Rule ? applies)
- **12.** Never force glass tubing into rubber tubing, rubber stoppers, or wooden corks. To pro-

tect your hands, wear heavy cloth gloves or wrap toweling around the glass and the tubing, stopper, or cork, and gently push in the glass. (Rule ? applies)

- **13.** Do not inhale fumes directly. When instructed to smell a substance, use your hand to wave the fumes toward your nose, and inhale gently. (Rule ? applies)
- **14.** Keep your hands away from your face and mouth. (Rule ? applies)
- **15.** Always wash your hands before leaving the laboratory.(Rule ? applies)

Finally, if you are wondering how to answer the question that asks what additional rules apply to every lab, here is the correct answer.

#### Any time you see any of the safety symbols, you should remember that all 29 of the numbered laboratory rules apply.





#### **O**BJECTIVES

- Demonstrate proficiency in using a Bunsen burner, a balance, and a graduated cylinder.
- Demonstrate proficiency in handling solid and liquid chemicals.
- Develop proper safety techniques for all lab work.
- Use neat and organized data-collecting techniques.
- Use graphing techniques to plot data.

#### MATERIALS

- balance
- beakers, 250 mL (2)
- Bunsen burner and related equipment
- copper wire
- crucible tongs
- evaporating dish
- graduated cylinder, 100 mL
- heat-resistant mat
- NaCl
- ♦ spatula
- test tube
- wax paper or weighing paper

### **1** Laboratory Techniques



#### Introduction

You have applied to work at a company that does research, development, and analysis work. Although the company does not require employees to have extensive chemical experience, all applicants are tested for their ability to follow directions, heed safety precautions, perform simple laboratory procedures, clearly and concisely communicate results, and make logical inferences.

The company will consider your performance on the test in deciding whether to hire you and determining what your initial salary will be. Pay close attention to the procedures and safety precautions because you will continue to use them throughout your work if you are hired by this company. In addition, you will need to pay attention to what is happening around you, make careful observations, and keep a clear and legible record of these observations in your lab notebook.

This laboratory orientation session will teach you some of the following techniques:

- how to use a Bunsen burner
- how to handle solids and liquids
- how to use a balance
- how to practice basic safety techniques in lab work

## LAB

#### Safety Procedures



Wear safety goggles when working around chemicals, acids, bases, flames, or heating devices. Contents under pressure may become projectiles and cause serious injury.

- Never look directly at the sun through any optical device or use direct sunlight to illuminate a microscope.
- Avoid wearing contact lenses in the lab.
- If any substance gets in your eyes, notify your instructor immediately and flush your eyes with running water for at least 15 min.



 Secure loose clothing, and remove dangling jewelry. Don't wear open-toed shoes or sandals in the lab.

- Wear an apron or lab coat to protect your clothing when working with chemicals.
- If a spill gets on your clothing, rinse it off immediately with water for at least 5 min while notifying your instructor.



- Always use caution when working with chemicals.
- Never mix chemicals unless specifically directed to do so.
- Never taste, touch, or smell chemicals unless

#### Data Table 1

specifically directed to do so.

- Add acid or base to water; never do the opposite.
- Never return unused chemicals to the original container.
- Never transfer substances by sucking on a pipette or straw; use a suction bulb.
- Follow instructions for proper disposal.



- Avoid wearing hair spray or hair gel on lab days.
- Whenever possible, use an electric hot plate as a heat source instead of an open flame.
- When heating materials in a test tube, always angle the test tube away from yourself and others.
- Glass containers used for heating should be made of heat-resistant glass.
- Know your school's fire-evacuation routes.
- Clean and decontaminate all work surfaces and personal protective equipment as directed by your instructor.
  - Dispose of all sharps (broken glass and other contaminated sharp objects) and other contaminated materials (biological and chemical) in special containers as directed by your instructor.

Material	Mass (g) step 11	Mass (g) step 12
empty beaker		
beaker and 50 mL of water		
50 mL of water		
beaker and 100 mL of water		
100 mL of water		
beaker and 150 mL of water		
150 mL of water		

#### **Procedure**

1. Copy Data Tables 1 and 2 in your lab notebook. Be sure that you have plenty of room for observations about each test.

Material	Mass (g)
weighing paper	
weighing paper and NaCl	

- 2. Record in your lab notebook the location and use of the following emergency items: lab shower, eyewash station, and emergency telephone numbers.
- **3.** Check to be certain that the gas valve at your lab station and at the neighboring lab stations are turned off. Notify your teacher immediately if a valve is on, because the fumes must be cleared before any work continues.

**4.** Compare the Bunsen burner in **Figure A** with your burner. Construction may vary, but the air and methane gas,  $CH_4$ , always mix in the barrel, the vertical tube in the center of the burner.



#### **Figure A**

- 5. Partially close the air ports at the base of the barrel, turn the gas on full, hold the sparker about 5 cm above the top of the barrel, and proceed to light. Adjust the gas valve until the flame extends about 8 cm above the barrel. Adjust the air supply until you have a quiet, steady flame with a sharply defined, light-blue inner cone. If an internal flame develops, turn off the gas valve, and let the burner cool down. Otherwise, the metal of the burner can get hot enough to set fire to anything nearby that is flammable. Before you relight the burner, partially close the air ports.
- 6. Using crucible tongs, hold a 10 cm piece of copper wire for 2–3 s in the part of the flame labeled "a" in Figure B. Repeat this step for the parts of the flame labeled "b" and "c." Record your observations in your lab notebook.
- Experiment with the flame by completely closing the air ports at the base of the burner.
   Observe and record the color of the flame and the sounds made by the burner. Using crucible tongs, hold an evaporating dish in the tip of the flame for about 3 min. Place the dish on a heat-

resistant mat, and shut off the burner. After the dish cools, examine its un derside, and record your observations.

- 8. Before using the balance, make sure that it is level and showing a mass of zero. If necessary, adjust the calibration knob. To avoid discrepancies, use the same balance for all measurements during a lab activity. Never put chemicals directly on the balance pan.
- **9.** Place a piece of weighing paper on the balance pan. Determine the mass of the paper, and record this mass to the nearest 0.01 g in your data table. Put a small quantity of NaCl on a separate piece of weighing paper. Then, transfer 13 g of the NaCl to the weighing paper on the balance pan. Record the exact mass to the nearest 0.01 g in your data table.



#### **Figure B**

- Remove the weighing paper and NaCl from the balance pan. Lay the test tube flat on the table, and transfer the NaCl into the tube by rolling the weighing paper and sliding it into the test tube. As you lift the test tube to a vertical position, tap the paper gently, and the solid will slip into the test tube, as shown in Figure C.
- Measure the mass of a dry 250 mL beaker, and record the mass in your data table. Add water up to the 50 mL mark, determine the new mass,



#### **Figure C**

and record the new mass in your data table. Repeat the procedure by filling the beaker to the 100 mL mark and then to the 150 mL mark, and record the mass each time. Subtract the mass of the empty beaker from the other measurements to determine the masses of the water.

- 12. Repeat step 11 with a second dry 250 mL beaker, but use a graduated cylinder to measure the volumes of water to the nearest 0.1 mL before pouring the water into the beaker. Read the volumes by using the bottom of the meniscus, the curve formed by the water's surface.
- 13. Clean all apparatus and your lab station. Put the wire, NaCl, and weighing paper in the containers designated by your teacher. Pour the water from the beakers into the sink. Scrub the cooled evaporating dish with soap, water, and a scrub brush. Be certain that the gas valves at your lab station and the nearest lab station are turned off. Be sure lab equipment is completely cool before storing it. Always wash your hands thoroughly after all lab work is finished and before you leave the lab.

#### Analysis

- **1. Analyzing data** Based on your observations, which type of flame is hotter: the flame formed when the air ports are open or the flame formed when they are closed? What is the hottest part of the flame? (Hint: The melting point of copper is 1083°C.)
- **2. Examining data** Which of the following measurements could have been made by your balance: 3.42 g of glass, 5.666 72 g of aspirin, or 0.000 017 g of paper?

**3.** Constructing graphs Make a graph of mass versus volume for data from steps 11 and 12. The mass of water (g) should be graphed along the y-axis as the dependent variable, and the volume of water (mL) should be graphed along the x-axis as the independent variable.

#### Conclusions

- **4. Interpreting information** When methane is burned, it usually produces carbon dioxide and water. If there is a shortage of oxygen, the flame is not as hot and black carbon solid is formed. Which steps in the lab demonstrate these flames?
- **5.** Applying conclusions Which is the most accurate method for measuring volumes of liquids, a beaker or a graduated cylinder? Explain why.
- **6. Evaluating data** In Mandeville High School, Jarrold got only partway through step 7 of this experiment when he had to put everything away. Soon after Jarrold left, his lab drawer caught on fire. How did this happen?
- **7.** Drawing conclusions The density of water is equal to its mass divided by its volume. Calculate the density of water by using your data from step 11. Then, calculate the density of water by using your data from step 12.

#### Extensions

- 8. Designing experiments You have been asked to design an experiment to find the density of sand. The density of sand is equal to its mass divided by its volume. Describe how you could measure the density of sand by using the equipment from this lab.
- **9. Research and communications** Scientists use a number of different instruments to measure the mass of an object. Find information on different types of balances, and make a poster comparing at least three different kinds of balances. The poster should show the smallest amount of mass that could be measured on the balance and identify something appropriate to measure on the balance.



Inquiry LAB **Design Your Own Experiment** 

### **Conservation of Mass**

Percentage of Water in Popcorn



January 9, 2004

Director of Research CheMystery Labs, Inc. 52 Fulton Street Springfield, VA 22150

Dear Director of Research:

Juliette Brand Foods is preparing to enter the rapidly expanding popcorn market with a new popcorn product. As you may know, the key to making popcorn pop is the amount

As of today, the product development division has created three different production techniques for the popcorn, each of which creates popcorn that contains differing amounts of water. We need an independent lab such as yours to measure the percentage of water contained in each sample and to determine which technique produces the bestpopping popcorn.

I have enclosed samples from each of the three techniques, labeled "technique beta," "technique gamma," and "technique delta." Please send us the bill when the work is complete.

Sincerely,

Mary Biedenbecker

Mary Biedenbecker, Director Product Development Division

#### References

Popcorn pops because of the natural moisture inside each kernel. When the internal water is heated above 100°C, the kernel expands rapidly and the liquid water changes to a gas, which takes up much more space than the liquid.

The percentage of water in popcorn can be determined by the following equation.

initial mass — final mass  $\times$  100 = percent H<sub>2</sub>O initial mass

The popping process works best when the kernels are first coated with a small amount of vegetable oil. Make sure you account for the presence of this oil when measuring masses.





CheMystery Labs, Inc.52 Fulton Street, Springfield, VA 22150

CheMystery Labs, Inc. 52 Fulton Street Springfield, VA 22150

#### Memorandum

Date: January 11, 2004 Leon Fuller From: Martha Li-Hsien

Your team needs to design a procedure for determining the percentage of water in three samples of popcorn. Some of the popcorn was damaged in the mail, so each team will have only 80 kernels of popcorn per technique. Make sure to use your samples

Before you begin the lab work, I must approve your procedure. Give the following • a detailed one-page plan for your procedure, including any necessary data tables

- items to me ASAP:
- a detailed list of the equipment and materials you will need When you finish your experiment, prepare a report in the form of a two-page letter to

Mary Biedenbecker that includes the following: a paragraph summarizing how you analyzed the samples your findings about the percentage of water in each sample, including calculations

- and a discussion of the multiple trials • a graph comparing your findings with those of the other teams
- suggestions for improving the analysis procedure


#### **Required Precautions**

- Wear safety goggles when working around chemicals, acids, bases, flames, or heating devices. Contents under pressure may become projectiles and cause serious injury.
- Avoid wearing contact lenses in the lab.
- If any substance gets in your eyes, notify your instructor immediately and flush your eyes with running water for at least 15 min.
- Secure loose clothing, and remove dangling jewelry. Don't wear opentoed shoes or sandals in the lab.
- · Wear an apron or lab coat to pro-

tect your clothing when working with chemicals.

- If a spill gets on your clothing, rinse it off immediately with water for at least 5 min while notifying your instructor.
- Always use caution when working with chemicals.
- · Never taste, touch, or smell chemicals unless specifically directed to do so.
- Follow instructions for proper disposal.
- Whenever possible, use an electric hot plate as a heat source instead of an open flame.

- When heating materials in a test tube, always angle the test tube away from yourself and others.
- Know your school's fire-evacuation routes.
- Clean and decontaminate all work surfaces and personal protective equipment as directed by your instructor.
- Dispose of all sharps (broken glass and other contaminated sharp objects) and other contaminated materials (biological and chemical) in special containers as directed by your instructor.



#### **O**BJECTIVES

- **Recognize** how the solubility of a salt varies with temperature.
- **Demonstrate** proficiency in fractional crystallization and in filtration.
- **Solve** the percentage of two salts recovered by fractional crystallization.

#### MATERIALS

- balance
- beaker tongs or hot mitt
- beakers, 150 mL (4)
- Bunsen burner or hot plate
- filter paper
- graduated cylinder, 100 mL
- ice and rock salt
- NaCl–KNO<sub>3</sub> solution (50 mL)
- nonmercury thermometer
- ring stand set up
- rubber policeman
- spatula
- stirring rod, glass
- tray, tub, or pneumatic trough
- vacuum filtration setup or gravity-filtration setup

#### **OPTIONAL EQUIPMENT**

- CBL unit
- graphing calculator with cable
- Vernier temperature probe

### **2** Separation of Mixtures



#### Introduction

Your company has been contacted by a fireworks factory. A mislabeled container of sodium chloride, NaCl, was accidentally mixed with potassium nitrate,  $KNO_3$ .  $KNO_3$  is used as an oxidizer in fireworks to ensure that the fireworks burn thoroughly. The fireworks company wants your company to investigate ways they could separate the two compounds. They have provided an aqueous solution of the mixture for you to work with.

The substances in a mixture can be separated by physical means. For example, if one substance dissolves in a liquid solvent but another does not, the mixture can be filtered. The substance that dissolved will be carried through the filter by the solvent, but the other substance will not.

Because both NaCl and  $KNO_3$  dissolve in water, filtering alone cannot separate them. However, there are differences in the way they dissolve. The graph in **Figure A** shows the same amount of NaCl dissolving in water regardless of the temperature of the water. On the other hand,  $KNO_3$  is very soluble in warm water but much less soluble at 0°C.

#### Safety Procedures



Wear safety goggles when working around chemicals, acids, bases, flames, or heating devices. Contents under pressure may become projectiles and cause serious injury.

- Never look directly at the sun through any optical device or use direct sunlight to illuminate a microscope.
- Avoid wearing contact lenses in the lab. If any substance gets in your eyes, notify your instructor immediately and flush your eyes with running water for at least 15 min.



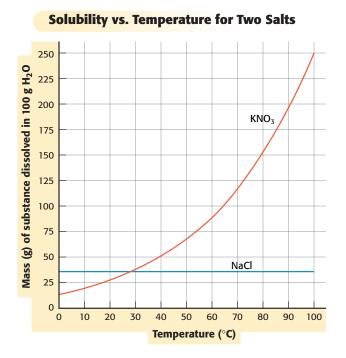
Secure loose clothing, and remove dangling jewelry. Don't wear open-toed shoes or sandals in the lab.

- Wear an apron or lab coat to protect your clothing when working with chemicals.
- If a spill gets on your clothing, rinse it off immediately with water for at least 5 min while notifying your instructor.
- Always use caution when working with chemicals.
- Never mix chemicals unless specifically directed to do so.
- Never taste, touch, or smell chemicals unless specifically directed to do so.

- Add acid or base to water; never do the opposite.
- Never return unused chemicals to the original container.
- Never transfer substances by sucking on a pipette or straw; use a suction bulb.
- Follow instructions for proper disposal.



- Avoid wearing hair spray or hair gel on lab days.
- Whenever possible, use an electric hot plate as a heat source instead of an open flame.
- When heating materials in a test tube, always angle the test tube away from yourself and others.
- Glass containers used for heating should be made of heat-resistant glass.
- Know your school's fire-evacuation routes.
- Clean and decontaminate all work surfaces and personal protective equipment as directed by your instructor.
- Dispose of all sharps (broken glass and other contaminated sharp objects) and other contaminated materials (biological and chemical) in special containers as directed by your instructor.



#### **Figure A**

This graph shows the relationship between temperature and the solubility of NaCl and KNO<sub>3</sub>.

You will make use of the differences in solubility to separate the two salts. This technique is known as fractional crystallization. If the water solution of NaCl and KNO<sub>3</sub> is cooled from room temperature to a temperature near  $0^{\circ}$ C, some KNO<sub>3</sub> will crystallize. This KNO<sub>3</sub> residue can then be separated from the NaCl solution by filtration. The NaCl can be isolated from the filtrate by evaporation of the water. To determine whether this method is efficient, you will measure the mass of each of the recovered substances. Then, your client can decide whether this method is cost-effective.

#### **Filtration-Technique Option**





#### **Vacuum-Filtration Setup**

- To set up a vacuum filtration, screw an aspirator nozzle onto the faucet. Attach the other end of the plastic tubing to the side arm of the filter flask.
- **2.** Place a one-hole rubber stopper on the stem of the funnel, and fit the stopper snugly in the neck of the filter flask, as shown in **Figure B.**
- **3.** Place a piece of filter paper on the bottom of the funnel so that it is flat and covers all of the holes in the funnel.
- 4. When you are ready, turn on the water at the faucet that has the aspirator nozzle attached. This action creates a vacuum, which helps the filtering process go much faster. If the suction is working properly, the filter paper should be pulled against the bottom of the funnel, which results in covering all of the holes. If the filter paper appears to have bubbles of air under it or is not centered well, turn the water off, reposition the filter paper, and begin again.

#### **Gravity-Filtration Setup**

**1.** Set up a ring stand with a ring. Gently rest a glass funnel inside the ring, and place a beaker under the glass funnel, as shown in **Figure C.** 



**Figure C** Gravity filtration

- Fold a piece of filter paper in half along its diameter, and then fold it again to form a quadrant, as shown in Figure D. Separate the folds of the filter paper so that three thicknesses are on one side and one thickness is on the other.
- **3.** Fit the filter paper in the funnel, and wet it with a little water so that it will adhere to the sides of the funnel. Gently but firmly press the paper against the sides of the funnel so that no air is between the funnel and the filter paper. Be certain that the filter paper does not extend above the sides of the funnel.



#### **Procedure**

#### **Advance Preparation**

1. Copy the data table below in your lab notebook. Be sure that you have plenty of room for observations about each test.

#### Data Table 1

Mass of beaker 1

Volume of NaCl–KNO<sub>3</sub> solution added to beaker 1

Temperature of mixture before cooling

Mass of filter paper

Mass of beaker 4

Mass of beaker 4 with NaCl

Mass of beaker 1 with filter paper and KNO<sub>3</sub>

Temperature of mixture after cooling

**2.** Obtain four clean, dry 150 mL beakers, and label them 1, 2, 3, and 4.

Thermometer procedure continues on page 767.

#### **CBL and Sensors**

- **3.** Connect the CBL to the graphing calculator with the unit-to-unit link cable using the I/O ports located on each unit. Connect the temperature probe to the CH1 port. Turn on the CBL and the graphing calculator. Start the program CHEMBIO on the graphing calculator.
  - a. Select option *SET UP PROBES* from the MAIN MENU. Enter 1 for the number of probes. Select the temperature probe from the list. Enter 1 for the channel number.
  - **b.** Select the *COLLECT DATA* option from the MAIN MENU. Select the *TRIGGER* option from the DATA COLLECTION menu.
- **4.** Set up your filtering apparatus. If you are using a Büchner funnel for vacuum filtration or a glass funnel for gravity filtration, follow the setup procedure under "Filtration-Technique Option."

- **5.** Measure the mass of beaker 1 to the nearest 0.01 g, and record the mass in your data table.
- Measure about 50 mL of the NaCl–KNO<sub>3</sub> solution into a graduated cylinder. Record the exact volume in your data table. Pour this mixture into beaker 1.
- 7. Using the temperature probe, measure the temperature of the mixture. Press TRIGGER on the CBL to collect the temperature reading of the mixture. Record this temperature in your data table. Select *CONTINUE* from the TRIGGER menu on the graphing calculator.
- **8.** Measure the mass of a piece of filter paper to the nearest 0.01 g, and record the mass in your data table.
- **9.** Make an ice bath by filling a tray, tub, or trough half-full with ice. Add a handful of rock salt. The salt lowers the freezing point of water so that the ice bath can cool to a lower temperature. Fill the ice bath with water until it is three-quarters full.
- 10. Using a fresh supply of ice and distilled water, fill beaker 2 half-full with ice, and add water. Do not add rock salt to this ice-water mixture. You will use this water to wash your purified salt.

#### **First Filtration**

Put beaker 1 with your NaCl–KNO<sub>3</sub> solution into the ice bath. Place the temperature probe in the solution to monitor the temperature. Stir the solution with a stirring rod while it cools. (Do not stir the solution with the temperature probe.) The lower the temperature of the mixture is, the more KNO<sub>3</sub> that will crystallize out of solution. When the temperature nears 4°C, press TRIGGER on the CBL to collect the temperature in your data table. Select *STOP* from the TRIGGER menu on the graphing calculator. Proceed with step 11a if you are using the Büchner funnel or step 11b if you are using a glass funnel.

#### a. Vacuum filtration

Prepare the filtering apparatus by pouring approximately 50 mL of ice-cold distilled water from beaker 2 through the filter paper. After the water has gone through the funnel, empty the filter flask into the sink. Reconnect the filter flask, and pour the salt-and-water mixture in beaker 1 into the funnel. Use the rubber policeman to transfer all of the cooled mixture into the funnel, especially any crystals that are visible. It may be helpful to add small amounts of ice-cold water from beaker 2 to beaker 1 to wash any crystals onto the filter paper. After all of the solution has passed through the funnel, wash the KNO<sub>3</sub> residue by pouring a very small amount of ice-cold water from beaker 2 over it. When this water has passed through the filter paper, turn off the faucet and carefully remove the tubing from the aspirator. Empty the filtrate, which has passed through the filter paper and is now in the filter flask, into beaker 3. When finished, continue with step 12.

**b.** Gravity filtration

Place beaker 3 under the glass funnel. Prepare the filtering apparatus by pouring approximately 50 mL of ice-cold water from beaker 2 through the filter paper. The water will pass through the filter paper and drip into beaker 3. When the dripping stops, empty beaker 3 into the sink. Place beaker 3 back under the glass funnel so that it will collect the filtrate from the funnel. Pour the salt-water mixture into the funnel. Use the rubber policeman to transfer all of the cooled mixture into the funnel, especially any visible crystals. It may be helpful to add small amounts of ice-cold water from beaker 2 to beaker 1 to wash any crystals onto the filter paper. After all of the solution has passed through the funnel, wash the KNO<sub>3</sub> by pouring a very small amount of ice-cold water from beaker 2 over it.

12. After you have finished filtering, use either a hot plate or a Bunsen burner, ring stand, ring, and wire gauze to heat beaker 3. When the liquid in beaker 3 begins to boil, continue heating gently

until enough water has vaporized to decrease the volume to approximately 25–30 mL. Be sure to use beaker tongs. Remember that hot glassware does not always look hot.

#### **Second Filtration**

- **13.** Allow the solution in beaker 3 to cool. Then set it in the ice bath and stir until the temperature is approximately 4°C.
- **14.** Measure the mass of beaker 4, and record the mass in your data table.
- **15.** Repeat step 11a or step 11b, pouring the solution from beaker 3 onto the filter paper and using beaker 4 to collect the filtrate that passes through the filter.
- **16.** Wash and dry beaker 1. Carefully remove the filter paper with the  $KNO_3$  from the funnel, and put it in the beaker. Avoid spilling the crystals. Place the beaker in a drying oven overnight.



#### **Figure E**

Use beaker tongs to move a beaker that has been heated, even if you believe that the beaker is cool.

#### **Recovery of NaCl**

17. Heat beaker 4 with a hot plate or Bunsen burner until the water begins to boil. Continue to heat the beaker gently until all of the water has vaporized and the salt appears dry. Turn off the hot plate or burner, and allow the beaker to cool. Use beaker tongs to move the beaker, as shown in Figure E. Measure the mass of beaker 4 with the NaCl to the nearest 0.01 g, and record the mass in your data table.

- 18. The next day, use beaker tongs to remove beaker 1 with the filter paper and KNO<sub>3</sub> from the drying oven. Allow the beaker to cool. Measure the mass using the same balance you used to measure the mass of the empty beaker. Record the new mass in your data table. Be sure to use beaker tongs. Remember that hot glassware does not always look hot.
- 19. Clean all apparatus and your lab station. Once the mass of the NaCl has been determined, add water to dissolve the NaCl, and rinse the solution down the drain. Do not wash KNO<sub>3</sub> down the drain. Dispose of the KNO<sub>3</sub> in the waste container designated by your teacher. Wash your hands thoroughly after all lab work is finished and before you leave the lab.

#### Thermometer

- **3.** Set up your filtering apparatus. If you are using a Büchner funnel for vacuum filtration or a glass funnel for gravity filtration, follow the setup procedure under "Filtration-Technique Option."
- **4.** Measure the mass of beaker 1 to the nearest 0.01 g, and record the mass in your data table.
- Measure about 50 mL of the NaCl–KNO<sub>3</sub> solution into a graduated cylinder. Record the exact volume in your data table. Pour this mixture into beaker 1.
- **6.** Using a thermometer, measure the temperature of the mixture. Record this temperature in your data table.
- **7.** Measure the mass of a piece of filter paper to the nearest 0.01 g, and record the mass in your data table.
- 8. Make an ice bath by filling a tray, tub, or trough half-full with ice. Add a handful of rock salt. The salt lowers the freezing point of water so that the ice bath can cool to a lower temperature. Fill the ice bath with water until it is three-quarters full.

**9.** Using a fresh supply of ice and distilled water, fill beaker 2 half-full with ice, and add water. Do not add rock salt to this ice-water mixture. You will use this water to wash your purified salt.

#### **First Filtration**

- Put beaker 1 with your NaCl–KNO<sub>3</sub> solution into the ice bath. Place a thermometer in the solution to monitor the temperature. Stir the solution with a stirring rod while it cools. The lower the temperature of the mixture is, the more KNO<sub>3</sub> that will crystallize out of solution. When the temperature nears 4°C, record the temperature in your data table. Proceed with step 10a if you are using the Büchner funnel or step 10b if you are using a glass funnel. Never stir a solution with a thermometer; the bulb is very fragile.
  - **a.** Vacuum filtration

Prepare the filtering apparatus by pouring approximately 50 mL of ice-cold distilled water from beaker 2 through the filter paper. After the water has gone through the funnel, empty the filter flask into the sink. Reconnect the filter flask, and pour the saltand-water mixture in beaker 1 into the funnel. Use the rubber policeman to transfer all of the cooled mixture into the funnel, especially any crystals that are visible. It may be helpful to add small amounts of ice-cold water from beaker 2 to beaker 1 to wash any crystals onto the filter paper. After all of the solution has passed through the funnel, wash the KNO<sub>3</sub> residue by pouring a very small amount of ice-cold water from beaker 2 over it. When this water has passed through the filter paper, turn off the faucet and carefully remove the tubing from the aspirator. Empty the filtrate, which has passed through the filter paper and is now in the filter flask, into beaker 3. When finished, continue with step 11.

**b.** Gravity filtration

Place beaker 3 under the glass funnel. Prepare the filtering apparatus by pouring approximately 50 mL of ice-cold water from beaker 2 through the filter paper. The water will pass through the filter paper and drip into beaker 3. When the dripping stops, empty beaker 3 into the sink. Place beaker 3 back under the glass funnel so that it will collect the filtrate from the funnel. Pour the salt-water mixture into the funnel. Use the rubber policeman to transfer all of the cooled mixture into the funnel, especially any visible crystals. It may be helpful to add small amounts of ice-cold water from beaker 2 to beaker 1 to wash any crystals onto the filter paper. After all of the solution has passed through the funnel, wash the KNO<sub>3</sub> by pouring a very small amount of ice-cold water from beaker 2 over it.

11. After you have finished filtering, use either a hot plate or a Bunsen burner, ring stand, ring, and wire gauze to heat beaker 3. When the liquid in beaker 3 begins to boil, continue heating gently until enough water has vaporized to decrease the volume to approximately 25–30 mL. Be sure to use beaker tongs. Remember that hot glassware does not always look hot.

#### **Second Filtration**

- **12.** Allow the solution in beaker 3 to cool. Then set it in the ice bath and stir until the temperature is approximately 4°C.
- **13.** Measure the mass of beaker 4, and record the mass in your data table.
- 14. Repeat step 10a or step 10b, pouring the solution from beaker 3 onto the filter paper and using beaker 4 to collect the filtrate that passes through the filter.
- 15. Wash and dry beaker 1. Carefully remove the filter paper with the KNO<sub>3</sub> from the funnel, and put it in the beaker. Avoid spilling the crystals. Place the beaker in a drying oven overnight.

#### **Recovery of NaCl**

- 16. Heat beaker 4 with a hot plate or Bunsen burner until the water begins to boil. Continue to heat the beaker gently until all of the water has vaporized and the salt appears dry. Turn off the hot plate or burner, and allow the beaker to cool. Use beaker tongs to move the beaker, as shown in Figure E. Measure the mass of beaker 4 with the NaCl to the nearest 0.01 g, and record the mass in your data table.
- 17. The next day, use beaker tongs to remove beaker 1 with the filter paper and KNO<sub>3</sub> from the drying oven. Allow the beaker to cool. Measure the mass using the same balance you used to measure the mass of the empty beaker. Record the new mass in your data table. Be sure to use beaker tongs. Remember that hot glassware does not always look hot.
- 18. Clean all apparatus and your lab station. Once the mass of the NaCl has been determined, add water to dissolve the NaCl, and rinse the solution down the drain. Do not wash KNO<sub>3</sub> down the drain. Dispose of the KNO<sub>3</sub> in the waste container designated by your teacher. Wash your hands thoroughly after all lab work is finished and before you leave the lab.

#### Analysis

- **1. Analyzing results** Find the mass of NaCl in your 50 mL sample by subtracting the mass of the empty beaker 4 from the mass of beaker 4 with NaCl.
- **2.** Analyzing data Find the mass of KNO<sub>3</sub> in your 50 mL sample by subtracting the mass of beaker 1 and the mass of the filter paper from the mass of beaker 1 with the filter paper and KNO<sub>3</sub>.
- **3.** Analyzing data Determine the total mass of the two salts.

#### Conclusions

- **4. Applying conclusions** How many grams of KNO<sub>3</sub> and NaCl would be found in a 1.0 L sample of the solution? (Hint: For each substance, make a conversion factor by using the mass of the compound and the volume of the solution.)
- **5.** Analyzing graphs Use the graph at the beginning of this exploration to determine how much of each compound would dissolve in 100 g of water at room temperature and at the temperature of your ice-water bath.
- 6. Drawing conclusions Calculate the percentage by mass of NaCl in the salt mixture. Calculate the percentage by mass of KNO<sub>3</sub> in the salt mixture. Assume that the density of your 50 mL solution is 1.0 g/mL.
- **7. Applying conclusions** The fireworks company has another 55 L of the salt mixture dissolved in water just like the sample you worked with. How many kilograms of each compound can the company expect to recover from this sample? (Hint: Use your answer from item 4 to help you answer this question.)
- **8. Evaluating methods** Use the graph shown at the beginning of this lab to estimate how much KNO<sub>3</sub> could still be contaminating the NaCl you recovered.
- **9. Relating ideas** Use the graph shown at the beginning of this lab to explain why it is impossible to completely separate the two compounds by fractional crystallization.

- **10. Evaluating methods** Why was it important to use ice-cold water to wash the KNO<sub>3</sub> after filtration?
- **11. Evaluating methods** If it was important to use very cold water to wash the KNO<sub>3</sub>, why was the salt-and-ice-water mixture from the bath not used? After all, it had a lower temperature than the ice and distilled water from beaker 2 did. (Hint: Consider what is contained in rock salt.)
- **12. Evaluating methods** Why was it important to keep the amount of cold water used to wash the KNO<sub>3</sub> as small as possible?
- 13. Interpreting graphics Using the graph shown at the beginning of this lab, determine the minimum mass of water necessary to dissolve the amounts of each compound from Analysis items 1 and 2. Calculate the mass dissolved at room temperature and at 4°C. What volumes of water would be necessary? (Hint: The density of water is about 1.0 g/mL.)

#### Extensions

- **1. Designing experiments** Describe how you could use the properties of the compounds to test the purity of your recovered samples. If your teacher approves your plan, use it to check your separation of the mixtures. (Hint: Check a chemical handbook for more information about the properties of NaCl and KNO<sub>3</sub>.)
- **2. Designing experiments** How could you improve the yield or the purity of the compounds you recovered? If you can think of ways to modify the procedure, ask your teacher to approve your plan and run the procedure again.



Inquiry LAB **Design Your Own Experiment** 

### 2 Separation of Mixtures

**Mining Contract** 



January 20, 2004

George Taylor Director of Analytical Services CheMystery Labs, Inc. 52 Fulton Street Springfield, VA 22150

Dear George:

I thought of your new company when a problem came up here at Goldstake. I think I have some work for your company. While performing exploratory drilling for natural gas near Afton in western Wyoming, our engineers encountered a new subterranean, geothermal aquifer. We estimate the size of the aquifer to be  $1 \times 10^{12}$  L.

The Bureau of Land Management advised us to alert the Environmental Protection Agency. Preliminary qualitative tests of the water identified two dissolved salts: potassium nitrate and copper nitrate.

The EPA is concerned that a full-scale mining operation may harm the environment if the salts are present in large quantities. They are requiring us to halt all operations while we obtain more information for an environmental impact statement. We need your firm to separate the sample, purify the sample, and make a determination of the

#### Sincerely,

Lynn L. Brown

Lynn L. Brown Director of Operations Goldstake Mining Corporation

#### References

The procedure for this Investigation is similar to one your team recently completed involving the separation of sodium chloride, NaCl, and potassium nitrate, KNO<sub>3</sub>.



CheMystery Labs, Inc.52 Fulton Street, Springfield, VA 22150

CheMystery Labs, Inc. 52 Fulton Street Springfield, VA 22150

#### Memorandum

Date: January 23, 2004 To: Andre Kalaviencz From: George Taylor

Because this is our first mining-industry contract, we need to plan carefully to get good results at minimum cost. Each research team will receive only a 50.0 mL sample of the aquifer water.

I need the following information from each team before the work begins. • a detailed, one-page plan for the procedure that you will use to accomplish the

- analysis, including all necessary data tables • a list of the materials and supplies you will need

When you have completed your labwork, present the following information to

• the mass of potassium nitrate,  $KNO_3$ , and copper nitrate,  $Cu(NO_3)_2$ , in the 50.0 Goldstake in a two page report:

- the extrapolated mass of  $KNO_3$  and  $Cu(NO_3)_2$  in the Afton Aquifer a short paragraph that summarizes and describes the procedures you used
- detailed and organized data and analysis section that shows your calculations and
- •
- explanations of any possible sources of error

#### **Required Precautions**

- Wear safety goggles when working around chemicals, acids, bases, flames, or heating devices. Contents under pressure may become projectiles and cause serious injury.
- · Avoid wearing contact lenses in the lab.
- If any substance gets in your eyes, notify your instructor immediately and flush your eyes with running water for at least 15 min.
- Secure loose clothing, and remove dangling jewelry. Don't wear opentoed shoes or sandals in the lab.

· Wear an apron or lab coat to pro-

tect your clothing when working with chemicals.

- If a spill gets on your clothing, rinse it off immediately with water for at least 5 min while notifying your instructor.
- Always use caution when working with chemicals.
- Never taste, touch, or smell chemicals unless specifically directed to do so.
- Follow instructions for proper disposal.
- Whenever possible, use an electric hot plate as a heat source instead of an open flame.

- When heating materials in a test tube, always angle the test tube away from yourself and others.
- Know your school's fire-evacuation routes.
- Clean and decontaminate all work surfaces and personal protective equipment as directed by your instructor.
- Dispose of all sharps (broken glass and other contaminated sharp objects) and other contaminated materials (biological and chemical) in special containers as directed by your instructor.



#### **O**BJECTIVES

- Identify a set of flame-test color standards for selected metal ions.
- Relate the colors of a flame test to the behavior of excited electrons in a metal ion.
- Draw conclusions and identify an unknown metal ion by using a flame test.
- Demonstrate proficiency in performing a flame test and in using a spectroscope.

#### MATERIALS

- beaker, 250 mL
- Bunsen burner
- CaCl2 solution
- cobalt glass plates
- crucible tongs
- distilled water
- flame-test wire
- glass test plate
- HCl solution (1.0 M)
- K<sub>2</sub>SO<sub>4</sub> solution
- Li<sub>2</sub>SO<sub>4</sub> solution
- Na<sub>2</sub>SO<sub>4</sub> solution
- NaCl crystals
- NaCl solution
- spectroscope
- SrCl<sub>2</sub> solution
- unknown solution



#### Introduction

Your company has been contacted by Julius and Annette Benetti. They are

worried about some abandoned, rusted barrels of chemicals that their daughter found while playing in the vacant lot behind their home. The barrels have begun to leak a colored liquid that flows through their property before emptying into a local sewer. The Benettis want your company to identify the compound in the liquid. Earlier work indicates that it is a dissolved metal compound. Many metals, such as lead, have been determined to be hazardous to our health. Many compounds of these metals are often soluble in water and are therefore easily absorbed into the body.

Electrons in atoms jump from their ground state to excited states by absorbing energy. Eventually these electrons fall back to their ground state, re-emitting the absorbed energy in the form of light. Because each atom has a unique structure and arrangement of electrons, each atom emits a unique spectrum of light. This characteristic light is the basis for the chemical test known as a flame test. In this test the atoms are excited by being placed within a flame. As they re-emit the absorbed energy in the form of light, the color of the flame changes. For most metals, these changes are easily visible. However, even the presence of a tiny speck of another substance can interfere with the identification of the true color of a particular type of atom.

To determine what metal is contained in the barrels behind the Benettis' house, you must first perform flame tests with a variety of standard solutions of different metal compounds. Then you will perform a flame test with the unknown sample from the site to see if it matches any of the solutions you've used as standards. Be sure to keep your equipment very clean, and perform multiple trials to check your work.

#### Safety Procedures



Wear safety goggles when working around chemicals, acids, bases, flames, or heating devices. Contents under pressure may become projectiles and cause serious injury.

 Never look directly at the sun through any optical device or use direct sunlight to illuminate a microscope.

- Avoid wearing contact lenses in the lab.
- If any substance gets in your eyes, notify your instructor immediately and flush your eyes with running water for at least 15 min.



Secure loose clothing, and remove dangling jewelry. Don't wear open-toed shoes or sandals in the lab.

- Wear an apron or lab coat to protect your clothing when working with chemicals.
- If a spill gets on your clothing, rinse it off immediately with water for at least 5 min while notifying your instructor.



If a chemical gets on your skin or clothing or in your eyes, rinse it immediately, and alert your instructor.

 If a chemical is spilled on the floor or lab bench, alert your instructor, but do not clean it up yourself unless your teacher says it is OK to do so.

Always use caution when working with chemicals.

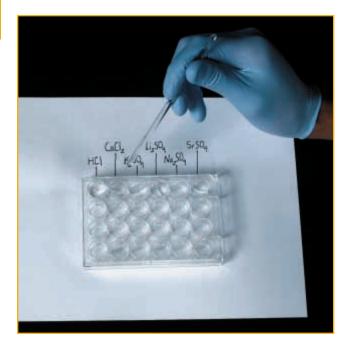
- Never mix chemicals unless specifically directed to do so.
- Never taste, touch, or smell chemicals unless specifically directed to do so.
- Add acid or base to water; never do the opposite.
- Never return unused chemicals to the original container.
- Never transfer substances by sucking on a pipette or straw; use a suction bulb.
- Follow instructions for proper disposal.
- Avoid wearing hair spray or hair gel on lab days.
- Whenever possible, use an electric hot plate as a heat source instead of an open flame.
- When heating materials in a test tube, always angle the test tube away from yourself and others.
- Glass containers used for heating should be made of heat-resistant glass.
- Know your school's fire-evacuation routes.
- Clean and decontaminate all work surfaces and personal protective equipment as directed by your instructor.
- Dispose of all sharps (broken glass and other contaminated sharp objects) and other contaminated materials (biological and chemical) in special containers as directed by your instructor.

#### Data Table 1

Metal Compound	Color of flame	Wavelengths (nm)
CaCl <sub>2</sub> solution		
K <sub>2</sub> SO <sub>4</sub> solution		
Li <sub>2</sub> SO <sub>4</sub> solution		
Na <sub>2</sub> SO <sub>4</sub> solution		
SrCl <sub>2</sub> solution		
Na <sub>2</sub> SO <sub>4</sub> (cobalt glass)		
K <sub>2</sub> SO <sub>4</sub> (cobalt glass)		
Na <sub>2</sub> SO <sub>4</sub> and K <sub>2</sub> SO <sub>4</sub>		
$Na_2SO_4$ and $K_2SO_4$ (cobalt glass)		
NaCl solution		
NaCl crystals		
Unknown solution		

#### **Procedure**

 Copy the Data Table 1 in your lab notebook. Be sure that you have plenty of room for observations about each test.



#### **Figure A**

Be sure that you record the position of the various metal ion solutions in each well of the well strip.

- 2. Label a beaker "Waste." Thoroughly clean and dry a well strip. Fill the first well one-fourth full with 1.0 M HCl. Clean the test wire by first dipping it in the HCl and then holding it in the flame of the Bunsen burner. Repeat this procedure until the flame is not colored by the wire. When the wire is ready, rinse the well with distilled water, and collect the rinse water in the waste beaker.
- **3.** Put 10 drops of each metal ion solution listed in the materials list except NaCl in a row in each well of the well strip. Put a row of 1.0 M HCl drops on a glass plate across from the metal ion solutions. Record the position of all of the chemicals placed in the wells. The wire will need to be cleaned thoroughly with HCl between each test solution to avoid contamination from the previous test.

- 4. Dip the wire into the CaCl<sub>2</sub> solution, as shown in Figure A, and then hold it in the Bunsen burner flame. Observe the color of the flame, and record it in the data table. Repeat the procedure again, but this time look through the spectroscope to view the results. Record the wavelengths you see from the flame. Perform each test three times. Clean the wire with the HCl as you did in step 2.
- 5. Repeat step 4 with the K<sub>2</sub>SO<sub>4</sub> and with each of the remaining solutions in the well strip. For each solution that you test, record the color of each flame and the wavelength observed with the spectroscope. After the solutions are tested, clean the wire thoroughly, rinse the well strip with distilled water, and collect the rinse water in the waste beaker.
- 6. Test another drop of Na<sub>2</sub>SO<sub>4</sub>, but this time view the flame through two pieces of cobalt glass. Clean the wire, and repeat the test by using the K<sub>2</sub>SO<sub>4</sub>. View the flame through the cobalt glass. Record in your data table the colors and wavelengths of the flames. Clean the wire and the well strip, and rinse the well strip with distilled water. Pour the rinse water into the waste beaker.
- 7. Put a drop of K<sub>2</sub>SO<sub>4</sub> in a clean well. Add a drop of Na<sub>2</sub>SO<sub>4</sub>. Flame-test the mixture. Observe the flame without the cobalt glass. Repeat the test, this time observing the flame through the cobalt glass. Record the colors and wavelengths of the flames in the data table. Clean the wire, and rinse the well strip with distilled water. Pour the rinse water into the waste beaker.
- 8. Test a drop of the NaCl solution in the flame, and then view it through the spectroscope. (Do not use the cobalt glass.) Record your observations. Clean the wire, and rinse the well strip with distilled water. Pour the rinse water into the waste beaker. Place a few crystals of NaCl in a clean well, dip the wire in the crystals, and do the flame test once more. Record the color of the flame test. Clean the wire, and rinse the well strip with distilled water. Pour the rinse water into the waste beaker.





- Dip the wire into the unknown solution; then hold it in the Bunsen burner flame, as shown in Figure B. Perform flame tests for the wire, both with and without the cobalt glass. Record your observations. Clean the wire, and rinse the well strip with distilled water. Pour the rinse water into the waste beaker.
- 10. Clean all apparatus and your lab station. Dispose of the contents of the waste beaker into the container designated by your teacher. Wash your hands thoroughly after cleaning up the lab area and equipment.

#### **Analysis**

- **1. Organizing data** Examine your data table, and create a summary of the flame test for each metal ion.
- **2.** Analyzing data Account for any differences in the individual trials for the flame tests for the metal ions.
- **3. Explaining events** Explain how viewing the flame through cobalt glass can make analyzing the ions being tested easier.

- **4. Explaining events** Explain how the lines seen in the spectroscope relate to the position of electrons in the metal atom.
- **5. Identifying patterns** For three of the metal ions tested, explain how the flame color you saw relates to the lines of color you saw when you looked through the spectroscope.

#### Conclusions

- **6. Evaluating results** What metal ions are in the unknown solution from the barrels on the vacant lot?
- **7. Evaluating methods** How would you characterize the flame test with respect to its sensitivity? What difficulties could occur when identifying ions by the flame test?
- **8. Evaluating methods** Explain how you can use a spectroscope to identify the components of solutions containing several different metal ions.
- **9. Applying ideas** Some stores sell jars of "fireplace crystals." When sprinkled on a log, these crystals make the flames blue, red, green, and violet. Explain how these crystals can change the flame's color. What ingredients would you expect the crystals to contain?

#### Extensions

- **10. Designing experiments** A student performed flame tests on several unknown substances and observed that they all were shades of red. What could the student do to correctly identify these substances? Explain your answer.
- 11. Designing experiments During a flood, the labels from three bottles of chemicals were lost. The three unlabeled bottles of white solids were known to contain the following substances: strontium nitrate, ammonium carbonate, and potassium sulfate. Explain how you could easily test the substances and relabel the three bottles. (Hint: Ammonium ions do not provide a distinctive flame color.)



**Inquiry LAB Design Your Own Experiment** 

## **3** Spectroscopy and Flame Tests

**Identifying Materials** 



January 27, 2004

Director of Investigations CheMystery Labs, Inc. 52 Fulton Street Springfield, VA 22150

Dear Director:

As you may have seen in news reports, one of our freelance pilots, David Matthews,

The reports did not mention that Matthews's airplane was a recently perfected design that he had developed for us. The notes he left behind indicate that the coating on the nose cone was the key to the plane's speed and maneuverability. Unfortunately, he did not reveal what substances he used, and we were able to recover only flakes of material from the nose cone after the accident.

We have sent you samples of these flakes dissolved in a solution. Please identify the material Matthews used so that we can duplicate his prototype. We will pay \$200,000 for this work, provided that you can identify the material within three days.

Sincerely,

Jared MacLaren

Jared MacLaren Experimental Testing Agency

#### References

Review information about spectroscopic analysis. The procedure is similar to one your team recently completed to identify an unknown metal in a solution. As before, use small amounts of metal, and clean equipment carefully to avoid contamination. Perform multiple trials for each sample.

The following information is the brightline emission data (in nm) for the four possible metals.

- Lithium: 670, 612, 498, 462
- Potassium: 700, 695, 408, 405
- Strontium: 710, 685, 665, 500, 490, 485, 460, 420, 405
- Calcium: 650, 645, 610, 485, 460, 445, 420





CheMystery Labs, Inc.52 Fulton Street, Springfield, VA22150

CheMystery Labs, Inc. 52 Fulton Street Springfield, VA 22150

Memorandum

January 28, 2004 Date: Edwin Thien From: Marissa Bellinghausen

We have narrowed down the material used to four possibilities. It is a compound of either lithium, potassium, strontium, or calcium. Using flame tests and the wavelengths of spectroscopic analysis, you should be able to identify which of these is in the sample.

Because our contract depends on timeliness, give me a preliminary report that

includes the following as soon as possible: • a detailed, one-page summary of your plan for the procedure

- an itemized list of equipment

After you complete your analysis, prepare a report in the form of a two-page letter to MacLaren. The report must include the following:

• the identity of the metal in the sample

- a detailed and organized analysis and data sections showing tests and results

#### **Required Precautions**

- Wear safety goggles when working around chemicals, acids, bases, flames, or heating devices. Contents under pressure may become projectiles and cause serious injury.
- · Avoid wearing contact lenses in the lab.
- If any substance gets in your eyes, notify your instructor immediately and flush your eyes with running water for at least 15 min.
- Secure loose clothing, and remove dangling jewelry. Don't wear opentoed shoes or sandals in the lab.

· Wear an apron or lab coat to pro-

tect your clothing when working with chemicals.

- If a spill gets on your clothing, rinse it off immediately with water for at least 5 min while notifying your instructor.
- Always use caution when working with chemicals.
- · Never taste, touch, or smell chemicals unless specifically directed to do so.
- Follow instructions for proper disposal.
- Whenever possible, use an electric hot plate as a heat source instead of an open flame.

- When heating materials in a test tube, always angle the test tube away from yourself and others.
- Know your school's fire-evacuation routes.
- Clean and decontaminate all work surfaces and personal protective equipment as directed by your instructor.
- Dispose of all sharps (broken glass and other contaminated sharp objects) and other contaminated materials (biological and chemical) in special containers as directed by your instructor.




#### **O**BJECTIVES

- Observe the physical properties of common elements.
- Observe the properties and trends in the elements on the periodic table.
- Draw conclusions and identify unknown elements based on observed trends in properties.

#### MATERIALS

- blank periodic table
- elemental samples of Ar, C, Cu, Sn, and Pb
- note cards,  $3 \times 5$
- periodic table

## 4 The Mendeleev Lab of 1869



## Introduction

Russian chemist Dmitri Mendeleev is generally credited as being the first chemist to observe that patterns emerge when the elements are arranged according to their properties. Mendeleev's arrangement of the elements was unique because he left blank spaces for elements that he claimed were undiscovered as of 1869. Mendeleev was so confident that he even predicted the properties of these undiscovered elements. His predictions were eventually proven to be quite accurate, and these new elements fill the spaces that originally were blank in his table.

Use your knowledge of the periodic table to determine the identity of each of the nine unknown elements in this activity. The unknown elements are from the groups in the periodic table that are listed below. Each group listed below contains at least one unknown element.

1 2 11 13 14 17 18

None of the known elements serves as one of the nine unknown elements.

No radioactive elements are used during this experiment. The relevant radioactive elements include Fr, Ra, At, and Rn. You may not use your textbook or other reference materials. You have been provided with enough information to determine each of the unknown elements.

#### **Safety Procedures**



Wear safety goggles when working around chemicals, acids, bases, flames, or heating devices. Contents under pressure may become projectiles and cause serious injury.

- Never look directly at the sun through any optical device or use direct sunlight to illuminate a microscope.
- Avoid wearing contact lenses in the lab.

- If any substance gets in your eyes, notify your instructor immediately and flush your eyes with running water for at least 15 min.
- Secure loose clothing, and remove dangling jewelry. Don't wear open-toed shoes or sandals in the lab.
- Wear an apron or lab coat to protect your clothing when working with chemicals.
- If a spill gets on your clothing, rinse it off immediately with water for at least 5 minutes while notifying your instructor.

#### Data Table 1

Unknown	Element	
1		
2		
3		
4		


#### **Procedure**

- 1. Copy the data table in your lab notebook. Be sure that you have plenty of room for observations about each test.
- 2. Use the note cards to copy the information listed on each of the sample cards in the work-sheets that your teacher has given you. If the word *observe* is listed, you will need to visually inspect the sample and then write the observation in the appropriate space.
- **3.** Arrange the note cards of the known elements in a crude representation of the periodic table. In other words, all of the known elements from Group 1 should be arranged in the appropriate order. Arrange all of the other cards accordingly.
- 4. Once the cards of the known elements are in place, inspect the properties of the unknowns to see where their properties would best "fit" the trends of the elements of each group.

- **5.** Assign the proper element name to each of the unknowns. Add the symbol for each one of the unknown elements to your data table.
- 6. Clean up your lab station, and return the leftover note cards and samples of the elements to your teacher. Do not pour any of the samples down the drain or in the trash unless your teacher directs you to do so. Wash your hands thoroughly before you leave the lab and after all your work is finished.

#### Conclusions

**1.** Interpreting information Summarize your group's reasoning for the assignment of each unknown. Explain in a few sentences exactly how you predicted the identity of the nine unknown elements.



#### **O**BJECTIVES

- Demonstrate proficiency in using the balance and the Bunsen burner.
- Determine that all the water has been driven from a hydrate by heating your sample to a constant mass.
- Relate results to the law of conservation of mass and the law of multiple proportions.
- Perform calculations by using the molar mass.
- Analyze the results and determine the empirical formula of the hydrate and its percentage by mass of water.

#### MATERIALS

- balance
- Bunsen burner
- crucible and cover
- crucible tongs
- CuSO<sub>4</sub>, hydrated crystals
- desiccator
- distilled water
- dropper or micropipet
- ring and pipe-stem triangle
- ring stand
- spatula
- stirring rod, glass
- weighing paper

## 7 Percent Composition of Hydrates

## Introduction

You are a research chemist working for a company that is developing a new chemical moisture absorber and indicator. The company plans to seal the moisture absorber into a transparent, porous pouch attached to a cellophane window on the



inside of packages for compact disc players. This way, moisture within the packages will be absorbed, and any package that has too much moisture can be quickly detected and dried out. Your company's efforts have focused on copper(II) sulfate, CuSO<sub>4</sub>, which can absorb water to become a hydrate that shows a distinctive color change.

When many ionic compounds are crystallized from a water solution, they include individual water molecules as part of their crystalline structure. If the substances are heated, this water of crystallization may be driven off and leave behind the pure anhydrous form of the compound. Because the law of multiple proportions also applies to crystalline hydrates, the number of moles of water driven off per mole of the anhydrous compound should be a simple whole-number ratio. You can use this information to help you determine the formula of the hydrate.

To help your company decide whether  $CuSO_4$  is the right substance for the moisture absorber and indicator, you will need to examine the hydrated and anhydrous forms of the compound and determine the following:

- the empirical formula of the hydrate, including its water of crystallization
- if the compound is useful as an indicator when it changes from the hydrated to the anhydrous form
- the mass of water absorbed by the 25 g of anhydrous compound, which the company proposes to use

Even if you can guess what the formula for the hydrate should be, carefully perform this lab so that you know how well your company's supply of  $CuSO_4$  absorbs moisture.

#### Safety Procedures



Wear safety goggles when working around chemicals, acids, bases, flames, or heating devices. Contents under pressure may become projectiles and cause serious injury.

 Never look directly at the sun through any optical device or use direct sunlight to illuminate a microscope.

- Avoid wearing contact lenses in the lab.
- If any substance gets in your eyes, notify your instructor immediately and flush your eyes with running water for at least 15 min.



Secure loose clothing, and remove dangling jewelry. Don't wear open-toed shoes or sandals in the lab.

- Wear an apron or lab coat to protect your clothing when working with chemicals.
- If a spill gets on your clothing, rinse it off immediately with water for at least 5 min while notifying your instructor.



If a chemical gets on your skin or clothing or in your eyes, rinse it immediately, and alert your instructor.

- If a chemical is spilled on the floor or lab bench, alert your instructor, but do not clean it up yourself unless your teacher says it is OK to do so.
- Always use caution when working with chemicals.
  - Never mix chemicals unless specifically directed to do so.
  - Never taste, touch, or smell chemicals unless specifically directed to do so.

- Add acid or base to water; never do the opposite.
- Never return unused chemicals to the original container.
- Never transfer substances by sucking on a pipette or straw; use a suction bulb.
- Follow instructions for proper disposal.



- Avoid wearing hair spray or hair gel on lab days.
- Whenever possible, use an electric hot plate as a heat source instead of an open flame.
- When heating materials in a test tube, always angle the test tube away from yourself and others.

Glass containers used for heating should be made of heat-resistant glass.

• Know your school's fire-evacuation routes.



- Check the condition of glassware before and after using it. Inform your teacher of any broken, chipped, or cracked glassware, because it should not be used.
- Do not pick up broken glass with your bare hands. Place broken glass in a specially designated disposal container.



- Clean and decontaminate all work surfaces and personal protective equipment as directed by your instructor.
- Dispose of all sharps (broken glass and other contaminated sharp objects) and other contaminated materials (biological and chemical) in special containers as directed by your instructor.

#### Data Table 1

Mass of empty crucible and cover	
Initial mass of sample, crucible, and cover	
Mass of sample, crucible, and cover after first heating	
Mass of sample, crucible, and cover after second heating	
Constant mass of sample, crucible, and cover	

#### **Procedure**

- **1.** Copy Data Table 1 in your lab notebook. Be sure that you have plenty of room for observations about each test.
- Make sure that your equipment is very clean so that you will get the best possible results. Once you have heated the crucible and cover, do not touch them with your bare hands. Remember that you will need to cool the heated crucible in the desiccator before you measure its mass. Never put a hot crucible on a balance; it will damage the balance.
- 3. Place the crucible and cover on the triangle with the lid slightly tipped, as shown in Figure

  A. The small opening will allow gases to escape. Heat the crucible and cover until the crucible glows slightly red. Use the tongs to transfer the crucible and cover to the desiccator, and allow them to cool for 5 min. Determine the mass of the crucible and cover to the nearest 0.01 g, and record the mass in your data table.



#### **Figure A**

**4.** Using a spatula, add approximately 5 g of copper sulfate hydrate crystals to the crucible. Break up any large crystals before placing them in the crucible. Determine the mass of the covered crucible and crystals to the nearest 0.01 g, and record the mass in your data table.

- **5.** Place the crucible with the copper sulfate hydrate on the triangle, and again position the cover so there is only a small opening. If the opening is too large, the crystals may spatter as they are heated. Heat the crucible very gently on a low flame to avoid spattering. Increase the temperature gradually for 2 or 3 min, and then heat until the crucible glows red for at least 5 min. Be very careful not to raise the temperature of the crucible and its contents too suddenly. You will observe a color change, which is normal, but if the substance remains yellow after cooling, it was overheated and has begun to decompose. Allow the crucible, cover, and contents to cool for 5 min in the desiccator, and then measure their mass. Record the mass in your data table.
- 6. Heat the covered crucible and contents to redness again for 5 min. Allow the crucible, cover, and contents to cool in the desiccator, and then determine their mass and record it in the data table. If the two mass measurements differ by no more than 0.01 g, you may assume that all of the water has been driven off. Otherwise, repeat the process until the mass no longer changes, which indicates that all of the water has evaporated. Record this constant mass in your data table.
- After recording the constant mass, set aside a part of your sample on a piece of weighing paper. Using the dropper or pipet, as shown in Figure B, put a few drops of water onto this sample to rehydrate the crystals. Record your observations in your lab notebook.



**Figure B** 

8. Clean all apparatus and your lab station. Make sure to completely shut off the gas valve before leaving the laboratory. Remember to wash your hands thoroughly. Place the rehydrated and anhydrous chemicals in the disposal containers designated by your teacher.

#### Analysis

#### 1. Explaining events

Why do you need to heat the clean crucible before using it in this lab? Why do the tongs used throughout this lab need to be especially clean?

#### 2. Explaining events

Why do you need to use a cover for the crucible? Could you leave the cover off each time you measure the mass of the crucible and its contents and still get accurate results? Explain your answer.

#### 3. Examining data

Calculate the mass of anhydrous copper sulfate (the residue that remains after heating to constant mass) by subtracting the mass of the empty crucible and cover from the mass of the crucible, cover, and heated  $CuSO_4$ . Use the molar mass for  $CuSO_4$ , determined from the periodic table, to calculate the number of moles present.

#### 4. Analyzing data

Calculate the mass and moles of water originally present in the hydrate by using the molar mass determined from the periodic table.

#### Conclusions

- **5.** Interpreting information Explain why the mass of the sample decreased after it was heated, despite the law of conservation of mass.
- **6.** Drawing conclusions Using your answers from items 3 and 4, determine the empirical formula for the copper sulfate hydrate.
- **7.** Analyzing results What is the percentage by mass of water in the original hydrated compound?
- **8.** Applying conclusions How much water could 25 g of anhydrous CuSO<sub>4</sub> absorb?

- **9.** Applying conclusions When you rehydrated the small amount of anhydrous copper sulfate, what were your observations? Explain whether this substance would make a good indicator of moisture.
- 10. Applying conclusions Some cracker tins include a glass vial of drying material in the lid. This is often a mixture of magnesium sulfate and cobalt chloride. As the mixture absorbs moisture to form hydrated compounds, the cobalt chloride changes from blue-violet CoCl<sub>2</sub>·2H<sub>2</sub>O to pink CoCl<sub>2</sub>·6H<sub>2</sub>O. When this hydrated mixture becomes totally pink, it can be restored to the dihydrate form by being heated in the oven. Write equations for the reactions that occur when this mixture is heated.
- **11. Drawing conclusions** Three pairs of students obtained the results in the table below when they heated a solid. In each case, the students observed that when they began to heat the solid, drops of a liquid formed on the sides of the test tube.
  - **a.** Could the solid be a hydrate? Explain how you could find out.
  - **b.** If the solid has a molar mass of 208 g/mol after being heated, how many formula units of water are there in one formula unit of the unheated compound?

#### Data Table 2

Sample number	Mass before heating (g)	Constant mass after heating (g)
1	1.92	1.26
2	2.14	1.40
3	2.68	1.78

#### Extensions

**12. Designing experiments** Some electronic equipment is packaged for shipping with a small packet of drying material. You are interested in finding out whether the electronic equipment was exposed to moisture during shipping. How could you determine this?



Inquiry LAB **Design Your Own Experiment** 





Director of Research CheMystery Labs, Inc. 52 Fulton Street Springfield, VA 22150

Dear Director:

Lost Art Gypsum Mine previously sold its raw gypsum to a manufacturing company that used the gypsum to make anhydrous calcium sulfate, CaSO<sub>4</sub> (a desiccant), and plaster of Paris. That company has now gone out of business, and we are currently negotiating the purchase of the firm's equipment to process our own gypsum into CaSO<sub>4</sub> and plaster of Paris.

Your company has been recommended to plan the large-scale industrial process for our new plant. We will need a detailed report on the development of the process and formulas for these products. This report will be presented to the bank handling our loan for the new plant. As we discussed on the telephone today, we are willing to pay you \$250,000 for the work, and the contract papers will arrive under separate cover

Sincerely,

Alex Farros

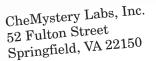
Alex Farros Vice President Lost Art Gypsum Mine

#### References

Review information about hydrates and water of crystallization. Gypsum and plaster of Paris are hydrated forms of calcium sulfate, CaSO<sub>4</sub>. One of the largest gypsum mines in the world is located outside Paris, France, Plaster of Paris contains less water of crystallization than gypsum. Plaster of Paris is commonly used in plaster walls and art sculptures.



CheMystery Labs, Inc.52 Fulton Street, Springfield, VA 22150



Memorandum

Date: February 10, 2004 Kenesha Smith To: From: Martha Li-Hsien

Your team needs to develop a procedure to experimentally determine the correct empirical formulas for both hydrates of this anhydrous compound. You will use gypsum sam-

ples from the mine and samples of the plaster of Paris product. As soon as possible, I need a preliminary report from you that includes the following: • a detailed one-page summary of your plan for the procedure, including all necessary

- data tables
- After you complete the analysis, prepare a two-page report that includes the following an itemized list of equipment

• formulas for anhydrous calcium sulfate, plaster of Paris, and gypsum information:

- a summary of your procedure
- detailed and organized data and analysis sections that show calculations, along with estimates and explanations of any possible sources of error

#### **Required Precautions**

• Wear safety goggles when working around chemicals, acids, bases, flames, or heating devices. Contents under pressure may become projectiles and cause serious injury.

- · Avoid wearing contact lenses in the lab.
- If any substance gets in your eyes, notify your instructor immediately and flush your eyes with running water for at least 15 min.
- Secure loose clothing, and remove dangling jewelry. Don't wear opentoed shoes or sandals in the lab.

Wear an apron or lab coat to pro-

tect your clothing when working with chemicals.

- If a spill gets on your clothing, rinse it off immediately with water for at least 5 min while notifying your instructor.
- Always use caution when working with chemicals.
- · Never taste, touch, or smell chemicals unless specifically directed to do so.
- · Follow instructions for proper disposal.
- Whenever possible, use an electric hot plate as a heat source instead of an open flame.


· When heating materials in a test tube, always angle the test tube away from yourself and others.

 Know your school's fire-evacuation routes.

 Clean and decontaminate all work surfaces and personal protective equipment as directed by your instructor.



• Dispose of all sharps (broken glass and other contaminated sharp objects) and other contaminated materials (biological and chemical) in special containers as directed by your instructor.



#### **O**BJECTIVES

- Observe the reaction between strontium chloride and sodium carbonate, and write a balanced equation for the reaction.
- Demonstrate proficiency with gravimetric methods.
- Measure the mass of insoluble precipitate formed.
- Relate the mass of precipitate formed to the mass of reactants before the reaction.
- Calculate the mass of sodium carbonate in a solution of unknown concentration.

#### MATERIALS

- balance
- beaker tongs
- beakers, 250 mL (3)
- distilled water
- drying oven
- filter paper
- glass funnel or Büchner funnel
- glass stirring rod
- graduated cylinder, 100 mL
- Na<sub>2</sub>CO<sub>3</sub> solution (15 mL)
- ring and ring stand
- rubber policeman
- spatula
- SrCl<sub>2</sub> solution, 0.30 M (45 mL)
- water bottle

## 9 Stoichiometry and Gravimetric Analysis

## Introduction

You are working for a company that makes water-softening agents for homes with hard water. Recently, there was a mix-up on the factory floor, and sodium carbonate solution was mistakenly mixed in a vat with an unknown



quantity of distilled water. You must determine the amount of  $Na_2CO_3$  in the vat in order to predict the percentage yield of the water-softening product.

When chemists are faced with problems that require them to determine the quantity of a substance by mass, they often use a technique called gravimetric analysis. In this technique, a small sample of the material undergoes a reaction with an excess of another reactant. The chosen reaction is one that almost always provides a yield near 100%. If the mass of the product is carefully measured, you can use stoichiometry calculations to determine how much of the reactant of unknown amount was involved in the reaction. Then by comparing the size of the analysis sample with the size of the original material, you can determine exactly how much of the substance is present.

This procedure involves a double-displacement reaction between strontium chloride,  $SrCl_2$ , and sodium carbonate,  $Na_2CO_3$ . In general, this reaction can be used to determine the amount of any carbonate compound in a solution.

You will react an unknown amount of sodium carbonate with an excess of strontium chloride. After purifying the product, you will determine the following:

- how much product is present
- how much Na<sub>2</sub>CO<sub>3</sub> must have been present to produce that amount of product
- how much  $Na_2CO_3$  is contained in the 575 L of solution

#### Safety Procedures



Wear safety goggles when working around chemicals, acids, bases, flames, or heating devices. Contents under pressure may become projectiles and cause serious injury.

 Never look directly at the sun through any optical device or use direct sunlight to illuminate a microscope.

- Avoid wearing contact lenses in the lab.
- If any substance gets in your eyes, notify your instructor immediately and flush your eyes with running water for at least 15 min.



Secure loose clothing, and remove dangling jewelry. Do not wear open-toed shoes or sandals in the lab.

- Wear an apron or lab coat to protect your clothing when working with chemicals.
- If a spill gets on your clothing, rinse it off immediately with water for at least 5 min while notifying your instructor.



- Always use caution when working with chemicals.
- Never mix chemicals unless specifically directed to do so.
- Never taste, touch, or smell chemicals unless specifically directed to do so.

- Add acid or base to water; never do the opposite.
- Never return unused chemicals to the original container.
- Never transfer substances by sucking on a pipette or straw; use a suction bulb.
- Follow instructions for proper disposal.



- Avoid wearing hair spray or hair gel on lab days.
- Whenever possible, use an electric hot plate as a heat source instead of an open flame.
- When heating materials in a test tube, always angle the test tube away from yourself and others.
- Glass containers used for heating should be made of heat-resistant glass.
- Know your school's fire-evacuation routes.



- Clean and decontaminate all work surfaces and personal protective equipment as directed by your instructor.
- Dispose of all sharps (broken glass and other contaminated sharp objects) and other contaminated materials (biological and chemical) in special containers as directed by your instructor.

#### Data Table 1

Volume of Na<sub>2</sub>CO<sub>3</sub> solution added

Volume of  $SrCl_2$  solution added

Mass of dry filter paper

Mass of beaker with paper towel

Mass of beaker with paper towel, filter paper, and precipitate

Mass of precipitate

#### **Procedure**

1. Organizing Data

Copy the data table in your lab notebook. Be sure that you have plenty of room for observations about each test.

- **2.** Clean all of the necessary lab equipment with soap and water. Rinse each piece of equipment with distilled water.
- **3.** Measure the mass of a piece of filter paper to the nearest 0.01 g, and record this value in your data table.

- **4.** Refer to page 764 to set up a filtering apparatus, either a Büchner funnel or a gravity filtration, depending on what equipment is available.
- Label a paper towel with your name, your class, and the date. Place the towel in a clean, dry 250 mL beaker, and measure and record the mass of the towel and beaker to the nearest 0.01 g.

- 6. Measure about 15 mL of the Na<sub>2</sub>CO<sub>3</sub> solution into the graduated cylinder. Record this volume to the nearest 0.5 mL in your data table. Pour the Na<sub>2</sub>CO<sub>3</sub> solution into a clean, empty 250 mL beaker. Carefully wash the graduated cylinder, and rinse it with distilled water.
- Measure about 25 mL of the 0.30 M SrCl<sub>2</sub> solution into the graduated cylinder. Record this volume to the nearest 0.5 mL in your data table. Pour the SrCl<sub>2</sub> solution into the beaker with the Na<sub>2</sub>CO<sub>3</sub> solution, as shown in Figure A. Gently stir the solution and precipitate with a glass stirring rod.



**Figure A** Graduated cylinder pouring solution into beaker.

- 8. Carefully measure another 10 mL of SrCl<sub>2</sub> into the graduated cylinder. Record the volume to the nearest 0.5 mL in your data table. Slowly add it to the beaker. Repeat this step until no more precipitate forms.
- **9.** Once the precipitate has settled, slowly pour the mixture into the funnel. Be careful not to overfill the funnel because some of the precipitate could be lost between the filter paper and the funnel. Use the rubber policeman to transfer as much of the precipitate into the funnel as possible.

 Rinse the rubber policeman into the beaker with a small amount of distilled water, and pour this solution into the funnel. Rinse the beaker several more times with small amounts of distilled water, as shown in Figure B. Pour the rinse water into the funnel each time.



**Figure B** Washing a beaker with water bottle

- After all of the solution and rinses have drained through the funnel, slowly rinse the precipitate on the filter paper in the funnel with distilled water to remove any soluble impurities.
- 12. Carefully remove the filter paper from the funnel, and place it on the paper towel that you have labeled with your name. Unfold the filter paper, and place the paper towel, filter paper, and precipitate in the rinsed beaker. Then place the beaker in the drying oven. For best results, allow the precipitate to dry overnight.
- 13. Using beaker tongs, remove your sample from the drying oven, and allow it to cool. Measure and record the mass of the beaker with paper towel, filter paper, and precipitate to the nearest 0.01 g.
- 14. Dispose of the precipitate in a designated waste container. Pour the filtrate in the other 250 mL beaker into the designated waste container. Clean up the lab and all equipment after use, and dispose of substances according to your teacher's instructions. Wash your hands thoroughly after all lab work is finished and before you leave the lab.

#### Analysis

#### 1. Organizing Data

Write a balanced equation for the reaction. What is the precipitate? Write its empirical formula. (Hint: It was a double-displacement reaction.)

#### 2. Examining Data

Calculate the mass of the dry precipitate. Calculate the number of moles of precipitate produced in the reaction. (Hint: Use the results from step 13.)

#### 3. Examining Data

How many moles of  $Na_2CO_3$  were present in the 15 mL sample?

#### Conclusions

#### 4. Evaluating Methods

There was 0.30 mol of  $SrCl_2$  in every liter of solution. Calculate the number of moles of  $SrCl_2$  that were added. Determine whether  $SrCl_2$  or  $Na_2CO_3$  was the limiting reactant. Would this experiment have worked if the other reactant had been chosen as the limiting reactant? Explain why or why not.

#### 5. Evaluating Methods

Why was the precipitate rinsed in step 11? What soluble impurities could have been on the filter paper along with the precipitate? How would the calculated results vary if the precipitate had not been completely dry? Explain your answer.

#### 6. Applying Conclusions

How many grams of  $Na_2CO_3$  were present in the 15 mL sample?

#### 7. Applying Conclusions

How many grams of  $Na_2CO_3$  are present in the 575 L? (Hint: Create a conversion factor to convert from the sample, with a volume of 15 mL, to the entire solution, with a volume of 575 L.)

#### 8. Evaluating Methods

Ask your teacher for the theoretical mass of  $Na_2CO_3$  in the sample, and calculate your percentage error.

#### Extensions

#### 1. Designing Experiments

What possible sources of error can you identify with your procedure? If you can think of ways to eliminate them, ask your teacher to approve your plan, and run the procedure again.



**9** Gravimetric Analysis

**Hard Water Testing** 





March 3, 2004

George Taylor, Director of Analysis CheMystery Labs, Inc. 52 Fulton Street Springfield, VA 22150

Dear Mr. Taylor:

The city's Public Works Department is investigating new sources of water. One proposal involves drilling wells into a nearby aquifer that is protected from brackish water by a unique geological formation. Unfortunately, this formation is made of calcium minerals. If the concentration of calcium ions in the water is too high, the water will be "hard," and treating it to meet local water standards would be too

Water containing more than 120 mg of calcium per liter is considered hard. I have enclosed a sample of water that has been distilled from 1.0 L to its present volume. Please determine whether the water is of suitable quality.

We are seeking a firm to be our consultant for the entire testing process. Interested firms will be evaluated based on this water analysis. We look forward to receiving your report.

Sincerely,

Dana Rubio

Dana Rubio City Manager

#### References

Review the "Stoichiometry" chapter for information about mass-mass stoichiometry. In this investigation, you will use a double-displacement reaction, but Na<sub>2</sub>CO<sub>3</sub> will be used as a reagent to identify how much calcium is present in a sample. Like strontium and other Group 2 metals, calcium salts react with carbonate-containing salts to produce an insoluble precipitate.





CheMystery Labs, Inc.52 Fulton Street, Springfield, VA 22150

CheMystery Labs, Inc. 52 Fulton Street Springfield, VA 22150

Memorandum

Date: March 4, 2004 To: Shane Thompson From: George Taylor

We can solve the city's problem by doing some careful gravimetric analysis, because calcium salts and carbonate compounds undergo double-displacement reactions to yield insoluble calcium carbonate as a precipitate. Before you begin your work, I will need the following information from you so that I

a detailed one-page summary of your plan for the procedure as well as all necessary can create our bid:

- a description of necessary calculations

After you complete the analysis, prepare a two-page report for Dana Rubio. Make sure an itemized list of equipment

• a calculation of calcium concentration in mg/L for the water from the aquifer an explanation of how you determined the amount of calcium in the sample, includto include the following items:

- ing measurements and calculations a balanced chemical equation for the reaction ٠ explanations and estimations for any possible sources of error
- •

#### **Required Precautions**

 Wear safety goggles when working around chemicals, acids, bases, flames, or heating devices. Contents under pressure may become projectiles and cause serious injury.

- · Avoid wearing contact lenses in the lab.
- If any substance gets in your eyes, notify your instructor immediately and flush your eyes with running water for at least 15 min.
- Secure loose clothing, and remove dangling jewelry. Don't wear opentoed shoes or sandals in the lab.
- Wear an apron or lab coat to pro-

tect your clothing when working with chemicals.

- If a spill gets on your clothing, rinse it off immediately with water for at least 5 min while notifying your instructor.
- Always use caution when working with chemicals.
- · Never taste, touch, or smell chemicals unless specifically directed to do so.
- Follow instructions for proper disposal.
- Whenever possible, use an electric hot plate as a heat source instead of an open flame.

- When heating materials in a test tube, always angle the test tube away from yourself and others.
- Know your school's fire-evacuation routes.
- Clean and decontaminate all work surfaces and personal protective equipment as directed by your instructor.



• Dispose of all sharps (broken glass and other contaminated sharp objects) and other contaminated materials (biological and chemical) in special containers as directed by your instructor.



#### **O**BJECTIVES

- **Demonstrate** proficiency in the use of calorimeters and related equipment.
- **Relate** temperature changes to enthalpy changes.
- **Determine** the heat of reaction for several reactions.
- **Demonstrate** that the heat of reaction can be additive.

#### MATERIALS

- balance
- distilled water
- glass stirring rod
- graduated cylinder, 100 mL
- HCl solution, 0.50 M (100 mL)
- HCl solution, 1.0 M (50 mL)
- NaOH pellets (4 g)
- NaOH solution, 1.0 M (50 mL)
- plastic-foam cups (or calorimeters)
- ♦ spatula
- thermometer
- watch glass

#### **OPTIONAL EQUIPMENT**

- CBL unit
- graphing calculator with link cable
- Vernier temperature probe

# **10** Calorimetry and Hess's Law

#### Introduction

A man working for a cleaning firm was told by his employer to pour some old cleaning supplies into a glass container for disposal. Some of the supplies included muriatic (hydrochloric) acid, HCl(aq), and a drain cleaner containing lve, NaOH(s). When the substances were mixed, the container shattered. spilling the contents onto the worker's arms and legs. The worker claims that the hot spill



caused burns, and he is therefore suing his employer. The employer claims that the worker is lying because the solutions were at room temperature before they were mixed. The employer says that a chemical burn is unlikely because tests after the accident revealed that the mixture had a neutral pH, indicating that the HCl and NaOH were neutralized. The court has asked you to evaluate whether the worker's story is supported by scientific evidence.

Chemicals can be dangerous because of their special storage needs. Chemicals that are mixed and react are even more dangerous because many reactions release large amounts of heat. Glass is heatsensitive and can shatter if there is a sudden change in temperature due to a reaction. Some glassware, such as Pyrex, is heat-conditioned but can still fracture under extreme heat conditions, especially if scratched.

You will measure the amount of heat released by mixing the chemicals in two ways. First you will break the reaction into steps and measure the heat change of each step. Then you will measure the heat change of the reaction when it takes place all at once. When you are finished, you will be able to use the calorimetry equation from the chapter "Causes of Change" to determine the following:

- the amount of heat evolved during the overall reaction
- the amount of heat for each step
- the amount of heat for the reaction in kilojoules per mole
- whether this heat could have raised the temperature of the water in the solution high enough to cause a burn

#### Safety Procedures



Wear safety goggles when working around chemicals, acids, bases, flames, or heating devices. Contents under pressure may become projectiles and cause serious injury.

 Never look directly at the sun through any optical device or use direct sunlight to illuminate a microscope.

- Avoid wearing contact lenses in the lab.
- If any substance gets in your eyes, notify your instructor immediately and flush your eyes with running water for at least 15 min.



Secure loose clothing, and remove dangling jewelry. Don't wear open-toed shoes or sandals in the lab.

- Wear an apron or lab coat to protect your clothing when working with chemicals.
- If a spill gets on your clothing, rinse it off immediately with water for at least 5 min while notifying your instructor.



If a chemical gets on your skin or clothing or in your eyes, rinse it immediately, and alert your instructor.

If a chemical is spilled on the floor or lab bench, alert your instructor, but do not clean it up yourself unless your teacher says it is OK to do so.

- Always use caution when working with chemicals.
  - Never mix chemicals unless specifically directed to do so.
  - Never taste, touch, or smell chemicals unless specifically directed to do so.
  - Add acid or base to water; never do the opposite.
  - Never return unused chemicals to the original container.
  - Never transfer substances by sucking on a pipette or straw; use a suction bulb.
  - Follow instructions for proper disposal.
  - Check the condition of glassware before and after using it. Inform your teacher of any broken, chipped, or cracked glassware, because it should not be used.
    - Do not pick up broken glass with your bare hands. Place broken glass in a specially designated disposal container.



- Clean and decontaminate all work surfaces and personal protective equipment as directed by your instructor.
- Dispose of all sharps (broken glass and other contaminated sharp objects) and other contaminated materials (biological and chemical) in special containers as directed by your instructor.

#### Procedure |

 Copy the data table below in your lab notebook. Reactions 1 and 3 will each require two additional spaces to record the mass of the empty watch glass and the mass of the watch glass with NaOH. 2. If you are not using a plastic-foam cup as a calorimeter, ask your teacher for instructions on using the calorimeter. At various points in the procedure, you will need to measure the temperature of the solution within the calorimeter.

Thermometer procedure continues on page 796.

#### Data Table 1

	Reaction 1	Reaction 2	Reaction 3
Total volumes of liquid(s)			
Initial temperature			
Final temperature			
Mass of empty watch glass			
Mass of watch glass with NaOH			

#### **CBL and Sensors**

- **3.** Connect the CBL to the graphing calculator with the unit-to-unit link cable using the I/O ports located on each unit. Connect the temperature probe to the CH1 port. Turn on the CBL and the graphing calculator. Start the program CHEMBIO on the graphing calculator.
  - a. Select option *SET UP PROBES* from the MAIN MENU. Enter 1 for the number of probes. Select the temperature probe from the list. Enter 1 for the channel number. Select *USE STORED* from the CALIBRA-TION menu.
  - **b.** Select the *COLLECT DATA* option from the MAIN MENU. Select the *TRIGGER* option from the DATA COLLECTION menu.
- **4.** Measure the temperature by gently inserting the Vernier temperature probe into the hole in the calorimeter lid.

#### **Reaction 1: Dissolving NaOH**

- Pour about 100 mL of distilled water into a graduated cylinder. Measure and record the volume of the water to the nearest 0.1 mL. Pour the water into your calorimeter.
- 6. Using the temperature probe, measure the temperature of the water. Press TRIGGER on the CBL to collect the temperature reading. Record this temperature in your data table. Select *STOP* from the TRIGGER menu on the graphing calculator. Leave the probe in the calorimeter.
- Select the COLLECT DATA option from the MAIN MENU. Select the TIME GRAPH option from the DATA COLLECTION menu. Enter 6 for the time between samples, in sec-

onds. Enter 99 for the number of samples (the CBL will collect data for 9.9 min). Press ENTER. Select *USE TIME SETUP* to continue. If you want to change the number of samples or the time between samples, select *MODIFY SETUP*. Enter 0 for *Ymin*, enter 100 for *Ymax*, and enter 5 for *Yscl*.

- 8. Determine and record the mass of a clean and dry watch glass to the nearest 0.01 g. Remove the watch glass from the balance. While wearing gloves, obtain about 2 g of NaOH pellets, and put them on the watch glass. Use forceps when handling NaOH pellets. Measure and record the mass of the watch glass and the pellets to the nearest 0.01 g. It is important that this step be done quickly because NaOH is hygroscopic. It absorbs moisture from the air, and its mass increases as long as it remains exposed to the air.
- **9.** Press ENTER on the graphing calculator to begin collecting the temperature readings for the water in the calorimeter.
- **10.** Immediately place the NaOH pellets in the calorimeter cup, and gently stir the solution with a stirring rod. Place the lid on the calorimeter.
- When the CBL displays DONE, use the arrow keys to trace the graph. Time in seconds in graphed on the *x*-axis, and the temperature readings are graphed on the *y*-axis. Record the highest temperature reading from the CBL in your data table.
- **12.** When the reaction is finished, pour the solution into the container designated by your teacher for disposal of basic solutions.
- **13.** Be sure to clean all equipment and rinse it with distilled water before continuing with the next procedure.

#### **Reaction 2: NaOH and HCl in solution**

- 14. Pour about 50 mL of 1.0 M HCl into a graduated cylinder. Measure and record the volume of the HCl solution to the nearest 0.1 mL. Pour the HCl solution into your calorimeter.
- **15.** Select the *COLLECT DATA* option from the MAIN MENU. Select the *TRIGGER* option from the DATA COLLECTION menu. Using the temperature probe, measure the temperature of the HCl solution. Press TRIGGER on the CBL to collect the temperature reading. Record this temperature in your data table.
- 16. Pour about 50 mL of 1.0 M NaOH into a graduated cylinder. Measure and record the volume of the NaOH solution to the nearest 0.1 mL.
  For this step only, rinse the temperature probe in distilled water. Using the temperature probe, measure the temperature of the NaOH solution. Press TRIGGER on the CBL to collect the temperature reading. Record this temperature in your data table. Select *STOP* from the TRIGGER menu on the graphing calculator. Put the probe in the calorimeter.
- 17. Select the COLLECT DATA option from the MAIN MENU. Select the TIME GRAPH option from the DATA COLLECTION menu. Enter 6 for the time between samples, in seconds. Enter 99 for the number of samples. Press ENTER. Select USE TIME SETUP to continue. If you want to change the number of samples or the time between samples, select MODIFY SETUP. Enter 0 for Ymin, enter 100 for Ymax, and enter 5 for Yscl. Press ENTER on the calculator to begin collecting temperature readings.
- **18.** Pour the NaOH solution into the calorimeter cup, and stir gently. Place the lid on the calorimeter.
- **19.** When the CBL displays DONE, use the arrow keys to trace the graph. Time in seconds in



**Figure A** 

graphed on the *x*-axis, and the temperature readings are graphed on the *y*-axis. Record the highest temperature reading from the CBL in your data table.

**20.** Pour the solution into the container designated by your teacher for disposal of mostly neutral solutions. Clean and rinse all equipment before continuing with the next procedure.

#### **Reaction 3: Solid NaOH and HCl in solution**

- Pour about 100 mL of 0.50 M HCl into a graduated cylinder. Measure and record the volume to the nearest 0.1 mL. Pour the HCl solution into your calorimeter, as shown in Figure A.
- **22.** Select the *COLLECT DATA* option from the MAIN MENU. Select the *TRIGGER* option from the DATA COLLECTION menu. Using the temperature probe, measure the temperature of the HCl solution. Press TRIGGER on the CBL to collect the temperature reading. Record this temperature in your data table. Select *STOP* from the TRIGGER menu on the graphing calculator.

- 23. Select the COLLECT DATA option from the MAIN MENU. Select the TIME GRAPH option from the DATA COLLECTION menu. Enter 6 for the time between samples, in seconds. Enter 99 for the number of samples. Press ENTER. Select USE TIME SETUP to continue. If you want to change the number of samples or the time between samples, select MODIFY SETUP. Enter 0 for Ymin, enter 100 for Ymax, and enter 5 for Yscl. Press ENTER on the calculator to begin collecting temperature readings.
- 24. Measure the mass of a clean and dry watch glass, and record it in your data table. Obtain approximately 2 g of NaOH. Place it on the watch glass, and record the total mass to the nearest 0.01 g. It is important that this step be done quickly because NaOH is hygroscopic.
- **25.** Press ENTER on the graphing calculator to begin collecting the temperature readings for the water in the calorimeter.
- **26.** Immediately place the NaOH pellets in the calorimeter, and gently stir the solution. Place the lid on the calorimeter.
- **27.** When the CBL displays DONE, use the arrow keys to trace the graph. Time in seconds in graphed on the *x*-axis, and the temperature readings are graphed on the *y*-axis. Record the highest temperature reading from the CBL in your data table.
- **28.** When the reaction is finished, pour the solution into the container designated by your teacher for disposal of basic solutions.
- **29.** Clean all apparatus and your lab station. Check with your teacher for the proper disposal procedures. Any excess NaOH pellets should be disposed of in the designated container. Always wash your hands thoroughly after cleaning up the lab area and equipment.

#### Thermometer

3. Measure the temperature by gently inserting the thermometer into the hole in the calorimeter lid, as shown in Figure B. The thermometer takes time to reach the same temperature as the solution inside the calorimeter, so wait to be sure you have an accurate reading.
Thermometers break easily, so be careful with them, and do not use them to stir a solution.



**Figure B** 

#### **Reaction 1: Dissolving NaOH**

- **4.** Pour about 100 mL of distilled water into a graduated cylinder. Measure and record the volume of the water to the nearest 0.1 mL. Pour the water into your calorimeter. Measure and record the water temperature to the nearest 0.1°C.
- 5. Determine and record the mass of a clean and dry watch glass to the nearest 0.01 g. Remove the watch glass from the balance. While wearing gloves, obtain about 2 g of NaOH pellets, and put them on the watch glass. Use forceps when handling NaOH pellets. Measure and record the mass of the watch glass and the pellets to the nearest 0.01 g. It is important that this step be done quickly because NaOH is hygroscopic. It absorbs moisture from the air, and increases its mass as long as it remains exposed to the air.

AB

- 6. Immediately place the NaOH pellets in the calorimeter cup, and gently stir the solution with a stirring rod. Do not stir with a thermometer. Place the lid on the calorimeter. Watch the thermometer, and record the highest temperature in the data table. When the reaction is finished, pour the solution into the container designated by your teacher for disposal of basic solutions.
- **7.** Be sure to clean all equipment and rinse it with distilled water before continuing with the next procedure.

#### **Reaction 2: NaOH and HCl in solution**

- Pour about 50 mL of 1.0 M HCl into a graduated cylinder. Measure and record the volume of the HCl solution to the nearest 0.1 mL. Pour the HCl solution into your calorimeter. Measure and record the temperature of the HCl solution to the nearest 0.1°C.
- Pour about 50 mL of 1.0 M NaOH into a graduated cylinder. Measure and record the volume of the NaOH solution to the nearest 0.1 mL.
   For this step only, rinse the thermometer in distilled water, and measure the temperature of the NaOH solution in the graduated cylinder to the nearest 0.1°C. Record the temperature in your data table, and then replace the thermometer in the calorimeter.
- 10. Pour the NaOH solution into the calorimeter cup, and stir gently. Place the lid on the calorimeter. Watch the thermometer, and record the highest temperature in the data table. When finished with this reaction, pour the solution into the container designated by your teacher for disposal of mostly neutral solutions.
- **11.** Clean and rinse all equipment before continuing with the next procedure.

#### **Reaction 3: Solid NaOH and HCl in solution**

Pour about 100 mL of 0.50 M HCl into a graduated cylinder. Measure and record the volume to the nearest 0.1 mL. Pour the HCl solution into your calorimeter, as shown in Figure C. Measure and record the temperature of the HCl solution to the nearest 0.1°C.



#### **Figure C**

- 13. Measure the mass of a clean and dry watch glass, and record it in your data table. Obtain approximately 2 g of NaOH. Place it on the watch glass, and record the total mass to the nearest 0.01 g. It is important that this step be done quickly because NaOH is hygroscopic.
- 14. Immediately place the NaOH pellets in the calorimeter, and gently stir the solution. Place the lid on the calorimeter. Watch the thermometer, and record the highest temperature in the data table. When finished with this reaction, pour the solution into the container designated by your teacher for disposal of mostly neutral solutions.
- 15. Clean all apparatus and your lab station. Check with your teacher for the proper disposal procedures. Any excess NaOH pellets should be disposed of in the designated container. Always wash your hands thoroughly after cleaning up the lab area and equipment.

#### **Analysis**

#### 1. Organizing Data

Write a balanced chemical equation for each of the three reactions that you performed. (Hint: Be sure to include states of matter for all substances in each equation.)

#### 2. Analyzing Results

Find a way to get the equation for the total reaction by adding two of the equations from Analysis and Interpretation item 1 and then canceling out substances that appear in the same form on both sides of the new equation. (Hint: Start with the equation whose product is a reactant in a second equation. Add those two equations together.)

#### 3. Explaining Events

Explain why a plastic-foam cup makes a better calorimeter than a paper cup does.

#### 4. Organizing Data

Calculate the change in temperature  $(\Delta t)$  for each of the reactions.

#### 5. Organizing Data

Assuming that the density of the water and the solutions is 1.00 g/mL, calculate the mass, m, of liquid present for each of the reactions.

#### 6. Analyzing Results

Using the calorimeter equation, calculate the heat released by each reaction. (Hint: Use the specific heat capacity of water in your calculations;  $c_{p,H_2O} = 4.180 \text{ J/g} \cdot ^{\circ}\text{C.}$ )

Heat =  $m \times \Delta t \times c_{p,H_2O}$ 

#### 7. Organizing Data

Calculate the moles of NaOH used in each of the reactions. (Hint: To find the number of moles in a solution, multiply the volume in liters by the molar concentration.)

#### 8. Analyzing Results

Calculate the  $\Delta H$  value in terms of kilojoules per mole of NaOH for each of the three reactions.

#### 9. Analyzing Results

Using your answer to Analysis and Interpretation item 2 and your knowledge of Hess's law from the chapter "Causes of Change," explain how the enthalpies for the three reactions should be mathematically related.

#### 10. Analyzing Results

Which of the following types of heat of reaction apply to the enthalpies calculated in Analysis and Interpretation item 8: heat of combustion, heat of solution, heat of reaction, heat of fusion, heat of vaporization, and heat of formation?

#### Conclusions

#### 11. Evaluating Methods

Use your answers from Analysis and Interpretation items 7 and 8 to determine the  $\Delta H$  value for the reaction of solid NaOH with HCl solution by direct measurement and by indirect calculation.

#### 12. Drawing Conclusions

Third-degree burns can occur if skin comes into contact for more than 4 s with water that is hotter than 60°C (140°F). Suppose someone accidentally poured hydrochloric acid into a glass-disposal container that already contained the drain cleaner NaOH and the container shattered. The solution in the container was approximately 55 g of NaOH and 450 mL of hydrochloric acid solution containing 1.35 mol of HCl (a 3.0 M HCl solution). If the initial temperature of the solutions was 25°C, could a mixture hot enough to cause burns have resulted?

#### 13. Applying Conclusions

For the reaction between the drain cleaner and HCl described in item 12, which chemical is the limiting reactant? How many moles of the other reactant remained unreacted?

#### 14. Evaluating Results

When chemists make solutions from NaOH pellets, they often keep the solution in an ice bath. Explain why.

#### 15. Evaluating Methods

You have worked with heats of solution for exothermic reactions. Could the same type of procedure be used to determine the temperature changes for endothermic reactions? How would the procedure stay the same? What would change about the procedure and the data?

#### 16. Drawing Conclusions

Which is more stable, solid NaOH or NaOH solution? Explain your answer.

#### Extensions

#### 1. Designing Experiments

You have worked with heats of solution for exothermic reactions. Could the same type of procedure be used to determine the temperature changes for endothermic reactions? How would the procedure stay the same? What would change about the procedure and the data?

#### 2. Designing Experiments

A chemical supply company is going to ship NaOH pellets to a very humid place, and you have been asked to give advice on packaging. Design a package for the NaOH pellets. Explain the advantages of your package's design and materials. (Hint: Remember that the reaction in which NaOH absorbs moisture from the air is exothermic and that NaOH reacts exothermically with other compounds as well.)




#### **O**BJECTIVES

- Conduct a paper chromatography experiment with three different water-soluble colored markers.
- Design a successful method to ensure that the chromatography paper remains vertical throughout the experiment.
- Observe the dye components of three different water-soluble markers.

#### MATERIALS

- beaker, 250 mL
- chromatography paper
- developing solution: NaCl solution, 0.1% by mass
- graduated cylinder, 10 mL
- hot plate
- markers
- paper clips
- pencils
- ruler
- scissors

## 13 Paper Chromatography of Colored Markers



#### Introduction

There is a wide variety of marker products on the market today ranging in color and function. All of these markers contain different dye components that are responsible for their color.

Paper chromatography is an analytical technique that uses paper as a medium to separate the different dye components dissolved in a mixture. In this process, the mixture to be separated is placed on a piece of chromatography paper. A solvent is then allowed to soak up into the paper. As the solvent travels across the paper, some of the components of the mixture are carried with it. Particles of the same component group together. The components that are most soluble and least attracted to the paper travel farther than others. A color band is created and the different components can be seen separated on the paper. The success of chromatography hinges on the slight difference in the physical properties of the individual components.

In this activity you will use a paper chromatography to determine the components of the dyes found in water-soluble markers. Your goal is to use paper chromatography to determine the dye components of three different water-soluble markers. You will also need to design a simple method that will keep the chromatography paper vertical while it is in the developing solution.

#### Safety Procedures



Wear safety goggles when working around chemicals, acids, bases, flames, or heating devices. Contents under pressure may become projectiles and cause serious injury.

- Never look directly at the sun through any optical device or use direct sunlight to illuminate a microscope.
- Avoid wearing contact lenses in the lab.
- If any substance gets in your eyes, notify your instructor immediately and flush your eyes with running water for at least 15 min.



 Secure loose clothing, and remove dangling jewelry. Don't wear open-toed shoes or sandals in the lab.

- Wear an apron or lab coat to protect your clothing when working with chemicals.
- If a spill gets on your clothing, rinse it off immediately with water for at least 5 min while notifying your instructor.



- Always use caution when working with chemicals.
- Never mix chemicals unless specifically directed to do so.
- Never taste, touch, or smell chemicals unless specifically directed to do so.
- Add acid or base to water; never do the opposite.
- Never return unused chemicals to the original container.
- Never transfer substances by sucking on a pipette or straw; use a suction bulb.
- Follow instructions for proper disposal.
- Clean and decontaminate all work surfaces and personal protective equipment as directed by your instructor.
  - Dispose of all sharps (broken glass and other contaminated sharp objects) and other contaminated materials (biological and chemical) in special containers as directed by your instructor.

#### **Procedure**

**1.** Copy the data table below in your lab notebook.

#### Data Table 1

Dye Components	

- **2.** Obtain a clean 250 mL beaker and a  $7.0 \times 2.5$  cm piece of chromatography paper.
- **3.** Choose three different markers for this activity. Write the color of each marker in your data table.
- **4.** Using a ruler, draw a horizontal line in pencil approximately 1.0 cm from one of the ends of the paper. Mark three small dots on this line, using a different marker for each dot.





#### **Figure A**

**Figure B** 

- **5.** Using a pencil, label each of the dots on the chromatography paper according to the color of the markers.
- 6. Measure out 7.0 mL of the developing solution in a 10 mL graduated cylinder.
- 7. Pour the 7.0 mL of solution in a 250 mL beaker, as shown in **Figure A.** Make sure the bottom of the beaker is completely covered. The level of the liquid must be below the marks on your chromatography paper.
- 8. You will need to design an experimental technique to ensure that your paper sample does not slide into the developing solution. The chromatography paper must remain vertical as the developing solution rises into the paper.
- 9. Carefully place your paper (with the dots at the

bottom) into the liquid, as shown in Figure B.

- When the level of the liquid has advanced through most of the paper, remove the paper from the developing solution. Hold up the paper and observe the colors.
- **11.** The chromatography samples can be carefully dried on a hot plate.
- **12.** You may repeat this process using overwrite or color-change markers.
- 13. Clean all apparatus and your lab station. Return equipment to its proper place. Dispose of chemicals and solutions in the containers designated by your teacher. Do not pour any chemicals down the drain or in the trash unless your teacher directs you to do so.

#### Analysis

#### **1.** Describing Events

What was the purpose of this experiment?

#### 2. Explaining Events

Why were only water-soluble markers used in this experiment? Could permanent markers be used?

#### 3. Explaining Events

Why must the spotted marks remain above the level of the liquid in the beaker?

#### Conclusions

#### 4. Applying Conclusions

Why shouldn't you use a ballpoint pen when marking the initial line and spots on the chromatography paper? Explain.

#### 5. Evaluating Results

Make observations about the dye components (colors) of each marker based on your results.

#### 6. Applying Conclusions

Explain how law enforcement officials could use paper chromatography to identify a pen that was used in a ransom note.

#### 7. Applying Conclusions

List some other applications for using paper chromatography.

#### 8. Evaluating Methods

Compare your results with those of another lab group. Were the dye components found in other markers different from those found in yours?

#### Extensions

#### 1. Research and Communications

Gasoline is a mixture of many different chemicals. Chemists can identify the different components of the mixture using chromatography. Research what gasoline is composed of and make a chart of the common components.



#### **O**BJECTIVES

- Translate word equations into chemical formulas.
- Count the number of drops of sodium hydroxide needed to completely react with different acid samples.
- Calculate the average number of drops of sodium hydroxide needed for each acid.
- Relate the number of drops to the coefficients in the balanced chemical equations.

#### MATERIALS

- buret clamps
- burets (2)
- ◆ H<sub>2</sub>SO<sub>4</sub>, 0.1 M
- ♦ HCl, 0.1 M
- NaOH, 0.3 M
- phenolphthalein indicator
- pipets
- ring stands
- test tubes
- test-tube rack

## 15A Drip-Drop Acid-Base Experiment



#### Introduction

The purpose of this lab is to investigate the simple reaction between two different acids and a base. We will be counting the number of drops of sodium hydroxide that are needed to react completely with all of the acid. The starting acid and base solutions are colorless and clear, and the final products are colorless and clear.

To monitor the progress of the chemical reaction, the acid-base indicator phenolphthalein will be used. Phenolphthalein is colorless when acidic and pink in color when neutral or basic. In this activity, we will know that all of the acid has been consumed by the base when the test-tube solution starts to turn pink. We can monitor the progress of the reaction so that a single drop of the base results in a sudden change from colorless to pink. At that point, we will know that all of the acid has reacted with the base.

You will need to count the number of drops of sodium hydroxide that are necessary to neutralize two different acids. Find the relationship between the sodium hydroxide drops necessary and the coefficients in the balanced chemical equation.

#### Safety Procedures



Wear safety goggles when working around chemicals, acids, bases, flames, or heating devices. Contents under pressure may become projectiles and cause serious injury.

Never look directly at the sun through any optical device or use direct sunlight to illuminate a microscope.

Avoid wearing contact lenses in the lab.

• If any substance gets in your eyes, notify your instructor immediately and flush your eyes with running water for at least 15 min.



Secure loose clothing, and remove dangling jewelry. Don't wear open-toed shoes or sandals in the lab.

- Wear an apron or lab coat to protect your clothing when working with chemicals.
- If a spill gets on your clothing, rinse it off immediately with water for at least 5 min while notifying your instructor.



Always use caution when working with chemicals.

Never mix chemicals unless specifically directed to do so.

- Never taste, touch, or smell chemicals unless specifically directed to do so.
- Add acid or base to water; never do the opposite.
- Never return unused chemicals to the original container.
- Never transfer substances by sucking on a pipette or straw; use a suction bulb.
- Follow instructions for proper disposal.
- - Check the condition of glassware before and after using it. Inform your teacher of any broken, chipped, or cracked glassware, because it should not be used.
  - Do not pick up broken glass with your bare hands. Place broken glass in a specially designated disposal container.
  - Clean and decontaminate all work surfaces and personal protective equipment as directed by your instructor.
    - Dispose of all sharps (broken glass and other contaminated sharp objects) and other contaminated materials (biological and chemical) in special containers as directed by your instructor.

#### **Procedure**

**1.** Translate each of the word equations shown below into chemical equations.

hydrochloric acid + sodium hydroxide  $\rightarrow$ sodium chloride + water

sulfuric acid + sodium hydroxide  $\rightarrow$ sodium sulfate + water

- **2.** Copy Data Tables 1 and 2 in your lab notebook. Be sure that you have plenty of room for observations about each test.
- **3.** Clean six test tubes, and rinse them with distilled water. They do not need to be dry.
- 4. Obtain approximately 10 mL of sodium hydroxide solution in a small beaker.

#### Data Table 1

HCI volume (mL)	NaOH (drops)
2.00	
2.00	
4.00	
4.00	

#### Data Table 2

H <sub>2</sub> SO <sub>4</sub> volume (mL)	NaOH (drops)
2.00	
2.00	



#### **Figure A**

#### Part I

- **5.** Use a buret to put exactly 2.00 mL of hydrochloric acid directly into your test tube, as shown in **Figure A.**
- **6.** Add two drops of phenolphthalein indicator solution to the test tube.
- 7. Use a pipet to add the sodium hydroxide solution dropwise to the test tube. Count the number of drops of sodium hydroxide as you add them. Gently shake the test tube from side to side after adding each drop. Continue adding drops until the color just changes from colorless to pink.
- Record in your data table the total number of drops of sodium hydroxide needed to reach the color change. To obtain consistent results, repeat this trial.

#### Part II

- **9.** Use a buret to add exactly 4.00 mL of hydrochloric acid directly into a clean test tube.
- **10.** Add two drops of phenolphthalein indicator solution to the test tube.
- Using a pipet, add one drop of sodium hydroxide solution at a time to the test tube. Count the number of drops of sodium hydroxide as you add them. Gently swirl the test tube after adding each drop. Continue adding drops until the color just changes from colorless to a pink.
- **12.** Record in your data table the total number of drops of sodium hydroxide needed to reach the color change. Repeat this trial.

#### **Part III Sulfuric Acid**

- **13.** Use a buret to add exactly 2.00 mL of sulfuric acid directly into your test tube.
- **14.** Add two drops of phenolphthalein indicator solution to the test tube.
- 15. Using a pipet, add one drop of sodium hydroxide solution at a time to the test tube. Count the number of drops of sodium hydroxide as you add them. Gently swirl the test tube after adding each drop. Continue adding drops until the color just changes from colorless to pink.
- **16.** Record in your data table the total number of drops of sodium hydroxide needed to reach the color change. Repeat this trial.
- 17. Clean all apparatus and your lab station. Return equipment to its proper place. Dispose of chemicals and solutions in the containers designated by your teacher. Do not pour any chemicals down the drain or in the trash unless your teacher directs you to do so. Wash your hands thoroughly after all work is finished and before you leave the lab.

#### Analysis

#### 1. Examining Data

What was the average number of drops of sodium hydroxide required to consume 2.00 mL of HCl? Show your work. 4.00 mL of HCl? Show your work.

#### 2. Examining Data

What was the average number of drops of sodium hydroxide required to consume 2.00 mL of  $H_2SO_4$ ? Show your work.

#### 3. Analyzing Results

Compare your responses to Analysis item 1. Is there a difference in the average number of drops? What is the ratio between these two numbers? Is it 1:1, 1:2, 2:1, or 1:3? Explain the "chemistry" behind this ratio.

#### 4. Analyzing Results


Now compare your responses to Analysis and Interpretation items 1 and 2. Is there a difference in the average number of drops? What is the ratio between these two numbers? Is it 1:1, 1:2, 1:3, etc? Explain the "chemistry" behind this ratio.

#### Conclusions

#### **5.** Applying Conclusions

Based on your observed results, how many drops of sodium hydroxide would be needed to react completely with a 2.00 mL sample of  $HNO_3$ ?

 $HNO_3 + NaOH \longrightarrow NaNO_3 + H_2O$ 



#### **O**BJECTIVES

- Determine the amount of calcium carbonate present in an eggshell.
- Relate experimental titration measurements to a balanced chemical equation.
- Infer a conclusion from experimental data.
- Apply reaction-stoichiometry concepts.

#### MATERIALS

- balance
- beaker, 100 mL
- bottle, 50 mL or small Erlenmeyer flask
- desiccator (optional)
- distilled water
- drying oven
- eggshell
- forceps
- graduated cylinder, 10 mL
- HCl, 1.00 M
- medicine droppers or thinstemmed pipets (3)
- mortar and pestle
- ◆ NaOH, 1.00 M
- phenolphthalein solution
- weighing paper
- white paper or white background

# 15B Acid-Base Titration of an Eggshell

#### Introduction

You are a scientist working with the Department of Agriculture. A farmer has brought a problem to you. In the past 10 years, his hens' eggs have become increasingly fragile. So many of them have been breaking that he is beginning to lose money. The farmer believes his problems are linked to a landfill upstream, which is being investigated for illedumping of gal PCBs and other hazardous chemicals. Your job is to find out if the PCBs are the cause of the hens' fragile eggs.



Birds have evolved a chemical process that allows them to rapidly produce the calcium carbonate,  $CaCO_3$ , required for eggshell formation. Research has shown that some chemicals, like DDT and PCBs, can decrease the amount of calcium carbonate in the eggshell, resulting in shells that are thin and fragile.

You need to determine how much calcium carbonate is in sample eggshells from chickens that were not exposed to PCBs. The farmer's eggshells contain about 78% calcium carbonate. The calcium carbonate content of eggshells can easily be determined by means of an acidbase back-titration. A carefully measured excess of a strong acid will react with the calcium carbonate. Because the acid is in excess, there will be some left over at the end of the reaction. The resulting solution will be titrated with a strong base to determine how much acid remained unreacted. Phenolphthalein will be used as an indicator to signal the endpoint of the titration. From this measurement, you can determine the following:

- the amount of excess acid that reacted with the eggshell
- the amount of calcium carbonate that was present to react with this acid

#### 158

#### Safety Procedures



Wear safety goggles when working around chemicals, acids, bases, flames, or heating devices. Contents under pressure may become projectiles and cause serious injury.

- Never look directly at the sun through any optical device or use direct sunlight to illuminate a microscope.
- Avoid wearing contact lenses in the lab.
- If any substance gets in your eyes, notify your instructor immediately and flush your eyes with running water for at least 15 minutes.



Secure loose clothing, and remove dangling jewelry. Don't wear open-toed shoes or sandals in the lab.

Wear an apron or lab coat to protect your clothing when working with chemicals.

If a spill gets on your clothing, rinse it off immediately with water for at least 5 min while notifying your instructor.



If a chemical gets on your skin or clothing or in your eyes, rinse it immediately, and alert your instructor.

If a chemical is spilled on the floor or lab bench, alert your instructor, but do not clean it up yourself unless your teacher says it is OK to do so.

- Always use caution when working with chemicals.
- Never mix chemicals unless specifically directed to do so.
- Never taste, touch, or smell chemicals unless specifically directed to do so.
- Add acid or base to water; never do the opposite.
- Never return unused chemicals to the original container.
- Never transfer substances by sucking on a pipette or straw; use a suction bulb.
- Follow instructions for proper disposal.
- Whenever possible, use an electric hot plate as a heat source instead of an open flame.
  - When heating materials in a test tube, always angle the test tube away from yourself and others.
  - Glass containers used for heating should be made of heat-resistant glass.
  - Know your school's fire-evacuation routes.



- Clean and decontaminate all work surfaces and personal protective equipment as directed by your instructor.
- Dispose of all sharps (broken glass and other contaminated sharp objects) and other contaminated materials (biological and chemical) in special containers as directed by your instructor.

#### Procedure

**1.** Make data and calculation tables like the following tables.

Data Table 1
Total volume of acid drops
Average volume of each drop
Total volume of base drops
Average volume of each drop

#### Data Table 2

Titration Steps	
Mass of entire eggshell	
Mass of ground eggshell sample	
Number of drops of 1.00 M HCl added	150
Volume of 1.00 M HCl added	
Number of drops of 1.00 M NaOH added	
Volume of 1.00 M NaOH added	
Volume of HCl reacting with NaOH	
Volume of HCl reacting with eggshell	
Number of moles of HCl reacting with eggshell	
Number of moles of CaCO <sub>3</sub> reacting with HCl	
Mass of CaCO <sub>3</sub>	
Percentage of CaCO <sub>3</sub> in eggshell sample	

Data Tab	<b>Data Table 3</b> Graduated Cylinder Readings (Pipet Calibration: Steps 3–5)			
Trial	Initial acid pipet	Final acid pipet	Initial base pipet	Final base pipet
1				
2				
3				





**Figure A** 

Figure B







C

Figure D

- 2. Remove the white and the yolk from the egg, as shown in Figure A. Dispose of these according to your teacher's directions. Wash the shell with distilled water, and carefully peel all the membranes from the inside of the shell. Discard the membranes. Place ALL of the shell in a premassed beaker, and dry the shell in the drying oven at 110°C for about 15 min.
- 3. Put exactly 5.0 mL of water in the 10.0 mL graduated cylinder. Record this volume in the data table in your lab notebook. Fill the first dropper or pipet with water. This dropper should be labeled "Acid." Do not use this dropper for the base solution. Holding the dropper vertical, add 20 drops of water to the cylinder. For the best results, keep the sizes of the drops as even as possible throughout this investigation. Record the new volume of water in the first data table as Trial 1.
- **4.** Without emptying the graduated cylinder, add an additional 20 drops from the dropper, as you did in step 3, and record the new volume as the final volume for Trial 2. Repeat this procedure once more for Trial 3.
- 5. Repeat steps 3 and 4 for the second thinstemmed dropper. Label this dropper "Base."Do not use this dropper for the acid solution.

- 6. Make sure that the three trials produce data that are similar to each other. If one is greatly different from the others, perform steps 3–5 over again. If you're still waiting for the eggshell in the drying oven, calculate and record in the first data table the total volume of the drops and the average volume per drop.
- 7. Remove the eggshell and beaker from the oven. Cool them in a desiccator. Record the mass of the entire eggshell in the second data table. Place half the shell in a clean mortar, and grind it to a very fine powder, as shown in Figure B. This will save time when dissolving the eggshell. (If time permits, dry the crushed eggshell again, and cool it in the desiccator.)
- Measure the mass of a piece of weighing paper. Transfer about 0.1 g of ground eggshell to a piece of weighing paper, and measure the eggshell's mass as accurately as possible. Record the mass in the second data table. Place this eggshell sample in a clean 50 mL bottle or Erlenmeyer flask. A flask will make it easier to swirl the mixture when needed.
- 9. Fill the acid dropper with the 1.00 M HCl acid solution, and then empty the dropper into an extra 100 mL beaker. Label the beaker "Waste." Fill the base dropper with the 1.00 M NaOH base solution, and then empty the dropper into the 100 mL beaker.

- **10.** Fill the acid dropper once more with 1.00 M HCl. Using the acid dropper, add exactly 150 drops of 1.00 M HCl to the bottle (or flask) with the eggshell, as shown in Figure C. Swirl gently for 3-4 minutes. Rinse the sides of the flask with about 10 mL of distilled water. Using a third dropper, add two drops of phenolphthalein solution. Record the number of drops of HCl used in the second data table.
- **11.** Fill the base dropper with the 1.00 M NaOH. Slowly add NaOH from the base dropper into the bottle or flask with the eggshell mixture until a faint pink color persists, even after it is swirled gently, as shown in Figure D. It may help to use a white piece of paper as a background so you will be able to see the color as soon as possible. Be sure to add the base drop by drop, and be certain the drops end up in the reaction mixture and not on the side of the bottle or flask. Keep a careful count of the number of drops used. Record the number of drops of base used in the second data table.
- **12.** Clean all apparatus and your lab station. Return the equipment to its proper place. Dispose of chemicals and solutions in the containers designated by your teacher. Do not pour any chemicals down the drain or in the trash unless your teacher directs you to do so. Wash your hands thoroughly before you leave the lab and after all work is finished.

### **Analysis**

#### **1.** Explaining Events

The calcium carbonate in the eggshell sample undergoes a double-replacement reaction with the hydrochloric acid in step 10. Then the carbonic acid that was formed decomposes. Write a balanced chemical equation for these reactions. (Hint: The gas observed was carbon dioxide.)

#### Explaining Events

Write the balanced chemical equation for the acid-base neutralization of the excess unreacted HCl with the NaOH.

#### **3.** Organizing Data

Make the necessary calculations from the first data table to find the number of milliliters in each drop. Using this milliliter/drop ratio, convert the number of drops of each solution in the second data table to volumes in milliliters.

#### **4.** Analyzing Results

Using the relationship between the molarity and volume of acid and the molarity and volume of base needed to neutralize the acid, calculate the volume of the HCl solution that was neutralized by the NaOH. Then subtract this amount from the initial volume of HCl to determine how much HCl reacted with CaCO<sub>3</sub>.

#### Conclusions

#### 5. Evaluating Data

Use the stoichiometry of the reaction in Analysis and Interpretation item 1 to calculate the number of moles of CaCO<sub>3</sub> that reacted with the HCl, and record this number in your table.

#### 6. Evaluating Data

Workers in a lab in another city have also tested eggs, and they found that a normal eggshell is about 97% CaCO<sub>3</sub>. Calculate the percent error for your measurement.

#### **Extensions**

#### **1.** Building Models

Calculate an estimate of the mass of CaCO<sub>3</sub> present in the entire eggshell, based on your results. (Hint: Apply the percent composition of your sample to the mass of the entire eggshell.)

#### 2. Designing Experiments

What possible sources of error can you identify in this procedure? If you can think of ways to eliminate them, ask your teacher to approve your plan, and run the procedure again.



Inquiry LAB **Design Your Own Experiment** 



**15B** Acid-Base Titration

## DELIVER BY OVERNIGHT COURIER

Date: April 21, 2004 To:

EPA National Headquarters

From: Anthony Wong, Plant Supervisor

Vacaville Bleachex Corp. Plant Spill

As a result of last night's earthquake, the Bleachex plant in the industrial park south of Vacaville was severely damaged. The safety control measures failed because

Bleachex manufactures a variety of products using concentrated acids and bases. Plant officials noticed a large quantity of liquid, which was believed to be either sodium hydroxide or hydrochloric acid solution, flowing through the loading bay doors. An Emergency Toxic Spill Response Team attempted to determine the source and identity of the unknown liquid. A series of explosions and the presence of chlorine gas forced the team to abandon its efforts. The unknown liquid continues to flow into the nearly full containment ponds.

We are sending a sample of the liquid to you by overnight courier, and we hope that you can quickly and accurately identify the liquid and notify us of the proper method for cleanup and disposal. We need your answer as soon as possible.

Sincerely,

Anthony Wong

Anthony Wong





CheMystery Labs, Inc.52 Fulton Street, Springfield, VA22150

#### Memorandum

April 22, 2004 Date: Cicely Jackson To: From: Marissa Bellinghausen

This project is a high priority. First we must determine the pH of the unknown so that we know whether it is an acid or a base. Then titrate the unknown using a standard solution to determine its concentration so that we can advise Bleachex on the amount of neutralizing agents that will be needed for the three containment ponds.

a detailed one-page plan for your procedure that includes all necessary data tables I need the following items:

- a detailed list of the equipment and materials you will need When you have completed your experiment, prepare a report in the form of a two-page
- letter that we can fax to Anthony Wong. The letter must include the following:

• the identity of the unknown and its concentration • the pH of the unknown and an explanation of how you determined the pH

- paragraph summarizing how you titrated the sample to determine its concentration

- a detailed and organized data table
- a detailed analysis section, including calculations, a discussion of the multiple trials, your proposed method for cleanup and disposal, including the amount of neutralizing
- agents that will be needed

#### **Required Precautions**

- Wear safety goggles when working around chemicals, acids, bases, flames, or heating devices. Contents under pressure may become projectiles and cause serious injury.
- · Avoid wearing contact lenses in the lab.
- If any substance gets in your eyes, notify your instructor immediately and flush your eyes with running water for at least 15 min.
- Secure loose clothing, and remove dangling jewelry. Don't wear opentoed shoes or sandals in the lab.

Wear an apron or lab coat to pro-

tect your clothing when working with chemicals.

- If a spill gets on your clothing, rinse it off immediately with water for at least 5 min while notifying your instructor.
- Always use caution when working with chemicals.
- Never taste, touch, or smell chemicals unless specifically directed to do so.
- Follow instructions for proper disposal.
- Whenever possible, use an electric hot plate as a heat source instead of an open flame.

- When heating materials in a test tube, always angle the test tube away from yourself and others.
- Know your school's fire-evacuation routes.
- Clean and decontaminate all work surfaces and personal protective equipment as directed by your instructor.
- Dispose of all sharps (broken glass and other contaminated sharp objects) and other contaminated materials (biological and chemical) in special containers as directed by your instructor.



#### **O**BJECTIVES

- Prepare and observe several different reaction mixtures.
- Demonstrate proficiency in measuring reaction rates.
- Analyze the results and relate experimental results to a ra

METHODS

mental results to a rate law that you can use to predict the results of various combinations of reactants.

#### MATERIALS

- 8-well microscale reaction strips (2)
- distilled or deionized water
- fine-tipped dropper bulbs or small micro-tip pipets (3)
- solution A
- solution B
- stopwatch or clock with second hand

# 16 Reaction Rates

### Introduction

Executive "toys" are a big business. Your company has been contacted by a toy company that wants technical assistance in designing a new executive desk gadget. The company wants to investigate a reaction that turns a distinctive color in a specific amount of time. Although it will not be easy to deter-



mine the precise combination of chemicals that will work, the profit the company stands to make would be worthwhile in the end.

In this experiment you will determine the rate of an *oxidation-reduction*, or *redox*, reaction. Reactions of this type are discussed in the chapter "Electrochemistry." The net equation for the reaction you will study is as follows:

$$3Na_2S_2O_5(aq) + 2KIO_3(aq) + 3H_2O(l) \xrightarrow{H^+} 2KI(aq) + 6NaHSO_4(aq)$$

One way to study the rate of this reaction is to observe how fast  $Na_2S_2O_5$  is used up. After all the  $Na_2S_2O_5$  solution has reacted, the concentration of iodine,  $I_2$ , an intermediate in the reaction, builds up. A starch indicator solution added to the reaction mixture will signal when this happens. The colorless starch will change to a blue-black color in the presence of  $I_2$ .

In the experiment, the concentrations of the reactants are given in terms of drops of Solution A and drops of Solution B. Solution A contains  $Na_2S_2O_5$ , the starch-indicator solution, and dilute sulfuric acid to supply the hydrogen ions needed to catalyze the reaction. Solution B contains KIO<sub>3</sub>. You will run the reaction with several different concentrations of the reactants and record the time it takes for the blue-black color to appear.

To determine the best conditions and concentrations for the reaction, you will determine the following:

- how changes in reactant concentrations affect the reaction outcome
- how much time elapses for each reaction
- a rate law for the reaction that will allow you to predict the results with other combinations

#### Safety Procedures



Wear safety goggles when working around chemicals, acids, bases, flames, or heating devices. Contents under pressure may become projectiles and cause serious injury.

• Never look directly at the sun through any optical device or use direct sunlight to illuminate a microscope.

- Avoid wearing contact lenses in the lab.
- If any substance gets in your eyes, notify your instructor immediately and flush your eyes with running water for at least 15 min.



 Secure loose clothing, and remove dangling jewelry. Don't wear open-toed shoes or sandals in the lab.

- Wear an apron or lab coat to protect your clothing when working with chemicals.
- If a spill gets on your clothing, rinse it off immediately with water for at least 5 min while notifying your instructor.



If a chemical gets on your skin or clothing or in your eyes, rinse it immediately, and alert your instructor.

If a chemical is spilled on the floor or lab

bench, alert your instructor, but do not clean it up yourself unless your teacher says it is OK to do so.



- Always use caution when working with chemicals.
- Never mix chemicals unless specifically directed to do so.
- Never taste, touch, or smell chemicals unless specifically directed to do so.
- Add acid or base to water; never do the opposite.
- Never return unused chemicals to the original container.
- Never transfer substances by sucking on a pipette or straw; use a suction bulb.
- Follow instructions for proper disposal.



- Clean and decontaminate all work surfaces and personal protective equipment as directed by your instructor.
- Dispose of all sharps (broken glass and other contaminated sharp objects) and other contaminated materials (biological and chemical) in special containers as directed by your instructor.

#### **Procedure**

**1.** Copy the data table below in your lab notebook.

#### Data Table 1

	Well 1	Well 2	Well 3	Well 4	Well 5
Time reaction began					
Time reaction stopped					
Drops of A					
Drops of B					
Drops of H <sub>2</sub> O					



#### **Figure A**

- **2.** Obtain three dropper bulbs or small microtip pipets, and label them "A," "B," and "H<sub>2</sub>O."
- Fill bulb or pipet A with solution A, fill bulb or pipet B with solution B, and fill the bulb or pipet for H<sub>2</sub>O with distilled water.
- 4. Using the first 8-well strip, place five drops of Solution A into each of the first five wells, as shown in Figure A. (Disregard the remaining three wells.) Record the number of drops in the appropriate places in your data table. For best results, try to make all of the drops about the same size.
- 5. In the second 8-well reaction strip, place one drop of Solution B in the first well, two drops in the second well, three drops in the third well, four drops in the fourth well, and five drops in the fifth well. Record the number of drops in the appropriate places in your data table.
- 6. In the second 8-well strip that contains drops of Solution B, add four drops of water to the first well, three drops to the second well, two drops to the third well, and one drop to the fourth well. Do not add any water to the fifth well.



#### **Figure B**

- Carefully invert the second strip. The surface tension should keep the solutions from falling out of the wells. Place the second strip well-towell on top of the first strip, as shown in Figure B.
- 8. Holding the strips tightly together, record the exact time or set the stopwatch as you shake the strips. This procedure should effectively mix the upper solutions with each of the corresponding lower ones.
- **9.** Observe the lower wells. Note the sequence in which the solutions react, and record the number of seconds it takes for each solution to turn a blue-black color.
- **10.** Dispose of the solutions in the container designated by your teacher. Wash your hands thoroughly after cleaning up the area and equipment.

#### Analysis

#### 1. Organizing Data

Calculate the time elapsed for the complete reaction of each combination of Solution A and Solution B.

#### 2. Constructing Graphs

Make a graph of your results. Label the x-axis "Number of drops of Solution B." Label the yaxis "Time elapsed." Make a similar graph for drops of Solution B versus rate (1/time elapsed).

#### 3. Analyzing Data

Which mixture reacted the fastest? Which mixture reacted the slowest?

#### 4. Explaining Events

Why was it important to add the drops of water to the wells that contained fewer than five drops of Solution B? (Hint: Figure out the total number of drops in each of the reaction wells.)

#### Conclusions

#### 5. Evaluating Methods

How can you be sure that each of the chemical reactions began at about the same time? Why is this important?

#### 6. Evaluating Results

Of the following variables that can affect the rate of a reaction, which is tested in this experiment: temperature, catalyst, concentration, surface area, or nature of reactants? Explain your answer.

#### 7. Analyzing Graphs

Use your data and graphs to determine the relationship between the concentration of Solution B and the rate of the reaction. Describe this relationship in terms of a rate law.

#### 8. Evaluating Data

Share your data with other lab groups, and calculate a class average for the rate of the reaction for each concentration of B. Compare the results from other groups with your results. Explain why there are differences in the results.

#### 9. Evaluating Methods

What are some possible sources of error in this

procedure? If you can think of ways to eliminate them, ask your teacher to approve your plan and run your procedure again.

#### 10. Making Predictions

How would your data be different if the experiment were repeated but Solution A was diluted with one part solution for every seven parts distilled water?

#### Extensions

#### 1. Designing Experiments

What combination of drops of Solutions A and B would you use if you wanted the reaction to last exactly 2.5 min? Design an experiment to test your answer. If your teacher approves your plan, perform the experiment, and record these results. Make another graph that includes both the old and new data.

#### 2. Designing Experiments

How would you determine the smallest interval of time during which you could distinguish a clock reaction? Design an experiment to find out. If your teacher approves your plan, perform your experiment.

#### 3. Designing Experiments

How would the results of this experiment be affected if the reaction took place in a cold environment? Design an experiment to test your answer using materials available. If your teacher approves your plan, perform your experiment and record the results. Make another graph, and compare it with your old data.


#### 4. Designing Experiments

Devise a plan to determine the effect of Solution A on the rate law. If your teacher approves your plan, perform your experiment, and determine the rate law for this reaction.

#### 5. Building Models

If Solution B contains  $0.02 \text{ M KIO}_3$ , calculate the value for the constant, k, in the expression below. (Hint: Remember that Solution B is diluted when it is added to Solution A.)

rate = 
$$k[KIO_3]$$



#### **O**BJECTIVES

- Demonstrate proficiency in performing redox titrations and recognizing the end point of a redox reaction.
- Determine the concentration of a solution using stoichiometry and volume data from a titration.

#### MATERIALS

- beaker 250 mL (2)
- beaker 400 mL
- burets (2)
- distilled water
- double buret clamp
- Erlenmeyer flask, 125 mL (4)
- FeSO<sub>4</sub> solution
- graduated cylinder, 100 mL
- ◆ H<sub>2</sub>SO<sub>4</sub>, 1.0 M
- ◆ KMnO<sub>4</sub>, 0.0200 M
- ring stand
- wash bottle

# 17 Redox Titration

## Introduction

You are a chemist working for a chemical analysis firm. A large pharmaceutical company has hired you to help salvage some products that were damaged by a small fire in their warehouse. Although there was only minimal smoke and fire damage to the warehouse and products, the sprinkler system ruined the labeling on many of the pharma-



ceuticals. The firm's best-selling products are iron tonics used to treat low-level anemia. The tonics are produced from hydrated iron(II) sulfate,  $FeSO_4 \cdot 7H_2O$ . The different types of tonics contain different concentrations of  $FeSO_4$ . You have been hired to help the pharmaceutical company figure out the proper label for each bottle of tonic.

In the chapter "Acids and Bases" you studied acid-base titrations in which an unknown amount of acid is titrated with a carefully measured amount of base. In this procedure a similar approach called a redox titration is used. In a redox titration, the reducing agent, Fe<sup>2+</sup>, is oxidized to Fe<sup>3+</sup> by the oxidizing agent, MnO<sub>4</sub>. When this process occurs, the Mn in MnO<sub>4</sub> changes from a +7 to a +2 oxidation state and has a noticeably different color. You can use this color change in the same way that you used the color change of phenolphthalein in acidbase titrations—to signify a redox reaction end point. When the reaction is complete, any excess MnO<sub>4</sub> added to the reaction mixture will give the solution a pink or purple color. The volume data from the titration, the known molarity of the KMnO<sub>4</sub> solution, and the mole ratio from the following balanced redox equation will give you the information you need to calculate the molarity of the FeSO<sub>4</sub> solution.

$$5\text{Fe}^{2+}(aq) + \text{MnO}_{4}^{-}(aq) + 8\text{H}^{+}(aq) \longrightarrow$$
$$5\text{Fe}^{3+}(aq) + \text{Mn}^{2+}(aq) + 4\text{H}_{2}\text{O}(l)$$

To determine how to label the bottles, you must determine the concentration of iron(II) ions in the sample from an unlabeled bottle from the warehouse by answering the following questions:

- How can the volume data obtained from the titration and the mole ratios from the balanced redox reaction be used to determine the concentration of the sample?
- Which tonic is in the sample, given information about the concentration of each tonic?

#### Safety Procedures



Wear safety goggles when working around chemicals, acids, bases, flames, or heating devices. Contents under pressure may become projectiles and cause serious injury.

 Never look directly at the sun through any optical device or use direct sunlight to illuminate a microscope.

- Avoid wearing contact lenses in the lab.
- If any substance gets in your eyes, notify your instructor immediately and flush your eyes with running water for at least 15 min.



 Secure loose clothing, and remove dangling jewelry. Don't wear open-toed shoes or sandals in the lab.

- Wear an apron or lab coat to protect your clothing when working with chemicals.
- If a spill gets on your clothing, rinse it off immediately with water for at least 5 min while notifying your instructor.



- If a chemical gets on your skin or clothing or in your eyes, rinse it immediately, and alert your instructor.
- If a chemical is spilled on the floor or lab bench, alert your instructor, but do not clean it up yourself unless your teacher says it is OK to do so.



- Always use caution when working with chemicals.
- Never mix chemicals unless specifically directed to do so.
- Never taste, touch, or smell chemicals unless specifically directed to do so.
- Add acid or base to water; never do the opposite.
- Never return unused chemicals to the original container.
- Never transfer substances by sucking on a pipette or straw; use a suction bulb.
- Follow instructions for proper disposal.
- Check the condition of glassware before and after using it. Inform your teacher of any broken, chipped, or cracked glassware, because it should not be used.
- Do not pick up broken glass with your bare hands. Place broken glass in a specially designated disposal container.



- Clean and decontaminate all work surfaces and personal protective equipment as directed by your instructor.
- Dispose of all sharps (broken glass and other contaminated sharp objects) and other contaminated materials (biological and chemical) in special containers as directed by your instructor.

#### Data Table 1

Trial	Initial KMnO <sub>4</sub> volume	Final KMnO <sub>4</sub> volume	Initial FeSO <sub>4</sub> volume	Final FeSO <sub>4</sub> volume
1				
2				
3				

#### **Procedure**

#### 1. Organizing Data

Copy the data table above in your lab notebook.

- Clean two 50 mL burets with a buret brush and distilled water. Rinse each buret at least three times with distilled water to remove any contaminants.
- Label two 250 mL beakers "0.0200 M KMnO<sub>4</sub>," and "FeSO<sub>4</sub> solution." Label three of the flasks

1, 2, and 3. Label the 400 mL beaker "Waste." Label one buret "KMnO<sub>4</sub>" and the other "FeSO<sub>4</sub>."


- 4. Measure approximately 75 mL of 0.0200 M KMnO<sub>4</sub>, and pour it into the appropriately labeled beaker. Obtain approximately 75 mL of FeSO<sub>4</sub> solution, and pour it into the appropriately labeled beaker.
- Rinse one buret three times with a few milliliters of 0.0200 M KMnO<sub>4</sub> from the appropriately labeled beaker. Collect these rinses in the



**Figure A** 

waste beaker. Rinse the other buret three times with small amounts of  $FeSO_4$  solution from the appropriately labeled beaker. Collect these rinses in the waste beaker.

- 6. Set up the burets as shown in Figure A. Fill one buret with approximately 50 mL of the 0.0200 M KMnO<sub>4</sub> from the beaker, and fill the other buret with approximately 50 mL of the FeSO4 solution from the other beaker.
- With the waste beaker underneath its tip, open the KMnO<sub>4</sub> buret long enough to be sure the buret tip is filled. Repeat for the FeSO<sub>4</sub> buret.
- 8. Add 50 mL of distilled water to one of the 125 mL Erlenmeyer flasks, and add one drop of 0.0200 M KMnO<sub>4</sub> to the flask. Set this aside to use as a color standard, as shown in Figure B, to compare with the titration and to determine the end point.
- **9.** Record the initial buret readings for both solutions in your data table. Add 10.0 mL of the





hydrated iron(II) sulfate,  $FeSO_4 \cdot 7H_2O$ , solution to flask 1. Add 5 mL of 1.0 M  $H_2SO_4$  to the  $FeSO_4$  solution in this flask. The acid will help keep the  $Fe^{2+}$  ions in the reduced state, allowing you time to titrate.

- 10. Slowly add KMnO<sub>4</sub> from the buret to the FeSO<sub>4</sub> in the flask while swirling the flask, as shown in Figure C. When the color of the solution matches the color standard you prepared in step 8, record the final readings of the burets in your data table.
- Empty the titration flask into the waste beaker. Repeat the titration procedure in steps 9 and 10 with flasks 2 and 3.
- 12. Always clean up the lab and all equipment after use. Dispose of the contents of the waste beaker in the container designated by your teacher. Also pour the contents of the colorstandard flask into this container. Wash your hands thoroughly after cleaning up the area and equipment.



**Figure C** 

#### Analysis

#### 1. Analyzing Data

Calculate the number of moles of  $MnO_4^-$  reduced in each trial.

#### 2. Analyzing Data

Calculate the number of moles of  $Fe^{2+}$  oxidized in each trial.

#### Analyzing Data

Calculate the average concentration (molarity) of the iron tonic.

#### 4. Explaining Events

Explain why it was important to rinse the burets with  $KMnO_4$  or  $FeSO_4$  before adding the solutions. (Hint: Consider what would happen to the concentration of each solution if it were added to a buret that had been rinsed only with distilled water.)

#### Conclusions

#### 5. Evaluating Data

The company makes three different types of iron tonics: Feravide A, with a concentration of 0.145 M FeSO<sub>4</sub>; Feravide Extra-Strength, with 0.225 M FeSO<sub>4</sub>; and Feravide Jr., with 0.120 M FeSO<sub>4</sub>. Which tonic is your sample?

#### 6. Evaluating Methods

What possible sources of error can you identify with this procedure? If you can think of ways to eliminate them, ask your teacher to approve your plan, and run the procedure again.

#### Extensions

#### 1. Research and Communication

Blueprints are based on a photochemical reaction. The paper is treated with a solution of iron(III) ammonium citrate and potassium hexacyanoferrate(III) and dried in the dark. When a tracing-paper drawing is placed on the blueprint paper and exposed to light,  $Fe^{3+}$  ions are reduced to  $Fe^{2+}$  ions, which react with hexacyanoferrate(III) ions in the moist paper to form the blue color on the paper. The lines of the drawing block the light and prevent the reduction of  $Fe^{3+}$  ions, resulting in white lines. Find out how sepia prints are made, and report on this information.

#### 2. Building Models

Electrochemical cells are based on the process of electron flow in a system with varying potential differences. Batteries are composed of such systems and contain different chemicals for different purposes and price ranges. You can make simple experimental batteries using metal wires and items such as lemons, apples, and potatoes. What are some other "homemade" battery sources, and what is the role of these food items in producing electrical energy that can be measured as battery power? Explain your answers.



Inquiry LAB **Design Your Own Experiment** 

# 17 Redox Titration

**Mining Feasibility Study** 



May 11, 2004

George Taylor Director of Analytical Services CheMystery Labs, Inc. 52 Fulton Street Springfield, VA 22150

Dear Mr. Taylor:

Because of the high quality of your firm's work in the past, Goldstake is again asking that you submit a bid for a mining feasibility study. A study site in New Mexico has yielded some promising iron ore deposits, and we are evaluating the potential yield.

Your bid should include the cost of evaluating the sample we are sending with this letter and the fees for 20 additional analyses to be completed over the next year. The sample is a slurry extracted from the mine using a special process that converts the iron ore into iron(II) sulfate, FeSO<sub>4</sub>, dissolved in water. The mine could produce up to  $1.0 \times 10^5$  L of this slurry daily, but we need to know how much iron is in that amount of slurry before we proceed.

The contract for the other analyses will be awarded based on the accuracy of this analysis and the quality of the report. Your report will be used for two purposes: to evaluate the site for quantity of iron and to determine who our analytical consultant will be if the site is developed into a mining operation. I look forward to reviewing your bid

Sincerely,

Lynn L. Brown

Lynn L. Brown Director of Operations Goldstake Mining Company

#### References

Review more information on redox reactions. Remember to add a small amount of sulfuric acid, H<sub>2</sub>SO<sub>4</sub>, so the iron will stay in the Fe<sup>2+</sup> form. Calculate your disposal costs based on the mass of potassium permanganate, KMnO<sub>4</sub>, and FeSO<sub>4</sub> in your solutions, as well as the mass of the H<sub>2</sub>SO<sub>4</sub> solution.





CheMystery Labs, Inc.52 Fulton Street, Springfield, VA 22150

#### Memorandum

May 12, 2004 Date: Crystal Sievers To: From: George Taylor

Good news! The quality of our work has earned us a repeat customer, Goldstake Mining Company. This analysis could turn into a long-term contract. Perform the analysis more than one time so that we can be confident of our accuracy. Before you begin your analysis, send Ms. Brown the following items: • a detailed, one-page plan for the procedure and all necessary data tables • a detailed sheet that lists all of the equipment and materials you plan to use

When you have completed the laboratory work, please prepare a report in the form of a two-page letter to Ms. Brown. Include the following information:

- moles and grams of  $FeSO_4$  in 10 mL of sample
- the number of kilograms of iron that the company could extract from the mine
- moles, grams, and percentage of iron(II) in 10 mL of the sample
- each year, assuming that  $1.0 \times 10^5$  L of slurry could be mined per day, year •
- a balanced equation for the redox equation
- a detailed and organized data and analysis section showing calculations of how
- you determined the moles, grams, and percentage of  $\operatorname{iron}(\widetilde{\mathrm{II}})$  in the sample (include calculations of the mean, or average, of the multiple trials)

#### **Required Precautions**

- Wear safety goggles when working around chemicals, acids, bases, flames, or heating devices. Contents under pressure may become projectiles and cause serious injury.
- · Avoid wearing contact lenses in the lab.
- If any substance gets in your eyes, notify your instructor immediately and flush your eyes with running water for at least 15 min.
- Secure loose clothing, and remove dangling jewelry. Don't wear opentoed shoes or sandals in the lab.

Wear an apron or lab coat to pro-

tect your clothing when working with chemicals.

- If a spill gets on your clothing, rinse it off immediately with water for at least 5 min while notifying your instructor.
- Always use caution when working with chemicals.
- Never taste, touch, or smell chemicals unless specifically directed to do so.
- Follow instructions for proper disposal.
- Whenever possible, use an electric hot plate as a heat source instead of an open flame.

- When heating materials in a test tube, always angle the test tube away from yourself and others.
- Know your school's fire-evacuation routes.
- Clean and decontaminate all work surfaces and personal protective equipment as directed by your instructor.
- Dispose of all sharps (broken glass and other contaminated sharp objects) and other contaminated materials (biological and chemical) in special containers as directed by your instructor.



#### **O**BJECTIVES

- Synthesize two different polymers.
- Prepare a small toy ball from each polymer.
- Observe the similarities and differences between the two types of balls.
- Measure the density of each polymer.
- Compare the bounce height of the two balls.

#### MATERIALS

- acetic acid solution (vinegar), 5% (10 mL)
- beaker, 2 L, or plastic bucket or tub
- distilled water
- ethanol solution, 50% (3 mL)
- gloves
- graduated cylinder, 10 mL
- graduated cylinder, 25 mL
- liquid latex (10 mL)
- meterstick
- paper cups, 5 oz (2)
- paper towels
- sodium silicate solution (12 mL)
- wooden stick

## **19** Polymers and Toy Balls



## Introduction

Your company has been contacted by a toy company that specializes in toy balls made from vulcanized rubber. Recent legislation has increased the cost of disposing of the sulfur and other chemical byproducts of the manufacturing process for this type of rubber. The toy company wants you to research some other materials.

Rubber is a polymer of covalently bonded atoms. When rubber is vulcanized, it is heated with sulfur. The sulfur atoms form bonds between adjacent molecules of rubber, which increases its strength and making it more elastic.

Latex rubber is a colloidal suspension that can be made synthetically or found naturally in plants. Latex is composed of approximately 60% water, 35% hydrocarbon monomers, 2% proteins, and some sugars and inorganic salts.

The polymer formed from ethanol,  $C_2H_5OH$ , and a solution of sodium silicate, mostly in the form of  $Na_2Si_3O_7$ , also has covalent bonds. When the polymer is formed, water is also a product.

Latex rubber and the ethanol–sodium silicate polymer are the two materials you will become familiar with as you do the following:

- Synthesize each polymer.
- Make a ball 2–3 cm in diameter from each polymer.
- Make observations about the physical properties of each polymer.
- Measure how well each ball bounces.

#### Safety Procedures



Wear safety goggles when working around chemicals, acids, bases, flames, or heating devices. Contents under pressure may become projectiles and cause serious injury.

 Never look directly at the sun through any optical device or use direct sunlight to illuminate a microscope.

- Avoid wearing contact lenses in the lab.
- If any substance gets in your eyes, notify your instructor immediately and flush your eyes with running water for at least 15 min.



 Secure loose clothing, and remove dangling jewelry. Don't wear open-toed shoes or sandals in the lab.

- Wear an apron or lab coat to protect your clothing when working with chemicals.
- If a spill gets on your clothing, rinse it off immediately with water for at least 5 min while notifying your instructor.



If a chemical gets on your skin or clothing or in your eyes, rinse it immediately, and alert your instructor.

#### If a chemical is spilled on the floor or lab bench, alert your instructor, but do not clean it up yourself unless your teacher says it is OK to do so.



Always use caution when working with chemicals.

- Never mix chemicals unless specifically directed to do so.
- Never taste, touch, or smell chemicals unless specifically directed to do so.
- Add acid or base to water; never do the opposite.
- Never return unused chemicals to the original container.
- Never transfer substances by sucking on a pipette or straw; use a suction bulb.
- Follow instructions for proper disposal.
- Use flammable liquids only in small amounts.
  When working with flammable liquids, be sure that no one else in the lab is using a lit Bunsen burner or plans to use one. Make sure there are no other heat sources present.

#### Data Table 1

Trial	Height (cm)	Mass (g)	Diameter (cm)
1			
2			
3			

#### **Procedure**

 Copy Data Table 1 above in your lab notebook. Be sure that you have plenty of room for observations about each test.

#### **Organizing Data I**


- **2.** Fill the 2 L beaker, bucket, or tub about half full with distilled water.
- **3.** Using a clean 25 mL graduated cylinder, measure 10 mL of liquid latex and pour it into one of the paper cups.
- **4.** Thoroughly clean the 25 mL graduated cylinder with soap and water, and then rinse it with distilled water.

- **5.** Measure 10 mL of distilled water. Pour it into the paper cup with the latex.
- 6. Measure 10 mL of the 5% acetic acid solution, and pour it into the paper cup with the latex and water.
- **7.** Immediately stir the mixture by using the wooden stick.
- 8. As you continue stirring, a polymer "lump" will form around the wooden stick. Pull the stick with the polymer lump from the paper cup, and immerse the lump in the 2 L beaker, bucket, or tub.

- **9.** While wearing gloves, gently pull the lump from the wooden stick. Be sure to keep the lump immersed in the water, as shown in **Figure A**.
- 10. Keep the latex rubber underwater, and use your gloved hands to mold the lump into a ball, as shown in Figure B. Squeeze the lump several times to remove any unused chemicals. You may remove the latex rubber from the water as you roll it in your hands to smooth the ball.
- **11.** Set aside the latex-rubber ball to dry. While it is drying, begin to make a ball from the ethanol and sodium silicate solutions.
- 12. In a clean 25 mL graduated cylinder, measure 12 mL of sodium silicate solution and pour it into the other paper cup.
- 13. In a clean 10 mL graduated cylinder, measure 3 mL of 50% ethanol. Pour the ethanol into the paper cup with the sodium silicate, and mix with the wooden stick until a solid substance is formed.
- 14. While wearing gloves, remove the polymer that forms and place it in the palm of one hand, as shown in Figure C. Gently press it with the

palms of both your hands until a ball that does not crumble is formed. This process takes a little time and patience. The liquid that comes out of the ball is a combination of ethanol and water. Occasionally moisten the ball by letting a small amount of water from a faucet run over it. When the ball no longer crumbles, you are ready to go on to the next step.

- **15.** Observe as many physical properties of the balls as possible, and record your observations in your lab notebook.
- **16.** Drop each ball several times, and record your observations.
- **17.** Drop each ball from a height of 1 m, and measure its bounce. Perform three trials for each ball, and record the values in your data table.
- **18.** Measure the diameter and the mass of each ball, and record the values in your data table.
- Clean all apparatus and your lab station. Dispose of any extra solutions in the containers indicated by your teacher. Clean up your lab area. Remember to wash your hands thoroughly when your lab work is finished.



**Figure A** 



**Figure B** 



**Figure C** 

### Analysis

- **1.** Analyzing data Give the chemical formula for the latex (isoprene) monomer and the ethanol–sodium silicate polymer.
- **2.** Analyzing data List at least three observations you made of the properties of the two different balls.
- **3. Explaining events** Explain how your observations in item 2 indicate that the polymers in each ball are not ionically bonded.
- **4. Organizing data** Calculate the average height of the bounce for each type of ball.
- **5.** Organizing data Calculate the volume for each ball. Even though the balls may not be perfectly spherical, assume that they are. (Hint: The volume of a sphere is equal to  $\frac{4}{3} \times \pi \times r^3$ , where *r* is the radius of the sphere, which is one-half of the diameter.)
- **6. Organizing data** Using your measurements for the volumes from item 5 and the recorded mass, calculate the density of each ball.

### Conclusions

- **7. Evaluating data** Which polymer would you recommend for the toy company's new toy balls? Explain your reasoning.
- 8. Evaluating results Using the table shown below, calculate the unit cost, that is, the amount of money it costs to make a single ball. (Hint: Calculate how much of each reagent is needed to make a single ball.)

#### Data Table 2

Reagent	Price (dollars per liter)
Acetic acid solution	1.50
Ethanol solution	9.00
Latex solution	20.00
Sodium silicate solution	10.00

- **9. Evaluating results** What are some other possible practical applications for each of the polymers you made?
- **10. Making predictions** When a ball bounces up, kinetic energy of motion is converted into potential energy. With this in mind, explain which will bounce higher, a perfectly symmetrical, round sphere or an oblong shape that vibrates after it bounces.
- **11. Evaluating methods** Explain why you didn't measure the volume of the balls by submerging them in water.

#### Extensions

- **1. Research and communication** Polymers are used in our daily lives. Describe or list the polymers you come into contact with during a one-day period in your life.
- **2. Designing experiments** Design a mold for a polymer ball that will make it symmetrical and smooth. If your teacher approves of your design, try the procedure again with the mold.

## A CHEMICAL REFERENCE HANDBOOK

		TABLE A-1	SI MEASUR	EMENT	
Prefix	Symbol	Factor of Base Unit	Prefix	Symbol	Factor of Base Unit
giga	G	1 000 000 000	centi	с	0.01
mega	М	1 000 000	milli	m	0.001
kilo	k	1 000	micro	μ	0.000 001
hecto	h	100	nano	n	0.000 000 001
deka	da	10	pico	р	0.000 000 000 001
deci	d	0.1			

IADLE A-Z	UNIT ABBREVIATIONS

amu	=	atomic mass unit (mass)	mol
atm	=	atmosphere (pressure, non-SI)	Μ
Bq	=	becquerel (nuclear activity)	Ν
°C	=	degree Celsius (temperature)	Pa
J	=	joule (energy)	S
K	=	kelvin (temperature, thermo- dynamic)	V

		TABLE A-3	SYMBOL	S	
Symbol		Meaning	Symbol		Meaning
α	=	helium nucleus (also ${}_{2}^{4}$ He) emission from radioactive	$\Delta G^0$	=	standard free energy of reaction
β	=	materials electron (also $_{-1}^{0}e$ ) emission	$\Delta G_f^0$	=	standard molar free energy of formation
		from radioactive materials	Н	=	enthalpy
γ	=	high-energy photon emission	$\overline{\Delta H^0}$	=	standard enthalpy of reaction
$\overline{\Delta}$	=	from radioactive materials change in a given quantity (e.g.,	$\Delta H_f^0$	=	standard molar enthalpy of formation
		$\Delta H$ for change in enthalpy)	K <sub>a</sub>	=	ionization constant (acid)
с	=	speed of light in vacuum	$K_b$	=	dissociation constant (base)
$c_p$	=	specific heat capacity (at constant pressure)	$K_{eq}$	=	equilibrium constant
D	=	density	$K_{sp}$	=	solubility-product constant
$\overline{E_a}$		activation energy	KE	=	kinetic energy
$\frac{E_a}{E^0}$	=	standard electrode potential	т	=	mass
$\frac{E}{E_{cell}^0}$		•	$N_A$	=	Avogadro's number
E <sub>cell</sub>	=	standard potential of an electrochemical cell	n	=	number of moles
G	=	Gibbs free energy	<u>P</u>	=	pressure

		TABLE /	A-3 CONTINUE	D		
Symbol		Meaning	Symbol		Meaning	
рН	=	measure of acidity (-log[H <sub>3</sub> O <sup>+</sup> ])	Т	=	temperature (thermodynamic, in kelvins)	
R	=	ideal gas law constant	t	=	temperature (in degrees	
S	=	entropy			Celsius)	
$\overline{S^0}$	=	standard molar entropy	V	=	volume	
		1.2	v	=	velocity or speed	

	TABLE A-4	PHYSICAL CONSTANTS	S
Quantity		Symbol	Value
Atomic mass unit		amu	$1.660\ 5402 \times 10^{-27}\ \mathrm{kg}$
Avogadro's number		$N_A$	$6.022\ 137 \times 10^{23}$ /mol
Electron rest mass		m <sub>e</sub>	9.109 $3897 \times 10^{-31}$ kg 5.4858 $\times 10^{-4}$ amu
Ideal gas law constant		R	8.314 L•kPa/mol•K 0.0821 L•atm/mol•K
Molar volume of ideal gas at STP		$V_M$	22.414 10 L/mol
Neutron rest mass		$m_n$	$1.674 9286 \times 10^{-27} \text{ kg}$ 1.008 665  amu
Normal boiling point of water		$T_b$	373.15 K = 100.0°C
Normal freezing point of water		$T_f$	273.15 K = 0.00°C
Planck's constant		h	$6.626\ 076 \times 10^{-34}\ J \bullet s$
Proton rest mass		$m_p$	$1.672\ 6231 \times 10^{-27}\ { m kg}$ $1.007\ 276\ { m amu}$
Speed of light in a vacuum		С	2.997 924 58 × 10 <sup>8</sup> m/s
Temperature of triple point of wate	r		273.16 K = 0.01°C

Form/color	Density (g/cm³)	Melting point (°C)	Boiling point (°C)	Common oxidation states
silver metal	2.702	660.37	2467	3+
gray metalloid	5.72714	817 (28 atm)	613 (sublimes)	3-, 3+, 5+
bluish white metal	3.51	725	1640	2+
red-brown liquid	3.119	27.2	58.78	1-, 1+, 3+, 5+, 7+
silver metal	1.54	839 ± 2	1484	2+
diamond	3.51	3500 (63.5 atm)	3930	2+, 4+
graphite	2.25	3652 (sublimes)		
green-yellow gas	3.214*	2100.98	234.6	1-, 1+, 3+, 5+, 7+
gray metal	7.2028	$1857 \pm 20$	2672	2+, 3+, 6+
	silver metal gray metalloid bluish white metal red-brown liquid silver metal diamond graphite green-yellow gas	Form/color(g/cm³)silver metal2.702gray metalloid5.72714bluish white metal3.51red-brown liquid3.119silver metal1.54diamond3.51graphite2.25green-yellow gas3.214*	Form/color(g/cm³)point (°C)silver metal $2.702$ $660.37$ gray metalloid $5.72714$ $817 (28 atm)$ bluish white metal $3.51$ $725$ red-brown liquid $3.119$ $27.2$ silver metal $1.54$ $839 \pm 2$ diamond $3.51$ $3500 (63.5 atm)$ graphite $2.25$ $3652 (sublimes)$ green-yellow gas $3.214*$ $2100.98$	Form/color(g/cm³)point (°C)point (°C)silver metal $2.702$ $660.37$ $2467$ gray metalloid $5.72714$ $817 (28 atm)$ $613 (sublimes)$ bluish white metal $3.51$ $725$ $1640$ red-brown liquid $3.119$ $27.2$ $58.78$ silver metal $1.54$ $839 \pm 2$ $1484$ diamond $3.51$ $3500 (63.5 atm)$ $3930$ graphite $2.25$ $3652 (sublimes)$ $-$ green-yellow gas $3.214*$ $2100.98$ $234.6$

continued on next page

		TABLE A-5 C	ONTINUED		
Name	Form/color	Density (g/cm³)	Melting point (°C)	Boiling point (°C)	Common oxidation states
Cobalt	gray metal	8.9	1495	2870	2+, 3+
Copper	red metal	8.92	$1083.4 \pm 0.2$	2567	1+, 2+
Fluorine	yellow gas	1.69‡	2219.62	2188.14	1–
Germanium	gray metalloid	5.32325	937.4	2830	4+
Gold	yellow metal	19.31	1064.43	$2808 \pm 2$	1+, 3+
Helium	colorless gas	0.1785*	2272.2 (26 atm)	2268.9	0
Hydrogen	colorless gas	0.0899*	2259.34	2252.8	1–, 1+
Iodine	blue-black solid	4.93	113.5	184.35	1-, 1+, 3+, 5+, 7+
Iron	silver metal	7.86	1535	2750	2+, 3+
Lead	bluish white metal	11.343716	327.502	1740	2+, 4+
Lithium	silver metal	0.534	180.54	1342	1+
Magnesium	silver metal	1.745	648.8	1107	2+
Manganese	gray-white metal	7.20	$1244 \pm 3$	1962	2+, 3+, 4+, 6+, 7+
Mercury	silver liquid metal	13.5462	238.87	356.58	1+, 2+
Neon	colorless gas	0.9002*	2248.67	2245.9	0
Nickel	silver metal	8.90	1455	2730	2+, 3+
Nitrogen	colorless gas	1.2506*	2209.86	2195.8	3-, 3+, 5+
Oxygen	colorless gas	1.429*	2218.4	2182.962	2–
Phosphorus	yellow solid	1.82	44.1	280	3-, 3+, 5+
Platinum	silver metal	21.45	1772	$3827 \pm 100$	2+, 4+
Potassium	silver metal	0.86	63.25	760	1+
Silicon	gray metalloid	$2.33\pm0.01$	1410	2355	2+, 4+
Silver	white metal	10.5	961.93	2212	1+
Sodium	silver metal	0.97	97.8	882.9	1+
Strontium	silver metal	2.6	769	1384	2+
Sulfur	yellow solid	1.96	119.0	444.674	2-, 4+, 6+
Tin	white metal	7.28	231.88	2260	2+, 4+
Titanium	white metal	4.5	$1660 \pm 10$	3287	2+, 3+, 4+
Uranium	silver metal	$19.05 \pm 0.0225$	$1132.3 \pm 0.8$	3818	3+, 4+, 6+
Zinc	blue-white metal	7.14	419.58	907	2+

\* Densities of gases given in g/L at STP † Densities obtained at 20°C unless otherwise noted (superscript) ‡ Density of fluorine given in g/L at 1 atm and 15°C

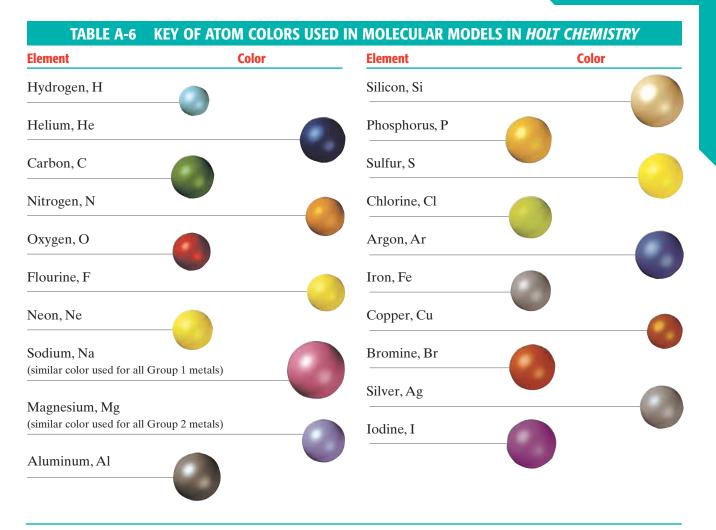


	TABLE A-7 COMMON IONS							
Cation	Symbol	Cation	Symbol	Anion	Symbol	Anion	Symbol	
Aluminum	$Al^{3+}$	Lead(II)	Pb <sup>2+</sup>	Acetate	CH <sub>3</sub> COO <sup>-</sup>	Hydrogen sulfate	$HSO_4^-$	
Ammonium	$NH_4^+$	Magnesium	Mg <sup>2+</sup>	Bromide	Br <sup>-</sup>	Hydroxide	$OH^-$	
Arsenic(III)	As <sup>3+</sup>	Mercury(I)	Hg <sub>2</sub> <sup>2+</sup>	Carbonate	CO <sub>3</sub> <sup>2-</sup>	Hypochlorite	ClO <sup>-</sup>	
Barium	Ba <sup>2+</sup>	Mercury(II)	Hg <sup>2+</sup>	Chlorate	ClO <sub>3</sub>	Iodide	Ι-	
Calcium	Ca <sup>2+</sup>	Nickel(II)	Ni <sup>2+</sup>	Chloride	Cl	Nitrate	$NO_3^-$	
Chromium(II)	Cr <sup>2+</sup>	Potassium	K <sup>+</sup>	Chlorite	ClO <sub>2</sub>	Nitrite	$NO_2^-$	
Chromium(III)	Cr <sup>3+</sup>	Silver	Ag <sup>+</sup>	Chromate	CrO <sub>4</sub> <sup>2–</sup>	Oxide	$O_2^-$	
Cobalt(II)	Co <sup>2+</sup>	Sodium	Na <sup>+</sup>	Cyanide	CN <sup>-</sup>	Perchlorate	$ClO_4^-$	
Cobalt(III)	Co <sup>3+</sup>	Strontium	Sr <sup>2+</sup>	Dichromate	Cr <sub>2</sub> O <sub>7</sub> <sup>2-</sup>	Permanganate	$MnO_4^-$	
Copper(I)	Cu <sup>+</sup>	Tin(II)	Sn <sup>2+</sup>	Fluoride	$F^-$	Peroxide	O <sub>2</sub> <sup>2–</sup>	
Copper(II)	Cu <sup>2+</sup>	Tin(IV)	Sn <sup>4+</sup>	Hexacyanoferrate(II)	$Fe(CN)_6^{4-}$	Phosphate	PO <sub>4</sub> <sup>3–</sup>	
Hydronium	$H_3O^+$	Titanium(III)	Ti <sup>3+</sup>	Hexacyanoferrate(III)	$Fe(CN)_6^{3-}$	Sulfate	$SO_{4}^{2-}$	
Iron(II)	Fe <sup>2+</sup>	Titanium(IV)	Ti <sup>4+</sup>	Hydride	H <sup>-</sup>	Sulfide	S <sup>2-</sup>	
Iron(III)	Fe <sup>3+</sup>	Zinc	Zn <sup>2+</sup>	Hydrogen carbonate	HCO <sub>3</sub>	Sulfite	$SO_{3}^{2-}$	

	TABLE A-8 PREFIXES FOR NAMING COVALENT COMPOUNDS							
Prefix	Number of Atoms	Example	Name	Prefix	Number of Atoms	Example	Name	
mono-	1	СО	carbon monoxide	hexa-	6	CeB <sub>6</sub>	cerium hexaboride	
di-	2	SiO <sub>2</sub>	silicon dioxide	hepta-	7	IF <sub>7</sub>	iodine heptafluoride	
tri-	3	SO <sub>3</sub>	sulfur trioxide	octa-	8	Np <sub>3</sub> O <sub>8</sub>	trineptunium octoxide	
tetra-	4	SCl <sub>4</sub>	sulfur tetrachloride	nona-	9	$I_4O_9$	tetraiodine nonoxide	
penta-	5	SbCl <sub>5</sub>	antimony pentachloride	deca-	10	$S_2F_{10}$	disulfur decafluoride	

	TABLE A-9 ACTIVITY SERIES OF THE ELEMENTS						
Activity o	f Metals	Activity of Halogens					
Li Rb K Ca Ba Sr Ca Na	react with cold $H_2O$ and acids, replacing hydrogen; react with oxygen, forming oxides	$ \frac{F_2}{Cl_2} $ $ \frac{Br_2}{I_2} $					
Mg Al Mn Zn Cr Fe Cd	react with steam (but not cold water) and acids; replacing hydrogen; react with oxygen, forming oxides						
Co Ni Sn Pb	do not react with water; react with acids, replacing hydrogen; react with oxygen, forming oxides						
H <sub>2</sub> Sb Bi Cu Hg	react with oxygen, forming oxides						
Ag Pt Au	fairly unreactive, forming oxides only indirectly.						

	TABLE A-10 STATE SYMBOLS AND REACTION CONDITIONS						
Symbol	Meaning						
(s), (l), (g)	substance in the solid, liquid, or gaseous state						
(aq)	substance in aqueous solution (dissolved in water)						
$\rightarrow$	"produces" or "yields," indicating the result of a reaction						
$\rightarrow$	reversible reaction in which products can reform into reactants; final result is a mixture of products and reactants						
$\xrightarrow{\Delta}$ or $\xrightarrow{\text{heat}}$	reactants are heated; temperature is not specified						
Pd	name or chemical formula of a catalyst, added to speed a reaction						
$(c),\downarrow$	product is a solid precipitate						
$\uparrow$	product is a gas						

		TABLE /	A-11 THE	RMODYNAMIC DATA			
Substance	∆H <sup>0</sup> (kJ/mol)	S <sup>o</sup> (J/mol•K)	∆Gf (kJ/mol)	Substance	∆H <sup>0</sup> (kJ/mol)	S <sup>o</sup> (J/mol•K)	∆G <sup>0</sup> (kJ/mol)
Ag(s)	0.0	42.7	0.0	$C_6H_{14}(g, n\text{-}hexane)$	-167.1	388.4	0.0
AgCl(s)	-127.1	96.2	-109.8	$\overline{C_7H_{16}(g, n-heptane)}$	-187.7	427.9	8.0
$AgNO_3(s)$	-124.4	140.9	-33.5	$C_8H_{18}(g, n\text{-}octane)$	-208.6	466.7	16.3
Al(s)	0.0	28.3	0.0	$C_8H_{18}(g, iso-octane)$	-224.0	423.2	12.6
AlCl <sub>3</sub> (s)	-705.6	110.7	-628.9	$CaCO_3(s)$	-1206.9	92.9	-1128.8
$\overline{\text{Al}_2\text{O}_3(s, corundum)}$	-1676.0	51.0	-1582.4	$CaCl_2(s)$	-795.8	108.4	-748.1
$Br_2(l)$	0.0	152.2	0.0	$Ca(OH)_2(s)$	-986.1	83.4	-898.6
$Br_2(g)$	30.9	245.5	30.9	$\overline{\mathrm{Ca}(s)}$	0.0	41.6	0.0
C (s, diamond)	1.9	2.4	2.90	CaO(s)	-634.9	38.2	-604.04
C (s, graphite)	0.0	5.7	0.0	$\overline{\mathrm{Cl}_2(g)}$	0.0	223.1	0.0
$\overline{\text{CCl}_4(l)}$	-132.8	216.2	-65.3	Cu(s)	0.0	33.2	0.0
$\overline{\mathrm{CCl}_4(g)}$	-95.8	309.9	-60.2	$CuCl_2(s)$	-220.1	108.1	-175.7
CH <sub>3</sub> OH( <i>l</i> )	-239.1	127.2	-166.4	$CuSO_4(s)$	-770.0	109.3	-661.9
$\overline{\operatorname{CH}_4(g)}$	-74.9	186.3	-50.8	$\overline{F_2(g)}$	0.0	202.8	0.0
$\overline{\mathrm{CO}(g)}$	-110.5	197.6	-137.2	Fe(s)	0.0	27.3	0.0
$\overline{\mathrm{CO}_2(g)}$	-393.5	213.8	-394.4	$\operatorname{FeCl}_3(s)$	-399.4	142.3	-334.05
$\overline{\mathrm{CS}_2(g)}$	117.1	237.8	67.2	$Fe_2O_3(s, hematite)$	-824.8	87.4	-742.2
$\overline{\mathrm{C}_{2}\mathrm{H}_{6}(g)}$	-83.8	229.1	32.9	$Fe_3O_4(s, magnetite)$	-1120.9	145.3	-1015.5
$\overline{\mathrm{C}_{2}\mathrm{H}_{4}(g)}$	52.5	219.3	68.1	$H_2(g)$	0.0	130.7	0.0
$\overline{C_2H_5OH(l)}$	-277.0	161.0	-174.9	$\operatorname{HBr}(g)$	-36.4	198.6	-53.4
$\overline{\mathrm{C}_{3}\mathrm{H}_{8}(g)}$	-104.7	270.2	-24.3	$\mathrm{HCl}(g)$	-92.3	186.8	-95.3
$\overline{C_4H_{10}(g, n-butane)}$	-125.6	310.1	-16.7	HCN(g)	135.1	201.7	124.7
$C_4H_{10}(g, isobutane)$	-134.2	294.6	-20.9	HCOOH( <i>l</i> )	-425.1	129.0	-361.4

continued on next page

TABLE A-11 CONTINUED							
Substance	∆H <sup>0</sup> f (kJ/mol)	S <sup>o</sup> (J/mol•K)	∆Gf (kJ/mol)	Substance	∆H <sup>0</sup> f (kJ/mol)	S <sup>o</sup> (J/mol•K)	∆Gf (kJ/mol)
$\mathrm{HF}(g)$	-272.5	173.8	-273.2	$NO_2(g)$	33.1	240.0	51.3
$HNO_3(g)$	-134.3	266.4	-74.8	$N_2O(g)$	82.4	220.0	104.2
$H_2O(g)$	-241.8	188.7	-228.6	$N_2O_4(g)$	9.1	304.4	97.8
$H_2O(l)$	-285.8	70.0	-237.2	Na(s)	0.0	51.5	0.0
$H_2O_2(l)$	-187.8	109.6	-120.4	NaCl(s)	-411.2	72.1	-384.2
$H_2S(g)$	-20.5	205.7	-33.6	NaOH(s)	-425.9	64.4	-379.5
$H_2SO_4(l)$	-814.0	156.9	-690.1	$\overline{\mathrm{O}_2(g)}$	0.0	205.0	0.0
K(s)	0.0	64.7	0.0	$\overline{\mathrm{O}_3(g)}$	142.7	238.9	163.2
KCl(s)	-436.7	82.6	-409.2	Pb(s)	0.0	64.8	0.0
KNO <sub>3</sub> (s)	-494.6	133.0	-394.9	$PbCl_2(s)$	-359.4	136.2	-317.9
KOH(s)	-424.7	78.9	-379.1	PbO(s, red)	-219.0	66.3	-188.95
Li(s)	0.0	29.1	0.0	$\overline{\mathbf{S}(s)}$	0.0	32.1	0.0
LiCl(s)	-408.6	59.3	-384.4	$SO_2(g)$	-296.8	248.1	-300.2
LiOH(s)	-484.9	42.8	-439.0	$SO_3(g)$	-395.8	256.8	-371.1
Mg(s)	0.0	32.7	0.0	Si(s)	0.0	18.8	0.0
MgCl <sub>2</sub> (s)	-641.6	89.6	-591.8	$SiCl_4(g)$	-657.0	330.9	-617.0
Hg(l)	0.0	76.0	0.0	$SiO_2(s, quartz)$	-910.9	41.5	-856.7
$Hg_2Cl_2(s)$	-264.2	192.5	-210.8	Sn(s, white)	0.0	51.6	0.0
HgO(s, red)	-90.8	70.3	-55.6	Sn(s, gray)	-2.1	44.1	0.13
$\overline{N_2(g)}$	0.0	191.6	0.0	$SnCl_4(l)$	-511.3	258.6	-440.2
$\overline{\mathrm{NH}_3(g)}$	-45.9	192.8	-16.5	Zn(s)	0.0	41.6	0.0
$NH_4Cl(s)$	-314.4	94.6	-203.0	$ZnCl_2(s)$	-415.0	111.5	-369.4
$\overline{NO(g)}$	90.3	210.8	86.6	$\overline{ZnO(s)}$	-348.3	43.6	-318.32

		TABLE A-12	HEAT OF COMBUSTIO	N	
Formula	∆ <i>H<sub>c</sub></i> (kJ/mol)	Formula	∆ <i>H<sub>c</sub></i> (kJ/mol)	Formula	∆ <i>H<sub>c</sub></i> (kJ/mol)
$H_2(g)$	-285.8	$C_6H_{14}(l)$	-4163.2	$C_{10}H_8(s)$	-5156.3
C(s, graphite)	-393.5	$\overline{\mathrm{C_7H_{16}}(l)}$	-4817.0	$C_{14}H_{10}(s)$	-7076.5
$\overline{\mathrm{CO}(g)}$	-283.0	$\overline{\mathrm{C}_{8}\mathrm{H}_{18}(l)}$	-5470.5	$CH_3OH(l)$	-726.1
$\overline{\operatorname{CH}_4(g)}$	-890.8	$\overline{\mathrm{C}_{2}\mathrm{H}_{4}(g)}$	-1411.2	$C_2H_5OH(l)$	-1366.8
$\overline{\mathrm{C}_{2}\mathrm{H}_{6}(g)}$	-1560.7	$\overline{\mathrm{C}_{3}\mathrm{H}_{6}(g)}$	-2058.0	$(C_2H_5)_2O(l)$	-2751.1
$\overline{\mathrm{C}_{3}\mathrm{H}_{8}(g)}$	-2219.2	$\overline{\mathrm{C_2H_2}(g)}$	-1301.1	$CH_2O(g)$	-570.7
$\overline{\mathrm{C}_{4}\mathrm{H}_{10}(g)}$	-2877.6	$\overline{\mathrm{C}_{6}\mathrm{H}_{6}(l)}$	-3267.6	$C_6H_{12}O_6(s)$	-2803.0
$\overline{\mathrm{C}_{5}\mathrm{H}_{12}(g)}$	-3535.6	$\overline{\mathrm{C_7H_8}(l)}$	-3910.3	$\overline{C_{12}H_{22}O_{11}(s)}$	-5640.9

TABLE A-13 WATER-VAPOR PRESSURE						
Temperature (°C)	Pressure (mm Hg)	Pressure (kPa)	Temperature (°C)	Pressure (mm Hg)	Pressure (kPa)	
0.0	4.6	0.61	23.0	21.1	2.81	
5.0	6.5	0.87	23.5	21.7	2.90	
10.0	9.2	1.23	24.0	22.4	2.98	
15.0	12.8	1.71	24.5	23.1	3.10	
15.5	13.2	1.76	25.0	23.8	3.17	
16.0	13.6	1.82	26.0	25.2	3.36	
16.5	14.1	1.88	27.0	26.7	3.57	
17.0	14.5	1.94	28.0	28.3	3.78	
17.5	15.0	2.00	29.0	30.0	4.01	
18.0	15.5	2.06	30.0	31.8	4.25	
18.5	16.0	2.13	35.0	42.2	5.63	
19.0	16.5	2.19	40.0	55.3	7.38	
19.5	17.0	2.27	50.0	92.5	12.34	
20.0	17.5	2.34	60.0	149.4	19.93	
20.5	18.1	2.41	70.0	233.7	31.18	
21.0	18.6	2.49	80.0	355.1	47.37	
21.5	19.2	2.57	90.0	525.8	70.12	
22.0	19.8	2.64	95.0	633.9	84.53	
22.5	20.4	2.72	100.0	760.0	101.32	

	TABLE A-14 DENSITIES OF GASES AT STP								
Gas	Density (g/L)	Gas	Density (g/L)						
Air, dry	1.293	Hydrogen	0.0899						
Ammonia	0.771	Hydrogen chloride	1.639						
Carbon dioxide	1.997	Hydrogen sulfide	1.539						
Carbon monoxide	1.250	Methane	0.7168						
Chlorine	3.214	Nitrogen	1.2506						
Dinitrogen monoxide	1.977	Nitrogen monoxide (at 10°C)	1.340						
Ethyne (acetylene)	1.165	Oxygen	1.429						
Helium	0.1785	Sulfur dioxide	2.927						

	TABLE A-15 DEM	NSITY OF LIQUID WATER	
Temperature (°C)	Density (g/cm <sup>3</sup> )	Temperature (°C)	Density (g/cm <sup>3</sup> )
0	0.999 84	25	0.997 05
2	0.999 94	30	0.995 65
3.98 (maximum)	0.999 973	40	0.992 22
4	0.999 97	50	0.988 04
6	0.999 94	60	0.983 20
8	0.999 85	70	0.977 77
10	0.999 70	80	0.971 79
14	0.999 24	90	0.965 31
16	0.998 94	100	0.958 36
20	0.998 20		

	TABLE A-16	MEASURES OF CONC	ENTRATION
Name	Symbol	Units	Areas of application
Molarity	М	$\frac{\text{mol solute}}{\text{L solution}}$	in solution stoichiometry calculations
Molality	т	mol solute kg solvent	boiling-point elevation and freezing- point depression calculations
Mole fraction	Х	mol solute total mol solution	in solution thermodynamics
Volume percent	% V/V	$\frac{\text{volume solute}}{\text{volume solution}} \times 100$	with liquid-liquid mixtures
Mass or weight percent	% or %w/w	$\frac{\text{g solute}}{\text{g solution}} \times 100$	in biological research
Parts per million	ppm	g solute 1 000 000 g solution	to express small concentrations
Parts per billion	ppb	g solute 1 000 000 000 g solution	to express very small concentrations, as in pollutants or contaminants

	TABLE A-17 SO	LUBILITIES OF GASES	IN WATER*	
Gas	0°C	10°C	20°C	60°C
Air	0.029 18	0.022 84	0.018 68	0.012 16
Ammonia	1130	870	680	200
Carbon dioxide	1.713	1.194	0.878	0.359
Carbon monoxide	0.035 37	0.028 16	0.023 19	0.014 88
Chlorine		3.148	2.299	1.023
Hydrogen	0.021 48	0.019 55	0.018 19	0.016 00
Hydrogen chloride	512	475	442	339
Hydrogen sulfide	4.670	3.399	2.582	1.190
Methane	0.055 63	0.041 77	0.033 08	0.019 54
Nitrogen†	0.023 54	0.018 61	0.015 45	0.010 23
Nitrogen monoxide	0.073 81	0.057 09	0.047 06	0.029 54
Oxygen	0.048 89	0.038 02	0.031 02	0.019 46
Sulfur dioxide	79.789	56.647	39.374	

\* Volume of gas (in liters) at STP that can be dissolved in 1 L of water at the temperature (°C) indicated. † Atmospheric nitrogen: 98.815%  $N_2$ , 1.185% inert gases

	TABLE A-18	SOLUBILITY OF CO	MPOUNDS*	
Formula	0°C	20°C	60°C	100°C
$Al_2(SO_4)_3$	31.2	36.4	59.2	89.0
NH <sub>4</sub> Cl	29.4	37.2	55.3	77.3
NH <sub>4</sub> NO <sub>3</sub>	118	192	421	871
$(NH_4)_2SO_4$	70.6	75.4	88	103
BaCl <sub>2</sub> •2H <sub>2</sub> O	31.2	35.8	46.2	59.4
Ba(OH) <sub>2</sub>	1.67	3.89	20.94	101.40 <sup>80°</sup>
$Ba(NO_3)_2$	4.95	9.02	20.4	34.4
$Ca(HCO_3)_2$	16.15	16.60	17.50	18.40
Ca(OH) <sub>2</sub>	0.189	0.173	0.121	0.076
CuCl <sub>2</sub>	68.6	73.0	96.5	120
CuSO <sub>4</sub> •5H <sub>2</sub> O	23.1	32.0	61.8	114
PbCl <sub>2</sub>	0.67	1.00	1.94	3.20
$Pb(NO_3)_2$	37.5	54.3	91.6	133
LiCl	69.2	83.5	98.4	128
Li <sub>2</sub> SO <sub>4</sub>	36.1	34.8	32.6	30.9 <sup>90°</sup>
MgSO <sub>4</sub>	22.0	33.7	54.6	68.3
HgCl <sub>2</sub>	3.63	6.57	16.3	61.3

continued on next page

	1	ABLE A-18 CONTINUE	D	
Formula	0°C	20°C	60°C	100°C
KBr	53.6	65.3	85.5	104
KClO <sub>3</sub>	3.3	7.3	23.8	56.3
KCl	28.0	34.2	45.8	56.3
K <sub>2</sub> CrO <sub>4</sub>	56.3	63.7	70.1	74.5 <sup>90°</sup>
KI	128	144	176	206
KNO <sub>3</sub>	13.9	31.6	106	245
K <sub>2</sub> SO <sub>4</sub>	7.4	11.1	18.2	24.1
AgC <sub>2</sub> H <sub>3</sub> O <sub>2</sub>	0.73	1.05	1.93	2.59 <sup>80</sup>
AgNO <sub>3</sub>	122	216	440	733
NaC <sub>2</sub> H <sub>3</sub> O <sub>2</sub>	36.2	46.4	139	170
NaClO <sub>3</sub>	79.6	95.9	137	204
NaCl	35.7	35.9	37.1	39.2
NaNO <sub>3</sub>	73.0	87.6	122	180
C <sub>12</sub> H <sub>22</sub> O <sub>11</sub>	179.2	203.9	287.3	487.2

\* Solubilities are given in grams of solute that can be dissolved in 100 g of water at the temperature (°C) indicated.

Complex cation Color Color Color Color					
$[Co(NH_3)_6]^{3+}$	yellow-orange	$[Fe(H_2O)_5SCN]^{2+}$	deep red	$[Co(CN)_{6}]^{3-}$	pale yellow
$\overline{[Co(NH_3)_5(H_2O)]^{3+}}$	bright red	$[Ni(NH_3)_6]^{2+}$	blue-violet	$[\text{CoCl}_4]^{2-}$	blue
$\overline{\left[\mathrm{Co}(\mathrm{NH}_3)_5\mathrm{Cl}\right]^{2+}}$	violet	$[Ni(H_2O)_6]^{2+}$	green	$\left[\mathrm{Cu}_{2}\mathrm{Cl}_{6}\right]^{2-}$	red
$[Co(H_2O)_6]^{2+}$	pink	$[Zn(NH_3)_4]^{2+}$	colorless	$\left[\mathrm{Fe}(\mathrm{CN})_{6}\right]^{3-}$	red
$[Cu(NH_3)_4]^{2+}$	blue-purple	$[Zn(NH_3)_6]^{2+}$	colorless	$\left[\mathrm{Fe}(\mathrm{CN})_{6}\right]^{4-}$	yellow
$[Cu(H_2O)_4]^{2+}$	light blue			$[Fe(C_2O_4)_3]^{3-}$	green

TABLE A-20	EQUILIBRIUM CO	NSTANTS	
Equation	K <sub>eq</sub> expression	Values	
$N_2(g) + 3H_2(g) \rightleftharpoons 2NH_3(g)$	$\frac{[\rm NH_3]^2}{[\rm N_2][\rm H_2]^3}$	$3.3 \times 10^8 (25^{\circ}C)$	$4.2 \times 10^1 (327^{\circ}C)$
$\mathrm{NH}_{3}(aq) + \mathrm{H}_{2}\mathrm{O}(l) \rightleftharpoons \mathrm{NH}_{4}^{+}(aq) + \mathrm{OH}^{-}(aq)$	$\frac{[\rm NH_4^+][\rm OH^-]}{[\rm NH_3]}$	$1.8 \times 10^{-5} (25^{\circ} \text{C})$	
$2\mathrm{NO}_2(g) \rightleftharpoons \mathrm{N}_2\mathrm{O}_4(g)$	$\frac{[N_2O_4]}{[NO_2]^2}$	$1.25 \times 10^3 (0^{\circ}\text{C})$ $2.0 \times 10^1 (100^{\circ}\text{C})$	$1.65 \times 10^2 (25^{\circ}C)$
$N_2(g) + O_2(g) \rightleftharpoons 2NO(g)$	$\frac{[\text{NO}]^2}{[\text{N}_2][\text{O}_2]}$	$4.5 \times 10^{-31} (25^{\circ}C)$	$6.7 \times 10^{-10} (627^{\circ}\text{C})$
$\operatorname{CO}_2(g) + \operatorname{H}_2(g) \rightleftharpoons \operatorname{CO}(g) + \operatorname{H}_2\operatorname{O}(g)$	$\frac{[\text{CO}][\text{H}_2\text{O}]}{[\text{CO}_2][\text{H}_2]}$	2.2 (1400°C)	4.6 (2000°C)
$H_2CO_3(aq) + H_2O(l) \rightleftharpoons H_3O^+(aq) + HCO_3^-(aq)$	$\frac{[\rm{H}_{3}O^{+}][\rm{HCO}_{3}^{-}]}{[\rm{H}_{2}\rm{CO}_{3}]}$	$4.3 \times 10^{-7} (25^{\circ} \text{C})$	
$\mathrm{HCO}_{3}^{-}(aq) + \mathrm{H}_{2}\mathrm{O}(l) \rightleftharpoons \mathrm{CO}_{3}^{2-}(aq) + \mathrm{H}_{3}\mathrm{O}^{+}(aq)$	$\frac{[\rm CO_3^{2-}][\rm H_3O^+]}{[\rm HCO_3^-]}$	$4.7 \times 10^{-11} (25^{\circ}C)$	
$H_2(g) + I_2(g) \rightleftharpoons 2HI(g)$	$\frac{[\mathrm{HI}]^2}{[\mathrm{H}_2][\mathrm{I}_2]}$	$1.13 \times 10^2 (250^{\circ}C)$	$1.8 \times 10^1 (1127^{\circ}C)$
$\operatorname{Hg}^{2+}(aq) + \operatorname{Hg}(l) \rightleftharpoons \operatorname{Hg}_{2}^{2+}(aq)$	$\frac{[Hg_2^{2+}]}{[Hg^{2+}]}$	$8.1 \times 10^1 (25^{\circ}C)$	

TABLE A-21         APPROXIMATE CONCENTRATION OF IONS IN OCEAN WATER			
lon	Concentration (mol/L)	lon	Concentration (mol/L)
Cl <sup>-</sup>	0.554	$K^+$	0.010
$ \frac{\text{Na}^{+}}{\text{Mg}^{2+}} $ $ \frac{\text{SO}_{4}^{2-}}{\text{SO}_{4}^{2-}} $	0.470	Ca <sup>2+</sup>	0.009
Mg <sup>2+</sup>	0.047	$CO_{3}^{2-}$	0.002
$SO_{4}^{2-}$	0.015	Br <sup>-</sup>	0.001

TABLE A-22 STANDARD ELECTRODE POTENTIALS				
Electrode reaction	<i>E</i> ° (V)			
$\operatorname{Li}^+(aq) + e^- \rightleftharpoons \operatorname{Li}(s)$	-3.0401			
$\mathbf{K}^+(aq) + e^- \rightleftharpoons \mathbf{K}(s)$	-2.931			
$\operatorname{Ca}^{2+}(aq) + 2e^{-} \rightleftharpoons \operatorname{Ca}(s)$	-2.868			
$\operatorname{Na}^+(aq) + e^- \rightleftharpoons \operatorname{Na}(s)$	-2.71			
$Mg^{2+}(aq) + 2e^{-} \rightleftharpoons Mg(s)$	-2.372			
$\operatorname{Al}^{3+}(aq) + 3e^{-} \rightleftharpoons \operatorname{Al}(s)$	-1.662			
$\operatorname{Zn}(\operatorname{OH})_2(s) + 2e^- \rightleftharpoons \operatorname{Zn}(s) + 2\operatorname{OH}^-(aq)$	-1.249			
$2\mathrm{H}_2\mathrm{O}(l) + 2e^- \rightleftharpoons \mathrm{H}_2(g) + 2\mathrm{OH}^-(aq)$	-0.828			
$\operatorname{Zn}^{2+}(aq) + 2e^{-} \rightleftharpoons \operatorname{Zn}(s)$	-0.7618			
$\operatorname{Fe}^{2+}(aq) + 2e^{-} \rightleftharpoons \operatorname{Fe}(s)$	-0.447			
$PbSO_4(s) + H_3O^+(aq) + 2e^- \rightleftharpoons Pb(s) + HSO_4^-(aq) + H_2O(l)$	-0.42			
$\operatorname{Cd}^{2+}(aq) + 2e^{-} \rightleftharpoons \operatorname{Cd}(s)$	-0.4030			
$Pb^{2+}(aq) + 2e^{-} \rightleftharpoons Pb(s)$	-0.1262			
$\operatorname{Fe}^{3+}(aq) + 3e^{-} \rightleftharpoons \operatorname{Fe}(s)$	-0.037			
$2\mathrm{H}_{3}\mathrm{O}^{+}(aq) + 2e^{-} \rightleftharpoons \mathrm{H}_{2}(g) + 2\mathrm{H}_{2}\mathrm{O}(l)$	0.000			
$\operatorname{AgCl}(s) + e^{-} \rightleftharpoons \operatorname{Ag}(s) + \operatorname{Cl}^{-}(aq)$	+0.222			
$\operatorname{Cu}^{2+}(aq) + 2e^{-} \rightleftharpoons \operatorname{Cu}(s)$	+0.3419			
$O_2(g) + 2H_2O(l) + 4e^- \rightleftharpoons 4OH^-(aq)$	+0.401			
$I_2(s) + 2e^- \rightleftharpoons 2I^-(aq)$	+0.5355			
$\operatorname{Fe}^{3+}(aq) + e^{-} \rightleftharpoons \operatorname{Fe}^{2+}(aq)$	+0.771			
$\operatorname{Hg}_{2}^{2+}(aq) + 2e^{-} \rightleftharpoons 2\operatorname{Hg}(l)$	+0.7973			
$Ag^{+}(aq) + e^{-} \rightleftharpoons Ag(s)$	+0.7996			
$\operatorname{Br}_2(l) + 2e^- \rightleftharpoons 2\operatorname{Br}^-(aq)$	+1.066			
$\underline{\mathrm{MnO}_{2}(s) + 4\mathrm{H}_{3}\mathrm{O}^{+}(aq) + 2e^{-}} \rightleftharpoons \mathrm{Mn}^{2+}(aq) + 6\mathrm{H}_{2}\mathrm{O}(l)$	+1.224			
$O_2(g) + 4H_3O^+(aq) + 4e^- \rightleftharpoons 6H_2O$	+1.229			
$Cl_2(g) + 2e^- \rightleftharpoons 2Cl^-(aq)$	+1.358			
$\underline{\text{PbO}_2(s) + 4\text{H}_3\text{O}^+(aq) + 2e^-} \rightleftharpoons \text{Pb}^{2+}(aq) + 6\text{H}_2\text{O}(l)$	+1.455			
$\mathrm{MnO}_{4}^{-}(aq) + 8\mathrm{H}_{3}\mathrm{O}^{+}(aq) + 5e^{-} \rightleftharpoons \mathrm{Mn}^{2+}(aq) + 12\mathrm{H}_{2}\mathrm{O}(l)$	+1.507			
$\underline{PbO_2(s) + HSO_4^-(aq) + 3H_3O^+(aq) + 2e^-} \rightleftharpoons \underline{PbSO_4(s) + 5H_2O(l)}$	+1.691			
$\underline{\operatorname{Ce}^{4+}(aq) + e^{-} \rightleftharpoons \operatorname{Ce}^{3+}(aq)}$	+1.72			
$\underline{\operatorname{Ag}_{2}\operatorname{O}_{2}(s) + 4\operatorname{H}^{+}(aq) + e^{-} \rightleftharpoons 2\operatorname{Ag}(s) + 2\operatorname{H}_{2}\operatorname{O}(l)}$	+1.802			
$F_2(g) + 2e^- \rightleftharpoons 2F^-(aq)$	+2.866			

	TABLE /	A-23 SOME CLASSES OF ORGANIC COMPOUNDS	
Class	Functional group	Example	Use
Alcohol	—ОН	$\begin{array}{c} H  OH H \\         \\ H - C - C - C - H \\         \\ H  H  H \end{array}$	disinfectant
		2-propanol	
Aldehyde	О —С—Н	O C H	almond flavor
		benzaldehyde	
Halide	—F, Cl, Br, I	Cl F—C—Cl	refrigerant
		trichlorofluoromethane (Freon-11)	
Amide	$\overset{\mathrm{O}}{\overset{\mathbb{H}}{-\mathrm{C}}-\mathrm{NH}_2}$		nutrient
		niacinamide (nicotinamide)	
Amine		$H_{3}C$ $N$ $H_{3}C$ $N$ $C$ $N$ $H_{3}C$ $C$ $N$ $C$ $C$ $C$ $N$ $C$	beverage ingredient
Carboxylic acid	O —C—OH	H H H H H H H H H H H H H O 	soap-making ingredient
Ester	0 	H H H O H H H - C - C - C - C - O - C - C - H H H H H H H H ethyl butanoate	perfume ingredient
Ether	-0	CH <sub>3</sub>	perfume ingredient
		methyl phenyl ether (anisole)	
Ketone	O —E —C—	$\begin{array}{c} H & O & H \\ \downarrow & \parallel & \downarrow \\ H - C - C - C - C - H \\ \downarrow & \downarrow \\ H & H \end{array}$	solvent in nail-polish remover
		propanone (acetone)	

841

	TABLE A-24 SOL	UBILITY PRODUCT CONSTA	NTS AT 25°C	
Salt	К <sub>sp</sub>	Salt	К <sub>sp</sub>	
Ag <sub>2</sub> CO <sub>3</sub>	$8.4 \times 10^{-12}$	FeCO <sub>3</sub>	$3.1 \times 10^{-11}$	
AgCl	$1.8 \times 10^{-10}$	Fe(OH) <sub>2</sub>	$4.9 \times 10^{-17}$	
Ag <sub>2</sub> CrO <sub>4</sub>	$1.1 \times 10^{-12}$	Fe(OH) <sub>3</sub>	$2.6 \times 10^{-39}$	
Ag <sub>2</sub> S	$1.1 \times 10^{-49}$	FeS	$1.6 \times 10^{-19}$	
AgBr	$5.4 \times 10^{-13}$	MgCO <sub>3</sub>	$6.8 \times 10^{-6}$	
AgI	$8.5 \times 10^{-17}$	Mg(OH) <sub>2</sub>	$5.6 \times 10^{-12}$	
AlPO <sub>4</sub>	$9.8 \times 10^{-21}$	$Mg_3(PO_4)_2$	$9.9 \times 10^{-25}$	
BaSO <sub>4</sub>	$1.1 \times 10^{-10}$	MnCO <sub>3</sub>	$2.2 \times 10^{-11}$	
CaCO <sub>3</sub>	$5.0 \times 10^{-9}$	Pb(OH) <sub>2</sub>	$1.4 \times 10^{-20}$	
Ca(OH) <sub>2</sub>	$4.7 \times 10^{-7}$	PbS	$9.0 \times 10^{-29}$	
$Ca_3(PO_4)_2$	$2.1 \times 10^{-33}$	PbSO <sub>4</sub>	$1.8 \times 10^{-8}$	
CaSO <sub>4</sub>	$7.1 \times 10^{-5}$	SrSO <sub>4</sub>	$3.4 \times 10^{-7}$	
CuS	$1.3 \times 10^{-36}$	ZnCO <sub>3</sub>	$1.2 \times 10^{-10}$	
		ZnS	$2.9 \times 10^{-25}$	

## **APPENDIX B**


## STUDY SKILLS FOR CHEMISTRY TABLE OF CONTENTS



Succeeding in Your Chemistry Class	44
Making Concept Maps8	46
Making Power Notes	49
Making Two-Column Notes8	50
Using the K/W/L Strategy	151
Using Sequencing/Pattern Puzzles	152
Other Reading Strategies8	153
Other Studying Strategies	54
Cooperative Learning Techniques	\$55

### **APPENDIX B**

## Succeeding in Your Chemistry Class



Your success in this course will depend on your ability to apply some basic study skills to learning the material. Studying chemistry can be difficult, but you can make it easier using simple strategies for dealing with the concepts and problems. Becoming skilled in using these strategies will be your keys to success in this and many other courses.

#### **Reading the Text**

• **Read the assigned material before class** so that the class lecture makes sense. Use a dictionary to help you interpret vocabulary. Remember while reading to figure out what information is important.

Working together with others using Paired Reading and Discussion strategies can help you decide what is important and clarify the material. (For more discussion, see Other Reading Strategies on page 853.)

- Select a quiet setting away from distractions so that you can concentrate on what you are reading.
- Have a pencil and paper nearby to jot down notes and questions you may have. Be sure to get these questions answered in class. Power Notes (see page 849) can help you organize the notes you take and prepare you for class.

• Use the Objectives in the beginning of each section as a list of what you need to know from the section. Teachers generally make their tests based on the text objectives or their own objectives. Using the objectives to focus your reading can make your learning more efficient. Using the K/W/L strategy (see page 851) can help you relate new material to what you already know and what you need to learn.

#### **Taking Notes in Class**

- Be prepared to take notes during class. Have your materials organized in a notebook. Separate sheets of paper can be easily lost.
- **Don't write down everything your teacher says.** Try to tell which parts of the lecture are important and which are not. Reading the text before class will help in this. You will not be able to write down everything, so you must try to write down only the important things.
- **Recopying notes later is a waste of time** and does not help you learn material for a test. Do it right the first time. Organize your notes as you are writing them down so that you can make sense of your notes when you review them without needing to recopy them.

#### **Reviewing Class Notes**

- Review your notes as soon as possible after class. Write down any questions you may have about the material covered that day. Be sure to get these questions answered during the next class. You can work with friends to use strategies such as Paired Summarizing and L.I.N.K. (See page 853.)
- **Do not wait until the test to review.** By then you will have forgotten a good portion of the material.
- Be selective about what you memorize. You cannot memorize everything in a chapter. First of all, it is too time consuming. Second, memorizing and understanding are not the same thing. Memorizing topics as they appear in your notes or text does not guarantee that you will be able to correctly answer questions that require understanding of those topics. You should only memorize material that you understand. Concept Maps and other Reading Organizers, Sequencing/Pattern Puzzles, and Prediction Guides can help you understand key ideas and major concepts. (See pages 846, 852, and 854.)

#### **Working Problems**

In addition to understanding the concepts, the ability to solve problems will be a key to your success in chemistry. You will probably spend a lot of time working problems in class and at home. The ability to solve chemistry problems is a skill, and like any skill, it requires practice.

- Always review the Sample Problems in the chapter. The Sample Problems in the text provide road maps for solving certain types of problems. Cover the solution while trying to work the problem yourself.
- The problems in the Chapter Review are similar to the Sample Problems. If you can relate an assigned problem to one of the Sample Problems in the chapter, it shows that you understand the material.
- The four steps: Gather information, Plan your work, Calculate, and Verify should be the steps you go through when working assigned problems. These steps will allow you to organize your thoughts and help you develop your problemsolving skills.
- Never spend more than 15 minutes trying to solve a problem. If you have not been able to come up with a plan for the solution after 15 minutes, additional time spent will only cause you to become frustrated. What do you do? Get help! See your teacher or a classmate. Find out what it is that you do not understand.
- Do not try to memorize the Sample Problems; spend your time trying to understand how the solution develops. Memorizing a particular sample problem will not ensure that you understand it well enough to solve a similar problem.
- Always look at your answer and ask yourself if it is reasonable and makes sense. Check to be sure you have the correct units and numbers of significant figures.

#### **Completing Homework**

Your teacher will probably assign questions and problems from the Section Reviews and Chapter Reviews or assign Concept Review worksheets. The purpose of these assignments is to review what you have covered in class and to see if you can use the information to answer questions or solve problems. As in reviewing class notes, do your homework as soon after class as possible while the topics are still fresh in your mind. Do not wait until late at night, when you are more likely to be tired and to become frustrated.

### **Reviewing for an exam**

- **Don't panic and don't cram!** It takes longer to learn if you are under pressure. If you have followed the strategies listed here and reviewed along the way, studying for the exam should be less stressful.
- When looking over your notes and concept maps, **recite ideas out loud.** There are two reasons for reciting:
  - 1. You are hearing the information, which is effective in helping you learn.
  - 2. If you cannot recite the ideas, it should be a clue that you do not understand the material, and you should begin rereading or reviewing the material again.
- Studying with a friend provides a good opportunity for recitation. If you can explain ideas to your study partner, you know the material.

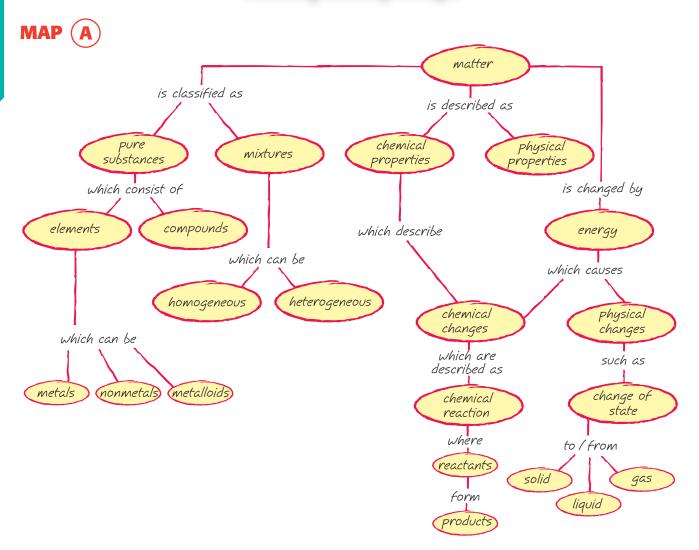
#### Taking an exam

- Get plenty of rest before the exam so that you can think clearly. If you have been awake all night studying, you are less likely to succeed than if you had gotten a full night of rest.
- Start with the questions you know. If you get stuck on a question, save it for later. As time passes and you work through the exam, you may recall the information you need to answer a difficult question or solve a difficult problem.

Good luck!



## Making Concept Maps




Making concept maps can help you decide what material in a chapter is important and how to efficiently learn that material. A concept map presents key ideas, meanings, and relationships for the concepts being studied. It can be thought of as a visual road map of the chapter. Learning happens efficiently when you use concept maps because you work with only the key ideas and how they fit together.

The concept map shown as **Map A** was made from vocabulary terms from the first few chapters of the book. Vocabulary terms are generally labels for concepts, and concepts are generally nouns. In a concept map, linking words are used to form propositions that

connect concepts and give them meaning in context. For example, on the map above, "matter is described by physical properties" is a proposition.

Studies show that people are better able to remember materials presented visually. A concept map is better than an outline because you can see the relationships among many ideas. Because outlines are linear, there is no way of linking the ideas from various sections of the outline. Read through the map to become familiar with the information presented. Then look at the map in relation to all of the text pages in the first few chapters; which gives a better picture of the important concepts—the map or the full chapters?



#### To Make a Concept Map

#### 1. List all the important concepts.

We'll use some of the boldfaced and italicized terms from the chapter "Matter and Energy."

mattermixturecompoundpure substanceelementheterogeneous mixturehomogeneous mixture

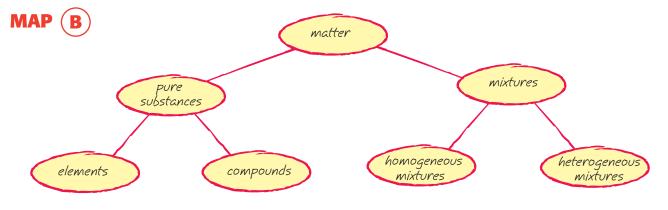
• From this list, group similar concepts together. For example, one way to group these concepts would

be into two groups—one that is related to mixtures and one that is related to pure substances.

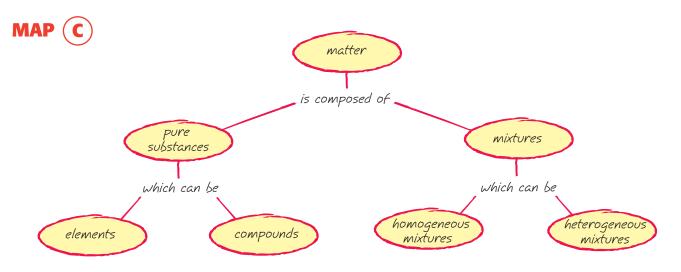
mixture heterogeneous mixture homogeneous mixture pure substance compound element

- **2. Select a main concept for the map.** We will use matter as the main concept for this map.
- **3.** Build the map by placing the concepts according to their importance under the main concept. For this map the main concept is *matter*.

One way of arranging the concepts is shown in Map B.



## **APPENDIX B**



## 4. Add linking words to give meaning to the arrangement of concepts.

When adding the links, be sure that each proposition makes sense. To distinguish concepts from links, place your concepts in circles, ovals, or rectangles, as shown in the maps. Then make crosslinks. Cross-links are made of propositions and lines connecting concepts across the map. Links that apply in only one direction are indicated with an arrowhead. **Map C** is a finished map covering the main ideas listed in Step 1.

Making maps might seem difficult at first, but the process forces you to think about the meanings and relationships among the concepts. If you do not understand those relationships, you can get help early on.

Practice mapping by making concept maps about topics you know. For example, if you know a lot about a particular sport, such as basketball, or if you have a particular hobby, such as playing a musical instrument, you can use that topic to make a practice map. By perfecting your skills with information that you know very well, you will begin to feel more confident about making maps from the information in a chapter.

Remember, the time you devote to mapping will pay off when it is time to review for an exam.

#### PRACTICE

- 2. Write three propositions from the information in Map A.

3. List two cross-links shown on Map C.

## Making Power Notes

Power notes help you organize the chemical concepts you are studying by distinguishing main ideas from details. Similar to outlines, power notes are linear in form and provide you with a framework of important concepts. Power notes are easier to use than outlines because their structure is simpler. Using the power notes numbering system you assign a 1 to each main idea and a 2, 3, or 4 to each detail.

Power notes are an invaluable asset to the learning process, and they can be used frequently throughout your chemistry course. You can use power notes to organize ideas while reading your text or to restructure your class notes for studying purposes.

To learn to make power notes, practice first by using single-word concepts and a subject you are especially interested in, such as animals, sports, or movies. As you become comfortable with structuring power notes, integrate their use into your study of chemistry. For an easier transition, start with a few boldfaced or italicized terms. Later you can strengthen your notes by expanding these single-word concepts into more-detailed phrases and sentences. Use the following general format to help you structure your power notes.

Power 1: Main idea
Power 2: Detail or support for power 1
Power 3: Detail or support for power 2
Power 4: Detail or support for power 3

#### 1. Pick a Power 1 word from the text.

The text you choose does not have to come straight from your chemistry textbook. You may be making power notes from your lecture notes or from an outside source. We'll use the term atom found in the chapter entitled "Atoms and Moles" in your textbook.

Power 1: Atom

2. Using the text, select some Power 2 words to support your Power 1 word.

We'll use the terms nucleus and electrons, which are two parts of an atom.

Power 1: Atom

**Power 2:** Nucleus

- **Power 2:** Electrons
- **3.** Select some Power 3 words to support your Power 2 words.We'll use the terms positively charged and negatively charged, two terms that describe the Power 2 words.

Power 1: Atom

Power 2: Nucleus Power 3: Positively charged Power 2: Electrons Power 3: Negatively charged

4. Continue to add powers to support and detail the main idea as necessary.


There are no restrictions on how many power numbers you can use in your notes. If you have a main idea that requires a lot of support, add more powers to help you extend and organize your ideas. Be sure that words having the same power number have a similar relationship to the power above. Power 1 terms do not have to be related to each other. You can use power notes to organize the material in an entire section or chapter of your text. Doing so will provide you with an invaluable study guide for your classroom quizzes and tests.

#### Power 1: Atom

Power 2: Nucleus Power 3: Positively charged Power 3: Protons Power 4: Positively charged Power 3: Neutrons Power 4: No charge Power 2: Electrons Power 3: Negatively charged

#### **Practice**

**1.** Use a periodic table and the power notes structure below to organize the following terms: alkaline-earth metals, nonmetals, calcium, sodium, halogens, metals, alkali metals, chlorine, barium, and iodine.



## **APPENDIX B**

## Making Two-Column Notes

Two-column notes can be used to learn and review definitions of vocabulary terms, examples of multiplestep processes, or details of specific concepts. The twocolumn-note strategy is simple: write the term, main idea, step-by-step process, or concept in the left-hand column, and the definition, example, or detail on the right.

One strategy for using two-column notes is to organize main ideas and their details. The main ideas from your reading are written in the left-hand column of your paper and can be written as questions, key words, or a combination of both. Details describing these main ideas are then written in the right-hand column of your paper.

- **1. Identify the main ideas.** The main ideas for a chapter are listed in the section objectives. However, you decide which ideas to include in your notes. For example, here are some main ideas from the objectives in Section 4-2.
- Describe the locations in the periodic table and the general properties of the alkali metals, alkaline-earth metals, the halogens, and the noble gases.

- 2. Divide a blank sheet of paper into two columns and write the main ideas in the left-hand column. Summarize your ideas using quick phrases that are easy for you to understand and remember. Decide how many details you need for each main idea, and write that number in parentheses under the main idea.
- **3. Write the detail notes in the right-hand column.** Be sure you list as many details as you designated in the main-idea column. Here are some main ideas and details about some of the groups in the Periodic Table.

The two-column method of review is perfect whether you use it to study for a short quiz or for a test on the material in an entire chapter. Just cover the information in the right-hand column with a sheet of paper, and after reciting what you know, uncover the notes to check your answers. Then ask yourself what else you know about that topic. Linking ideas in this way will help you to gain a more complete picture of chemistry.

otes
ion
ion

## Using the K/W/L/ Strategy

The K/W/L strategy stands for "what I Know—what I Want to know—what I Learned." You start by brainstorming about the subject matter before reading the assigned material. Relating new ideas and concepts to those you have learned previously will help you better understand and apply the new knowledge you obtain. The section objectives throughout your textbook are ideal for using the K/W/L strategy.

- **1. Read the section objectives.** You may also want to scan headings, boldfaced terms, and illustrations before reading. Here are two of the objectives from Section 1-2 to use as an example.
  - Explain the gas, liquid, and solid states in terms of particles.
  - Distinguish between a mixture and a pure substance.
- 2. Divide a sheet of paper into three columns, and label the columns "What I Know," "What I Want to Know," and "What I Learned."
- **3.** Brainstorm about what you know about the information in the objectives, and write these ideas in the first column. Because this chart is designed primarily to help you integrate your own knowledge with new information, it is not necessary to write complete sentences.

- 4. Think about what you want to know about the information in the objectives, and write these ideas in the second column. Include information from both the section objectives and any other objectives your teacher has given you.
- 5. While reading the section or afterwards, use the third column to write down the information you learned. While reading, pay close attention to any information about the topics you wrote in the "What I Want to Know" column. If you do not find all of the answers you are looking for, you may need to reread the section or reference a second source. Be sure to ask your teacher if you still cannot find the information after reading the section a second time.

It is also important to review your brainstormed ideas when you have completed reading the section. Compare your ideas in the first column with the information you wrote down in the third column. If you find that some of your brainstormed ideas are incorrect, cross them out. It is extremely important to identify and correct any misconceptions you had prior to reading before you begin studying for your test.

What I Know	What I want to Know	What I Learned
 • gas has no definite shape	<ul> <li>how gas, liquid, and solid states</li> </ul>	• molecules in solid and liquid states
 or volume	are related to particles	are close together, but are far
		apart in gas state
 <ul> <li>liquid has no definite shape,</li> </ul>	<ul> <li>how mixtures and pure</li> </ul>	
 but has definite volume	substances are different	• molecules in solid state have fixed
		positions, but molecules in liquid
 <ul> <li>solid has definite shape</li> </ul>		and gas states can flow
and volume		
		<ul> <li>mixtures are combinations of</li> </ul>
 <ul> <li>mixture is a combination</li> </ul>		pure substances
 of substances		
		<ul> <li>pure substances have fixed</li> </ul>
 <ul> <li>pure substance has only</li> </ul>		compositions and definite
one component		properties

## **APPENDIX B**

## Using Sequencing/Pattern Puzzles

You can use pattern puzzles to help you remember sequential information. Pattern puzzles are not just a tool for memorization. They also promote a greater understanding of a variety of chemical processes, from the steps in solving a mass-mass stoichiometry problem to the procedure for making a solution of specified molarity.

Here's a step-by-step example showing how to make a pattern puzzle, and how to use it to help you study. For other topics that require remembering information in a particular order, just follow the same steps.

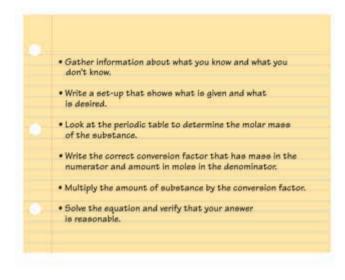
## **1.** Write down the steps of a process in your own words.

For an example, we will use the process for converting the amount of a substance in moles to mass in grams. (See Sample Problem D in the chapter on "Atoms and Moles.")


On a sheet of notebook paper, write down one step per line, and do not number the steps.

Do not copy the process straight from your textbook. Writing the steps in your own words promotes a more thorough understanding of the process.

You may want to divide longer steps into two or three shorter steps.




**2.** Cut the sheet of paper into strips with only one step per strip of paper. Shuffle the strips of paper so that they are out of sequence.



**3. Place the strips in their proper sequence.** Confirm the order of the process by checking your text or your class notes.

Pattern puzzles are especially helpful when you are studying for your chemistry tests. Before tests, use your puzzles to practice sequencing and to review the steps of chemistry processes. You and a classmate can also take turns creating your own pattern puzzles of different chemical processes and putting each other's puzzles in the correct sequence. Studying with a classmate in this manner will help make studying fun and will enable you to help each other.



## **Other Reading Strategies**

#### **Brainstorming**

Brainstorming is a strategy that helps you recognize and evaluate the knowledge you already have before you start reading. It works well individually or in groups. When you brainstorm, you start with a central term or idea, then quickly list all the words, phrases, and other ideas that you think are related to it.

Because there are no "right" or "wrong" answers, you can use the list as a basis for classifying terms, developing a general explanation, or speculating about new relationships. For example, you might brainstorm a list of terms related to the word element before you read about elements early in the textbook. The list might include gold, metals, chemicals, silver, carbon, oxygen, and water. As you read the textbook, you might decide that some of the terms you listed are not elements. Later, you might use that information to help you distinguish between elements and compounds.

#### **Building/Interpreting Vocabulary**

Using a dictionary to look up the meanings of prefixes and suffixes as well as word origins and meanings helps you build your vocabulary and interpret what you read. If you know the meaning of prefixes like kilo- (one thousand) and milli- (one thousandth), you have a good idea what kilograms, kilometers, milligrams, and millimeters are and how they are different. (See Appendix A for a list of SI Prefixes.)

Knowledge of prefixes, suffixes, and word origins can help you understand the meaning of new words. For example, if you know the prefix *–poly* comes from the word meaning *many*, it will help you understand what polysaccharides and polymers are.

#### **Reading Hints**


Reading hints help you identify and bookmark important charts, tables, and illustrations for easy reference. For example, you may want to use a self-adhesive note to bookmark the periodic table in the chapter describing it or on the inside back cover of your book so you can easily locate it and use it for reference as you study different aspects of chemistry and solve problems involving elements and compounds.

#### **Interpreting Graphic Sources of Information**

Charts, tables, photographs, diagrams, and other illustrations are graphic, or visual, sources of information. The labels and captions, together with the illustrations help you make connections between the words and the ideas presented in the text.

#### **Reading Response Logs**

Keeping a reading response log helps you interpret what you read and gives you a chance to express your reactions and opinions about what you have read. Draw a vertical line down the center of a piece of paper. In the left-hand column, write down or make notes about passages you read to which you have reactions, thoughts, feelings, questions, or associations. In the right-hand column, write what those reactions, thoughts, feelings, questions, or associations are. For example, you might keep a reading response log when studying about Nuclear Energy.



## **APPENDIX B**

## **Other Studying Strategies**

## **Comparing and Contrasting**

Comparing and contrasting is a strategy that helps you note similarities and differences between two or more objects or events. When you determine similarities, you are comparing. When you determine differences, you are contrasting.

You can use comparing and contrasting to help you classify objects or properties, differentiate between similar concepts, and speculate about new relationships. For example, as you read Chapters 1 and 2 you might begin to make a table in which you compare and contrast metals, nonmetals, and metalloids. As you continue to learn about these substances in the chapter on the Periodic Table, you can add to your table, giving you a better understanding of the similarities and differences among elements.

### **Identifying Cause and Effect**

Identifying causes and effects as you read helps you understand the material and builds logical reasoning skills. An effect is an event or the result of some action. A cause is the reason the event or action occurred. Signal words, such as *because, so, since, therefore, as a result,* and *depends on,* indicate a cause-and-effect relationship.

You can use arrows to show cause and effect. For example, you might write this cause-and-effect relationship as you read about gases: At constant pressure, increase in temperature (cause)  $\rightarrow$  increase in gas volume (effect).

#### **Making a Prediction Guide**

A prediction guide is a list of statements about which you express and try to justify your opinions based on your current knowledge. After reading the material, you re-evaluate your opinion in light of what you learned. Using prediction guides helps you evaluate your knowledge, identify assumptions you may have that could lead to mistaken conclusions, and form an idea of expected results.

- **1. Read the statements your teacher writes on the board.** For example, look at the five statements from Dalton's theory listed in the chapter "Atoms and Moles."
- 2. Decide whether you think each statement is true or false and discuss reasons why you think so.
- **3.** After reading the section, re-evaluate your opinion of each statement. Discuss why your opinion changed or remained the same. Find passages in the text that account for the change of reinforcement of your opinions. For example, you might have agreed with all five statements from Dalton's theory before reading the text. Then, after reading about atoms and subatomic particles, you might have changed your opinion about the first statement.

## **Reading Organizers**

Arranging information in tables or two-column notes makes it easier for you to understand. A table consists of rows and columns. The column headings and row headings list the items and the characteristics to be organized in the table. Here is a table for organizing information about the particles that make up an atom.

Particle	Symbol	Charge	Mass No.
electron	<i>e</i> <sup>-</sup>	-1	0
proton	$p^+$	+1	1
neutron	$n^0$	0	1

## **Cooperative Learning Techniques**

#### **Reading with a Partner**

Reading with a partner is a strategy that can help you understand what you read and point out where more explanation is needed.

- 1. First read the text silently by yourself. Use selfadhesive notes to mark those parts of the text that you do not understand. For example, you might have difficulty with some of the material about quantum numbers, while another student understands quantum numbers but has trouble with electron configurations.
- 2. Work with a partner to discuss the passages each of you marked. Take turns listening and trying to clarify the difficult passages for each other. Together, study the related tables and illustrations and explain to each other how they relate to the text.
- **3.** For concepts that need further explanation, work together to formulate questions for class discussion or for your teacher to answer.

#### Using L.I.N.K.

The L.I.N.K. strategy stands for List, Inquire, Notes, Know. It is similar to the K/W/L strategy, but you work as a class or in groups.

- Brainstorm all the words, phrases, and ideas associated with the term your teacher provides. Volunteers can keep track of contributions on the board or on a separate sheet of paper.
- 2. Your teacher will direct you in a class or group discussion about the words and ideas listed. Now is the time to inquire, or ask your teacher and other students for clarification of the listed ideas.
- **3.** At the end of the discussion, make notes about everything you can remember. Look over your notes to see if you have left anything out.
- **4.** See what you now know about the given concept based on your own experience and the discussion.

#### **Summarizing/Paired Summarizing**

A summary is a brief statement of main ideas or important concepts. Making a summary of what you have read provides you with a way to review what you have learned, see what information needs further clarification, and helps you make connections to previously studied material.

Paired summarizing helps strengthen your ability to read, listen, and understand. It is especially useful when a section of text has several subdivisions, each dealing with different topics.

- 1. First read the material silently by yourself.
- 2. Then you and your partner take turns being the "listener" and the "reteller." The reteller summarizes the material for the listener, who does not interrupt until the reteller has finished. If necessary, the reteller may consult the text, and the listener may ask for clarification. The listener then states any inaccuracies or omissions made by the reteller.
- **3. Work together to refine the summary.** Make sure the summary states the important ideas in a clear and concise manner.

### **Discussing Ideas**

Discussing ideas with a partner or in a group before you read is a strategy that can help you broaden your knowledge base and decide what concepts to focus on as you are reading. Discussing ideas after you have read a section or chapter can help you check your understanding, clarify difficult concepts, and lead you to speculate about new ideas.



## **APPENDIX C**

# **GRAPHING CALCULATOR TECHNOLOGY**

## Downloading

To solve the Graphing Calculator problems in Technology & Learning sections of the Chapter Reviews, you will need to download the programs and the datasets. These files can be found at the website <u>go.hrw.com.</u>



This Web site contains links for downloading programs and applications you will need for Technology and Learning exercises.

Note: In order to transfer programs and applications from a computer to your calculator, you will need a TI-Graph Link cable. Programs can also be transferred directly between calculators using a unit-to-unit cable. Refer to the TI Web site or to your calculator's user's manual for instructions.

**If your computer does not already have TI-Graph Link software installed, click** <u>Step 1: TI-Graph Link</u> <u>Software</u> and follow the links for downloading and installing TI-Graph Link from the TI Web site.

**Click** <u>Step 2: HChmProg</u>. This will load the file HCHMPROG.ZIP onto your computer. Once the file is downloaded, double-click the icon and the file will be extracted into a file called hchmprog.8xg.

**Click** <u>Step 3: Getting Started</u> and follow the instructions for your TI-Graph Link to load hchmprog.8xg onto your TI calculator. When the file is sent to the calculator, it should expand into 17 programs. These programs should appear in the PRGM menu.

**Download** the **CHEMAPPS** application from <u>go.hrw.com.</u>

## **Using the Data Sets**

Once you have loaded the application, you can use it via the "apps" function on the calculator. Press the blue [APPS] button in the upper left portion of the keypad. A menu will be displayed of the applications in your calculator's memory. Look for an application titled CHEMAPPS. Select it either by using the arrow keys and pressing ENTER or by using the number keys. Do this each time you choose to open the application. A title screen will appear for a few seconds, and then a menu will be displayed, listing all of the available data sets. The sets are listed by chapter and can be selected with either the arrow keys and [ENTER] or with the number keys.


The instructions are essentially the same for every question that uses the datasets. You can select the lists to be loaded by placing the cursor beside them and pressing the [ENTER] key or, if you would like to load all of the lists from that chapter at one time, you can use the arrow keys to go to the **All** menu and choose the first option **All+** and then press [ENTER]. When you have chosen all of the data sets that you need, use the arrow keys to go to the **Load** menu. The **SetUpEditor** allows you to decide where you would like the lists to be stored. 1: Add to Editor adds the lists to the end of the List editor. By choosing [**STAT**] **and 1: Edit...**, you can see


these lists behind  $L_6$ . 2: Exchange Lists replaces the data values in those with the sets from the application. They will be replaced in order, so if you have only one list,  $L_1$ will be replaced, and so on. 3: No change will not add the list to the List editor; however, by going to the List menu via [2nd] [LIST], you will see the names of the data sets listed under L<sub>6</sub>. After you have finished, choose Load, and the sets will be loaded into the desired location.

## **APPENDIX C**

#### Troubleshooting

- Calculator instructions in the Holt Chemistry program are written for the TI-83 Plus. You may use other graphing calculators, but some of the programs and instructions may not work exactly as described.
- If you have problems loading programs or applications onto your calculator, you may need to clear programs or other data from your calculator's memory.
- Always make sure that you are downloading correct versions of the software. TI-Graph Link has different versions for Windows and for Macintosh as well as different versions for different calculators.
- If you need additional help, Texas Instruments can provide technical support at 1-800 TI-CARES.





# Problem Bank

## **The Science of Chemistry**

### **Section: Describing Matter**

- 1. What is the density of a block of marble that occupies 310 cm<sup>3</sup> and has a mass of 853 g?
- 2. Diamond has a density of  $3.26 \text{ g/cm}^3$ . What is the mass of a diamond that has a volume of  $0.350 \text{ cm}^3$ ?
- 3. What is the volume of a sample of liquid mercury that has a mass of 76.2 g, given that the density of mercury is 13.6 g/mL?
- 4. What is the density of a sample of ore that has a mass of 74.0 g and occupies 20.3 cm<sup>3</sup>?
- 5. Find the volume of a sample of wood that has a mass of 95.1 g and a density of 0.857 g/cm<sup>3</sup>?
- 6. Express a length of 16.45 m in centimeters.
- 7. Express a length of 16.45 m in kilometers.
- 8. Express a mass of 0.014 mg in grams.
- 9. Complete the following conversion: 10.5 g = \_\_\_\_\_ kg
- 10. Complete the following conversion: 1.57 km = \_\_\_\_\_ m
- 11. Complete the following conversion: 3.54  $\mu$ g = \_\_\_\_\_ g
- Complete the following conversion:
   3.5 mol = \_\_\_\_\_ μmol
- 13. Complete the following conversion: 1.2 L = \_\_\_\_\_ mL
- 14. Complete the following conversion:  $358 \text{ cm}^3 = \underline{\qquad} \text{m}^3$
- 15. Complete the following conversion:  $548.6 \text{ mL} = \_\_\_ \text{ cm}^3$
- 16. What is the density of an 84.7 g sample of an unknown substance if the sample occupies 49.6 cm<sup>3</sup>?
- 17. What volume would be occupied by 7.75 g of a substance with a density of 1.70766 g/cm<sup>3</sup>?
- 18. Express a time period of exactly 1 day in terms

of seconds. Try to write out all the equalities needed to solve this problem.

- 19. How many centigrams are there in 6.25 kg?
- 20. Polycarbonate plastic has a density of 1.2 g/cm<sup>3</sup>. A photo frame is constructed from two 3.0 mm sheets of polycarbonate. Each sheet measures 28 cm by 22 cm. What is the mass of the photo frame?
- 21. Find the volume of a cube that is 3.23 cm on each edge.
- 22. Calculate the density of a 17.982 g object that occupies  $4.13 \text{ cm}^3$ .

## **Matter and Energy**

# Section: Measurements and Calculations in Chemistry

- 1. Determine the specific heat of a material if a 35.0 g sample absorbed 48.0 J as it was heated from 293 K to 313 K.
- 2. A piece of copper alloy with a mass of 85.0 g is heated from 30.0°C to 45.0°C. In the process, it absorbs 523 J of energy as heat.
  - a. What is the specific heat of this copper alloy?
  - b. How much energy will the same sample lose if it is cooled to 25.0°C?
- 3. The temperature of a 74.0 g sample of material increases from 15.0°C to 45.0°C when it absorbs 2.00 kJ of energy as heat. What is the specific heat of this material?
- 4. How much energy is needed to raise the temperature of 5.00 g of gold ( $c_p = 0.129 \text{ J/(g•K)}$ ) by 25.0°C?
- 5. Energy in the amount of 420 J is added to a 35.0 g sample of water ( $c_p = 4.18 \text{ J/(g} \cdot \text{K})$ ) at a temperature of 10.0°C. What will be the final temperature of the water?
- 6. What mass of liquid water ( $c_p = 4.18 \text{ J/(g} \cdot \text{K})$ ) at room temperature (25°C) can be raised to its boiling point with the addition of 24.0 kJ of energy?

7. How much energy would be absorbed as heat by 75 g of iron ( $c_p = 0.449 \text{ J/(g•K)}$ ) when heated from 295 K to 301 K?

## **Atoms and Moles**

### **Section: Structure of Atoms**

- 1. How many protons, electrons, and neutrons are in an atom of bromine-80?
- 2. Write the nuclear symbol for carbon-13.
- 3. Write the hyphen notation for the element that contains 15 electrons and 15 neutrons.
- 4. How many protons, electrons, and neutrons are in an atom of carbon-13?
- 5. Write the nuclear symbol for oxygen-16.
- 6. Write the hyphen notation for the element whose atoms contains 7 electrons and 9 neutrons.

## **Section: Counting Atoms**

- 7. What is the mass in grams of 2.25 mol of the element iron, Fe?
- 8. What is the mass in grams of 0.375 mol of the element potassium, K?
- 9. What is the mass in grams of 0.0135 mol of the element sodium, Na?
- 10. What is the mass in grams of 16.3 mol of the element nickel, Ni?
- 11. What is the mass in grams of 3.6 mol of the element carbon, C?
- 12. What is the mass in grams of 0.733 mol of the element chlorine, Cl?
- 13. How many moles of calcium, Ca, are in 5 g of calcium?
- 14. How many moles of gold, Au, are in 3.6  $\times$  10<sup>-10</sup> g of gold?
- 15. How many moles of copper, Cu, are in 3.22 g of copper?
- 16. How many moles of lithium, Li, are in  $2.72 \times 10^{-4}$  g of lithium?
- 17. How many moles of lead, Pb, are in  $1.5 \times 10^{12}$  atoms of lead?
- 18. How many moles of tin, Sn, are in 2500 atoms of tin?

- 19. How many atoms of aluminum, Al, are in 2.75 mol of aluminum?
- 20. How many moles of carbon, C, are in  $2.25 \times 10^{22}$  atoms of carbon?
- 21. How many moles of oxygen, O, are in  $2 \times 10^6$  atoms of oxygen?
- 22. How many atoms of sodium, Na, are in 3.8 mol of sodium?
- 23. What is the mass in grams of  $7.5 \times 10^{15}$  atoms of nickel, Ni?
- 24. How many atoms of sulfur, S, are in 4 g of sulfur?
- 25. What mass of gold, Au, contains the same number of atoms as 9.00 g of aluminum, Al?
- 26. What is the mass in grams of  $5 \times 10^9$  atoms of neon, Ne?
- 27. How many atoms of carbon, C, are in 0.02 g of carbon?
- 28. What mass of silver, Ag, contains the same number of atoms as 10 g of boron, B?
- 29. How many moles of atoms are there in  $3.25 \times 10^5$  g Pb?
- 30. How many moles of atoms are there in 150 g S?

## The Mole and Chemical Composition

# Section: Avogadro's Number and Mole Conversions

- 1. What is the mass in grams of 3.25 mol  $Fe_2(SO_4)_3$ ?
- 2. How many moles of molecules are there in 250 g of hydrogen nitrate, HNO<sub>3</sub>?
- 3. How many molecules of aspirin, C<sub>9</sub>H<sub>8</sub>O<sub>4</sub>, are there in a 100 mg tablet of aspirin?
- 4. What is the mass in grams of 3.04 mol of ammonia vapor, NH<sub>3</sub>?
- 5. Calculate the mass of 0.257 mol of calcium nitrate,  $Ca(NO_3)_2$ .
- 6. How many moles are there in 6.60 g of (NH<sub>4</sub>)<sub>2</sub>SO<sub>4</sub>?
- 7. How many moles are there in 4.50 kg of  $Ca(OH)_2$ ?

## **APPENDIX D**

- 8. How many molecules are there in 25.0 g of H<sub>2</sub>SO<sub>4</sub>?
- 9. How many molecules are there in 125 g of sugar, C<sub>12</sub>H<sub>22</sub>O<sub>11</sub>?
- 10. What is the mass in grams of 6.25 mol of copper(II) nitrate?
- 11. How many moles are there in 3.82 g of SO<sub>2</sub>?
- 12. How many moles are there in  $4.15 \times 10^{-3}$  g of C<sub>6</sub>H-12O-6?
- 13. How many moles are there in 77.1 g of  $Cl_2$ ?
- 14. How many molecules are there in 3.82 g of SO<sub>2</sub>?
- 15. How many molecules are there in  $4.15 \times 10^{-3}$  g of C<sub>6</sub>H<sub>12</sub>O<sub>6</sub>?
- 16. Determine the number of moles in 4.50 g of  $H_2O$ ?
- 17. Determine the number of moles in 471.6 g of Ba(OH)<sub>2</sub>?
- Determine the number of moles in 129.68 g of Fe<sub>3</sub>(PO<sub>4</sub>)<sub>2</sub>?
- 19. What is the mass in grams of 1.00 mol NaCl?
- 20. What is the mass in grams of  $2.00 \text{ mol } H_2O$ ?
- 21. What is the mass in grams of 3.500 mol Ca(OH)<sub>2</sub>?
- 22. What is the mass in grams of 0.6250 mol Ba(NO<sub>3</sub>)<sub>2</sub>?

## Section: Relative Atomic Mass and Chemical Formulas

- 23. Find the formula mass for the following:  $H_2SO_4$ .
- 24. Find the formula mass for the following:  $Ca(NO_3)_2$ .
- 25. Find the formula mass for the following:  $PO_4^{3-}$ .
- 26. Find the formula mass for the following: MgCl<sub>2</sub>.
- 27. Find the formula mass for the following: Na<sub>2</sub>SO<sub>3</sub>.
- 28. Find the formula mass for the following:  $HCIO_3$ .

- 29. Find the formula mass for the following:  $MnO_4^-$ .
- 30. Find the formula mass for the following:  $C_2H_6O$ .
- 31. Find the molar mass for the following:  $Al_2S_3$ .
- 32. Find the molar mass for the following: NaNO<sub>3</sub>.
- 33. Find the molar mass for the following: Ba(OH)<sub>2</sub>.
- 34. Find the molar mass for the following:  $K_2SO_4$ .
- 35. Find the molar mass for the following:  $(NH_4)_2CrO_4$ .
- 36. Determine the formula mass of the following: calcium acetate,  $Ca(CH_3COO)_2$ .
- 37. Determine the molar mass of the following: glucose,  $C_6H_{12}O_6$ .
- 38. Determine the molar mass of the following: calcium acetate,  $Ca(CH_3COO)_2$ .
- 39. Determine the formula mass of the following: the ammonium ion,  $NH_4^+$ .
- 40. Determine the molar mass of the following: the chlorate ion,  $ClO_3^-$ .
- 41. Determine the molar mass of XeF<sub>4</sub>.
- 42. Determine the molar mass of  $C_{12}H_{42}O_6$ .
- 43. Determine the molar mass of  $Hg_2I_2$ .
- 44. Determine the molar mass of CuCN.
- 45. Determine the formula mass of the following: the ammonium ion,  $NH_4^+$ .
- 46. Determine the formula mass of the following: the chlorate ion,  $ClO_3^-$ .

#### Section: Formulas and Percentage Composition

- Calculate the percentage composition of lead (II) chloride, PbCl<sub>2</sub>.
- 48. Calculate the percentage composition of barium nitrate, Ba(NO<sub>3</sub>)<sub>2</sub>.
- 49. Find the mass percentage of water in  $ZnSO_4 \cdot 7H_2O$ .

- 50. a. Magnesium hydroxide is 54.87% oxygen by mass. How many grams of oxygen are in 175 g of the compound?
  - b. How many moles of oxygen is this?
- 51. Calculate the percent composition of sodium nitrate, NaNO<sub>3</sub>.
- 52. Calculate the percent composition of silver sulfate,  $Ag_2SO_4$ .
- 53. What is the mass percentage of water in the hydrate  $CuSO_4 \cdot 5H_2O$ ?
- 54. a. Zinc chloride, ZnCl<sub>2</sub> is 52.02% chlorine by mass. What mass of chlorine is contained in 80.3 g of ZnCl<sub>2</sub>?

b. How many moles of Cl is this?

- 55. A compound is found to contain 63.52% iron and 36.48% sulfur. Find its empirical formula.
- 56. Determine the formula mass and molar mass of ammonium carbonate,  $(NH_4)_2CO_3$ .
  - a. The formula mass is \_\_\_\_\_?
  - b. The molar mass is \_\_\_\_\_?
- 57. Calculate the percent composition of  $(NH_4)_2CO_3$ .
- 58. A compound is found to contain 36.48% Na, 25.41% S, and 38.11% O. Find its empirical formula.
- 59. Calculate the percent composition of sodium chloride, NaCl.
- 60. Calculate the percent composition of silver nitrate, AgNO<sub>3</sub>.
- 61. Calculate the percent composition of magnesium hydroxide, Mg(OH)<sub>2</sub>.
- 62. What is the mass percentage of water in the hydrate  $CuSO_4 \cdot 5H_2O$ ?
- 63. Determine the percent composition for NaClO.
- 64. Determine the percent composition for  $H_2SO_3$ .
- 65. Determine the percent composition for  $C_2H_5COOH$ .
- 66. Determine the percent composition for  $BeCl_2$ .

- 67. a. A compound is found to contain 54.5% carbon, 9.1% hydrogen, and 36.4% oxygen Determine the simplest formula.
  - b. The molar mass of a compound is 88.1 g. What is the molecular formula if the simplest formula is  $C_2H_4O$ ?
- 68. Find the empirical formula of a compound found to contain 26.56% potassium, 35.41% chromium, and the remainder oxygen.
- 69. Analysis of 20.0 g of a compound containing only calcium and bromine indicates that 4.00 g of calcium are present. What is the empirical formula of the compound formed?
- 70. A compound is analyzed and found to contain 36.70% potassium, 33.27% chlorine, and 30.03% oxygen. What is the empirical formula of the compound?
- 71. Determine the empirical formula of the compound that contains 17.15% carbon, 1.44% hydrogen, and 81.41% fluorine.
- 72. A 60.00 g sample of tetraethyl-lead, a gasoline additive, is found to contain 38.43 g lead, 17.83 g carbon, and 3.74 g hydrogen. Find its empirical formula.
- 73. A 100.00 g sample of an unidentified compound contains 29.84 g sodium, 67.49 g chromium, and 72.67 g oxygen. What is the compound's empirical formula?
- 74. A compound is found to contain 53.70% iron and 46.30% sulfur. Find its empirical formula.
- 75. Analysis of a compound indicates that it contains 1.04 g K, 0.70 g Cr, and 0.86 g O. Find its empirical formula.
- 76. If 4.04 g of N combine with 11.46 g of O to produce a compound with the formula mass of 108.0 amu, what is the molecular formula of this compound?
- 77. Determine the empirical formula of a compound containing 63.50% silver, 8.25% nitrogen, and the remainder oxygen.
- Determine the empirical formula of a compound found to contain 52.11% carbon, 13.14% hydrogen, and 34.75% oxygen.

- 79. Chemical analysis of citric acid shows that it contains 37.51% C, 4.20% H, 58.29% O. What is its empirical formula?
- 80. A 175.0 g sample of a compound contains 56.15 g C, 9.43 g H, 74.81 g O, 13.11 g N, and 21.49 g Na. What is its empirical formula?
- 81. In the laboratory, a sample of pure nickel was placed in a clean, dry, weighed crucible. The crucible was heated so that the nickel would react with the oxygen in the air. After the reaction appeared complete, the crucible was allowed to cool and the mass was determined. The crucible was reheated and allowed to cool. Its mass was then determined again to be certain that the reaction was complete. The following data were collected: Mass of crucible = 30.02 g

Mass of nickel and crucible = 31.07 g

Mass of nickel oxide and crucible = 31.36 g Determine the following information based

on the data given above:

Mass of nickel =

Mass of nickel oxide =

Mass of oxygen =

Based on your calculations, what is the empirical formula for the nickel oxide?

- 82. Determine the molecular formula of the compound with an empirical formula of CH and a formula mass of 78.110 amu.
- 83. A sample compound with a formula mass of 34.00 amu is found to consist of 0.44 g H and 6.92 g O. Find its molecular formula.
- 84. The empirical formula for trichloroisocyanuric acid, the active ingredient in many household bleaches, is OCNCI. The molar mass of this compound is 232.41 g/mol. What is the molecular formula of trichloroisocyanuric acid?
- 85. Determine the molecular formula of a compound with an empirical formula of  $NH_2$  and a formula mass of 32.06 amu.
- 86. The molar mass of a compound is 92 g/mol. Analysis of a sample of the compound indicates that it contains 0.606 g N and 1.390 g O. Find its molecular formula.

- 87. What is the molecular formula of the molecule that has an empirical formula of  $CH_2O$  and a molar mass of 120.12 g/mol?
- 88. A compound with a formula mass of 42.08 amu is found to be 85.64% carbon and 14.36% hydrogen by mass. Find its molecular formula.

## **Stoichiometry**

## **Section: Calculating Quantities in Reactions**

1. A seashell, composed largely of calcium carbonate, is placed in a solution of HCl. As a result, 1500 mL of dry  $CO_2$  gas at STP is produced. The other products are  $CaCl_2$  and  $H_2O$ .

Based on this information, how many grams of  $CaCO_3$  are consumed in the reaction?

2. Acid precipitation is the term generally used to describe rain or snow that is more acidic than normal. One cause of acid precipitation is the formation of sulfuric and nitric acids from various sulfur and nitrogen oxides produced in volcanic eruptions, forest fires, and thunderstorms. In a typical volcanic eruption, for example,  $3.50 \times 10^8$  kg of SO<sub>2</sub> may be produced. If this amount of SO<sub>2</sub> were converted to H<sub>2</sub>SO<sub>4</sub> according to the two-step process given below, how many kilograms of H<sub>2</sub>SO<sub>4</sub> would be produced from such an eruption?

$$SO_2 + \frac{1}{2}O_2 \longrightarrow SO_3$$
$$SO_3 + H_2O \longrightarrow H_2SO_4$$

- 3. Solid iron(III) hydroxide decomposes to produce iron(III) oxide and water vapor. If 0.750 L of water vapor is produced at STP,
  - a. How many grams of iron(III) hydroxide were used?
  - b. How many grams of iron(III) oxide are produced?
- 4. Balance the following chemical equation.

 $Mg(s) + O_2(g) \longrightarrow MgO(s)$ 

Then, based on the quantity of reactant or product given, determine the corresponding quantities of the specified reactants or products, assuming that the system is at STP.

- a. How many moles of MgO are produced from 22.4 L  $O_2$ ?
- b. How many moles of MgO are produced from 11.2 L O<sub>2</sub>?
- c. How many moles of MgO are produced from 1.40 L  $O_2$ ?
- 5. Assume that 8.50 L of I<sub>2</sub> are produced using the following reaction that takes place at STP:  $KI(aq) + Cl_2(g) \longrightarrow KCl(aq) + I_2(g)$ Balance the equation before beginning your
  - calculations.
  - a. How many moles of  $\mathrm{I}_2$  are produced?
  - b. How many moles of KI were used?
  - c. How many grams of KI were used?
- 6. Suppose that 650 mL of hydrogen gas are produced through a replacement reaction involving solid iron and sulfuric acid, H<sub>2</sub>SO<sub>4</sub>, at STP. How many grams of iron(II) sulfate are also produced?

## Section: Limiting Reactants and Percentage Yield

- Methanol, CH<sub>3</sub>OH, is made by causing carbon monoxide and hydrogen gases to react at high temperature and pressure. If 450 mL of CO and 825 mL of H<sub>2</sub> are mixed,
  - a. Which reactant is present in excess?
  - b. How much of that reactant remains after the reaction?
  - c. What volume of CH<sub>3</sub>OH is produced, assuming the same pressure?

## **Causes of Change**

## **Section: Using Enthalpy**

- 1. When 1 mol of methane is burned at constant pressure, -890 kJ/mol of energy is released as heat. If a 3.2 g sample of methane is burned at constant pressure, what will be the value of  $\Delta H$ ? (Hint: Convert the grams of methane to moles. Also make sure your answer has the correct sign for an exothermic process.)
- How much energy is needed to raise the temperature of a 55 g sample of aluminum from 22.4°C to 94.6°C? The specific heat of aluminum is 0.897 J/(g•K).

3. 3500 J of energy are added to a 28.2 g sample of iron at 20°C. What is the final temperature of the iron in kelvins? The specific heat of iron is 0.449 J/(g•K).

## **Section: Changes in Enthalpy During Reactions**

- 4. The combustion of methane gas,  $CH_4$ , forms  $CO_2(g) + H_2O(l)$ . Calculate the energy as heat produced by burning 1 mol of the methane gas.
- 5. Calculate  $\Delta H$  for the following reaction:  $2N_2(g) + 5O_2(g) \longrightarrow 2N_2O_5(g)$

Use the following data in your calculation:

$$H_2(g) + \frac{1}{2}O_2(g) \longrightarrow H_2O(l)$$
$$\Delta H_f^0 = -285.8 \text{ kJ/mol}$$

$$\begin{split} \mathrm{N}_2\mathrm{O}_5(g) + \mathrm{H}_2\mathrm{O}(l) &\longrightarrow 2\mathrm{NHO}_3(l)\\ \Delta H &= -76.6 \text{ kJ/mol}\\ \frac{1}{2}\mathrm{N}_2(g) + \frac{3}{2}\mathrm{O}_2(g) + \frac{1}{2}\mathrm{H}_2(g) \longrightarrow \mathrm{HNO}_3(l)\\ \Delta H_f^0 &= -174.1 \text{ kJ/mol} \end{split}$$

6. Calculate the enthalpy of formation of butane,  $C_4H_{10}$ , using the following balanced chemical equation and information. Write out the solution according to Hess's law.

$$C(s) + O_{2}(g) \longrightarrow CO_{2}(g)$$
  

$$\Delta H_{f}^{0} = -393.5 \text{ kJ/mol}$$
  

$$H_{2}(g) + \frac{1}{2}O_{2}(g) \longrightarrow H_{2}O(l)$$
  

$$\Delta H_{f}^{0} = -285.8 \text{ kJ/mol}$$
  

$$4CO_{2}(g) + 5H_{2}O(l) \longrightarrow C_{4}H_{10}(g) + \frac{13}{2}O_{2}(g)$$
  

$$\Delta H = 2877.6 \text{ kJ/mol}$$

- 7. Calculate the enthalpy of combustion of 1 mol of nitrogen, N<sub>2</sub>, to form NO<sub>2</sub>.
- 8. Calculate the enthalpy of formation for 1 mol sulfur dioxide,  $SO_2$ , from its elements, sulfur and oxygen. Use the balanced chemical equation and the following information.

$$S(s) + \frac{3}{2}O_2(g) \longrightarrow SO_3(g)$$
$$\Delta H = -395.2 \text{ kJ/mol}$$
$$2SO_2(g) + O_2(g) \longrightarrow 2SO_3(g)$$
$$\Delta H = -198.2 \text{ kJ/mol}$$

## **APPENDIX D**

- 9. Use enthalpy data given after the question to calculate the enthalpy of reaction for each of the following. Solve each by combining the known thermochemical equations.
  - a.  $CaCO_3(s) \rightarrow CaO(s) + CO_2(g)$  **Given:**   $2CaCO_3(s) \rightarrow 2Ca(s) + 2C(s) + 3O_2(g)$   $\Delta H = 2413.8 \text{ kJ/mol}$   $2Ca(s) + O_2(g) \rightarrow 2CaO(s)$   $\Delta H = -1269.8 \text{ kJ/mol}$   $C(s) + O_2(g) \rightarrow CO_2(g)$  $\Delta H = -393.51 \text{ kJ/mol}$
  - b.  $Ca(OH)_2(s) \longrightarrow CaO(s) + H_2O(g)$  **Given:**   $Ca(OH)_2(s) \longrightarrow Ca(s) + O_2(g) + H_2(g)$   $\Delta H = 983.2 \text{ kJ/mol}$   $2Ca(s) + O_2(g) \longrightarrow 2CaO(s)$  $\Delta H = -1269.8 \text{ kJ/mol}$

 $2H_2(g) + O_2(g) \longrightarrow 2H_2O(g)$ 

- $\Delta H = -483.6 \text{ kJ/mol}$ c. Fe<sub>2</sub>O<sub>3</sub>(s) + 3CO(g)  $\longrightarrow$  2Fe(s) + 3CO<sub>2</sub>(g) **Given:** 2Fe<sub>2</sub>O<sub>3</sub>(s)  $\longrightarrow$  4Fe(s) + 3O<sub>2</sub>(g)  $\Delta H = 1651 \text{ kJ/mol}$ CO(g)  $\longrightarrow$  C(s) +  $\frac{1}{2}$ O<sub>2</sub>(g)  $\Delta H = 110.5 \text{ kJ/mol}$ C(s) + O<sub>2</sub>(g)  $\longrightarrow$  CO<sub>2</sub>(g)  $\Delta H = -393.5 \text{ kJ/mol}$
- 10. Calculate the enthalpies for reactions in which ethane,  $C_6H_6$ , are the respective reactants and  $CO_2(g)$  and  $H_2O(l)$  are the products in each. Solve each by combining the known thermochemical equations using the  $\Delta H$  values given below. Verify the result by using the general equation for finding enthalpies of reaction from enthalpies of formation.

a. 
$$C_2H_6(g) + O_2(g) \rightarrow$$
  
**Given:**  
 $C_2H_6(g) \rightarrow 2C(s) + 3H_2(g)$   
 $\Delta H = 83.8 \text{ kJ/mol}$   
 $C(s) + O_2(g) \rightarrow CO_2(g)$   
 $\Delta H = -393.5 \text{ kJ/mol}$   
 $H_2(g) + \frac{1}{2}O_2(g) \rightarrow H_2O(l)$   
 $\Delta H = -285.8 \text{ kJ/mol}$ 

- b.  $C_6H_6(g) + O_2(g) \rightarrow$  **Given:**   $C_6H_6(l) \rightarrow 6C(s) + 3H_2(g)$   $\Delta H = -49.08 \text{ kJ/mol}$   $C(s) + O_2(g) \rightarrow CO_2(g)$   $\Delta H = -393.5 \text{ kJ/mol}$   $H_2(g) + \frac{1}{2}O_2(g) \rightarrow H_2O(l)$  $\Delta H = -285.8 \text{ kJ/mol}$
- 11. The enthalpy of formation of ethanol,  $C_2H_5OH$ , is -277 kJ/mol at 298.15 K. Calculate the enthalpy of combustion of one mole of ethanol from the information given below, assuming that the products are  $CO_2(g)$  and  $H_2O(l)$ .

$$C_{2}H_{5}OH(l) \longrightarrow 2C(s) + 3H_{2}(g) + \frac{1}{2}O_{2}(g)$$
  

$$\Delta H = -(-277 \text{ kJ/mol})$$
  

$$C(s) + O_{2}(g) \longrightarrow CO_{2}(g)$$
  

$$\Delta H = -393.5 \text{ kJ/mol}$$
  

$$H_{2}(g) + \frac{1}{2}O_{2}(g) \longrightarrow H_{2}O(l)$$
  

$$\Delta H = -285.8 \text{ kJ/mol}$$

12. The enthalpy of formation for sulfur dioxide gas is  $-0.2968 \text{ kJ/(mol} \cdot \text{K})$ . Calculate the amount of energy given off in kJ when 30 g of  $SO_2(g)$  is formed from its elements.

#### **Section: Order and Spontaneity**

- 13. Predict the sign of  $\Delta S$  for each of the following reactions:
  - a. the thermal decomposition of solid calcium carbonate

$$CaCO_3(s) \longrightarrow CaO(s) + CO_2(g)$$

b. the oxidation of  $SO_2$  in air

$$2\mathrm{SO}_2(g) + \mathrm{O}_2(g) \longrightarrow 2\mathrm{SO}_3(g)$$

14. Calculate the value of  $\Delta G$  for the reaction below, given the values of  $\Delta H$  and  $\Delta S$ . The temperature is 298 K.  $Cu_2S(s) + S(s) \longrightarrow 2CuS(s)$ 

$$\Delta H = -26.7 \text{ kJ/mol}$$

$$\Delta S = -0.0197 \text{ kJ/(mol} \cdot \text{K})$$

15. Will the reaction in item 14 be spontaneous at 298 K?

864 Appendix D

16. Predict whether the value of  $\Delta S$  for each of the following reactions will be greater than, less than, or equal to zero.

a. 
$$3H_2(g) + N_2(g) \rightarrow 2NH_3(g)$$
  
b.  $2Mg(s) + O_2(g) \rightarrow 2MgO(s)$   
c.  $C_6H_{12}O_6(s) + 6O_2(g) \rightarrow 6CO_2(g) + 6H_2O(g)$ 

d. 
$$\text{KNO}_3(s) \longrightarrow \text{K}^+(aq) + \text{NO}_3^-(aq)$$

17. Based on the following values, compute  $\Delta G$  values for each reaction and predict whether the reaction will occur spontaneously.

a. 
$$\Delta H = 125 \text{ kJ/mol}, T = 293 \text{ K}$$
  
 $\Delta S = 0.035 \text{ kJ/(mol} \cdot \text{K})$ 

- b.  $\Delta H = -85.2 \text{ kJ/mol}, T = 400 \text{ K},$  $\Delta S = 0.125 \text{ kJ/(mol} \cdot \text{K})$
- c.  $\Delta H = -275 \text{ kJ/mol}, T = 773 \text{ K},$  $\Delta S = 0.45 \text{ kJ/(mol} \cdot \text{K})$
- 18. The  $\Delta S$  for the reaction shown, at 298.15 K, is 0.003 kJ/(mol•K). Calculate the  $\Delta G$  for this reaction, and determine whether it will occur spontaneously at 298.15 K.

 $C(s) + O_2(g) \longrightarrow CO_2(g) + 393.51 \text{ kJ/mol}$ 

- 19. When graphite reacts with hydrogen at 300K,  $\Delta H$  is -74.8 kJ/mol and  $\Delta S$  is -0.0809 kJ/(mol•K). Will this reaction occur spontaneously?
- 20. The thermite reaction used in some welding applications has the following enthalpy and entropy changes at 298.15 K. Assuming  $\Delta S$ and  $\Delta H$  are constant, calculate  $\Delta G$  at 448 K. Fe<sub>2</sub>O<sub>3</sub>(*s*) + 2Al(*s*)  $\rightarrow$  2Fe(*s*) + Al<sub>2</sub>O<sub>3</sub>(*s*)  $\Delta H = -851.5$  kJ/mol  $\Delta S = -0.0385$  kJ/(mol•K)
- 21. Calculate the change in enthalpy for the following reaction.
  4FeO(s) + O<sub>2</sub>(g) → 2Fe<sub>2</sub>O<sub>3</sub>(s) Use the following enthalpy data.

$$FeO(s) \longrightarrow Fe(s) + \frac{1}{2}O_2(g)$$
$$\Delta H = 272 \text{ kJ/mol}$$
$$2Fe(s) + \frac{3}{2}O_2(g) \longrightarrow Fe_2O_3(g)$$

$$\Delta H = -824.2 \text{ kJ/mol}$$

# States of Matter and Intermolecular Forces

### **Section: Intermolecular Forces**

- 1. a. Which contains more molecules of water, 5.00 cm<sup>3</sup> of ice at 0.0°C or 5.00 cm<sup>3</sup> of liquid water at 0.0°C?
  - b. How many more molecules?

## GAS

## Section: Characteristics of Gases

- 1. Convert a pressure of 1.75 atm to kPa.
- 2. Convert the pressure of 1.75 atm to mm Hg.
- 3. Convert a pressure of 570 torr to atmospheres.
- 4. Convert a pressure of 570 torr to kPa.
- 5. A weather report gives a current atmospheric pressure reading of 745.8 mm Hg. Express this reading in atmospheres.
- 6. Convert the pressure of 745.8 mm Hg to torrs.
- 7. Convert the pressure of 745.8 mm Hg to kilopascals.
- 8. Convert a pressure of 151.98 kPa to pressure in standard atmospheres.
- 9. Convert a pressure of 456 torr to pressure in standard atmospheres.
- 10. Convert a pressure of 912 mm Hg to pressure in standard atmospheres.

#### **Section: The Gas Laws**

- 11. A balloon filled with helium gas has a volume of 500 mL at a pressure of 1 atm. The balloon is released and reaches an altitude of 6.5 km, where the pressure is 0.5 atm. Assuming that the temperature has remained the same, what volume does the gas occupy at this height?
- 12. A gas has a pressure of 1.26 atm and occupies a volume of 7.4 L. If the gas is compressed to a volume of 2.93 L, what will its pressure be, assuming constant temperature?
- 13. Divers know that the pressure exerted by the water increases about 100 kPa with every 10.2 m of depth. This means that at 10.2 m below

## **APPENDIX D**

the surface, the pressure is 201 kPa; at 20.4 m below the surface, the pressure is 301 kPa; and so forth. Given the volume of a balloon is 3.5 L at STP and that the temperature of the water remains the same, what is the volume 51 m below the water's surface?

- 14. The piston of an internal combustion engine compresses 450 mL of gas. The final pressure is 15 times greater than the initial pressure. What is the final volume of the gas, assuming constant temperature?
- 15. A helium-filled balloon contains 125 mL of gas at a pressure of 0.974 atm. What volume will the gas occupy at standard pressure?
- 16. A weather balloon with a volume of 1.375 L is released from Earth's surface at sea level. What volume will the balloon occupy at an altitude of 20.0 km, where the air pressure is 10 kPa?
- 17. A sample of helium gas has a volume of 200 mL at 0.96 atm. What pressure, in atm, is needed to reduce the volume at constant temperature to 50 mL?
- 18. A certain mass of oxygen was collected over water when potassium chlorate was decomposed by heating. The volume of the oxygen sample collected was 720 mL at 25°C and a barometric pressure of 755 torr. What would the volume of the oxygen be at STP? (Hint: First calculate the partial pressure of the oxygen. Then use the combined gas law.)
- 19. Use Boyle's law to solve for the missing value in the following:

 $P_1 = 350 \text{ torr}, V_1 = 200 \text{ mL}, P_2 = 700 \text{ torr}, V_2 = ?$ 

20. Use Boyle's law to solve for the missing value in the following:  $P_1 = 0.75$  atm,  $V_2 = 435$  mL,  $P_2 =$ 

0.48 atm, 
$$V_1 = ?$$

- 21. Use Boyle's law to solve for the missing value in the following:  $V_1 = 2.4 \times 10^5$  mL,  $P_2 = 180$  mm Hg,  $V_2 = 1.8 \times 10^3$  mL,  $P_1 = ?$
- 22. The pressure exerted on a 240 mL sample of hydrogen gas at constant temperature is

increased from 0.428 atm to 0.724 atm. What will the final volume of the sample be?

- 23. A flask containing 155 cm<sup>3</sup> of hydrogen was collected under a pressure of 22.5 kPa. What pressure would have been required for the volume of the gas to have been 90 cm<sup>3</sup>, assuming the same temperature?
- 24. A gas has a volume of  $V_1 = 450$  mL. If the temperature is held constant, what volume would the gas occupy if the pressure  $P_2 = 2P_1$ ?
- 25. What volume would the gas occupy if the pressure  $P_2 = 0.25P_1$ ?
- 26. A sample of oxygen that occupies  $1.00 \times 10^6$  mL at 575 mm Hg is subjected to a pressure of 1.25 atm. What will the final volume of the sample be if the temperature is held constant?
- 27. A helium-filled balloon has a volume of 2.75 L at 20°C. The volume of the balloon decreases to 2.46 L after it is placed outside on a cold day.

a. What is the outside temperature in K?

b. What is the outside temperature in °C?

- 28. A gas at 65°C occupies 4.22 L. At what Celsius temperature will the volume be 3.87 L, assuming the same pressure?
- 29. A certain quantity of gas has a volume of 0.75 L at 298 K. At what temperature, in degrees Celsius, would this quantity of gas be reduced to 0.50 L, assuming constant pressure?
- 30. A balloon filled with oxygen gas occupies a volume of 5.5 L at 25°C. What volume will the gas occupy at 100°C?
- 31. A sample of nitrogen gas is contained in a piston with a freely moving cylinder. At 0°C, the volume of the gas is 375 mL. To what temperature must the gas be heated to occupy a volume of 500 mL?
- 32. Use Charles's law to solve for the missing value in the following:
  V<sub>1</sub> = 80 mL, T<sub>1</sub> = 27°C, T<sub>2</sub> = 77°C,
  V<sub>2</sub> = ?

$$T_2 = ?$$

33. Use Charles's law to solve for the missing value in the following:  $V_1 = 125 \text{ L}, V_2 = 85 \text{ L}, T_2 = 127^{\circ}\text{C}, T_1 = ?$  34. Use Charles's law to solve for the missing value in the following:

$$T_1 = -33$$
 °C,  $V_2 = 54$  mL,  $T_2 = 160$  °C  
 $V_1 = ?$ 

- 35. A sample of air has a volume of 140 mL at 67°C. At what temperature will its volume be 50 mL at constant pressure?
- 36. At standard temperature, a gas has a volume of 275 mL. The temperature is then increased to 130°C, and the pressure is held constant. What is the new volume?
- 37. An aerosol can contains gases under a pressure of 4.5 atm at 20°C. If the can is left on a hot sandy beach, the pressure of the gases increases to 4.8 atm. What is the Celsius temperature on the beach?
- 38. Before a trip from New York to Boston, the pressure in an automobile tire is 1.8 atm at 293 K. At the end of the trip, the pressure gauge reads 1.9 atm. What is the new Celsius temperature of the air inside the tire? (Assume tires with constant volume.)
- 39. At 120°C, the pressure of a sample of nitrogen is 1.07 atm. What will the pressure be at 205°C, assuming constant volume?
- 40. A sample of helium gas has a pressure of 1.2 atm at 22°C. At what Celsius temperature will the helium reach a pressure of 2 atm?
- 41. An empty aerosol-spray can at room temperature (20°C) is thrown into an incinerator where the temperature reaches 500°C. If the gas inside the empty container was initially at a pressure of 1.0 atm, what pressure did it reach inside the incinerator? Assume the gas was at constant volume and the can did not explode.
- 42. The temperature within an automobile tire at the beginning of a long trip is 25°C. At the conclusion of the trip, the tire has a pressure of 1.8 atm. What is the final Celsius temperature within the tire if its original pressure was 1.75 atm?
- 43. A sample of gas in a closed container at a temperature of 100°C and a pressure of 3.0 atm is heated to 300°C. What pressure does the gas exert at the higher temperature?

- 44. A sample of hydrogen at 47°C exerts a pressure of 0.329 atm. The gas is heated to 77°C at constant volume. What will its new pressure be?
- 45. To what temperature must a sample of nitrogen at 27°C and 0.625 atm be taken so that its pressure becomes 1.125 atm at constant volume?
- 46. The pressure on a gas at −73°C is doubled, but its volume is held constant. What will the final temperature be in degrees Celsius?

### **Section: Molecular Composition of Gases**

- 47. Quantitatively compare the rates of effusion for the following pairs of gases at the same temperature and pressure.a. Hydrogen and nitrogenb. Fluorine and chlorine
- 48. Some hydrogen gas is collected over water at 20°C. The levels of water inside and outside the gas-collection bottle are the same. The partial pressure of hydrogen is 742.5 torr. What is the barometric pressure at the time the gas is collected?
- 49. What is the volume, in liters, of 0.100 g of  $C_2H_2F_4$  vapor at 0.928 atm and 22.3°C?
- 50. What is the molar mass of a 1.25 g sample of gas that occupies a volume of 1.00 L at a pressure of 0.961 atm and a temperature of 27.0°C?
- 51. What pressure, in atmospheres, is exerted by 0.325 mol of hydrogen gas in a 4.08 L container at  $35^{\circ}$ C?
- 52. A gas sample occupies 8.77 L at 20.0°C. What is the pressure, in atmospheres, given that there are 1.45 mol of gas in the sample?
- 53. A 2.07 L cylinder contains 2.88 mol of helium gas at 22°C. What is the pressure in atmospheres of the gas in the cylinder?
- 54. A tank of hydrogen gas has a volume of 22.9 L and holds 14.0 mol of the gas at 12°C. What is the reading on the pressure gauge in atmospheres?
- 55. A sample that contains 4.38 mol of a gas at 250.0 K has a pressure of 0.857 atm. What is the volume?

## **APPENDIX D**

- 56. How many liters are occupied by 0.909 mol of nitrogen at 125°C and 0.901 atm pressure?
- 57. A reaction yields  $0.00856 \text{ mol of } O_2$  gas. What volume in mL will the gas occupy if it is collected at  $43.0^{\circ}$ C and 0.926 atm pressure?
- 58. A researcher collects 0.00909 mol of an unknown gas by water displacement at a temperature of 16.0°C and 0.873 atm pressure (after the partial pressure of water vapor has been subtracted). What volume of gas in mL does the researcher have?
- 59. How many grams of carbon dioxide gas are there in a 45.1 L container at 34.0°C and 1.04 atm?
- 60. What is the mass, in grams, of oxygen gas in a 12.5 L container at 45.0°C and 7.22 atm?
- 61. A sample of carbon dioxide with a mass of 0.30 g was placed in a 250 mL container at 400.0 K. What is the pressure exerted by the gas?
- 62. What mass of ethene gas,  $C_2H_4$ , is contained in a 15.0 L tank that has a pressure of 4.40 atm at a temperature of 305 K?
- 63. NH<sub>3</sub> gas is pumped into the reservoir of a refrigeration unit at a pressure of 4.45 atm. The capacity of the reservoir is 19.4 L. The temperature is 24.0°C. What is the mass of the gas in g?
- 64. What is the molar mass of a gas if 0.427 g of the gas occupies a volume of 125 mL at 20.0°C and 0.980 atm?
- 65. What is the density of a sample of ammonia gas, NH<sub>3</sub>, if the pressure is 0.928 atm and the temperature is 63.0°C?
- 66. The density of a gas was found to be 2.0 g/L at 1.50 atm and 27.0°C. What is the molar mass of the gas?
- 67. What is the density of argon gas, Ar, at a pressure of 551 torr and a temperature of 25.0°C?
- 68. A chemist determines the mass of a sample of gas to be 3.17 g. Its volume is 942 mL at a temperature of 14.0°C and a pressure of 1.09 atm. What is the molar mass of the gas?
- 69. The density of dry air at sea level (1 atm) is

1.225 g/L at 15.0°C. What is the average molar mass of the air?

70. How many liters of gaseous carbon monoxide at 27.0°C and 0.247 atm can be produced from the burning of 65.5 g of carbon according to the following equation?  $2C(s) + O_2(g) \rightarrow 2CO(g)$ 

71. Calculate the pressure, in atmospheres, exerted by each of the following.
a. 2.50 L of HF containing 1.35 mol at 320 K
b. 4.75 L of NO<sub>2</sub> containing 0.860 mol at 300 K
c. 750 mL of CO<sub>2</sub> containing 2.15 mol at 57.0°C

- 72. Calculate the volume, in liters, occupied by each of the following.
  a. 2.00 mol of H<sub>2</sub> at 300.0 K and 1.25 atm
  b. 0.425 mol of NH<sub>3</sub> at 37.0°C and 0.724 atm
  c. 4.00 g of O<sub>2</sub> at 57.0°C and 0.888 atm
- 73. Determine the number of moles of gas contained in each of the following.
  a. 1.25 L at 250 K and 1.06 atm
  b. 0.800 L at 27.0°C and 0.925 atm
  c. 750 mL at -50.0°C and 0.921 atm
- 74. Find the mass of each of the following.
  a. 5.60 L of O<sub>2</sub> at 1.75 atm and 250 K
  b. 3.50 L of NH<sub>3</sub> at 0.921 atm and 27.0°C
  c. 0.125 mL of SO<sub>2</sub> at 0.822 atm and -53.0°C
- 75. Find the molar mass of each gas measured at the specified conditions.a. 0.650 g occupying 1.12 L at 280 K and 1.14 atm
  - b. 1.05 g occupying 2.35 L at 37.0°C and 0.840 atm
  - c. 0.432 g occupying 750 mL at –23.0°C and 1.03 atm
- 76. If the density of an unknown gas is 3.20 g/L at −18.0°C and 2.17 atm, what is the molar mass of this gas?
- 77. One method of estimation the temperature of the center of the sun is based on the assumption that the center consists of gases that have an average molar mass of 2.00 g/mol. If the density of the center of the sun is  $1.40 \text{ g/cm}^3$  at a pressure of  $1.30 \times 10^9$  atm, calculate the temperature in degrees Celsius.

- 78. Three of the primary components of air are carbon dioxide, nitrogen, and oxygen. In a sample containing a mixture of only these gases at exactly one atmosphere pressure, the partial pressures of carbon dioxide and nitrogen are given as  $P_{\rm CO_2} = 0.285$  torr and  $P_{\rm N_2} = 593.525$  torr. What is the partial pressure of oxygen?
- 79. Determine the partial pressure of oxygen collected by water displacement if the water temperature is 20.0°C and the total pressure of the gases in the collection bottle is 730 torr.  $P_{\rm H_2O}$  at 20.0°C is equal to 17.5 torr.
- 80. A sample of hydrogen effuses through a porous container about 9.00 times faster than an unknown gas. Estimate the molar mass of the unknown gas.
- 81. Compare the rate of effusion of carbon dioxide with that if hydrogen chloride at the same temperature and pressure.
- 82. If a molecule of neon gas travels at an average of 400 m/s at a given temperature, estimate the average speed of a molecule of butane gas,  $C_4H_{10}$ , at the same temperature.
- 83. Nitrogen effused through a pinhole 1.7 times as fast as another gaseous element at the same conditions. Estimate the other element's molar mass.
- 84. Determine the molecular mass ratio of two gases whose rates of diffusion have a ratio of 16.0:1.
- 85. Estimate the molar mass of a gas that effuses at 1.60 times the effusion rate of carbon dioxide.
- 86. List the following gases in order of increasing average molecular velocity at 25°C: H<sub>2</sub>O, He, HCl, BrF, and NO<sub>2</sub>.
- 87. What is the ratio of the average velocity of hydrogen molecules to that of neon atoms at the same temperature and pressure?
- 88. At a certain temperature and pressure, chlorine molecules have an average velocity of 0.0380 m/s. What is the average velocity of sulfur dioxide molecules under the same conditions?

- 89. A sample of helium effuses through a porous container 6.50 times faster than does unknown gas X. What is the molar mass of the unknown gas?
- 90. How many liters of H<sub>2</sub> gas at STP can be produced by the reaction of 4.60 g of Na and excess water, according to the following equation?  $2Na(s) + 2H_2O(l) \longrightarrow H_2(g) + 2NaOH(aq)$
- 91. How many grams of Na are needed to react with  $H_2O$  to liberate 400 mL  $H_2$  gas at STP?
- 92. What volume of oxygen gas in liters can be collected at 0.987 atm pressure and 25.0°C when 30.6 g of KClO<sub>3</sub> decompose by heating, according to the following equation?

 $2\text{KClO}_3(s) \xrightarrow{\Delta} 2\text{KCl}(s) + 3\text{O}_2(g)$ 

- 93. What mass of sulfur must be used to produce 12.6 L of gaseous sulfur dioxide at STP according to the following equation?  $S_8(s) + 8O_2(g) \rightarrow 8SO_2(g)$
- 94. How many grams of water can be produced from the complete reaction of 3.44 L of oxygen gas, at STP, with hydrogen gas?
- 95. Aluminum granules are a component of some drain cleaners because they react with sodium hydroxide to release both energy and gas bubbles, which help clear the drain clog. The reaction is

 $2\text{NaOH}(aq) + 2\text{Al}(s) + 6\text{H}_2\text{O}(l) \longrightarrow$  $2\text{NaAl}(\text{OH})_4(aq) + 3\text{H}_2(g)$ 

What mass of aluminum would be needed to produce 4.00 L of hydrogen gas at STP?

- 96. What volume of chlorine gas at 38.0°C and 1.63 atm is needed to react completely with 10.4 g of sodium to form NaCl?
- 97. Air bags in cars are inflated by the sudden decomposition of sodium azide, NaN<sub>3</sub>, by the following reaction.
  2NaN<sub>3</sub>(s) → 3N<sub>2</sub>(g) + 2Na(s)
  What volume of N<sub>2</sub> gas, measured at 1.30 atm and 87.0°C, would be produced by the reaction of 70.0 g of NaN<sub>3</sub>?
- 98. Assume that 5.60 L of H<sub>2</sub> at STP react with CuO according to the following equation:  $CuO(s) + H_2(g) \longrightarrow Cu(s) + H_2O(g)$ How many moles of H<sub>2</sub> react?

## **APPENDIX D**

- 99. A modified Haber process for making ammonia is conducted at 550°C and 250 atm. If 10.0 kg of nitrogen (the limiting reactant) is used and the process goes to completion, what volume of ammonia is produced?
- 100. When liquid nitroglycerin,  $C_3H_5(NO_3)_3$ , explodes, the products are carbon dioxide, nitrogen, oxygen, and water vapor. If 500.0 g of nitroglycerin explode at STP, what is the total volume, at STP, for all the gases produced?
- 101. The principal source of sulfur on Earth is deposits of free sulfur occurring mainly in volcanically active regions. The sulfur was initially formed by the reaction between the two volcanic vapors SO<sub>2</sub> and H<sub>2</sub>S to form H<sub>2</sub>O(*l*) and S<sub>8</sub>(*s*). What volume of SO<sub>2</sub>, at 0.961 atm and 22.0°C, was needed to form a sulfur deposit of  $4.50 \times 10^5$  kg on the slopes of a volcano in Hawaii?
- 102. What volume of H<sub>2</sub>S, at 0.961 atm and 22.0°C, was needed to form a sulfur deposit of  $4.50 \times 10^5$  kg on the slopes of a volcano in Hawaii?
- 103. A 3.25 g sample of solid calcium carbide,  $CaC_2$ , reacted with water to produce acetylene gas,  $C_2H_2$ , and aqueous calcium hydroxide. If the acetylene was collected over water at 17.0°C and 0.974 atm, how many milliliters of acetylene were produced?
- 104. Assume that 13.5 g of Al react with HCl according to the following equation, at STP: Al(s) + HCl(aq)  $\rightarrow$  AlCl<sub>3</sub>(aq) + H<sub>2</sub>(g) Remember to balance the equation first. a. How many moles of Al react?
  - b. How many moles of H<sub>2</sub> are produced?
  - c. How many liters of H<sub>2</sub> at STP are produced?

## **Solutions**

#### **Section: Concentration and Molarity**

- 1. What is the molarity of a 2.000 L solution that is made from 14.60 g of NaCl?
- 2. What is the molarity of a HCl solution that contains 10.0 g of HCl in 250 mL of solution?
- 3. How many moles of NaCl are in 1.25 L of 0.330 M NaCl?

- 4. What is the molarity of a solution composed of 6.250 g of HCl in 0.3000 L of solution?
- 5. 5.00 grams of sugar,  $C_{12}H_{22}O_{11}$ , are dissolved in water to make 1.00 L of solution. What is the concentration of this solution expressed as molarity?
- 6. Suppose you wanted to dissolve 40.0 g NaOH in enough  $H_2O$  to make 6.00 L of solution. You want to calculate the molarity, M, of the resulting solution.

a. What is the molar mass of NaOH?

b. What is the molarity of this solution?

- 7. What is the molarity of a solution of 14.0 g of NH<sub>4</sub>Br in enough H<sub>2</sub>O to make 150 mL of solution?
- 8. Suppose you wanted to produce 1.00 L of a 3.50 M solution of  $H_2SO_4$ . How many grams of solute are needed to make this solution?
- 9. How many grams of solute are needed to make 2.50 L of a 1.75 M solution of Ba(NO<sub>3</sub>)<sub>2</sub>?
- 10. How many moles of NaOH are contained in 65.0 mL of a 2.20 M solution of NaOH in  $H_2O$ ?
- 11. A solution is made by dissolving 26.42 g of  $(NH_4)_2SO_4$  in enough  $H_2O$  to make 50.00 mL of solution.

a. What is the molar mass of (NH<sub>4</sub>)<sub>2</sub>SO<sub>4</sub>?b. What is the molarity of this solution?

- 12. Suppose you wanted to find out how many milliliters of 1.0 M AgNO<sub>3</sub> are needed to provide 168.88 of pure AgNO<sub>3</sub>.a. What is the molar mass of AgNO<sub>3</sub>?b. How many mL of solution are needed?
- 13. Na<sub>2</sub>SO<sub>4</sub> is dissolved in water to make 450 mL of a 0.250 M solution.

a. What is the molar mass of  $Na_2SO_4$ ?

b. How many moles of Na<sub>2</sub>SO<sub>4</sub> are needed?

- 14. Citric acid is one component of some soft drinks. Suppose that a 2.00 L solution is made from 150 mg of citric acid,  $C_6H_8O_7$ .
  - a. What is the molar mass of  $C_6H_8O_7$ ?
  - b. What is the molarity of citric acid in the solution?

- 15. Suppose you wanted to know how many grams of KCl would be left if 350 mL of a 6.0 M KCl solution were evaporated to dryness.a. What is the molar mass of KCl?b. How many grams of KCl would remain?
- 16. Sodium metal reacts violently with water to form NaOH and release hydrogen gas. Suppose that 10.0 g of Na reacts completely with 1.00 L of water, and the final volume of the system is 1.00 L.

 $2Na(s) + 2H_2O(l) \longrightarrow 2NaOH(aq) + H_2(g)$ 

- a. What is the molar mass of NaOH?
- b. What is the molarity, M, of the NaOH solution formed by the reaction?

#### **Section: Physical Properties of Solutions**

17. Given 0.01 *m* aqueous solutions of each of the following, arrange the solutions in order of increasing change in the freezing point of the solution.

a. NaI

- b. CaCl<sub>2</sub>
- c. K<sub>3</sub>PO<sub>4</sub>

d. C<sub>6</sub>H<sub>12</sub>O<sub>6</sub> (glucose)

## **Chemical Equilibrium**

#### Section: Systems at Equilibrium

- 1. At equilibrium a mixture of N<sub>2</sub>, H<sub>2</sub>, NH<sub>3</sub> gas at 500°C is determined to consist of 0.602 mol/L of N<sub>2</sub>, 0.420 mol/L of H<sub>2</sub>, and 0.113 mol/L of NH<sub>3</sub>. What is the equilibrium constant for the reaction N<sub>2</sub>(g) + 3H<sub>2</sub>(g)  $\rightleftharpoons$ 2NH<sub>3</sub>(g) at this temperature?
- 2. The reaction  $AB_2C(g) \rightleftharpoons B_2(g) + AC(g)$ reached equilibrium at 900 K in a 5.00 L vessel. At equilibrium 0.0840 mol of  $AB_2C$ , 0.0350 mol of  $B_2$ , and 0.0590 mol of AC were detected. What is the equilibrium constant at this temperature for this system?
- 3. At equilibrium at 1.0 L vessel contains 20.00 mol of H<sub>2</sub>, 18.00 mol of CO<sub>2</sub>, 12.00 mol of H<sub>2</sub>O, and 5.900 mol of CO at 427 °C. What is the value of  $K_{eq}$  at this temperature for the following reaction?

$$\operatorname{CO}_2(g) + \operatorname{H}_2(g) \rightleftharpoons \operatorname{CO}(g) + \operatorname{H}_2\operatorname{O}(g)$$

- 4. A reaction between gaseous sulfur dioxide and oxygen gas to produce gaseous sulfur trioxide takes place at 600°C. At that temperature, the concentration of SO<sub>2</sub> is found to be 1.50 mol/L, the concentration of O<sub>2</sub> is 1.25 mol/L, and the concentration of SO<sub>3</sub> is 3.50 mol/L. Using the balanced chemical equation, calculate the equilibrium constant for this system.
- 5. At equilibrium at 2500 K, [HCl] = 0.0625 and [H<sub>2</sub>] = [Cl<sub>2</sub>] = 0.00450 for the reaction

$$H_2(g) + Cl_2(g) \rightleftharpoons 2HCl(g).$$

Find the value of  $K_{eq}$ .

- 7. For the reaction

 $H_2(g) + I_2(g) \rightleftharpoons 2HI(g)$ 

at 425°C, calculate [HI], given  $[H_2] = [I_2] = 0.000479$  and  $K_{eq} = 54.3$ .

 At 25°C, an equilibrium mixture of gases contains 0.00640 mol/L PCl<sub>3</sub>, 0.0250 mol/L Cl<sub>2</sub>, and 0.00400 mol/L PCl<sub>5</sub>. What is the equilibrium constant for the following reaction?

$$\operatorname{PCl}_5(g) \rightleftharpoons \operatorname{PCl}_3(g) + \operatorname{Cl}_2(g)$$

9. At equilibrium a 2 L vessel contains 0.360 mol of H<sub>2</sub>, 0.110 mol of Br, and 37.0 mol of HBr. What is the equilibrium constant for the reaction at this temperature?

 $H_2(g) + Br_2(g) \rightleftharpoons 2HBr(g)$ 

- 10. Calculate the solubility-product constant,  $K_{sp}$ , of lead(II) chloride, PbCl<sub>2</sub>, which has a solubility of 1.00 g/100.0 g H<sub>2</sub>O at a temperature other than 25°C.
- 11. 5.00 g of  $Ag_2SO_4$  will dissolve in 1.00 L of water. Calculate the solubility product constant for this salt.

## **APPENDIX D**

- 12. What is the value of  $K_{sp}$  for tin(II) sulfide, given that its solubility is  $5.2 \times 10^{-12}$  g/100.0 g water?
- 13. Calculate the solubility product constant for calcium carbonate, given that it has a solubility of  $5.3 \times 10^{-5}$  g/L of water.
- 14. Calculate the solubility of cadmium sulfide, CdS, in mol/L, given the  $K_{sp}$  value as  $8.0 \times 10^{-27}$ .
- 15. Determine the concentration of strontium ions in saturated solution of strontium sulfate, SrSO<sub>4</sub>, if the  $K_{sp}$  is  $3.2 \times 10^{-7}$ .
- 16. What is the solubility in mol/L of manganese(II) sulfide, MnS, given that its  $K_{sp}$  value is  $2.5 \times 10^{-13}$ ?
- 17. Calculate the concentration of  $Zn^{2+}$  in saturated solution of zinc sulfide, ZnS, given that  $K_{sp}$  of zinc sulfide equals  $1.6 \times 10^{-24}$ .
- 18. What is the value of  $K_{sp}$  for Ag<sub>2</sub>SO<sub>4</sub> if 5.40 g is soluble in 1.00 L of water?
- 19. Calculate the concentration of Hg<sup>2+</sup> ions in a saturated solution of HgS(s).  $K_{sp}$  is  $1.6 \times 10^{-52}$ .
- 20. At 25°C, the value of  $K_{eq}$  is  $1.7 \times 10^{-13}$  for the following reaction.

$$N_2O(g) + \frac{1}{2}O_2(g) \rightleftharpoons 2NO(g)$$

It is determined that  $[N_2O] = 0.0035 \text{ mol/L}$ and  $[O_2] = 0.0027 \text{ mol/L}$ . Using this information, what is the concentration of NO(g) at equilibrium?

21. Tooth enamel is composed of the mineral hydroxyapatite,  $Ca_5(PO_4)_3OH$ , which has a  $K_{sp}$  of 6.8 × 10<sup>-37</sup>. The molar solubility of hydroxyapatite is 2.7 × 10<sup>-5</sup> mol/L. When hydroxyapatite is reacted with fluoride, the OH<sup>-</sup> is replaced with the F<sup>-</sup> ion on the mineral, forming fluorapatite,  $Ca_5(PO_4)_3F$ . (The latter is harder and less susceptible to caries.) The  $K_{sp}$  of fluorapatite is 1 × 10<sup>-60</sup>. Calculate the solubility of fluorapatite in water. Given your calculations, can you support the fluoridation of drinking water? Your answer must be within ± 0.5%.

## **Acids and Bases**

## Section: Acidity, Basicity and pH

- 1. Identify the following as being true of acidic or basic solutions at 25 °C:  $[H_3O^+] = 1.0 \times 10^{-3} M$
- 2. Identify the following as being true of acidic or basic solutions at 25°C:  $[OH^-] = 1.0 \times 10^{-4} M$
- 3. Identify the following as being true of acidic or basic solutions at 25°C: pH = 5
- 4. Identify the following as being true of acidic or basic solutions at 25°C: pH = 8
- 5. The pH of a hydrochloric acid solution for cleaning tile is 0.45. What is the  $[H_3O^+]$  in the solution?
- 6. A Ca(OH)<sub>2</sub> solution has a pH of 8.
  a. Determine [H<sub>3</sub>O<sup>+</sup>] for the solution.
  b. Determine [OH<sup>-</sup>].
  c. Determine [Ca(OH)<sub>2</sub>].
- 7. Determine the pH of the following solution:  $1 \times 10^{-3}$  M HCl.
- 8. Determine the pH of the following solution:  $1 \times 10^{-5}$  M HNO<sub>3</sub>.
- 9. Determine the pH of the following solution:  $1 \times 10^{-4}$  M NaOH.
- 10. Determine the pH of the following solution:  $1 \times 10^{-2}$  M KOH.
- 11. The pH of a solution is 10.a. What is the concentration of hydroxide
  - ions in the solution?b. If the solution is Sr(OH)<sub>2</sub>(aq), what is its molarity?
- 12. Determine the hydronium ion concentration in a solution that is  $1 \times 10^{-4}$  M HCl.
- 13. Determine the hydroxide ion concentration in a solution that is  $1 \times 10^{-4}$  M HCl.
- 14. Determine the hydronium ion concentration in a solution that is  $1 \times 10^{-3}$  M HNO<sub>3</sub>.
- 15. Determine the hydroxide ion concentration in a solution that is  $1 \times 10^{-3}$  M HNO<sub>3</sub>.

- 16. Determine the hydroxide ion concentration in a solution that is  $3 \times 10^{-2}$  M NaOH.
- 17. Determine the hydronium ion concentration in a solution that is  $3.00 \times 10^{-2}$  M NaOH.
- 18. a. Determine the hydroxide ion concentration in a solution that is  $1 \times 10^{-4}$  M Ca(OH)<sub>2</sub>.
  - b. Determine the hydronium ion concentration in a solution that is  $1 \times 10^{-4}$  M Ca(OH)<sub>2</sub>.
- 19. a. Determine the  $[H_3O^+]$  in a 0.01 M solution of HClO<sub>4</sub>.
  - b. Determine the  $[OH^-]$  in a 0.01 M solution of  $HClO_4$ .
- 20. An aqueous solution of Ba(OH)\_2 has a  $\rm [H_3O^+]$  of  $1\times 10^{-11}~M.$ 
  - a. What is the  $[OH^{-}]$ ?
  - b. What is the molarity of  $Ba(OH)_2$  in the solution?

## Section: Neutralization and Titration

21. If 20 mL of 0.01 M aqueous HCl is required to neutralize 30 mL of an aqueous solution of NaOH, determine the molarity of the NaOH solution.

## **Reaction Rates**

# Section: How Can Reaction Rates Be Explained?

- A reaction involving reactants A and B is found to occur in the one-step mechanism: 2A + B → A<sub>2</sub>B. Write the rate law for this reaction, and predict the effect of doubling the concentration of either reactant on the overall reaction rate.
- 2. A chemical reaction is expressed by the balanced chemical equation A + 2B → C. Using the data below, determine the rate law for the reaction.
  Experiment # 1. initial [A] = 0.2 M initial [B] = 0.2 M initial rate of formation of C = 0.0002 M/min

Experiment # 2. initial [A] = 0.2 M

initial [B] = 0.4 M

initial rate of formation of C = 0.0008 M/min

Experiment # 3. initial [A] = 0.4 M initial [B] = 0.4 M/min initial rate of formation of C = 0.0016 M

- 3. A particular reaction is found to have the following rate law.
   R = k[A][B]<sup>2</sup>
  - $\kappa = \kappa[A][B]^{-1}$
  - How is the rate affected if
  - a. the initial concentration of A is cut in half?
  - b. the initial concentration of B is tripled?
  - c. the initial concentration of A is doubled, but the concentration of B is cut in half?

## Oxidation, Reduction, and Electrochemistry

## Section: Oxidation-Reduction Reactions

- 1. Name the following acid:  $HNO_2$
- 2. Assign oxidation numbers to each atom in  $H_2SO_3$ .
- 3. Assign oxidation numbers to each atom in  $H_2CO_3$ .
- 4. Assign oxidation numbers to each atom in HI.
- 5. Assign oxidation numbers to each atom in  $\mathrm{CO}_2$ .
- 6. Assign oxidation numbers to each atom in  $NH_4^+$ .
- 7. Assign oxidation numbers to each atom in  $MnO_4^-$ .
- 8. Assign oxidation numbers to each atom in  $S_2O_3^{2-}$ .
- 9. Assign oxidation numbers to each atom in  $H_2O_2$ .
- 10. Assign oxidation numbers to each atom in  $P_4O_{10}$ .
- 11. Assign oxidation numbers to each atom in  $OF_2$ .
- 12. Assign oxidation numbers to each atom in  $SO_3$ .
- 13. Determine the oxidation state of the metal in CdS.
- 14. Determine the oxidation state of the metal in ZnS.

## **APPENDIX D**

- 15. Determine the oxidation state of the metals in  $PbCrO_4$ .
- 16. Determine the oxidation state of the metal in  $Fe(SCN)^{2+}$ .
- 17. Determine the oxidation state of the metal in  $MnO_4^-$ .
- 18. Determine the oxidation state of the metals in CoCl<sub>2</sub>.
- 19. Determine the oxidation state of the metal in [Cu(NH<sub>3</sub>)<sub>4</sub>](OH)<sub>2</sub>.
- 20. Determine the oxidation state of the nitrogen in  $N_2O_3$ .
- 21. Determine the oxidation state of the nitrogen in  $N_2O_5$ .
- 22. Which of the following equations represent redox reactions?

a. 
$$2\text{KNO}_3(s) \longrightarrow 2\text{KNO}_2(s) + \text{O}_2(g)$$
  
b.  $\text{H}_2(g) + \text{CuO}(s) \longrightarrow \text{Cu}(s) + \text{H}_2\text{O}(l)$   
c.  $\text{NaOH}(aq) + \text{HCl}(aq) \longrightarrow \text{NaCl}(aq) + \text{H}_2\text{O}(l)$ 

d.  $H_2(g) + Cl_2(g) \longrightarrow 2HCl(g)$ e.  $SO_3(g) + H_2O(l) \longrightarrow H_2SO_4(aq)$ 

23. Identify if the following reactions are redox or nonredox:

a. 
$$2NH_4Cl(aq) + Ca(OH)_2(aq) \longrightarrow$$
  
 $2NH_3(aq) + 2H_2O(l) + CaCl_2(aq)$   
b.  $2HNO_3(aq) + 3H_2S(g) \longrightarrow 2NO(g) +$   
 $4H_2O(l) + 3S(s)$   
c.  $[Be(H_2O)_4]^{2+}(aq) + H_2O(l) \longrightarrow$   
 $H_3O^+(aq) + [Be(H_2O)_3OH]^+(aq)$ 

## **Nuclear Chemistry**

#### Section: Atomic Nuclei and Nuclear Stability

- 1. The mass of a  $^{20}_{10}$ Ne atom is 19.992 44 amu. Calculate the mass defect.
- 2. The mass of a  ${}_{3}^{7}$ Li atom is 7.016 00 amu. Calculate its mass defect.
- 3. Calculate the nuclear binding energy of one lithium-6 atom. The measured atomic mass of lithium-6 is 6.015 amu.

- 4. Calculate the nuclear binding energy of the nucleus <sup>35</sup><sub>19</sub>K. The measured atomic mass of <sup>35</sup><sub>19</sub>K is 34.988011 amu.
- 5. Calculate the nuclear binding energy of the nucleus  $^{23}_{11}$ Na. The measured atomic mass of  $^{23}_{11}$ Na is 22.989 767 amu.
- 6. The nuclear binding energy of  ${}^{35}_{19}$ K is 4.47 × 10<sup>-11</sup> J. Calculate the binding energy per nucleon for  ${}^{35}_{19}$ K.
- 7. The nuclear binding energy of  ${}^{23}_{11}$ Na is 2.99 ×  $10^{-11}$  J. Calculate the binding energy per nucleon for  ${}^{23}_{11}$ Na.
- 8. Calculate the binding energy per nucleon of  $^{238}_{92}$ U in joules. The atomic mass of  $^{238}_{92}$ U is 238.050 784 amu.
- 9. The energy released by the formation of a nucleus of  ${}_{26}^{56}$ Fe is  $7.89 \times 10^{-11}$  J. Use Einstein's equation,  $E = mc^2$ , to determine how much mass is lost (in kilograms) in this process.
- 10. Calculate the nuclear binding energy of one mole of deuterium atoms. The measured mass of deuterium is 2.0140 amu.

#### **Section: Nuclear Charge**

- 11. Balance the nuclear equation:  $^{43}_{19}K \longrightarrow ^{43}_{20}Ca + \underline{?}$
- 12. Balance the nuclear equation:  $^{233}_{92}U \rightarrow ^{229}_{90}Th + \underline{?}$
- 13. Balance the nuclear equation: 11 = 11

 $^{11}_{6}\text{C} + \underline{?} \longrightarrow ^{11}_{5}\text{B}$ 

- 14. Balance the nuclear equation:  $^{13}_{7}N \longrightarrow ^{0}_{-1}e + \underline{?}$
- 15. Write the nuclear equation for the release of an alpha particle by  ${}^{210}_{84}$ Po.
- 16. Write the nuclear equation for the release of an alpha particle by  ${}^{210}_{82}$ Pb.
- 17. Balance the nuclear equation:  $^{239}_{93}$ Np  $\longrightarrow ^{0}_{-1}e + \underline{?}$
- 18. Balance the nuclear equation:  ${}_{4}^{9}\text{Be} + {}_{2}^{4}\text{He} \longrightarrow \underline{?}$

- 19. Balance the nuclear equation:  $^{32}_{15}P + \underline{?} \longrightarrow ^{33}_{15}P$
- 20. Balance the nuclear equation:  $^{236}_{92}U \longrightarrow ^{94}_{36}Kr + \underline{?} + 3^1_0n$

### Section: Uses of Nuclear Chemistry

- 21. The Environmental Protection Agency and health officials nationwide are concerned about the levels of radon gas in homes. The half-life of the radon-222 isotope is 3.8 days. If a sample of gas taken from a basement contains 4.38 µg of radon-222, how much radon will remain in the sample after 15.2 days?
- 22. Uranium-238 decays through alpha decay with a half-life of  $4.46 \times 10^9$  years. How long would it take for 7/8 of a sample of uranium-238 to decay?
- 23. The half-life of carbon-14 is 5715 years. How long will it be until only half of the carbon-14 in a sample remains?

- 24. The half-life of iodine-131 is 8.040 days. What percentage of an iodine-131 sample will remain after 40.2 days?
- 25. The half-life of plutonium-239 is 24 110 years. Of an original mass of 100 g, how much remains after 96 440 years?
- 26. The half-life of thorium-227 is 18.72 days. How many days are required for three-fourths of a given amount to decay?
- 27. The half-life of protactinium-234 is 6.69 hours. What fraction of a given amount remains after 26.76 hours?
- 28. How many milligrams remain of a 15 mg sample of radium-226 after 6396 years? The half life of radium-226 is 1599 years.
- 29. After 4797 years, how much of an original 0.25 g of radium-226 remains? Its half-life is 1599 years.
- 30. The half-life of radium-224 is 3.66 days. What was the original mass of radium-224 if 0.05 g remains after 7.32 days?

# SELECTED ANSWERS

### **The Science of Chemistry**

#### **Practice Problems A**

 a. 0.000 765 kg
 b. 1340 mg
 c. 0.0342 g
 d. 23 745 000 000 mg
 3. shortest: 0.0128 km; longest: 17 931 mm

#### **Section 2 Review**

9. a. 17 300 ms
b. 0.000 002 56 km
c. 5.67 g
d. 0.005 13 km
11. about 1081 beans

#### **Chapter Review**

**23. a.** 0.357 L**b.**  $2.5 \times 10^7 \text{ mg}$ **c.** 35 L**d.**  $2460 \text{ cm}^3$ **e.**  $2.5 \times 10^{-4} \text{ g}$ **f.**  $2.5 \times 10^{-7} \text{ kg}$ **27.** 151 g

## **Matter and Energy**

#### **Section 1 Review**

7. a. 373 K
b. 1058 K
c. 273 K
d. 236 K

#### **Practice Problems A**

a. 1273 mL
 b. 98.5 cm<sup>2</sup>
 c. 8.2 g
 3. 4593 kJ/min

#### **Practice Problems B**

**1.** 0.069 J/g∙K **3.** 329 K

#### **Section 3 Review**

**7.** 0.30 J/g•K **9.** 5.2 × 10<sup>3</sup> s

#### **Chapter Review**

 21. 6.411 g
 23. 2.79 m<sup>2</sup>
 25. 8.82 × 10<sup>-4</sup> g
 29. 13°C
 31. a. 0.007 050 g b. 40 000 500 mg
 33. a. 7.5 × 10<sup>3</sup> b. 9.2002 × 10<sup>7</sup>

#### **Atoms and Moles**

#### **Practice Problems A**

**1.** 11 protons and 11 electrons **3.** 80

#### **Practice Problems B**

**1.** Both isotopes have 17 protons and 17 electrons. Cl-35 has 18 neutrons and Cl-37 has 20 neutrons.

#### **Section 2 Review**

- **5. a.** 35 electrons, 35 protons, 45 neutrons
  - **b.** 46 electrons, 46 protons, 60 neutrons
  - **c.** 55 electrons, 55 protons, 78 neutrons

#### **Practice Problems C**

**1.**  $1s^2 2s^2 2p^4$  or [He] $2s^2 2p^4$ 

#### Section 3 Review

**5.**  $1s^22s^22p^63s^23p^1$  or [Ne] $3s^23p^1$ **7.** 5

#### **Practice Problems D**

**1.** 238 g **3.** 0.84 mol; 0.86 g

#### **Practice Problems E**

**1.** 4.2 × 10<sup>23</sup> atoms **3.** 0.58 mol

#### **Section 4 Review**

**7.** 2.4 × 10<sup>24</sup> atoms **9.** 1.3 mol

#### **Chapter Review**

**31.** 80 **33.** 33 **37.**  ${}^{120}_{56}$ Ba and  ${}^{137}_{56}$ Ba **39.**  $1s^22s^22p^63s^23p^63d^{10}4s^24p^2$  **41.** 9 **43.** 319 g **45.**  $1.2 \times 10^{24}$  atoms **49.** 99.8g **51.**  $1s^22s^22p^63s^23p^63d^{10}4s^2$  **57.** 0.307 kg **59.** 0.39 mol;  $2.3 \times 10^{23}$  atoms

#### **Ions and Ionic Compounds**

#### **Practice Problems A**

- **1. a.** Ca(CN)<sub>2</sub> **b.** Rb<sub>2</sub>S<sub>2</sub>O<sub>3</sub> **c.** Ca(CH<sub>3</sub>COO)<sub>2</sub>
  - **d.**  $(NH_4)_2SO_4$

#### **Chapter Review**

**21.** barium; Cl<sup>-</sup>; chromium(III); fluoride; Mn<sup>2+</sup>; O<sup>2-</sup>; **a.** MnCl<sub>2</sub>; **b.** CrF<sub>3</sub>; **c.** BaO **23.** S<sup>2-</sup>; [Ne] $3s^23p^6$ Be<sup>2+</sup>;  $1s^2$  $\Gamma$ ; [Kr] $4d^{10}5s^25p^6$ Rb<sup>+</sup>; [Ar] $3d^{10}4s^24p^6$ O<sup>2-</sup>; [He] $2s^22p^6$ Sr<sup>2+</sup>; [Ar] $3d^{10}4s^24p^6$ F<sup>-</sup>; [He] $2s^22p^6$ **25. a.** 3 **b.** 1 **c.** 4 **d.** 7

## **Covalent Compounds**

#### **Practice Problems A**

1.

$$H$$

$$:S-H$$

$$H$$

$$:CI-C-CI:$$

$$H$$

$$H$$

$$H-N-H$$

#### **Practice Problems B**

 $\begin{array}{c} \mathbf{1} \cdot \begin{bmatrix} : \mathbf{\ddot{O}} - \mathbf{\ddot{C}} \mathbf{l} - \mathbf{\ddot{O}} \\ & \mathbf{\dot{O}} \\ & : \mathbf{\dot{O}} \\ & : \mathbf{\dot{O}} \\ \end{array} \end{bmatrix}^{-}$ 

#### **Practice Problems C**

**1.** : $\ddot{O} = C = \ddot{O}$ :

:C≡O:

#### **Practice Problems D**

1. trigonal pyramidal

**3.** trigonal planar

#### **Section 3 Review**

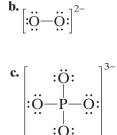
- 7. a. bent
  - **b.** trigonal pyramidal
  - c. trigonal pyramidal
  - **d.** tetrahedral

#### **Chapter Review**

**31.** a.  $[H-\ddot{O}:]^{-}$ b.  $[:\ddot{O}-\ddot{O}:]^{2-}$ c.  $[:\ddot{N}-\ddot{O}:]^{2-}$ d.  $[:N\equiv O:]^{2+}$ 

- 33. a. tetrahedral
  - **b.** bent
- **35. a.** SCl<sub>2</sub> is bent. Both PF<sub>3</sub> and NCl<sub>3</sub> are trigonal pyramidal.
  - b. The bond angles of all three molecules are similar.
    However, the electronegativity difference is greatest between P and F, so PF<sub>3</sub> is the most polar.

$$\mathbf{a}. \begin{bmatrix} :\ddot{\mathbf{o}}:\\ :\ddot{\mathbf{o}}:\\ :\ddot{\mathbf{o}}:\\ :\ddot{\mathbf{o}}:\\ :\ddot{\mathbf{o}}: \end{bmatrix}^{2^{-}} \leftrightarrow \begin{bmatrix} :\ddot{\mathbf{o}}:\\ :\ddot{\mathbf{o}:}:]}$$



The Mole and Chemical Composition

#### **Practice Problems A**

**1.**  $1.13 \times 10^{23}$  ions Na<sup>+</sup> **3.**  $2.544 \times 10^{24}$  molecules C<sub>2</sub>H<sub>4</sub>O<sub>2</sub>

#### **Practice Problems B**

**1.** 0.940 mol Xe **3.**  $4.5 \times 10^{-7}$  mol termites **5. a.**  $1.050 \times 10^{-2}$  mol O **b.**  $5.249 \times 10^{-3}$  mol C **c.** 3.690 mol O **d.**  $8.841 \times 10^{-8}$  mol K<sup>+</sup> **e.**  $3.321 \times 10^{-10}$  mol Cl<sup>-</sup> **f.**  $6.64 \times 10^{-10}$  mol N **g.**  $6.63 \times 10^{2}$  mol Cl<sup>-</sup>

#### **Practice Problems C**

**1.** 223 g Cu **3.** 1063 g CH<sub>4</sub>

#### **Practice Problems D**

**1.**  $2.25 \times 10^{24}$  atoms Cu **3.**  $9.33 \times 10^{25}$  atoms As

#### **5.** 9.55 $\times$ 10 atoms A

#### **Section 1 Review**

- **7. a.**  $3.61 \times 10^{24}$  Na<sup>+</sup> ions
  - **b.**  $7.23 \times 10^{24} \text{ Na}^+$  ions
  - **c.**  $3.08 \times 10^{24}$  Na<sup>+</sup> ions
- 9. a. 2.86 × 10<sup>-7</sup> g He
  b. 15.22 g CH₄
  - **c.** 200.5 g Ca<sup>2+</sup>
- **11.** 206.3 g ibuprofen
- **13. a.** 26.7 g Ca
  - **b.** 50. g boron-11
  - **c.**  $7.032 \times 10^{-4}$  g Na<sup>+</sup>

#### **Practice Problems E**

1. 69.73 amu

#### **Practice Problems F**

- 1. a. 259.80 g/mol
  - **b.** 136.06 g/mol
  - **c.** 342.34 g/mol
  - **d.** 253.80 g/mol
  - **e.** 60.06 g/mol
  - **f.** 262.84 g/mol
- **3. a.** 92.15 g/mol
  - **b.** 0.0815 mol C<sub>6</sub>H<sub>5</sub>CH<sub>3</sub>

#### **Section 2 Review**

- **9.** 10.80 amu; boron
- **11. a.** SrS, 119.69 g/mol,  $1.76 \times 10^{-2}$  mol SrS
  - **b.** PF<sub>3</sub>, 87.97 g/mol,  $2.40 \times 10^{-2}$  mol PF<sub>3</sub>
  - c.  $Zn(C_2H_3O_2)_2$ , 183.49 g/mol,  $1.15 \times 10^{-2}$  mol  $Zn(C_2H_3O_2)_2$
  - d. Hg(BrO<sub>3</sub>)<sub>2</sub>, 456.39 g/mol, 4.62 × 10<sup>-3</sup> mol Hg(BrO<sub>3</sub>)<sub>2</sub>
     e. Ca(NO<sub>3</sub>)<sub>2</sub>, 164.10 g/mol, 1.29 × 10<sup>-2</sup> mol Ca(NO<sub>3</sub>)<sub>2</sub>

#### **Practice Problems G**

**1.** Mn<sub>2</sub>O<sub>3</sub> **3.** Fe<sub>3</sub>O<sub>4</sub>

#### **Practice Problems H**

**1.** C<sub>6</sub>H<sub>6</sub> **3.** NO<sub>2</sub>

#### **Practice Problems I**

**1.** 93.311% Fe, 6.689% C **3.** 35.00% N, 5.05% H, 59.96% O

- 5. a. Both are 39.99% C, 6.73% H, and 53.28% O because, if you combine the hydrogen atoms in acetic acid, the empirical formulas are the same.
  - **b.** The percentage composition of the empirical formula is the same as the percentage compositions of the molecular formulas.

#### **Section 3 Review**

#### **5.** SO<sub>2</sub>

- **7. a.** 64.62% Ag, 14.39% C, 1.82% H, and 19.17% O
  - **b.** 55.39% Pb, 18.95% Cl, and 25.66% O
  - **c.** 27.93% Fe, 24.06% S, and 48.01% O
  - **d.** 39.81% Cu, 20.09% S, and 40.10% O

#### **Chapter Review**

**21.**  $7.53 \times 10^{21}$  atoms Hg 23. 41.5 mol MgO **29.**  $1.46 \times 10^{-8}$  g CO<sub>2</sub> **31.** 81.6 g O<sub>2</sub> **39.** 0.16 mol C<sub>13</sub>H<sub>18</sub>O<sub>2</sub> **41.** 57.8 mol C<sub>3</sub>H<sub>8</sub> 43. 79.90 amu 45. a. LiCl, 42.39 g/mol b. CuCN, 89.57 g/mol **c.** K<sub>2</sub>Cr<sub>2</sub>O<sub>7</sub>, 294.20 g/mol **d.** Mg(NO<sub>3</sub>)<sub>2</sub>, 148.32 g/mol **e.** S<sub>4</sub>N<sub>4</sub>, 184.32 g/mol **49.** AgNO<sub>3</sub> **51.** C<sub>9</sub>H<sub>18</sub>N<sub>6</sub> **53.** Co<sub>2</sub>C<sub>8</sub>O<sub>8</sub> 55. a. 35.00% N, 5.05% H, and 59.96% O **b.** 21.23% O and 78.77% Sn **c.** 13.35% Y. 41.23% Ba. 28.62% Cu, and 16.81% O **59. a.** 0.00152 mol Na<sup>+</sup> **b.** 0.0072 mol Ca<sup>2+</sup> 61. 27.2% Na, 16.4% N, and 56.4% O; NaNO<sub>3</sub> 63. 3 atoms Fe; 3 mol Fe 65. 3.00 mol Cl<sub>2</sub>

## Stoichiometry

#### **Practice Problems A**

**1. a.** 0.670 mol O<sub>2</sub> **b.** 1.34 mol H<sub>2</sub>O

#### **Practice Problems B**

**1.** 45.6 g Al **3.** 679 g Fe<sub>2</sub>O<sub>3</sub>

#### **Practice Problems C**

**1.** 315 mL C<sub>5</sub>H<sub>8</sub> **3.** 113 mL C<sub>5</sub>H<sub>12</sub>

#### **Practice Problems D**

**1.**  $2.89 \times 10^{24}$  molecules BrF<sub>5</sub>

#### **Section 1 Review**

**5. a.** 1.42 mol CO<sub>2</sub> **b.** 47.2 mL CO<sub>2</sub>

#### **Practice Problems E**

 PCl<sub>3</sub> is excess, H<sub>2</sub>O is limiting, theoretical yield is 109 g HCl
 PCl<sub>3</sub> is excess, H<sub>2</sub>O is limiting, theoretical yield is 101 g HCl

#### **Practice Problems F**

N<sub>2</sub> is limiting, 85.3%
 Br<sub>2</sub> is limiting, 90.9%

#### **Practice Problems G**

**1.** 1.04 × 10<sup>3</sup> g NH<sub>3</sub> **3.** 439 g BrCl

#### **Section 2 Review**

7. a.  $P_4O_{10} + 6H_2O \rightarrow 4H_3PO_4$ b. 138.1 g  $H_3PO_4$ c. 91.4% 9. 3.70 g Cu 11. a.  $Mg + 2H_2O \rightarrow Mg(OH)_2 + H_2$ b. 86.8% c. 55 g  $Mg(OH)_2$ 

#### **Practice Problems H**

**1.** 33 g Na **3.** 121 g NaHCO<sub>3</sub>

#### **Practice Problems I**

**1.** 2.17 cycles, so after 3 full cycles all of the 1.00 mL of isooctane will have reacted

3.  $2CH_3OH + 3O_2 \rightarrow$  $2CO_2 + 4H_2O; 2.2 \times 10^2 L air$ 

#### **Practice Problems J**

**1.** 4.01 g CO<sub>2</sub>

#### **Section 3 Review**

**5.** 10.7 g Na<sub>2</sub>O

#### **Chapter Review**

**21. a.** 6.6 mol H<sub>2</sub> **b.** 3.36 mol O<sub>2</sub> **c.** 8.12 mol H<sub>2</sub> **23. a.** 1.08 mol O<sub>2</sub> **b.** 2.62 mol Al<sub>2</sub>O<sub>3</sub> **c.** 1.99 mol Al<sub>2</sub>O<sub>3</sub> **25. a.** 49.0 g O<sub>2</sub> **b.** 748 g KClO<sub>3</sub> **c.** 12.7 g KCl **27. a.** 1.68 L O<sub>2</sub> **b.** 0.153 g KClO<sub>3</sub> **c.**  $1.51 \times 10^4$  mL O<sub>2</sub> **29.** a.  $1.34 \times 10^{24}$  molecules NO<sub>2</sub> **b.**  $9.67 \times 10^{23}$  molecules NO c.  $1.88 \times 10^{22}$  molecules O<sub>2</sub> 31. a. excess, O<sub>2</sub>; limiting, NO **b.** 4.0 mol NO<sub>2</sub> **33.** a. excess, H<sub>2</sub>; limiting, N<sub>2</sub> **b.** 34 g NH<sub>3</sub> **c.** 22 g H<sub>2</sub> 35.88.2% **37.**  $1.9 \times 10^2$  g NaNO<sub>2</sub> 39. 2.8 kg Fe **41. a.** 84.7 g NaN<sub>3</sub> **b.** 43 L N<sub>2</sub> **c.**  $9.0 \times 10^1$  g NaN<sub>3</sub> **43.**  $2.41 \times 10^3$  g O<sub>2</sub> **45.** 4.75 g O<sub>3</sub>; 96.4% **47. a.**  $1.2 \times 10^2$  g CO<sub>2</sub> **b.** 9.70 mL H<sub>2</sub>O **c.**  $4.49 \times 10^{22}$  molecules H<sub>2</sub>O **49.**  $8.6 \times 10^3$  g HNO<sub>3</sub>

#### **Causes of Change**

#### **Practice Problems A**

97 J
 220 J

#### **Section 1 Review**

9. 29.2 kJ 11. 0.52 mol 13. 301 K 15. 0.864 J/K•mol

#### **Practice Problems B**

**1.**  $2.60 \times 10^3$  J/mol **3.**  $3.6 \times 10^2$  J/mol

#### **Practice Problems C**

**1.**  $-2.56 \times 10^3$  J/mol **3.**  $-2.8 \times 10^2$  J/mol

#### **Section 2 Review**

5. 120 J/mol
 7. 3690 J/mol
 9. 42.8 J/K•mol

#### **Practice Problems D**

**1.** –57.2 kJ

#### **Practice Problems E**

**1.** –1428.6 kJ; exothermic

#### **Section 3 Review**

**5.** –818.6 kJ

#### **Practice Problems F**

**1.** –332.2 J/K **3.** –95 J/K

#### **Practice Problems G**

**1.** –41 kJ, spontaneous **3.** –1.2 kJ, spontaneous

#### **Practice Problems H**

**1.** –394.4 kJ, spontaneous

#### **Section 4 Review**

- **7.** –146.5 J/K
- **9.** 182.1 kJ, no
- **11.** 60 kJ; The result is half the result of problem 10.

#### **Chapter Review**

- **21.**  $C = q/n\Delta T = (53 \text{ J})/[(1 \text{ mol}) (2.0 \text{ K})] = 26 \text{ J/K} \cdot \text{mol}$  **23.**  $n = (11g)/(200.59 \text{ g/mol}) = 0.055 \text{ mol} \Delta H = nC\Delta T = (0.055 \text{ mol}) (27.8 \text{ J/K} \cdot \text{mol})(15 \text{ K}) = 23 \text{ J}$  **25.**  $n = (112.0 \text{ g})/(208.32 \text{ g/mol}) = 0.54 \text{ mol} \Delta H = nC\Delta T = (0.54 \text{ mol}) (75.1 \text{ J/K} \cdot \text{mol})(-45 \text{ K}) = -1800 \text{ J}$  **27.** [(2 mol)(-1676.0 kJ/mol) + (6 mol)(0)] - [(4 mol)(0) + (6 mol)(0)] - [(4 mol)(0) + (6 mol)(0)] - [(4 mol)(0) + (6 mol)(0)]
  - (6 mol)(0)] [(4 mol)(0) + (6 mol)(-285.8 kJ/mol)] = -1637 kJ

Yes, this reaction is exothermic.

- **29.**  $C_6H_{12}O_6(s) + 6O_2(g) \rightarrow 6CO_2(g) + 6H_2O(l) = [6(-393.5 kJ) + 6(-285.8 kJ)] [(-1263 kJ) + 6(0)] = -2812.8 kJ = -2813 kJ$
- **31.** 26.9 J/K + 213.8 J/K 65.7 J/K = 175 J/K
- **33.**  $\Delta G = \Delta H T\Delta S = (98 \text{ kJ}) (298 \text{ K})(-0.292 \text{ kJ/K}) = 11 \text{ kJ}$ The reaction is not spontaneous at 25°C but it will become so at higher temperature (greater than about 63°C)
- **35.** Each term used in the righthand side of the equation  $\Delta H = \Delta H(\text{products}) - \Delta H(\text{reactants})$ must be multiplied by the corresponding coefficient.
- **37.** negative
  - **39.** As *T* increases, the final term in  $\Delta G = \Delta H T\Delta S$  becomes dominant.
  - **41.** Reaction 1:  $\Delta G = 115$  kJ, not spontaneous; Reaction 2:  $\Delta G = -101$  kJ, spontaneous; Reaction 3:  $\Delta G = -310$  kJ, spontaneous

# States of Matter and Intermolecular Forces

#### **Practice Problems A**

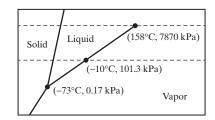
**1.**  $T_{\rm mp} = 159$  K,  $T_{\rm bp} = 351$  K **3.**  $T_{\rm mp} = 195$  K,  $T_{\rm bp} = 240$  K

#### **Section 3 Review**

**7.** 266 K **9.** 233 K

#### **Practice Problems B**

**1. a.** Phase diagram for sulfur dioxide, SO<sub>2</sub>

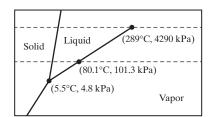


- **b.** solid
- **c.** vapor
- **d.** The sulfur dioxide changes from a liquid to a vapor.

**e.** The sulfur dioxide remains a liquid.

#### **Section 4 Review**

**7. a.** Phase diagram for benzene,  $C_6H_6$ 

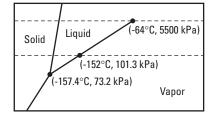


- **b.** liquid
- c. vapor
- **d.** The benzene changes from a solid to a liquid.
- **e.** The benzene changes from a liquid to a vapor.

#### **Chapter Review**

**39.** 273 K

41. Phase diagram for krypton, Kr



#### Gases

#### **Practice Problems A**

**1.** 7.37 × 10<sup>6</sup> Pa **3.** 0.9869 atm

#### **Section 1 Review**

**9.** 610.5 Pa

#### **Practice Problems B**

**1.** 142 mL

## **3.** $7.9 \times 10^5$ L

#### Practice Problems C

**1.** 0.67 L **3.** -11.0°C

#### **Practice Problems D**

1. 1.29 atm
 3. 491 K, or 218°C

#### **Section 2 Review**

31.0 mL
 114 kPa
 5.00 L

#### **Practice Problems E**

**1.** 7.97 × 10<sup>-2</sup> mol **3.** 1500 kPa

#### **Practice Problems F**

 N<sub>2</sub> has a higher speed; 1.069 times faster
 48.6 g/mol

#### **Practice Problems G**

**1.** 11.4 L **3.** 3.87 g Na

#### **Section 3 Review**

**7.** 0.781 mol **9.** 5.3 × 10<sup>-3</sup> mol SO<sub>2</sub> **11.** 15.0 L

#### **Chapter Review**

**31.** 101 325 newtons 33. 290 kPa **35.** 113 mL 37. 1100 mL 39. 66.3 mL 41. 93.3 mL 43. 0.570 L **45.** 3.1 L 47. 152 kPa **49.** 26 kPa 51. 8.4 atm **53.** 0.0486 mol **57.** M = 64 g/mol. It is SO<sub>2</sub>. **59.**  $1.91 \times 10^3$  m/s 61. 0.484 g Mg 63. a. CO **b.** 37.5 mL CO **c.** 412.5 mL CH<sub>3</sub>OH 65.2.64 L **69.** 12.5g O<sub>2</sub>

#### **Solutions**

#### **Practice Problems A**

1. 5 ppm
 3. 4250 ppm
 5. 63 ppm
 7. 2.3 ppm

#### **Practice Problems B**

0.83 M acetic acid
 0.816 M sulfuric acid
 0.2501 M Ba(OH)<sub>2</sub>
 11 g NaCl

#### **Practice Problems C**

**1.** 109 g HCl **3.** 451 g CdS

#### **Section 2 Review**

5. 438 ppm Cd
 7. 4.00 g NaOH
 9. 0.838 M NaOCI
 11. 5.8 × 10<sup>3</sup> g Ca<sub>3</sub>(PO<sub>4</sub>)<sub>2</sub> and 2.0 × 10<sup>3</sup> g H<sub>2</sub>O

#### **Chapter Review**

39. 5 × 10<sup>-2</sup> g Cl<sub>2</sub>
41. 0.7776 M NaOH
43. 2.0 mol AgNO<sub>3</sub>
45. 0.123 M H<sub>3</sub>PO<sub>4</sub>
47. 6.27 g HCl
49. 5.4 M NaCl
51. 163 g C<sub>6</sub>H<sub>12</sub>O<sub>6</sub>
53. 52.1 mL
55. 994 mL
57. 0.033 g Na+

#### **Chemical Equilibrium**

Practice Problems A 1. 2.0

Practice Problems B 1.  $3.5 \times 10^{-5}$ 

#### **Practice Problems C**

**1.**  $6.2 \times 10^{-9}$ **3.**  $1.80 \times 10^{-10}$ 

#### **Practice Problems D**

**1.**  $2.6 \times 10^{-4}$ **3.**  $1.43 \times 10^{-2}$ 

#### **Section 2 Review**

5.  $3.53 \times 10^{-3}$ 7.  $C(s) + CO_2(g) \rightleftharpoons 2CO(g);$  $2.5 \times 10^{-2}$ 

#### **Chapter Review**

**29. a.** 0.67 **b.** 0.52 **c.** 311 **31.** 0.048 mol/ L **33.** 0.046 mol/ L **35.**  $2.9 \times 10^{-26}$  **37.**  $8.22 \times 10^{-96}$  **39.**  $1.7 \times 10^{-14}$ ,  $1.3 \times 10^{-7}$ ,  $2.7 \times 10^{-7}$ ,  $1.6 \times 10^{-4}$ **41.**  $4.0 \times 10^{-5}$  M

#### **Acids and Bases**

#### **Practice Problems A**

**1.**  $[H_3O^+] = 1.38 \times 10^{-11} \text{ M}$  **3.**  $[H_3O^+] = 2.67 \times 10^{-13} \text{ M}$  **5.**  $[OH^-] = 2.4 \times 10^{-4} \text{ M}; [H_3O^+]$  $= 4.2 \times 10^{-11} \text{ M}$ 

#### **Practice Problems B**

**1.** 2.3 **3.** 11.3

#### **Practice Problems C**

**1.**  $[H_3O^+] = 5.0 \times 10^{-4} M$ **3.**  $[H_3O^+] = 7.9 \times 10^{-9} M; [OH^-] = 1.3 \times 10^{-6} M$ 

#### **Section 2 Review**

7.  $[OH^{-}] = 3.16 \times 10^{-12} \text{ M}; \text{pH} = 2.50$ 9.  $[OH^{-}] = 0.088 \text{ M}; [H_3O^{+}] = 1.1 \times 10^{-13} \text{ M}; \text{pH} = 12.95$ 11.  $1.00 \times 10^{-2} \text{ mol HBr}$ 

#### **Practice Problems D**

**1.**  $6.9 \times 10^{-3}$  M **3.**  $4.674 \times 10^{-3}$  moles

#### **Section 3 Review**

9. 13.5 mL 11. 0.18 M

#### **Practice Problems E**

**1.**  $[H_3O^+] = 1.62 \times 10^{-3} \text{ M}$ **3.**  $K_a = 6.4 \times 10^{-5}$ 

#### **Section 4 Review**

**7.**  $K_a = 3.97 \times 10^{-8}$  **9.**  $K_a = 6.8 \times 10^{-4}$  **13.**  $1.0 \times 10^{-4}$ **15.**  $K_{ea} = 9.19 \times 10^{3}$ 

#### **Chapter Review**

**41.**  $2.74 \times 10^{-14}$  M **43.**  $5.35 \times 10^{-12}$  M **45.**  $1.41 \times 10^{-7}$  M

47.12.13 **49.** 12.91 **51. a.** 2.3 **b.** 1.3 **c.** 0.3 **d.** -0.7 53. 13.48 **55.** 0.17 57. 5.72 **59.**  $[H_3O^+] = 3.2 \times 10^{-10} \text{ M};$  $[OH^{-}] = 3.2 \times 10^{-5} M$ **61.**  $3 \times 10^{-5}$  mol **63.**  $[OH^-] = 5.25 \times 10^{-6} M$ **65.**  $[H_3O^+] = 7.9 \times 10^{-11} M;$  $[OH^{-}] = 1.3 \times 10^{-4} M$ **67.**  $[OH^{-}] = 2.0 \times 10^{-10} M$ **69.**  $[H_3O^+] = 1.0 \times 10^{-3} M$ **71.**  $[H_3O^+] = 5.0 \times 10^{-14} M$ **75.** 55.0 mL 77.0.5260 M 79. 0.798 M 81. 0.1544 M **83.**  $1.8 \times 10^{-4}$ **85.**  $1.6 \times 10^{-5}$ 87. Ion Moles Conc.  $Na^+$ 0.075 0.75  $OH^{-}$ 0.050 0.50  $Cl^{-}$ 0.025 0.25  $2.0\times 10^{-15} \ 2.0\times 10^{-14}$  $H_3O^+$ **89.**  $[H_3O^+] = 6.41 \times 10^{-13} M;$  $[OH^{-}] = 1.56 \times 10^{-2} M$ **91.**  $NH_4^+(aq) + H_2O(l) \xrightarrow{\phantom{aaaaaa}}$  $NH_3(aq) + H_3O^+(aq)$  $K_a = \frac{[H_3O^+][NH_3]}{[NH_4^+]}$ 

**93.** 7.20

#### **Reaction Rates**

#### **Practice Problems A**

1.  $rate = \frac{-\Delta[Br^{-}]}{2\Delta t} = \frac{-\Delta[H_2O_2]}{\Delta t}$ 3.  $9.0 \times 10^{-5}$  M/s

#### **Practice Problems B**

**1.** 1

**3.** a factor of 3.2

#### **Section 2 Review**

**7.**  $8.1 \times 10^{-5}$  M/s

#### **Chapter Review**

21. 1.4 × 10<sup>-6</sup> M/s
23. *rate* = *k*[NO]<sup>2</sup>[Br<sub>2</sub>]
25. double

## Oxidation, Reduction, and Electrochemistry

#### **Practice Problems A**

**1. a.** N = -3; H = +1 **c.** H = +1; O = -2 **e.** H = 0 **g.** K = +1; Cl = +5; O = -2 **i.** Ca = +2; O = -2; H = +1

**k.** H = +1; P = +5; O = −2

#### **Practice Problems B**

1. half-reactions:  $4Fe(s) \rightarrow 4Fe^{3+}(aq) + 12e^{-}$  and  $3O_2(aq) + 12H_3O^+(aq) + 12e^{-} \rightarrow 18H_2O(l)$ ; overall:  $4Fe(s) + 3O_2(aq) + 12H_3O^+(aq) \rightarrow 4Fe^{3+}(aq) + 18H_2O(l)$ 3. half-reactions:  $2Br^-(aq) \rightarrow Br_2(aq) + 2e^{-}$  and  $H_2O_2(aq) + 2H_3O^+(aq) + 2e^{-} \rightarrow 4H_2O(l)$ ; overall:  $2Br^-(aq) + H_2O_2(aq) + H$ 

 $2H_3O^+(aq) \longrightarrow Br_2(aq) +$ 

## $4H_2O(l)$

#### **Section 1 Review**

7. a. C = -4; H = +1b. H = +1; S = +4; O = -2c. Na = +1; H = +1; C = +4; O = -2d. Na = +1; Bi = +5; O = -2

#### **Practice Problems C**

**1.** (+0.401 V) - (-0.037 V) = +0.438 V **3.** (+0.7996 V) - (+0.3419 V) = +0.4577 V

#### **Section 3 Review**

5. The cell voltage is (+1.358 V) - (+0.222 V) = +1.136 V. The silver electrode is the anode.

#### **Chapter Review**

**39.** C = +4; O = -2 **41.** Ba = +2; Cl = -1 **43.** Ca = +2; C = +4; O = -2 **45.** C = +4; O = -2; Cl = -1**47.**  $Fe(s) \longrightarrow Fe^{2+}(aq) + 2e^{-1}$  **49.**  $Fe(s) + Cl_2(g) \rightarrow$  $\operatorname{Fe}^{2+}(aq) + 2\operatorname{Cl}^{-}(aq)$ **51.**  $6H_2O(l) \rightarrow O_2(g) +$  $4H_{3}O^{+}(aq) + 4e^{-}$ **53.**  $O_2(g) + 4H_3O^+(aq) + 4e^- \rightarrow$  $6H_2O(l)$ 55.  $4H_2O(l) + 2SO_2(aq) +$  $O_2(g) \longrightarrow 2HSO_4^-(aq) + 2H_3O^+(aq)$ 57. (+1.30 V) - (+0.45 V) = +0.85 V**59.** (0.0000 V) - (+0.771 V) =-0.771 V **61.** (+0.401 V) - (-0.828 V) =+1.229 V **63.** (+1.691 V) - (-0.42 V) =+2.11 V **67.** half-reactions:  $\operatorname{Cr}_2 \operatorname{O}_7^{2-}(aq) +$  $14H_3O^+(aq) + 6e^- \rightarrow$  $2Cr^{3+}(aq) + 21H_2O(l)$  and  $6Fe^{2+}(aq) + 6e^{-} \rightarrow 6Fe^{3+}(aq);$ overall:  $Cr_2O_7^{2-}(aq) +$  $6 \text{Fe}^{2+}(aq) + 14 \text{H}_3 \text{O}^+(aq) \longrightarrow$  $2Cr^{3+}(aq) + 6Fe^{3+}(aq) +$  $21 H_2 O(l)$ **69.** (+0.222 V) - (+1.358 V) =

–1.136 V

#### **Nuclear Chemistry**

#### **Practice Problems A**

**1.**  $^{214}_{82}$ Pb **3.**  $^{256}_{101}$ Md

#### **Section 2 Review**

**5. a.**  $^{233}_{92}U \longrightarrow ^{229}_{90}Th + ^{4}_{2}He$ 

- **b.**  $^{66}_{29}$ Cu  $\longrightarrow ^{66}_{30}$ Zn +  $^{0}_{-1}e$
- **c.**  ${}^{9}_{4}\text{Be} \longrightarrow {}^{4}_{2}\text{He} \longrightarrow {}^{13}_{6}\text{C}$  ${}^{13}_{6}\text{C} \longrightarrow {}^{12}_{6}\text{C} + {}^{1}_{0}n$
- **d.**  ${}^{238}_{92}\text{U} + {}^{1}_{0}n \longrightarrow {}^{239}_{92}\text{U}$  ${}^{239}_{92}\text{U} \longrightarrow {}^{239}_{93}\text{Np} + {}^{-1}_{-1}e$  ${}^{239}_{93}\text{Np} \longrightarrow {}^{239}_{94}\text{Pu} + {}^{-0}_{-1}e$

#### **Practice Problems B**

**1.** 6396 y **3.** 12 min

#### **Practice Problem C**

**1.** 0.25 mg **3.** 0.32 g

#### **Section 3 Review**

5. 1/8
 7. 1/16

#### **Chapter Review**

**33.**  $^{235}_{92}U \rightarrow ^{231}_{90}Th + ^{4}_{2}He$  $^{231}_{90}$ Th  $\rightarrow ^{231}_{91}$ Pa +  $^{0}_{-1}e$  $^{231}_{91}Pa \longrightarrow ^{227}_{89}Ac + ^{4}_{2}He$  $^{227}_{89}\text{Ac} \longrightarrow ^{227}_{90}\text{Th} + ^{0}_{-1}e$  $^{227}_{90}$ Th $\longrightarrow ^{223}_{88}$ Ra +  $^{4}_{2}$ He  $^{223}_{88}$ Ra  $\rightarrow ^{219}_{86}$ Rn +  $^{4}_{2}$ He  $^{219}_{86}$ Rn  $\rightarrow ^{215}_{84}$ Po +  $^{4}_{2}$ He  $^{215}_{84}$ Po  $\longrightarrow ^{211}_{82}$ Pb +  $^{4}_{2}$ He  $^{211}_{82}\text{Pb} \longrightarrow ^{211}_{83}\text{Bi} + ^{0}_{-1}e$  $^{211}_{83}\text{Bi} \longrightarrow ^{211}_{84}\text{Po} + ^{0}_{-1}e$  $^{211}_{84}Po \longrightarrow ^{207}_{82}Pb + ^{4}_{2}He$ **35. a.** <sup>2</sup><sub>1</sub>H **b.**  ${}^{12}_{6}C$ **c.**  $_{-1}^{0}e$ **37.** 12.8 h **39.** 5715 y **41.** 0.056 g 43. a. 1.55:1; outside **b.** 1:1: within **c.** 1.15:1; within **d.** 1.6:1; outside **45.**  $8.77 \times 10^{-28}$  kg **49.** 0.200 g **51.** 0.04049 amu per atom **53.**  $1.34 \times 10^{-10}$  y 55.3% **57.**  $4.9 \times 10^{-12}$  J 59. 796 days **61.**  $^{217}_{89}\text{Ac} \rightarrow ^{213}_{87}\text{Fr} + ^{4}_{2}\text{He}$ 63. The total mass of this nucleus—

56 amu—will be greater than 55.847 amu. The mass is not equal to 55.847 amu because that value is an average of the masses of several different isotopes.

### Carbon and Organic Compounds

#### **Practice Problems A**

- 1. a. 2,2,4-trimethylpentane
  - **b.** 1-pentyne
  - c. 2,3,4-trimethylnonane
  - d. 2-methyl-3-hexene

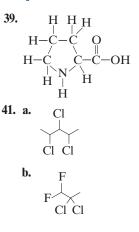
#### **Practice Problems B**

- 1. a. ethanol
  - **b.** 2-pentanone
  - **c.** butanoic acid
  - d. 3-hexanol

#### **Section 2 Review**

7. methylbenzene

#### **Chapter Review**



# GLOSSARY

#### accuracy

a description of how close a measurement is to the true value of the quantity measured (p. 55)

А

### acid-ionization constant, Ka

the equilibrium constant for a reaction in which an acid donates a proton to water (p. 559)

### actinide

any of the elements of the actinide series, which have atomic numbers from 89 (actinium, Ac) through 103 (lawrencium, Lr) (p. 130)

### activated complex

a molecule in an unstable state intermediate to the reactants and the products in the chemical reaction (p. 590)

### activation energy

the minimum amount of energy required to start a chemical reaction (p. 590)

#### activity series

a series of elements that have similar properties and that are arranged in descending order of chemical activity; examples of activity series include metals and halogens (p. 280)

#### actual yield

the measured amount of a product of a reaction (p. 316)

#### addition reaction

a reaction in which an atom or molecule is added to an unsaturated molecule (p. 694)

#### alkali metal

one of the elements of Group 1 of the periodic table (lithium, sodium, potassium, rubidium, cesium, and francium) (p. 125)

### alkaline-earth metal

one of the elements of Group 2 of the periodic table (beryllium, magnesium, calcium, strontium, barium, and radium) (p. 126)

### alkane

a hydrocarbon characterized by a straight or branched carbon chain that contains only single bonds (p. 681)

### alkene

a hydrocarbon that contains one or more double bonds (p. 681)

#### alkyne

a hydrocarbon that contains one or more triple bonds (p. 681)

#### alloy

a solid or liquid mixture of two or more metals (p. 130)

#### amino acid

any one of 20 different organic molecules that contain a carboxyl and an amino group and that combine to form proteins (p. 717)

### amphoteric

describes a substance, such as water, that has the properties of an acid and the properties of a base (p. 538)

#### anion

an ion that has a negative charge (p. 161)

### anode

the electrode on whose surface oxidation takes place; anions migrate toward the anode, and electrons leave the system from the anode (p. 614)

#### aromatic hydrocarbon

a hydrocarbon that contains six-carbon rings and is usually very reactive (p. 682)

### atom

the smallest unit of an element that maintains the properties of that element (p. 21)

### atomic mass

the mass of an atom expressed in atomic mass units (p. 100)

### atomic number

the number of protons in the nucleus of an atom; the atomic number is the same for all atoms of an element (p. 84)

### ATP

adenosine triphosphate, an organic molecule that acts as the main energy source for cell processes; composed of a nitrogenous base, a sugar, and three phosphate groups (p. 737)

#### Aufbau principle

the principle that states that the structure of each successive element is obtained by adding one proton to the nucleus of the atom and one electron to the lowestenergy orbital that is available (p. 97)

### average atomic mass

the weighted average of the masses of all naturally occurring isotopes of an element (p. 235)

#### Avogadro's law

the law that states that equal volumes of gases at the same temperature and pressure contain equal numbers of molecules (p. 432)

### Avogadro's number

 $6.02 \times 10^{23}$ , the number of atoms or molecules in 1 mol (p. 101, p. 224)



a charged electron emitted during certain types of radioactive decay, such as beta decay (p. 649)

#### boiling point

the temperature and pressure at which a liquid and a gas are in equilibrium (p. 382)

#### bond energy

the energy required to break the bonds in 1 mol of a chemical compound (p. 192) **bond length** 

the distance between two bonded atoms

at their minimum potential energy; the average distance between the nuclei of two bonded atoms (p. 192)

#### bond radius

half the distance from center to center of two like atoms that are bonded together (p. 135)

### **Boyle's law**

the law that states that for a fixed amount of gas at a constant temperature, the volume of the gas increases as the pressure of the gas decreases and the volume of the gas decreases as the pressure of the gas increases (p. 424)

#### **Brønsted-Lowry acid**

a substance that donates a proton to another substance (p. 535)

#### **Brønsted-Lowry base**

a substance that accepts a proton (p. 536) **buffer** 

#### inter

a solution made from a weak acid and its conjugate base that neutralizes small amounts of acids or bases added to it (p. 561)



### calorimeter

a device used to measure the heat absorbed or released in a chemical or physical change (p. 351)

### calorimetry

the measurement of heat-related constants, such as specific heat or latent heat (p. 351)

### carbohydrate

any organic compound that is made of carbon, hydrogen, and oxygen and that provides nutrients to the cells of living things (p. 712)

#### catalysis

the acceleration of a chemical reaction by a catalyst (p. 593)

### catalyst

a substance that changes the rate of a chemical reaction without being consumed or changed significantly (p. 593)

#### cathode

the electrode on whose surface reduction takes place (p. 613)

#### cation

an ion that has a positive charge (p. 161)

#### chain reaction

a reaction in which a change in a single molecule makes many molecules change until a stable compound forms (p. 654)

#### Charles's law

the law that states that for a fixed amount of gas at a constant pressure, the volume of the gas increases as the temperature of the gas increases and the volume of the gas decreases as the temperature of the gas decreases (p. 426)

### chemical

any substance that has a defined composition (p. 4)

### chemical change

a change that occurs when one or more substances change into entirely new substances with different properties (p. 39)

### chemical equation

a representation of a chemical reaction that uses symbols to show the relationship between the reactants and the products (p. 263)

### chemical equilibrium

a state of balance in which the rate of a forward reaction equals the rate of the reverse reaction and the concentrations of products and reactants remain unchanged (p. 497)

### chemical kinetics

the area of chemistry that is the study of reaction rates and reaction mechanisms (p. 576)

### chemical property

a property of matter that describes a substance's ability to participate in chemical reactions (p. 18)

### chemical reaction

the process by which one or more substances change to produce one or more different substances (p. 5, p. 260)

### clone

an organism that is produced by asexual reproduction and that is genetically identical to its parent; to make a genetic duplicate (p. 731)

### coefficient

a small whole number that appears as a factor in front of a formula in a chemical equation (p. 268)

### colligative property

a property that is determined by the number of particles present in a system but that is independent of the properties of the particles themselves (p. 482)

### colloid

a mixture consisting of tiny particles that are intermediate in size between those in solutions and those in suspensions and that are suspended in a liquid, solid, or gas (p. 456)

### combustion reaction

the oxidation reaction of an organic compound, in which heat is released (p. 276)

### common-ion effect

the phenomenon in which the addition of an ion common to two solutes brings about precipitation or reduces ionization (p. 517)

### compound

a substance made up of atoms of two or more different elements joined by chemical bonds (p. 24)

### concentration

the amount of a particular substance in a given quantity of a mixture, solution, or ore (p. 460)

#### 884 Glossary

### condensation

the change of state from a gas to a liquid (p. 382)

### condensation reaction

a chemical reaction in which two or more molecules combine to produce water or another simple molecule (p. 699, p. 715)

### conductivity

the ability to conduct an electric current (p. 478)

### conjugate acid

an acid that forms when a base gains a proton (p. 537)

### conjugate base

a base that forms when an acid loses a proton (p. 537)

### conversion factor

a ratio that is derived from the equality of two different units and that can be used to convert from one unit to the other (p. 13)

### corrosion

the gradual destruction of a metal or alloy as a result of chemical processes such as oxidation or the action of a chemical agent (p. 620)

### covalent bond

a bond formed when atoms share one or more pairs of electrons (p. 191)

### critical mass

the minimum mass of a fissionable isotope that provides the number of neutrons needed to sustain a chain reaction (p. 654)

### critical point

the temperature and pressure at which the gas and liquid states of a substance become identical and form one phase (p. 402)

### crystal lattice

the regular pattern in which a crystal is arranged (p. 174)



Dalton's law of partial pressures the law that states that the total pressure

of a mixture of gases is equal to the sum of the partial pressures of the component gases (p. 439)

### decomposition reaction

a reaction in which a single compound breaks down to form two or more simpler substances (p. 278)

### density

the ratio of the mass of a substance to the volume of the substance; often expressed as grams per cubic centimeter for solids and liquids and as grams per liter for gases (p. 16)

### denature

to change irreversibly the structure or shape-and thus the solubility and other properties-of a protein by heating, shaking, or treating the protein with acid, alkali, or other species (p. 723)

### detergent

a water-soluble cleaner that can emulsify dirt and oil (p. 484)

### diffusion

the movement of particles from regions of higher density to regions of lower density (p. 436)

### dipole

a molecule or a part of a molecule that contains both positively and negatively charged regions (p. 195)

### dipole-dipole forces

interactions between polar molecules (p. 386)

### disaccharide

a sugar formed from two monosaccharides (p. 712)

### dissociation

the separating of a molecule into simpler molecules, atoms, radicals, or ions (p. 472)

### DNA

deoxyribonucleic acid, the material that contains the information that determines inherited characteristics (p. 726)

### **DNA fingerprint**

the pattern of bands that results when an individual's DNA sample is fragmented, replicated, and separated (p. 730)

### double bond

a covalent bond in which two atoms share two pairs of electrons (p. 204)

### double-displacement reaction

a reaction in which a gas, a solid precipitate, or a molecular compound forms from the apparent exchange of atoms or ions between two compounds (p. 283)



the passage of a gas under pressure through a tiny opening (p. 437)

### electrochemical cell

a system that contains two electrodes separated by an electrolyte phase (p. 613)

### electrochemistry

the branch of chemistry that is the study of the relationship between electric forces and chemical reactions (p. 612)

### electrode

a conductor used to establish electrical contact with a nonmetallic part of a circuit, such as an electrolyte (p. 613)

### electrolysis

the process in which an electric current is used to produce a chemical reaction, such as the decomposition of water (p. 627)

#### electrolyte

a substance that dissolves in water to give a solution that conducts an electric current (p. 478)

### electrolytic cell

an electrochemical device in which electrolysis takes place when an electric current is in the device (p. 627)



### electromagnetic spectrum

all of the frequencies or wavelengths of electromagnetic radiation (p. 92)

#### electron

a subatomic particle that has a negative charge (p. 80)

### electron shielding

the reduction of the attractive force between a positively charged nucleus and its outermost electrons due to the cancellation of some of the positive charge by the negative charges of the inner electrons (p. 133)

#### electron configuration

the arrangement of electrons in an atom (p. 96)

#### electronegativity

a measure of the ability of an atom in a chemical compound to attract electrons (p. 137)

#### electroplating

the electrolytic process of plating or coating an object with a metal (p. 630)

### element

a substance that cannot be separated or broken down into simpler substances by chemical means; all atoms of an element have the same atomic number (p. 22)

### elimination reaction

a reaction in which a simple molecule, such as water or ammonia, is removed and a new compound is produced (p. 699)

### empirical formula

a chemical formula that shows the composition of a compound in terms of the relative numbers and kinds of atoms in the simplest ratio (p. 242)

#### emulsion

any mixture of two or more immiscible liquids in which one liquid is dispersed in the other (p. 484)

### endothermic

describes a process in which heat is absorbed from the environment (p. 40)

### end point

the point in a titration at which a marked color change takes place (p. 554)

#### energy

the capacity to do work (p. 38)

#### enthalpy

the sum of the internal energy of a system plus the product of the system's volume multiplied by the pressure that the system exerts on its surroundings (p. 340)

#### entropy

a measure of the randomness or disorder of a system (p. 358)

#### enzyme

a type of protein that speeds up metabolic reactions in plant and animals without being permanently changed or destroyed (p. 595, p. 722)

#### equilibrium

in chemistry, the state in which a chemical process and the reverse chemical process occur at the same rate such that the concentrations of reactants and products do not change (p. 400)

### equilibrium constant

a number that relates the concentrations of starting materials and products of a reversible chemical reaction to one another at a given temperature (p. 503)

#### evaporation

the change of a substance from a liquid to a gas (p. 39, p. 382)

### excess reactant

the substance that is not used up completely in a reaction (p. 313)

### excited state

a state in which an atom has more energy than it does at its ground state (p. 94)

### exothermic

describes a process in which a system releases heat into the environment (p. 40)



### freezing

the change of state in which a liquid becomes a solid as heat is removed (p. 383)

#### freezing point

the temperature at which a solid and liquid are in equilibrium at 1 atm pressure; the temperature at which a liquid substance freezes (p. 383)

### functional group

the portion of a molecule that is active in a chemical reaction and that determines the properties of many organic compounds (p. 683)

### gamma ray

the high-energy photon emitted by a nucleus during fission and radioactive decay (p. 649)

### **Gay-Lussac's law**

the law that states that the pressure of a gas at a constant volume is directly proportional to the absolute temperature (p. 430)

## Gay-Lussac's law of combining volumes of gases

the law that states that the volumes of gases involved in a chemical change can be represented by the ratio of small whole numbers (p. 439)

#### gene

a segment of DNA that is located in a chromosome and that codes for a specific hereditary trait (p. 728)

### **Gibbs energy**

the energy in a system that is available for work (p. 362)

### Graham's law of diffusion

the law that states that the rate of diffusion of a gas is inversely proportional to the square root of the gas's density (p. 437)

### ground state

the lowest energy state of a quantized system (p. 94)

#### group

a vertical column of elements in the periodic table; elements in a group share chemical properties (p. 119)



the time required for half of a sample of a radioactive substance to disintegrate by radioactive decay or by natural processes (p. 658)

#### half-reaction

the part of a reaction that involves only oxidation or reduction (p. 608)

#### halogen

one of the elements of Group 17 (fluorine, chlorine, bromine, iodine, and astatine); halogens combine with most metals to form salts (p. 126)

#### heat

the energy transferred between objects that are at different temperatures; energy is always transferred from higher-temperature objects to lowertemperature objects until thermal equilibrium is reached (p. 41, p. 338)

#### Henry's law

the law that states that at constant temperature, the solubility of a gas in a liquid is directly proportional to the partial pressure of the gas on the surface of the liquid (p. 477)

#### Hess's law

the law that states that the amount of heat released or absorbed in a chemical reaction does not depend on the number of steps in the reaction (p. 353)

### heterogeneous

composed of dissimilar components (p. 26)

#### homogeneous

describes something that has a uniform structure or composition throughout (p. 26)

#### Hund's rule

the rule that states that for an atom in the ground state, the number of unpaired electrons is the maximum possible and these unpaired electrons have the same spin (p. 98)

#### hydration

the strong affinity of water molecules for particles of dissolved or suspended substances that causes electrolytic dissociation (p. 472)

### hydrocarbon

an organic compound composed only of carbon and hydrogen (p. 680)

### hydrogen bond

the intermolecular force occurring when a hydrogen atom that is bonded to a highly electronegative atom of one molecule is attracted to two unshared electrons of another molecule (p. 387)

### hydrolysis

a chemical reaction between water and another substance to form two or more new substances; a reaction between water and a salt to create an acid or a base (p. 716)

### hvdronium ion

an ion consisting of a proton combined with a molecule of water;  $H_3O^+$  (p. 480)

### hypothesis

a theory or explanation that is based on observations and that can be tested (p. 50)

### ideal gas

an imaginary gas whose particles are infinitely small and do not interact with each other (p. 433)

### ideal gas law

the law that states the mathematical relationship of pressure (P), volume (V), temperature (T), the gas constant (R), and the number of moles of a gas (n); PV =nRT (p. 434)

### immiscible

describes two or more liquids that do not mix with each other (p. 470)

#### indicator

a compound that can reversibly change color depending on the pH of the solution or other chemical change (p. 546)

### intermediate

a substance that forms in a middle stage of a chemical reaction and is considered a stepping stone between the parent substance and the final product (p. 589)

### intermolecular forces

the forces of attraction between molecules (p. 386)

#### ion

an atom, radical, or molecule that has gained or lost one or more electrons and has a negative or positive charge (p. 161)

#### isomer

one of two or more compounds that have the same chemical composition but different structures (p. 686)

#### isotope

an atom that has the same number of protons (atomic number) as other atoms of the same element do but that has a different number of neutrons (atomic mass) (p. 88)

### kinetic energy

the energy of an object that is due to the object's motion (p. 42)

### kinetic-molecular theory

a theory that explains that the behavior of physical systems depends on the combined actions of the molecules constituting the system (p. 421)

### lanthanide

a member of the rare-earth series of elements, whose atomic numbers range from 58 (cerium) to 71 (lutetium) (p. 130)

#### lattice energy

the energy associated with constructing a crystal lattice relative to the energy of all constituent atoms separated by infinite distances (p. 168)

### law

a summary of many experimental results and observations; a law tells how things work (p. 52)

### law of conservation of energy

the law that states that energy cannot be created or destroyed but can be changed from one form to another (p. 40)

### law of conservation of mass

the law that states that mass cannot be created or destroyed in ordinary chemical and physical changes (p. 52, p. 76)

### law of definite proportions

the law that states that a chemical compound always contains the same elements in exactly the same proportions by weight or mass (p. 75)

### law of multiple proportions

the law that states that when two elements combine to form two or more compounds, the mass of one element that combines with a given mass of the other is in the ratio of small whole numbers (p. 77)

#### Le Châtelier's principle

the principle that states that a system in equilibrium will oppose a change in a way that helps eliminate the change (p. 512)

### **Lewis structure**

a structural formula in which electrons are represented by dots; dot pairs or dashes between two atomic symbols represent pairs in covalent bonds (p. 199)

#### limiting reactant

the substance that controls the quantity of product that can form in a chemical reaction (p. 313)

### London dispersion force

the intermolecular attraction resulting from the uneven distribution of electrons and the creation of temporary dipoles (p. 390)

# main-group element

an element in the s-block or p-block of the periodic table (p. 124)

#### mass

a measure of the amount of matter in an object; a fundamental property of an object that is not affected by the forces that act on the object, such as the gravitational force (p. 10)

### mass defect

the difference between the mass of an

atom and the sum of the masses of the atom's protons, neutrons, and electrons (p. 644)

#### mass number

the sum of the numbers of protons and neutrons in the nucleus of an atom (p. 85)

### matter

anything that has mass and takes up space (p. 10)

### melting

the change of state in which a solid becomes a liquid by adding heat or changing pressure (p. 383)

### melting point

the temperature and pressure at which a solid becomes a liquid (p. 383)

### miscible

describes two or more liquids that can dissolve into each other in various proportions (p. 470)

#### mixture

a combination of two or more substances that are not chemically combined (p. 25)

### molarity

a concentration unit of a solution expressed as moles of solute dissolved per liter of solution (p. 462)

#### molar mass

the mass in grams of 1 mol of a substance (p. 101, p. 230)

#### mole

the SI base unit used to measure the amount of a substance whose number of particles is the same as the number of atoms of carbon in exactly 12 g of carbon-12 (p. 101, p. 224)

#### molecular formula

a chemical formula that shows the number and kinds of atoms in a molecule, but not the arrangement of the atoms (p. 244)

### molecular orbital

the region of high probability that is occupied by an individual electron as it travels with a wavelike motion in the three-dimensional space around one of two or more associated nuclei (p. 191)

#### molecule

the smallest unit of a substance that keeps all of the physical and chemical properties of that substance; it can consist of one atom or two or more atoms bonded together (p. 23)

### monosaccharide

a simple sugar that is the basic subunit of a carbohydrate (p. 712)



### neutral

describes an aqueous solution that contains equal concentrations of hydronium ions and hydroxide ions (p. 542)

### neutralization reaction

the reaction of the ions that characterize acids (hydronium ions) and the ions that characterize bases (hydroxide ions) to form water molecules and a salt (p. 548)



#### neutron

a subatomic particle that has no charge and that is found in the nucleus of an atom (p. 82)

### newton

the SI unit for force; the force that will increase the speed of a 1 kg mass by 1 m/s each second that the force is applied (abbreviation, N) (p. 419)

### noble gas

an unreactive element of Group 18 of the periodic table; the nobles gases are helium, neon, argon, krypton, xenon, or radon (p. 127)

### nonelectrolyte

a liquid or solid substance or mixture that does not allow an electric current (p. 479)

#### nonpolar covalent bond

a covalent bond in which the bonding electrons are equally attracted to both bonded atoms (p. 194)

### nuclear fission

the splitting of the nucleus of a large atom into two or more fragments; releases additional neutrons and energy (p. 654)

### nuclear fusion

the combination of the nuclei of small atoms to form a larger nucleus; releases energy (p. 656)

#### nuclear reaction

a reaction that affects the nucleus of an atom (p. 143)

### nucleic acid

an organic compound, either RNA or DNA, whose molecules are made up of one or two chains of nucleotides and carry genetic information (p. 725)

#### nucleon

a proton or neutron (p. 642)

### nucleus

in physical science, an atom's central region, which is made up of protons and neutrons (p. 81)

#### nuclide

an atom that is identified by the number of protons and neutrons in its nucleus (p. 642)



### octet rule

a concept of chemical bonding theory that is based on the assumption that atoms tend to have either empty valence shells or full valence shells of eight electrons (p. 159)

#### orbital

a region in an atom where there is a high probability of finding electrons (p. 91)

#### order

in chemistry, a classification of chemical reactions that depends on the number of molecules that appear to enter into the reaction (p. 586)

#### oxidation

a reaction that removes one or more elec-

trons from a substance such that the substance's valence or oxidation state increases (p. 604)

#### oxidation number

the number of electrons that must be added to or removed from an atom in a combined state to convert the atom into the elemental form (p. 606)

### oxidation-reduction reaction

any chemical change in which one species is oxidized (loses electrons) and another species is reduced (gains electrons); also called redox reaction (p. 605)

#### oxidizing agent

the substance that gains electrons in an oxidation-reduction reaction and that is reduced (p. 611)

### partial pressure

the pressure of each gas in a mixture (p. 439)

### pascal

the SI unit of pressure; equal to the force of 1 N exerted over an area of 1 m<sup>2</sup> (abbreviation, Pa) (p. 419)

### Pauli exclusion principle

the principle that states that two particles of a certain class cannot be in exactly the same energy state (p. 96)

#### peptide bond

the chemical bond that forms between the carboxyl group of one amino acid and the amino group of another amino acid (p. 718)

#### percentage composition

the percentage by mass of each element in a compound (p. 241)

### period

in chemistry, a horizontal row of elements in the periodic table (p. 122)

#### periodic law

the law that states that the repeating chemical and physical properties of elements change periodically with the atomic numbers of the elements (p. 119)

### pН

a value that is used to express the acidity or alkalinity (basicity) of a system; each whole number on the scale indicates a tenfold change in acidity; a pH of 7 is neutral, a pH of less than 7 is acidic, and a pH of greater than 7 is basic (p. 542)

### phase

in chemistry, a part of matter that is uniform (p. 399)

### phase diagram

a graph of the relationship between the physical state of a substance and the temperature and pressure of the substance (p. 402)

### photosynthesis

the process by which plants, algae, and some bacteria use sunlight, carbon dioxide, and water to produce carbohydrates and oxygen (p. 734)

#### physical change

a change of matter from one form to another without a change in chemical properties (p. 39)

### physical property

a characteristic of a substance that does not involve a chemical change, such as density, color, or hardness (p. 15)

### polar covalent bond

a covalent bond in which a pair of electrons shared by two atoms is held more closely by one atom (p. 194)

### polyatomic ion

an ion made of two or more atoms (p. 178)

### polymer

a large molecule that is formed by more than five monomers, or small units (p. 696)

#### polypeptide

a long chain of several amino acids (p. 718)

#### polysaccharide

one of the carbohydrates made up of long chains of simple sugars; polysaccharides include starch, cellulose, and glycogen (p. 712)

#### precision

the exactness of a measurement (p. 55)

### pressure

the amount of force exerted per unit area of a surface (p. 419)

### product

a substance that forms in a chemical reaction (p. 8)

### protein

an organic compound that is made of one or more chains of amino acids and that is a principal component of all cells (p. 717)

#### proton

a subatomic particle that has a positive charge and that is found in the nucleus of an atom; the number of protons of the nucleus is the atomic number, which determines the identity of an element (p. 82)

#### pure substance

a sample of matter, either a single element or a single compound, that has definite chemical and physical properties (p. 22)



### quantity

something that has magnitude, size, or amount (p. 12)

### quantum number

a number that specifies the properties of electrons (p. 95)



#### the process by which an unstable nucleus emits one or more particles or energy in the form of electromagnetic radiation (p. 648)

887

### rate-determining step

in a multistep chemical reaction, the step that has the lowest velocity, which determines the rate of the overall reaction (p. 589)

### rate law

the expression that shows how the rate of formation of product depends on the concentration of all species other than the solvent that take part in a reaction (p. 586)

### reactant

a substance or molecule that participates in a chemical reaction (p. 8)

### reaction mechanism

the way in which a chemical reaction takes place; expressed in a series of chemical equations (p. 586)

### reaction rate

the rate at which a chemical reaction takes place; measured by the rate of formation of the product or the rate of disappearance of the reactants (p. 578)

### recombinant DNA

DNA molecules that are artificially created by combining DNA from different sources (p. 732)

### reducing agent

a substance that has the potential to reduce another substance (p. 611)

### reduction

a chemical change in which electrons are gained, either by the removal of oxygen, the addition of hydrogen, or the addition of electrons (p. 605)

### resonance structure

in chemistry, any one of two or more possible configurations of the same compound that have identical geometry but different arrangements of electrons (p. 206)

### respiration

in chemistry, the process by which cells produce energy from carbohydrates; atmospheric oxygen combines with glucose to form water and carbon dioxide (p. 736)

### reversible reaction

a chemical reaction in which the products re-form the original reactants (p. 497)

### salt

an ionic compound that forms when a metal atom or a positive radical replaces the hydrogen of an acid (p. 167)

### saturated hvdrocarbon

an organic compound formed only by carbon and hydrogen linked by single bonds (p. 688)

#### saturated solution

a solution that cannot dissolve any more solute under the given conditions (p. 474)

### scientific method

a series of steps followed to solve prob-

lems, including collecting data, formulating a hypothesis, testing the hypothesis, and stating conclusions (p. 46)

### self-ionization constant of water, Kw

the product of the concentrations of the two ions that are in equilibrium with water;  $[H_3O^+][OH^-]$  (p. 540)

### significant figure

a prescribed decimal place that determines the amount of rounding off to be done based on the precision of the measurement (p. 56)

### single bond

a covalent bond in which two atoms share one pair of electrons (p. 200)

### soap

a substance that is used as a cleaner and that dissolves in water (p. 484)

### solubility

the ability of one substance to dissolve in another at a given temperature and pressure; expressed in terms of the amount of solute that will dissolve in a given amount of solvent to produce a saturated solution (p. 468)

### solubility equilibrium

the physical state in which the opposing processes of dissolution and crystallization of a solute occur at equal rates (p. 476)

### solubility product constant

the equilibrium constant for a solid that is in equilibrium with the solid's dissolved ions (p. 507)

### solute

in a solution, the substance that dissolves in the solvent (p. 455)

### solution

a homogeneous mixture of two or more substances uniformly dispersed throughout a single phase (p. 454)

### solvent

in a solution, the substance in which the solute dissolves (p. 455)

### specific heat

the quantity of heat required to raise a unit mass of homogeneous material 1 K or 1°C in a specified way given constant pressure and volume (p. 45)

### spectator ions

ions that are present in a solution in which a reaction is taking place but that do not participate in the reaction (p. 286)

### standard electrode potential

the potential developed by a metal or other material immersed in an electrolyte solution relative to the potential of the hydrogen electrode, which is set at zero (p. 622)

### standard solution

a solution of known concentration (p. 550)

### standard temperature and pressure

for a gas, the temperature of 0°C and the pressure 1.00 atm (p. 420)

### states of matter

the physical forms of matter, which are

solid, liquid, gas, and plasma (p. 6)

### stoichiometry

the proportional relationships between two or more substances during a chemical reaction (p. 303)

### strong acid

an acid that ionizes completely in a solvent (p. 532)

### strong base

a base that ionizes completely in a solvent (p. 534)

### strong force

the interaction that binds nucleons together in a nucleus (p. 643)

### sublimation

the process in which a solid changes directly into a gas (The term is sometimes also used for the reverse process.) (p. 383)

#### substitution reaction

a reaction in which one or more atoms replace another atom or group of atoms in a molecule (p. 696)

### superheavy element

an element whose atomic number is greater than 106 (p. 147)

### supersaturated solution

a solution that holds more dissolved solute than is required to reach equilibrium at a given temperature (p. 475)

### surface tension

the force that acts on the surface of a liquid and that tends to minimize the area of the surface (p. 380)

### surfactant

a compound that concentrates at the boundary surface between two immiscible phases, solid-liquid, liquid-liquid, or liquid-gas (p. 484)

#### suspension

a mixture in which particles of a material are more or less evenly dispersed throughout a liquid or gas (p. 454)

### synthesis reaction

a reaction in which two or more substances combine to form a new compound (p. 277)



a measure of how hot (or cold) something is; specifically, a measure of the average kinetic energy of the particles in an object (p. 43, p. 339)

#### thermodynamics

the branch of science concerned with the energy changes that accompany chemical and physical changes (p. 348)

#### titrant

a solution of known concentration that is used to titrate a solution of unknown concentration (p. 550)

### titration

a method to determine the concentration of a substance in solution by adding a



solution of known volume and concentration until the reaction is completed, which is usually indicated by a change in color (p. 550)

### transition range

the pH range over which a variation in a chemical indicator can be observed (p. 554)

#### transition metal

one of the metals that can use the inner shell before using the outer shell to bond (p. 129)

### triple bond

a covalent bond in which two atoms share three pairs of electrons (p. 205)

### triple point

the temperature and pressure conditions at which the solid, liquid, and gaseous phases of a substance coexist at equilibrium (p. 402)



#### unit

a quantity adopted as a standard of measurement (p. 12)

#### unit cell

the smallest portion of a crystal lattice that shows the three-dimensional pattern of the entire lattice (p. 175)

#### unsaturated hydrocarbon

a hydrocarbon that has available valence bonds, usually from double or triple bonds with carbon (p. 688)

#### unsaturated solution

a solution that contains less solute than a saturated solution does and that is able to dissolve additional solute (p. 474)

#### unshared pair

a nonbonding pair of electrons in the valence shell of an atom; also called lone pair (p. 200)

### valence electron

an electron that is found in the outermost shell of an atom and that determines the atom's chemical properties (p. 119, p. 199)



### vapor pressure

the partial pressure exerted by a vapor that is in equilibrium with its liquid state at a given temperature (p. 400)

### voltage

the potential difference or electromotive force, measured in volts; it represents the amount of work that moving an electric charge between two points would take (p. 613)

#### volume

a measure of the size of a body or region in three-dimensional space (p. 10)

#### **VSEPR theory**

a theory that predicts some molecular shapes based on the idea that pairs of valence electrons surrounding an atom repel each other (p. 209)



### weak acid

an acid that releases few hydrogen ions in aqueous solution (p. 532)

### weak base

a base that releases few hydroxide ions in aqueous solution (p. 534)

### weight

a measure of the gravitational force exerted on an object; its value can change with the location of the object in the universe (p. 10)

#### accuracy/exactitud

término que describe qué tanto se aproxima una medida al valor verdadero de la cantidad medida (p. 55)

## acid-ionization constant/constante de ionización ácida, el término K<sub>a</sub>

la constante de equilibrio para una reacción en la cual un ácido dona un protón al agua (p. 559)

#### actinide/actínido

cualquiera de los elementos de la serie de los actínidos, los cuales tienen números atómicos del 89 (actinio, Ac) al 103 (laurencio, Lr) (p. 130)

### activated complex/complejo activado

una molécula que está en un estado inestable, intermedio entre los reactivos y los productos en una reacción química (p. 590)

### activation energy/energía de activación

la cantidad mínima de energía que se requiere para iniciar una reacción química (p. 590)

### activity series/serie de actividad

una serie de elementos que tienen propiedades similares y que están ordenados en orden descendiente respecto a su actividad química; algunos ejemplos de series de actividad incluyen a los metales y los halógenos (p. 280)

### actual yield/rendimiento real

la cantidad medida del producto de una reacción (p. 316)

### addition reaction/reacción de adición

una reacción en la que se añade un átomo o una molécula a una molécula insaturada (p. 696)

### alkali metal/metal alcalino

uno de los elementos del Grupo 1 de la tabla periódica (litio, sodio, potasio, rubidio, cesio y francio) (p. 125)

## alkaline-earth metal/metal alcalinotérreo

uno de los elementos del Grupo 2 de la tabla periódica (berilio, magnesio, calcio, estroncio, bario y radio) (p. 126)

### alkane/alcano

un hidrocarburo formado por una cadena simple o ramificada de carbonos que únicamente contiene enlaces sencillos (p. 681)

### alkene/alqueno

un hidrocarburo que contiene uno o más enlaces dobles (p. 681)

### alkyne/alquino

un hidrocarburo que contiene uno o más enlaces triples (p. 681)

### alloy/aleación

una mezcla sólida o líquida de dos o más metales (p. 130)

#### amino acid/aminoácido

cualquiera de las 20 distintas moléculas orgánicas que contienen un grupo carboxilo y un grupo amino y que se combinan para formar proteínas (p. 717)

### amphoteric/anfotérico

término que describe una substancia, como el agua, que tiene propiedades tanto de ácido como de base (p. 538)

#### anion/anión

un ion que tiene carga negativa (p. 161)

### anode/ánodo

el electrodo en cuya superficie ocurre la oxidación; los aniones migran hacia el ánodo y los electrones se alejan del sistema por el ánodo (p. 614)

#### aromatic hydrocarbon/hidrocarburo aromático

un hidrocarburo que tiene anillos de seis carbonos y que normalmente es muy reactivo (p. 682)

### atom/átomo

la unidad más pequeña de un elemento que conserva las propiedades de ese elemento (p. 21)

### atomic mass/masa atómica

la masa de un átomo, expresada en unidades de masa atómica (p. 100)

### atomic number/número atómico

el número de protones en el núcleo de un átomo; el número atómico es el mismo para todos los átomos de un elemento (p. 84)

### ATP/ATP

adenosín trifosfato; molécula orgánica que funciona como la fuente principal de energía para los procesos celulares; formada por una base nitrogenada, un azúcar y tres grupos fosfato (p. 737)

### Aufbau principle/principio de Aufbau

el principio que establece que la estructura de cada elemento sucesivo se obtiene añadiendo un protón al núcleo del átomo y un electrón a un orbital de menor energía que se encuentre disponible (p. 245)

### average atomic mass/masa atómica promedio

el promedio ponderado de las masas de todos los isótopos de un elemento que se encuentran en la naturaleza (p. 235)

### Avogadro's law/ley de Avogadro

la ley que establece que volúmenes iguales de gases a la misma temperatura y presión contienen el mismo número de moléculas (p. 432)

### Avogadro's number/número de Avogadro

 $6.02 \times 10^{23}$ , el número de átomos o moléculas que hay en 1 mol (p. 101, p. 224)

## beta particle/partícula beta

un electrón con carga, emitido durante ciertos tipos de desintegración radiactiva, como por ejemplo, durante la desintegración beta (p. 649)

### boiling point/punto de ebullición

la temperatura y presión a la que un líquido y un gas están en equilibrio (p. 382)

#### bond energy/energía de enlace

la energía que se requiere para romper los enlaces de 1 mol de un compuesto químico (p. 192)

### bond length/longitud de enlace

la distancia entre dos átomos que están enlazados en el punto en que su energía potencial es mínima; la distancia promedio entre los núcleos de dos átomos enlazados (p. 192)

#### bond radius/radio de enlace

la distancia mitad del centro al centro de dos como los átomos que se pegan juntos (p. 135)

#### Boyle's law/ley de Boyle

la ley que establece que para una cantidad fija de gas a una temperatura constante, el volumen del gas aumenta a medida que su presión disminuye y el volumen del gas disminuye a medida que su presión aumenta (p. 424)

#### Brønsted-Lowry acid/ácido de Brønsted-Lowry

una substancia que le dona un protón a otra substancia (p. 535)

### Brønsted-Lowry base/base de Brønsted-Lowry

una substancia que acepta un protón (p. 536)

### buffer/búfer

una solución que contiene un ácido débil y su base conjugada y que neutraliza pequeñas cantidades de ácidos y bases que se le añaden (p. 561)



### calorimeter/calorímetro

un aparato que se usa para medir la cantidad de calor absorbido o liberado en un cambio físico o químico (p. 351)

### calorimetry/calorimetría

la medida de las constantes relacionadas con el calor, tales como el calor específico o el calor latente (p. 351)

### carbohydrate/carbohidrato

cualquier compuesto orgánico que está hecho de carbono, hidrógeno y oxígeno y que proporciona nutrientes a las células de los seres vivos (p. 712)

### catalysis/catálisis

la aceleración de una reacción química por un catalizador (p. 593)

#### catalyst/catalizador

una substancia que cambia la tasa de una reacción química sin ser consumida ni cambiar significativamente (p. 593)

#### cathode/cátodo

el electrodo en cuya superficie ocurre la reducción (p. 613)

### cation/catión

un ion que tiene carga positiva (p. 161)

### chain reaction/reacción en cadena

una reacción en la que un cambio en una sola molécula hace que muchas moléculas cambien, hasta que se forma un compuesto estable (p. 654)

### **Charles's law/ley de Charles**

la ley que establece que para una cantidad fija de gas a una presión constante, el volumen del gas aumenta a medida que su temperatura aumenta y el volumen del gas disminuye a medida que su temperatura disminuye (p. 426)

#### chemical/substancia química

cualquier substancia que tiene una composición definida (p. 4)

#### chemical change/cambio químico

un cambio que ocurre cuando una o más substancias se transforman en substancias totalmente nuevas con propiedades diferentes (p. 39)

### chemical equation/ecuación química

una representación de una reacción química que usa símbolos para mostrar la relación entre los reactivos y los productos (p. 263)

### chemical equilibrium/equilibrio químico

un estado de equilibrio en el que la tasa de la reacción directa es igual a la tasa de la reacción inversa y las concentraciones de los productos y reactivos no sufren cambios (p. 497)

### chemical kinetics/cinética química

el área de la química que se ocupa del estudio de las tasas de reacción y de los mecanismos de reacción (p. 576)

### chemical property/propiedad química

una propiedad de la materia que describe la capacidad de una substancia de participar en reacciones químicas (p. 18)

### chemical reaction/reacción química

el proceso por medio del cual una o más substancias cambian para producir una o más substancias distintas (p. 5, p. 260)

#### clone/clon

un organismo producido por reproducción asexual que es genéticamente idéntico a su progenitor; clonar significa hacer un duplicado genético (p. 731)

#### coefficient/coeficiente

un número entero pequeño que aparece como un factor frente a una fórmula en una ecuación química (p. 268)

### colligative property/propiedad coligativa

una propiedad que se determina por el número de partículas presentes en un sistema, pero que es independiente de las propiedades de las partículas mismas (p. 482)

### colloid/coloide

una mezcla formada por partículas diminutas que son de tamaño intermedio entre las partículas de las soluciones y las de las suspensiones y que se encuentran suspendidas en un líquido, sólido o gas (p. 456)

### combustion reaction/reacción de combustión

la reacción de oxidación de un compuesto orgánico, durante la cual se libera calor (p. 276)

### common-ion effect/efecto del ion común

el fenómeno en el que la adición de un ion común a dos solutos produce precipitación o reduce la ionización (p. 517)

### compound/compuesto

una substancia formada por átomos de dos o más elementos diferentes unidos por enlaces químicos (p. 24)

### concentration/concentración

la cantidad de una cierta substancia en una cantidad determinada de mezcla, solución o mena (p. 460)

#### condensation/condensación

el cambio de estado de gas a líquido (p. 382)

#### condensation reaction/reacción de condensación

una reacción química en la que dos o más moléculas se combinan para producir agua u otra molécula simple (p. 699, p. 715)

### conductivity/conductividad

la capacidad de conducir una corriente eléctrica (p. 478)

### conjugate acid/ácido conjugado

un ácido que se forma cuando una base gana un protón (p. 537)

### conjugate base/base conjugada

una base que se forma cuando un ácido pierde un protón (p. 537)

### conversion factor/factor de conversió

una razón que se deriva de la igualdad entre dos unidades diferentes y que se puede usar para convertir una unidad en otra (p. 13)

#### corrosion/corrosión

la destrucción gradual de un metal o de una aleación como resultado de procesos químicos tales como la oxidación o la acción de un agente químico (p. 620)

### covalent bond/enlace covalente

un enlace formado cuando los átomos comparten uno más pares de electrones (p. 191)

#### critical mass/masa crítica

la cantidad mínima de masa de un isótopo fisionable que proporciona el número de neutrones que se requieren para sostener una reacción en cadena (p. 654)

#### critical point/punto crítico

la temperatura y presión a la que los estados líquido y gaseoso de una substancia se vuelven idénticos para formar una fase (p. 402)

### crystal lattice/red cristalina

el patrón regular en el que un cristal está ordenado (p. 174)

### Dalton's Law of Partial Pressures/ley de Dalton de las presiones parciales

D

la ley que establece que la presión total de una mezcla de gases es igual a la suma de las presiones parciales de los gases componentes (p. 439)

### decomposition reaction/reacción de descomposición

una reacción en la que un solo compuesto se descompone para formar dos o más substancias más simples (p. 278)

### density/densidad

la relación entre la masa de una substancia y su volumen; comúnmente se expresa en gramos por centímetro cúbico para los sólidos y líquidos, y como gramos por litro para los gases (p. 16)

#### denature/desnaturalice

para hacer una proteína perder sus estructuras terciarias y cuaternarios (p. 723)

### detergent/detergente

un limpiador no jabonoso, soluble en agua, que emulsiona la suciedad y el aceite (p. 484)

#### diffusion/difusión

el movimiento de partículas de regiones de mayor densidad a regiones de menor densidad (p. 436)

### dipole/dipolo

una molécula o parte de una molécula que contiene regiones cargadas tanto positiva como negativamente (p. 195)

### dipole-dipole forces/fuerzas dipolo-dipolo

interacciones entre moléculas polares (p. 386)

### disaccharide/disacárido

un azúcar formada a partir de dos monosacáridos (p. 712)

#### dissociation/disociación

la separación de una molécula en moléculas más simples, átomos, radicales o iones (p. 472)

### DNA/ADN

ácido desoxirribonucleico, el material que contiene la información que determina las características que se heredan (p. 726)

### DNA fingerprint/huella de ADN

el patrón de bandas que se obtiene cuando los fragmentos de ADN de un individuo se separan (p. 730)

#### double bond/doble enlace

un enlace covalente en el que dos átomos comparten dos pares de electrones (p. 204)

### double-displacement reaction/reacción de doble desplazamiento

una reacción en la que un gas, un precipitado sólido o un compuesto molecular se forma a partir del intercambio aparente de iones entre dos compuestos (p. 283)

### effusion/efusión

el paso de un gas bajo presión a través de una abertura diminuta (p. 437)

### electrochemical cell/celda electroquímica

un sistema que contiene dos electrodos separados por una fase electrolítica (p. 615)

### electrochemistry/electroquímica

la rama de la química que se ocupa del estudio de la relación entre las fuerzas eléctricas y las reacciones químicas (p. 614)

### electrode/electrodo

un conductor que se usa para establecer contacto eléctrico con una parte no metálica de un circuito, tal como un electrolito (p. 615)

### electrolysis/electrólisis

el proceso por medio del cual se utiliza una corriente eléctrica para producir una reacción química, como por ejemplo, la descomposición del agua (p. 629)

### electrolyte/electrolito

una substancia que se disuelve en agua y crea una solución que conduce la corriente eléctrica (p. 478)

### electrolytic cell/celda electrolítica

un aparato electroquímico en el que se da lugar la electrólisis cuando hay una corriente eléctrica en el aparato (p. 629)

#### electromagnetic spectrum/espectro electromagnético

todas las frecuencias o longitudes de onda de la radiación electromagnética (p. 92)

### electron/electrón

una partícula subatómica que tiene carga negativa (p. 80)

## electron shielding/blindaje de los electrónes

la reducción de la fuerza atractiva entre un núcleo positivamente cargado y sus electrones exteriores debido a la cancelación de algo de la carga positiva por las cargas negativas de los electrones internos (p. 133)

## electron configuration/configuración electrónica

el ordenamiento de los electrones en un átomo (p. 96)

#### electronegativity/electronegatividad

una medida de la capacidad de un átomo de un compuesto químico de atraer electrones (p. 137)

### electroplating/electrochapado

el proceso de recubrir o aplicar una capa de un metal a un objeto (p. 630)

#### element/elemento

una substancia que no se puede separar o descomponer en substancias más simples por medio de métodos químicos; todos los átomos de un elemento tienen el mismo número atómico (p. 22)

## elimination reaction/reacción de eliminación

una reacción en la que se remueve una molécula simple, como el agua o el amoníaco, y se produce un nuevo compuesto (p. 699)

### empirical formula/fórmula empírica

la composición de un compuesto en función del número relativo y el tipo de átomos que hay en la proporción más simple (p. 242)

### emulsion/emulsión

cualquier mezcla de dos o más líquidos inmiscibles en la que un líquido se encuentra disperso en el otro (p. 484)

### endothermic/endotérmico

término que describe un proceso en que se absorbe calor del ambiente (p. 40)

### end point/punto de equivalencia

el punto en una titulación en el que ocurre un cambio marcado de color (p. 554)

#### energy/energía

la capacidad de realizar un trabajo (p. 38)

### enthalpy/entalpía

la suma de la energía interna de un sistema más el producto del volumen del sistema multiplicado por la presión que el sistema ejerce en su ambiente (p. 340)

### entropy/entropía

una medida del grado de aleatoriedad o desorden de un sistema (p. 358)

### enzyme/enzima

un tipo de proteína que acelera las reacciones metabólicas en las plantas y animales, sin ser modificada permanentemente ni ser destruida (p. 595, p. 722)

### equilibrium/equilibrio

en química, el estado en el que un proceso químico y el proceso químico inverso ocurren a la misma tasa, de modo que las concentraciones de los reactivos y los productos no cambian (p. 400)

## equilibrium constant/constante de equilibrio

un número que relaciona las concentraciones de los materiales de inicio y los productos de una reacción química reversible a una temperatura dada (p. 503)

### evaporation/evaporación

el cambio de una substancia de líquido a gas (p. 39, p. 382)

### excess reactant/reactivo en exceso

la substancia que no se usa por completo en una reacción (p. 313)

### excited state/estado de excitación

un estado en el que un átomo tiene más energía que en su estado fundamental (p. 94)

### exothermic/exotérmico

término que describe un proceso en el que un sistema libera calor al ambiente (p. 40)



### freezing/congelamiento

el cambio de estado de líquido a sólido al eliminar calor del líquido (p. 383)

### freezing point/punto de congelación

la temperatura a la que un sólido y un líquido están en equilibrio a 1 atm de presión; la temperatura a la que una substancia en estado líquido se congela (p. 383)

### functional group/grupo funcional

la porción de una molécula que está involucrada en una reacción química y que determina las propiedades de muchos compuestos orgánicos (p. 683)



### gamma ray/rayo gamma

el fotón de alta energía emitido por un núcleo durante la fisión y la desintegración radiactiva (p. 649)

### Gay-Lussac's law/ley de Gay-Lussac

la ley que establece que la presión por un gas a volumen constante es directamente proporcional a la temperatura absoluta (p. 430)

### Gay-Lussac's law of combining volumes of gases/ley de combinación de los volúmenes de los gases de Gay-Lussac

la ley que establece que los volúmenes de los gases que participan en un cambio químico se pueden representar por razones de números pequeños enteros (p. 439)

#### gene/gene

un segmento de ADN ubicado en un cromosoma, que codifica para un carácter hereditario específico (p. 728)

### **Gibbs energy/energia Gibbs**

la energía de un sistema disponible para realizar un trabajo (p. 362)

## Graham's law of diffusion/ley de efusión de Graham

la ley que establece que la tasa de difusión de un gas es inversamente proporcional a la raíz cuadrada de su densidad (p. 437)

### ground state/estado fundamental

el estado de energía más bajo de un sistema cuantificado (p. 94)

### group/grupo

una columna vertical de elementos de la tabla periódica; los elementos de un grupo comparten propiedades químicas (p. 119)



### half-life/vida media

el tiempo que tarda la mitad de una muestra de una substancia radiactiva en desintegrarse por desintegración radiactiva o por procesos naturales (p. 658)

#### half-reaction/media reacción

la parte de una reacción que sólo involucra oxidación o reducción (p. 608)

#### halogen/halógeno

uno de los elementos del Grupo 17 (flúor, cloro, bromo, vodo v ástato); se combinan con la mayoría de los metales para formar sales (p. 126)

#### heat/calor

la transferencia de energía entre objetos que están a temperaturas diferentes; la energía siempre se transfiere de los objetos que están a la temperatura más alta a los objetos que están a una temperatura más baja, hasta que se llega a un equilibrio térmico (p. 41, p. 338)

### Henry's law/ley de Henry

la ley que establece que a una temperatura constante, la solubilidad de un gas en un líquido es directamente proporcional a la presión parcial de un gas en la superficie del líquido (p. 477)

#### Hess's law/ley de Hess

la ley que establece que la cantidad de calor liberada o absorbida en una reacción química no depende del número de pasos que tenga la reacción (p. 353)

### heterogeneous/heterogéneo

compuesto de componentes que no son iguales (p. 26)

### homogeneous/homogéneo

término que describe a algo que tiene una estructura o composición global uniforme (p. 26)

#### Hund's rule/regla de Hund

la regla que establece que para un átomo en estado fundamental, el número de electrones no apareados es el máximo posible y que estos electrones no apareados tienen el mismo espín (p. 98)

### hydration/hidratación

la fuerte afinidad de las moléculas del agua a partículas de substancias disueltas o suspendidas que causan disociación electrolítica (p. 472)

### hydrocarbon/hidrocarburo

un compuesto orgánico compuesto únicamente por carbono e hidrogeno (p. 680)

### hydrogen bond/enlace de hidrógeno

la fuerza intermolecular producida por un átomo de hidrógeno que está unido a un átomo muy electronegativo de una molécula y que experimenta atracción a dos electrones no compartidos de otra molécula (p. 387)

### hydrolysis/hidrólisis

una reacción química entre el agua y otras substancias para formar dos o más substancias nuevas; una reacción entre el agua y una sal para crear un ácido o una base (p. 716)

### hydronium ion/ion hidronio

un ion formado por un protón combinado con una molécula de agua; H<sub>3</sub>O<sup>+</sup> (p. 480)

### hypothesis/hipótesis

una teoría o explicación basada en observaciones y que se puede probar (p. 50)

#### ideal gas/gas ideal

un gas imaginario con partículas que son infinitamente pequeñas y que no interactúan unas con otras (p. 433)

### ideal gas law/ley de los gases ideales

la ley que establece la relación matemática entre la presión (P), volumen (V), temperatura (T), la constante de los gases (R) y el número de moles de un gas (n); PV = nRT (p. 434)

### immiscible/inmiscible

término que describe dos o más líquidos que no se mezclan uno con otro (p. 470)

#### indicator/indicador

un compuesto que puede cambiar de color de forma reversible dependiendo del pH de la solución o de otro cambio químico (p. 546)

#### intermediate/intermediario

una substancia que se forma en un estado medio de una reacción química y que se considera un paso importante entre la substancia original y el producto final (p. 589)

#### intermolecular forces/fuerzas intermoleculares

las fuerzas de atracción entre moléculas (p. 386)

### ion/ion

un átomo, radical o molécula que ha ganado o perdido uno o más electrones y que tiene una carga negativa o positiva (p. 161)

### isomer/isómero

uno de dos o más compuestos que tienen la misma composición química pero diferentes estructuras (p. 686)

### isotope/isótopo

un átomo que tiene el mismo número de protones (número atómico) que otros átomos del mismo elemento, pero que tiene un número diferente de neutrones (masa atómica) (p. 88)

## kinetic energy/energía cinética

la energía de un objeto debido al movimiento del objeto (p. 42)

#### kinetic-molecular theory/teoría cinética molecular

una teoría que explica que el comportamiento de los sistemas físicos depende de las acciones combi nadas de las moléculas que constituyen el sistema (p. 421)



### lanthanide/lantánido

la serie de elementos de tierras raras, cuyos números atómicos van del 58 (cerio) al 71 (lutecio) (p. 130)

### lattice energy/energía de la red cristalina

la energía asociada con la construcción de

una red cristalina en relación con la energía de todos los átomos que la constituyen cuando éstos están separados por distancias infinitas (p. 168)

#### law/ley

un resumen de muchos resultados y observaciones experimentales; una ley dice cómo funcionan las cosas (p. 52)

#### law of conservation of energy/ley de la conservación de la energía

la ley que establece que la energía ni se crea ni se destruye, sólo se transforma de una forma a otra (p. 40)

#### law of conservation of mass/ley de la conservación de la masa

la ley que establece que la masa no se crea ni se destruye por cambios químicos o físicos comunes (p. 52, p. 76)

### law of definite proportions/ley de las proporciones definidas

la ley que establece que un compuesto químico siempre contiene los mismos elementos en exactamente las mismas proporciones de peso o masa (p. 75)

### law of multiple proportions/ley de las proporciones múltiples

la ley que establece que cuando dos elementos se combinan para formar dos o más compuestos, la masa de un elemento que se combina con una cantidad determinada de masa de otro elemento es en la proporción de número enteros pequeños (p. 77)

### Le Chatelier's principle/principio de Le Chatelier

el principio que establece que un sistema en equilibrio se opondrá a un cambio de modo tal que ayude a eliminar el cambio (p. 512)

#### Lewis structure/estructura de Lewis

una fórmula estructural en la que los electrones se representan por medio de puntos; pares de puntos o líneas entre dos símbolos atómicos representan pares en los enlaces covalentes (p. 199)

#### limiting reactant/reactivo limitante

la substancia que controla la cantidad de producto que se puede formar en una reacción química (p. 313)

#### London dispersion force/fuerza de dispersión de London

la atracción intermolecular que se produce como resultado de la distribución desigual de los electrones y la creación de dipolos temporales (p. 390)

### main-group element/elemento de grupo principal

un elemento que está en el bloque s- o pde la tabla periódica (p. 124)

#### mass/masa

una medida de la cantidad de materia que tiene un objeto; una propiedad fundamental de un objeto que no está afectada por las fuerzas que actúan sobre el objeto, como por ejemplo, la fuerza gravitacional (p. 10)

### mass defect/defecto de masa

la diferencia entre la masa de un átomo y la suma de la masa de los protones, neutrones y electrones del átomo (p. 644)

#### mass number/número de masa

la suma de los números de protones y neutrones que hay en el núcleo de un átomo (p. 85)

### matter/materia

cualquier cosa que tiene masa y ocupa un lugar en el espacio (p. 10)

#### melting/fusión

el cambio de estado en el que un sólido se convierte en líquido al añadir calor o al cambiar la presión (p. 383)

### melting point/punto de fusión

la temperatura y presión a la cual un sólido se convierte en líquido (p. 383)

### miscible/miscible

término que describe a dos o más líquidos que son capaces de disolverse uno en el otro en varias proporciones (p. 470)

### mixture/mezcla

una combinación de dos o más substancias que no están combinadas químicamente (p. 25)

#### molarity/molaridad

una unidad de concentración de una solución, expresada en moles de soluto disuelto por litro de solución (p. 462)

#### molar mass/masa molar

la masa en gramos de 1 mol de una substancia (p. 101, p. 230)

### mole/mol

la unidad fundamental del sistema internacional de unidades que se usa para medir la cantidad de una substancia cuyo número de partículas es el mismo que el número de átomos de carbono en exactamente 12 g de carbono-12 (p. 101, p. 224)

### molecular formula/fórmula molecular

una fórmula química que muestra el número y los tipos de átomos que hay en una molécula, pero que no muestra cómo están distribuidos (p. 244)

### molecular orbital/orbitál molecular

una región entre dos núcleos donde hay grande probabilidad de tener un electron que mueve como una onda (p. 191)

### molecule/molécula

la unidad más pequeña de una substancia que conserva todas las propiedades físicas y químicas de esa substancia; puede estar formada por un átomo o por dos o más átomos enlazados uno con el otro (p. 23)

### monosaccharide/monosacárido

un azúcar simple que es una subunidad fundamental de los carbohidratos (p. 712)



### neutral/neutro

describe una solución acuosa que contenga concentraciones iguales de los iones del hydronium y de los iones del hidróxido (p. 542)

#### neutralization reaction/reacción de neutralización

la reacción de los iones que caracterizan a los ácidos (iones hidronio) y de los iones que caracterizan a las bases (iones hidróxido) para formar moléculas de agua y una sal (p. 548)

#### neutron/neutrón

una partícula subatómica que no tiene carga y que se encuentra en el núcleo de un átomo (p. 82)

#### newton/newton

la unidad de fuerza del sistema internacional de unidades; la fuerza que aumentará la rapidez de un kg de masa en 1 m/s cada segundo que se aplique la fuerza (abreviatura: N) (p. 419)

### noble gas/gas noble

un elemento no reactivo del Grupo 18 de la tabla periódica; los gases nobles son: helio, neón, argón, criptón, xenón o radón (p. 127)

### nonelectrolyte/no-electrolito

una substancia o una mezcla líquida o sólida que no permite el flujo de una corriente eléctrica (p. 479)

## nonpolar covalent bond/enlace covalente no polar

un enlace covalente en el que los electrones de enlace tienen la misma atracción por los dos átomos enlazados (p. 194)

### nuclear fission/fisión nuclear

la partición del núcleo de un átomo grande en dos o más fragmentos; libera neutrones y energía adicionales (p. 654)

### nuclear fusion/fusión nuclear

combinación de los núcleos de átomos pequeños para formar un núcleo más grande; libera energía (p. 656)

### nuclear reaction/reacción nuclear

una reacción que afecta el núcleo de un átomo (p. 143)

### nucleic acid/ácido nucleico

un compuesto orgánico, ya sea ARN o ADN, cuyas moléculas están formadas por una o más cadenas de nucleótidos y que contiene información genética (p. 725)

#### nucleon/nucleón

un protón o neutrón (p. 642)

#### nucleus/núcleo

en ciencias físicas, la región central de un átomo, la cual está constituida por protones y neutrones (p. 81)

### nuclide/nucleido

un átomo que se identifica por el número de protones y neutrones que hay en su núcleo (p. 642)



un concepto de la teoría de formación de enlaces químicos que se basa en la suposición de que los átomos tienden a tener orbitales de valencia vacíos u orbitales de valencia llenos de ocho electrones (p. 159)

#### orbital/orbital

una región en un átomo donde hay una alta probabilidad de encontrar electrones (p. 91)

#### order/orden

en la química, una clasificación de reacciones químicas que depende del número de las moléculas que aparecen entrar en la reacción (p. 586)

### oxidation/oxidación

una reacción en la que uno o más electrones son removidos de una substancia, aumentado su valencia o estado de oxidación (p. 604)

### oxidation number/número de oxidación

el número de electrones que se deben añadir o remover de un átomo en estado de combinación para convertirlo a su forma elemental (p. 606)

## oxidation-reduction reaction/reacción de óxido-reducción

cualquier cambio químico en el que una especie se oxida (pierde electrones) y otra especie se reduce (gana electrones); también se denomina reacción redox (p. 605)

### oxidizing agent/agente oxidante

la substancia que gana electrones en una reacción de óxido-reducción y que es reducida (p. 611)



### partial pressure/presión parcial

la presión de cada gas en una mezcla (p. 439)

### pascal/pascal

la unidad de presión del sistema internacional de unidades; es igual a la fuerza de 1 N ejercida sobre un área de 1  $m^2$  (abreviatura: Pa) (p. 419)

## Pauli exclusion principle/principio de exclusión de Pauli

el principio que establece que dos partículas de una cierta clase no pueden estar en exactamente el mismo estado de energía (p. 96)

### peptide bond/enlace peptídico

el enlace químico que se forma entre el grupo carboxilo de un aminoácido y el grupo amino de otro aminoácido (p. 718)

## percentage composition/composición porcentual

el porcentaje en masa de cada elemento que forma un compuesto (p. 241)

### period/período

en química, una hilera horizontal de elementos en la tabla periódica (p. 122)

### periodic law/ley periódica

la ley que establece que las propiedades químicas y físicas repetitivas de un elemento cambian periódicamente en función del número atómico de los elementos (p. 119)

### pH/pH

un valor que expresa la acidez o la alcalinidad (basicidad) de un sistema;

cada número entero de la escala indica un cambio de 10 veces en la acidez; un pH de 7 es neutro, un pH de menos de 7 es ácido y un pH de más de 7 es básico (p. 542)

### phase/fase

en química, una parte de la materia que es uniforme (p. 399)

### phase diagram/diagrama de fases

una gráfica de la relación entre el estado físico de una substancia y la temperatura y presión de la substancia (p. 402)

### photosynthesis/fotosíntesis

el proceso por medio del cual las plantas, algas y algunas bacterias utilizan la luz solar, dióxido de carbono y agua para producir carbohidratos y oxígeno (p. 734)

#### physical change/cambio físico

un cambio de materia de una forma a otra sin que ocurra un cambio en sus propiedades químicas (p. 39)

### physical property/propiedad física

una característica de una substancia que no implica un cambio químico, tal como la densidad, el color o la dureza (p. 15)

#### polar covalent bond/enlace covalente polar

un enlace en el que un par de electrones que está siendo compartido por dos átomos se mantiene más unido a uno de los átomos (p. 194)

### polyatomic ion/ion poliatómico

un ion formado por dos o más átomos (p. 178)

### polymer/polímero

una molécula grande que está formada por más de cinco monómeros, o unidades pequeñas (p. 698)

#### polypeptide/polipéptido

una cadena larga de varios aminoácidos (p. 718)

### polysaccharide/polisacárido

uno de los carbohidratos formados por cadenas largas de azúcares simples: algunos ejemplos de polisacáridos incluyen al almidón, celulosa y glucógeno (p. 712)

### precision/precisión

la exactitud de una medición (p. 55)

### pressure/presión

la cantidad de fuerza ejercida en una superficie por unidad de área (p. 419)

product/producto una substancia que se forma en una reacción química (p. 8)

#### protein/proteína

un compuesto orgánico que está hecho de una o más cadenas de aminoácidos y que es el principal componente de todas las células (p. 717)

#### proton/protón

una partícula subatómica que tiene una carga positiva y que se encuentra en el núcleo de un átomo; el número de protones que hay en el núcleo es el número atómico, y éste determina la identidad del elemento (p. 82)

#### pure substance/substancia pura

una muestra de materia, ya sea un solo elemento o un solo compuesto, que tiene propiedades químicas y físicas definidas (p. 22)

#### quantity/cantidad

algo que tiene magnitud o tamaño (p. 12)

quantum number/número cuántico un número que especifica las propiedades de los electrones (p. 95)



#### radioactivity/radiactividad

el proceso por medio del cual un núcleo inestable emite una o más partículas o energía en forma de radiación electromagnética (p. 648)

#### rate-determining step/paso determinante de la tasa

en una reacción química de varios pasos, el paso que tiene la velocidad más baja, el cual determina la tasa global de la reacción (p. 589)

#### rate law/ley de la tasa

la expresión que muestra la manera en que la tasa de formación de producto depende de la concentración de todas las especies que participan en una reacción, excepto del solvente (p. 586)

### reactant/reactivo

una substancia o molécula que participa en una reacción química (p.8)

### reaction mechanism/mecanismo de reacción

la manera en la que ocurre una reacción química; se expresa por medio de una serie de ecuaciones químicas (p. 586)

### reaction rate/tasa de reacción

la tasa a la que ocurre una reacción química; se mide por la tasa de formación del producto o por la tasa de desaparición de los reactivos (p. 578)

### recombinant DNA/ADN recombinante

moléculas de ADN que son creadas artificialmente al combinar ADN de diferentes fuentes (p. 732)

### reducing agent/agente reductor

una substancia que tiene el potencial de reducir otra substancia (p. 611)

### reduction/reducción

un cambio químico en el que se ganan electrones, ya sea por la remoción de oxígeno, la adición de hidrógeno o la adición de electrones (p. 605)

#### resonance structure/estructura de resonancia

en la química, una de dos o más configuraciones posibles del mismo compuesto que tienen geometría idéntica pero diversos arreglos de electrones (p. 206)

#### respiration/respiración

en química, el proceso por medio del cual las células producen energía a partir de los carbohidratos; el oxígeno atmosférico

se combina con la glucosa para formar agua y dióxido de carbono (p. 736)

### reversible reaction/reacción inversa

una reacción química en la que los productos vuelven a formar los reactivos originales (p. 497)

#### salt/sal

un compuesto iónico que se forma cuando el átomo de un metal o un radical positivo reemplaza el hidrógeno de un ácido (p. 167)

#### saturated hvdrocarbon/hidrocarburo saturado

un compuesto orgánico formado sólo por carbono e hidrógeno unidos por enlaces simples (p. 688)

#### saturated solution/solución saturada

una solución que no puede disolver más soluto bajo las condiciones dadas (p. 474)

#### scientific method/método científico

una serie de pasos que se siguen para solucionar problemas, los cuales incluyen recopilar información, formular una hipótesis, comprobar la hipótesis y sacar conclusiones (p. 46)

### self-ionization constant of water, Kw

constante de la auto-ionización de agua el producto de las concentraciones de los dos iones que están en equilibrio con agua (p. 540)

#### significant figure/cifra significativa

un lugar decimal prescrito que determina la cantidad de redondeo que se hará con base en la precisión de la medición (p. 56)

### single bond/enlace simple

un enlace covalente en el que dos átomos comparten un par de electrones (p. 200)

#### soap/iabón

una sustancia que se usa como limpiador y que se disuelve en el agua (p. 484)

#### solubility/solubilidad

la capacidad de una sustancia de disolverse en otra a una temperatura y presión dadas; se expresa en términos de la cantidad de soluto que se disolverá en una cantidad determinada de solvente para producir una solución saturada (p. 468)

### solubility equilibrium/equilibrio de solubilidad

el estado físico en el que los procesos opuestos de disolución y cristalización de un soluto ocurren a la misma tasa (p. 476)

#### solubility product constant/constante del producto de solubilidad

la constante de equilibrio de un sólido que está en equilibrio con los iones disueltos del sólido (p. 507)

### solute/soluto

en una solución, la sustancia que se disuelve en el solvente (p. 455)

#### solution/solución

una mezcla homogénea de dos o más sustancias dispersas de manera uniforme en una sola fase (p. 454)

### solvent/solvente

en una solución, la sustancia en la que se disuelve el soluto (p. 455)

#### specific heat/calor específico

la cantidad de calor que se requiere para aumentar una unidad de masa de un material homogéneo 1 K ó 1°C de una manera especificada, dados un volumen y una presión constantes (p. 45)

### spectator ions/iones espectadores

iones que están presenten en una solución en la que está ocurriendo una reacción, pero que no participan en la reacción (p. 286)

## standard electrode potential/potencial estándar del electrodo

el potencial que desarrolla un metal u otro material que se encuentre sumergido en una solución de electrolitos respecto al potencial del electrodo de hidrógeno, al cual se le da un valor de cero (p. 622)

#### standard solution/solución estándar

una solución de concentración conocida (p. 550)

### standard temperature and pressure/

**temperatura y presión estándar** para un gas, la temperatura de 0°C y la presión de 1.00 atm (p. 420)

### states of matter/estados de la materia

las formas físicas de la materia, que son sólida, líquida, gaseosa y plasma (p. 6)

### stoichiometry/estequiometría

las relaciones proporcionales entre dos o más substancias durante una reacción química (p. 303)

#### strong acid/ácido fuerte

un ácido que se ioniza completamente en un solvente (p. 532)

#### strong base/base fuerte

un base que se ioniza completamente en un solvente (p. 534)

### strong force/fuerza fuerte

la interacción que mantiene unidos a los nucleones en un núcleo (p. 643)

### sublimation/sublimación

el proceso por medio del cual un sólido se transforma directamente en un gas o un gas se transforma directamente en un sólido (p. 383)

## substitution reaction/reacción de sustitución

una reacción en la cual uno o más átomos reemplazan otro átomo o grupo de átomos en una molécula (p. 696)

## superheavy element/elemento superheavy

un elemento que número atómico es mayor de 106 (p. 147)

## supersaturated solution/solución sobresaturada

una solución que contiene más soluto disuelto que el que se requiere para llegar al equilibro a una temperatura dada (p. 475)

### surface tension/tensión superficial

la fuerza de atracción entre las moléculas que están debajo de la superficie de un líquido, la cual crea una fuerza hacia adentro que tiende a evitar que el líquido fluya (p. 380)

### surfactant/surfactant

un compuesto que se concentra en la superficie del límite entre dos fases, solidliquid, líquido-líquidos, o líquido-gases inmiscibles (p. 484)

### suspension/suspensión

una mezcla en la que las partículas de un material se encuentran dispersas de manera más o menos uniforme a través de un líquido o de un gas (p. 454)

### synthesis reaction/reacción de síntesis

una reacción en la que dos o más sustancias se combinan para formar un compuesto nuevo (p. 277)



#### temperature/temperatura

una medida de qué tan caliente (o frío) está algo; específicamente, una medida de la energía cinética promedio de las partículas de un objeto (p. 43, p. 339)

### thermodynamics/termodinámica

la ramificación de la ciencia referida a los cambios de la energía que acompañan cambios del producto químico y de la comprobación (p. 348)

### titrant/titrant

una solución de la concentración sabida que se utiliza para titular una solución de la concentración desconocida (p. 550)

### titration/titulación

un método para determinar la concentración de una sustancia en una solución al añadir una solución de volumen y concentración conocidos hasta que se completa la reacción, lo cual normalmente es indicado por un cambio de color (p. 550)

### transition range/intervalo de transición

el rango de pH en el cual se puede observar una variación en un indicador químico (p. 554)

### transition metal/metal de transición

uno de los metales que tienen la capacidad de usar su orbital interno antes de usar su orbital externo para formar un enlace (p. 129)

### triple bond/enlace triple

un enlace covalente en el que dos átomos comparten tres pares de electrones (p. 205)

### triple point/punto triple

las condiciones de temperatura y presión en las que las fases sólida, líquida y gaseosa de una sustancia coexisten en equilibrio (p. 402)



### unit/unidad

una cantidad adoptada como un estándar de medición (p. 12)

### unit cell/celda unitaria

la porción más pequeña de una red

cristalina, la cual muestra el patrón tridimensional de la red completa (p. 175)

## unsaturated hydrocarbon/hidrocarburo no saturado

un hidrocarburo que tiene enlaces de valencia disponibles, normalmente de enlaces dobles o triples con carbono (p. 688)

## unsaturated solution/solución no saturada

una solución que contiene menos soluto que una solución saturada, y que tiene la capacidad de disolver más soluto (p. 474)

#### unshared pair/par compartido

un par de electrones que no están enlazados en el orbital de valencia de un átomo; también se llama par solitario (p. 200)



### valence electron/electrón de valencia

un electrón que se encuentra en el orbital más externo de un átomo y que determina las propiedades químicas del átomo (p. 119, p. 199)

### vapor pressure/presión de vapor

la presión parcial ejercida por el vapor, la cual está en equilibrio con su estado líquido a una temperatura dada (p. 400)

### voltage/voltaje

la diferencia de potencial o fuerza electromotriz, medida en voltios; representa la cantidad de trabajo que tomaría mover una carga eléctrica entre dos puntos (p. 613)

### volume/volumen

una medida del tamaño de un cuerpo o región en un espacio de tres dimensiones (p. 10)

#### **VSEPR theory/teoría VSEPR**

una teoría que predice algunas formas moleculares con base en la idea de que los pares de electrones de valencia que rodean un átomo se repelen unos a otros (p. 209)



### weak acid/ácido débil

un ácido que libera pocos iones de hidrógeno en una solución acuosa (p. 532)

#### weak base/base débil

un base que libera pocos iones de hidroxido en una solución acuosa (p. 534)

#### weight/peso

una medida de la fuerza gravitacional ejercida sobre un objeto; su valor puede cambiar en función de la ubicación del objeto en el universo (p. 10)

# NDEX

Note: Page numbers followed by f refer to figures, and page numbers followed by t refer to tables. Page numbers in bold type indicate the primary discussion of a topic.

## **absolute zero,** 43, 340 gas volume and, 426

accelerators, 145-147 accuracy, 55, 55f acetic acid, 558, 558f, 559, 560 as weak electrolyte, 479f, 480, 480f acid-ionization constant (K<sub>a</sub>), 559-560, 559t pH of buffer and, 562 acids, 530–532. See also hydronium ions; pH; titrations; weak acids amino acids, 717-718, 718t, 719, 720, 721 Arrhenius concept, 532, 532f, 535, 536 Brønsted-Lowry concept, 535–536, 535f, 537-538, 537t, 557-558 carboxylic, 683f, 684t, 685t, 691t as electrolytes, 479f, 480, 531, 531f, 532 examples of, 530, 530f, 532t neutralization reactions of, 548-549, 548f, 549f, 550 reactions with metals, 281t, 531, 531f relative strengths, 559, 559t strong, 532, 532t, 559 water as, 538, 539-541, 539f, 540f actinides, 130, 130f activated complex, 590-591 activation energy, 590-592, 591f, 592f catalysis and, 594, 594f activity series, 280-282, 280f, 281t actual yield, 316, 316t, 317, 318 addition reactions, 696, 697-698, 697f, 698f adenosine triphosphate (ATP), 735-736, 735f, 736t adhesion, 379 adiabatic calorimetry, 352 air bags, 320-322, 321f air pollution, 325-327, 325t, 326f air pressure, 418-420,418f, 419f alcohols, 683f, 684t combustion of, 276 isomers of, 686, 686f naming of, 691, 691t physical properties, 685, 685t structural formulas, 694 **aldehydes,** 683f, 684t, 691t alkali metals, 124, 125, 125f, 125t reactivity of, 159, 159f, 164, 164f trend in reactivity, 132, 132f

### alkaline-earth metals, 124, 126, 126f

alkaline solutions, 533. See also bases

**alkanes, 681,** 682, 688 naming of, 687, 687*t*, 689 substitution reactions of, 696

**alkenes, 681,** 682 naming of, 688, 688*f*, 689–691 reactions of, 697, 698

**alkynes, 681,** 681*f*, 682 naming of, 688, 690

allotropes, 23 of carbon, 679, 679f

**alloys, 130–131,** 131*f*, 456, 456*f* of gold, 25, 25*f* 

alpha helix, 720

**alpha** (α) **particles.** See also **helium nucleus** emission of, 651, 652, 653 properties of, 648*t* in Rutherford experiments, 81, 81*f*, 82, 144–145

in smoke detectors, 663

aluminum, 29 production of, 629, 629f

amines, 684t, 691t

amino acids, 717–718, 718t, 719, 720, 721

ammonia

as base, 534, 534*f*, 536, 536*f*, 537 as ligand, 500, 500*f*, 501 molecular shape of, 211 synthesis of, 515, 518, 518*f* 

ammonium ion in aqueous solution, 534, 536, 537

electronic structure of, 178, 203, 203f amount, SI unit for, 101, 230. See also moles

ampere (unit of current), 613

amphoteric substances, 538

amu (atomic mass unit), 100, 101, 104 angular momentum quantum number,

95, 95t anions, 161, 161*f. See also* ions naming of, 176

of nonmetals, 165 radii of, 139, 139f

annihilation of matter, 650, 650f, 665

**anode** of cathode-ray tube, 79 of electrochemical cell, 614, 614*f*, 615

### antacids, 564

aqueous solutions, 455, 455f. See also solutions; water

area, 15

aromatic compounds, 682, 682f, 694f

Arrhenius acid, 532, 532f, 535, 536 Arrhenius base, 534, 535, 536 art forgeries, 663–664, 663f

aspirin, 20, 24, 24f, 694f

atmospheric pressure, 418–420, 418f, 419f

**atomic mass, 100**, 100*f* average, 234–235, 235*f* molar mass and, 101, 230 unit of, 100, 101, 104

atomic mass unit (amu), 100, 101, 104

atomic number (Z), 84–89, 84*f*, 642, 642*f* periodic table and, 118–119 radioactive decay and, 649, 650, 651, 652–653

atomic radius periodic trends in, 135–137, 135*f*, 136*f* unit of, 12, 82

atomic theory, 74–78, 74f conservation of mass and, 76, 76f, 77 of Dalton, 77–78, 77f definite proportions and, 75, 75f, 77 multiple proportions and, 77, 77t

atoms, 21, 23, 23f defined, 21 models of, 74f, 90–91, 90f, 91f, 95

**ATP** (adenosine triphosphate), 735–736, 735*f*, 736*t* 

aufbau principle, 97

average atomic mass, 234–235, 235f

Avogadro's law, 431-432, 431f, 440

Avogadro's number, 101, 103, 224–225, 224*f*, 310

.

baking, 42, 43f, 364 **balances**, 11, 11f balancing chemical equations, 267-274 mass conservation and, 263, 267, 267t, 270 with models, 282 net ionic, 288 odd-even technique for, 271 polyatomic ions in, 268, 272-273, 272f proportions and, 302-303 for redox reactions, 608-610 steps in, 268-269 subscripts and, 270, 270f balancing nuclear equations, 652–653 ball-and-stick model, 24

band of stability, 646, 646f barometer, 419–420, 419f bases, 533–534.

### bases (continued)

See also **hydroxide ions; pH; titrations** Arrhenius concept, 534, 535, 536 Brønsted-Lowry concept, 536, 536*f*, 537–538, 537*t*, 558 examples of, 533*f*, 533*t* neutralization reactions of, 548–549, 548*f*, 549*f*, 550 relative strengths of, 558, 559, 559*t* strong, 533, 533*t*, 534, 534*f*, 559 water as, 538, 539–541, 539*f*, 540*f* weak, 533, 533*t*, 534, 534*f*, 559

**batteries.** See also **galvanic cells** dry cell, 617, 617f for flashlight, 612–613, 612f lead-acid, 618, 619f

benzene, 682, 682f, 693, 697

beryllium, 105

**beta** (β) **particle**, 648*t*, **649**, 649*f*, 651, 652

big bang theory, 143

**binary compounds,** synthesis of, 277, 277*f* 

binary ionic compounds, 176. See also ionic compounds

**binding energy, nuclear,** 644–645, 645*f*, 656

biological chemistry, 732–736, 732f, 733f, 734f, 735f. See also carbohydrates; nucleic acids; proteins

**blood,** as buffer, 561, 563

blood alcohol testing, 625

Bohr model, 90-91, 91f, 93

**boiling point, 382** bond type and, 197t, 198 calculation of, 396–397 distillation and, 459 intermolecular forces and, 385*t*, 386–387, 387*t*, 388, 392 of ionic compounds, 171, 171*t*, 385*t* normal, 401, 402*f* periodic trends in, 140–141, 140*f* pressure dependence of, 398

**boiling-point elevation,** 481, 482, 483, 483f

**bomb calorimeter,** 351–352, 351*f*, 352*f* 

**bond energy,** 192–193, 192*f*, 193*t* polarity and, 196, 196*t* 

**bond length,** 192, 192*f*, 193, 193*t* **bond radius,** 135, 135*f* 

bond types, 195*f*, 196–198, 197*t*. See also covalent bonds; ionic bonds; metallic bonds

**Bose-Einstein condensate,** 7

**Boyle's law,** 423–425, 423*t*, 424*f* **brass,** 456, 456*f* 

brittle substances, 173

Broglie, Louis de, 91

Brønsted-Lowry acid, 535–536, 535f, 537–538, 537t, 557–558

Brønsted-Lowry base, 536, 536f, 537–538, 537t, 558 buckminsterfullerene, 679, 679f

**buffer solutions,** 561–563, 562*f* **buret,** 550, 550*f*, 552, 553



calculator, 57, 57f. See also significant figures

**calorimetry,** 351–352, 351*f*, 352*f* 

Cannizzaro, Stanislao, 431, 432, 439

capillary action, 379, 379*f* carbohydrates, 712–716, 712*f*, 713*f*, 714*f*, 715*t* 

as energy source, 712–713, 712*f*, 716, 733–735, 733*f* 

carbon. See also organic compounds allotropes of, 679, 679f bonding properties of, 204–205, 678, 678f in soot, 276, 500, 679

carbon-12 atomic mass unit and, 104, 104*f*, 234

mole and, 224, 233

**carbon-14,** dating with, 658–659, 660, 661, 661*f* 

### carbon cycle, 734, 734f

**carbon dioxide** in living systems, 735, 736 molecular shape of, 209, 209*f* phase diagram of, 403*f*, 404, 405 in soda, 476–477, 476*f*, 513 supercritical, 406

**carbon monoxide,** in car exhaust, 325, 326, 326*f*, 593

carboxylic acids, 683f, 684t, 685t, 691t. See also acetic acid

cars

air bags, 320–322, 321*f* engine efficiency, 323–324, 323*f* hydrogen-powered, 368 lead-acid batteries, 618, 619*f* pollution control, 325–327, 325*t*, 326*f*, 593

catalysts, 593–595, 593f, 594f, 595f

catalytic converters, 326, 326f, 593

cathode of cathode-ray tube, 79

of electrochemical cell, 613, 613*f*, 615 cathode-ray tube (CRT), 79–80, 79*f*, 80*f* 

cathodic protection, 621, 621f

cations, 161, 161*f. See also* ions of metals, 165 naming of, 176

**cellulose,** 713, 713f

### Celsius scale, 43

**centrifuge,** 457, 457*f* **CFCs** (chlorofluorocarbons), 52 chain reaction, 654, 654f, 655

**changes of state, 381–384,** 381*f*, 382*f*, 383*f*, 384*f*. See also **states of matter** energy and, 393–397, 393*f*, 394*f*, 395*t*, 396*f* pressure and, 398, 404

charge

on colloidal particles, 456 force exerted by, 83 on ions, 176 in net ionic equation, 288 oxidation number and, 606, 607 partial, 195, 197

Charles's law, 426-428, 426f, 427f, 427t

chemical, 4-5

**chemical change, 8,** 8*f. See also* **chemical reactions** defined, 39 evidence of, 8, 9*f*, 260–261, 261*f*, 261*t* 

chemical engineer, 625

chemical equations, 263–266, 264*f.* See also balancing chemical equations

symbols in, 265-266, 265t

**chemical equilibrium, 497–501.** See also **equilibrium constant; Le Châtelier's principle** complex ions in, 500–501, 513, 513*f*, 515, 515*f* defined, 497 dynamic nature of, 499, 499*f* reaction rates at, 497–498, 498*f*, 499 soot formation in, 500

chemical formulas, 24, 236–237, 236*f*, 237*f*. See also structural formulas electroneutrality and, 177 empirical, 242–245, 242*f*, 244*t* from gas reactions, 439, 439*f* molar mass and, 236, 237–240, 238*t*, 244–245, 244*t* percentage composition and, 246–248, 246*f* polyatomic ions in, 179–180, 237, 237*f* chemical industry, 5, 5*t* 

chemical kinetics, 576. See also reaction rates

chemical properties, 18, 19f

chemical reactions, 260–262. See also balancing chemical equations; organic reactions; reaction types

defined, 5, 260 energy changes in, 8, 9f, 42, 262, 262f enthalpy changes in, 348, 349, 350–357, 351f, 353f entropy changes in, 358, 359–361, 359t equations for, 263–266, 264f, 265t evidence of, 8, 9f, 260–261, 261f, 261t of gases, 439, 439f, 440–442 light released by, 8, 9f, 41 versus physical changes, 39, 39f, 261 reversible, 496–500, 497f, 498f

**chemical reactivity,** 132, 132*f*, 158–159, 158*f*, 159*f* 

chlorine, 519

chlorofluorocarbons (CFCs), 52 chromatography, 458, 458f cloning, 730-731 coefficients, 268, 303 cohesion, 379 colligative properties, 481-483, 481f, 482f, 483f colloids, 456, 456f **color**, 15 color change, 8, 9f. See also indicators combining volumes, Gay-Lussac's law of, 439, 439f combustion, 276, 276f calorimetry of, 351-352, 351f fire extinguishers and, 290 of gasoline, 323–324, 323f, 325 rate of, 582 common ion effect, 517, 517f, 561-562 completion reactions, 302, 496, 496f complex ions, 500, 500f, 500t equilibria with, 500-501, 513, 513f, 515, 515f composition, percentage, 241-243, 241f, 246-248, 246f compounds, 24-25, 24f. See also ionic compounds; molecular compounds atomic theory and, 74-78, 75f, 76f, 77f, 77t versus mixtures, 27 compressibility, of gases, 417, 417f, 421 computer chips, 214 concentration, 460-461, 460t. See also solutions defined, 460 from equilibrium constant, 506 Le Châtelier's principle and, 512, 513, 513f, 517, 561-562 molarity, 460t, 462-467, 462f parts per million, 460, 460t, 461 reaction rate and, 582, 582f, 586-588, 588f from solubility product constant, 510 in stoichiometry problems, 308 from titration data, 555-556 condensation, 381, 381f, 382, 382f energy and, 396, 396f condensation reactions, 699-700, 699*f*, 700*f*, 715, 718 conductivity, 478. See also electrical conductivity conjugate acid, 537, 537t, 558, 559, 559t conjugate base, 537, 537t, 558, 559, 559t in buffer, 561-563 conservation of energy, 40-41, 41f conservation of mass, 52, 76, 76f, 77 balanced equation and, 263, 267, 267t, 270

controlled experiment, 51

conversion factors, 13-14, 226-227, 230 significant figures and, 58 coordination compounds, 500-501, 500f, 500t corrosion, 620, 620f prevention of, 131, 621, 621f, 631 Coulomb's law, 83 counting units, 101, 225, 225t count value, 58 covalent bonds, 190-198. See also **Lewis structures** defined, 191 electronegativity and, 194-197, 194f, 195f, 196t energy and, 192–193, 192f, 193t polar, 194-196, 195f, 197, 212-213, 212f shared electrons in, 190-191, 191f, 194, 198, 200 covalent compounds. See also molecular compounds as electrolytes, 479 formulas of, 236 naming of, 206–207, 207t properties of, 197t, 198 critical mass, 654 critical point, 402, 402f CRT (cathode-ray tube), 79-80, 79f, 80f crystal lattice, 173, 174-175, 174f energy of, 168-169, 169f crystallization, 476, 476f cyclotron, 145 D

Dalton (unit of atomic mass), 100 Dalton, John, 77-78, 439, 643 Dalton's law of partial pressures, 439 Daniell cell, 616, 616f, 622f dating objects, 658–662, 658f, 661f decanting, 457f decay series, 651, 651f decomposition reaction, 278-279, 278f definite proportions, law of, 75, 75f, 77 denaturing, 723 density, 16–17, 16f, 17f, 17t calculation of, 17, 57 defined, 16 of gases, 417, 417f QuickLAB experiment on, 18 in stoichiometry problems, 308, 309 deoxyribonucleic acid (DNA), 726–728, 726f, 727f, 728f HIV treatment and, 738 hydrogen bonding in, 388, 388f, 726f, 727, 728

QuickLAB isolation of, 727 recombinant, 731

**deposition,** 381, 381*f*, 384 **derived units,** 15, 15*f* 

**detergent,** 484, 484*f*, 485–486, 486*f* **diamond,** 679, 679*f* 

**diatomic elements,** 23, 23*f* molar masses of, 237

diffraction of electrons, 91 of X rays, 175

diffusion of gases, 436–438, 436f in solution, 358f, 359

dipole, 195 dipole-dipole forces, 386–389, 387t, 388f, 389f. See also hydrogen bonds

dispersion forces and, 391, 392 disaccharides, 712, 713, 714, 714f,

715–716. See also sucrose

disorder, 358, 359, 363

displacement reactions, 280–282, 280f, 281t double, 283, 283f net ionic equation for, 287

dissociation, 472

distillation, 459

disulfide bridge, 719, 719f

**DNA** (deoxyribonucleic acid), 726–728, 726*f*, 727*f*, 728*f* HIV treatment and, 738 hydrogen bonding in, 388, 388*f*, 726*f*, 727, 728 QuickLAB isolation of, 727 recombinant, 731

DNA fingerprinting, 729–730

**d orbitals,** 95, 96, 96*f*, 97, 97*f* periodic table and, 122, 129

**double bonds** defined, 204 in Lewis structures, 204, 205, 206, 206f in organic compounds, 681, 682, 688, 688f, 689–691

double-displacement reaction, 283. 283f

Downs cell, 628, 628f

dry cells, 617, 617f

ductility, 129

dyes, synthetic, 49 dynamic equilibrium, 499, 499f



effective nuclear charge, 135, 136, 137, 138, 139 effusion, 437–438, 437f

Einstein, Albert, 62, 91, 143

electrical conductivity of acid solutions, 480, 531, 531*f* bond type and, 197, 197*t* of metals, 129, 197 of salts, 172, 172*f* of solutions, 478–481, 480*f* of superconductors, 148 electric current, 479, 481, 531, 613

electrochemical cells, 613–615, 613*f*, 614*f*, 615*f*. See also electrolytic cells; galvanic cells

electrochemistry, 612

electrode potential, standard, 622–623, 624t

electrodes of cathode-ray tube, 79 of electrochemical cell, 613–614, 613*f*, 614*f* 

electrolysis. See also electrolytic cells defined, 627 of water, 278, 440, 440f, 627, 627f

electrolytes, 478–481, 478f, 479f, 480f acids, 479f, 480, 531, 531f, 532 bases, 533 defined, 478 in electrochemical cells, 613, 614 in water, 480–481, 480f, 627

electrolytic cells, 626–631. See also electrochemical cells

for aluminum production, 629, 629*f* for copper refining, 626, 626*f* defined, 627 for electroplating, 630, 631, 630*f* for sodium production, 628, 628*f* 

electromagnetic spectrum, 92–93, 92f

electron affinity, 139, 139f, 167

electron capture, 649, 651, 652

electron clouds, 91, 135

electron configurations, 96–99 of ions, 161–164, 161*f*, 162*f*, 163*f*, 165 periodic table and, 119, 122, 124, 160, 160*f* 

reactivity and, 158-159

electron-dot diagrams, 199. See also Lewis structures

electronegativity, 137–138, 137f, 138f bond types and, 195f, 196–197 corrosion resistance and, 621 covalent bonding and, 194–197, 194f, 195f, 196t dipole-dipole forces and, 386–388, 387t ionic bonding and, 194, 195, 195f, 196–197 Lewis structure and, 201 names of compounds and, 206 oxidation numbers and, 606

### electroneutrality, 177

electrons, 90–99. See also orbitals; valence electrons annihilation by positrons, 650, 650f atomic models and, 74f, 90–91, 90f, 91f, 95 atomic number and, 84, 84f as beta particles, 648t, 649, 649f, 651, 652 discovery of, 79–80, 80f in electric current, 613 in electrochemical cell, 614 light and, 92, 93–94, 94f properties of, 80t quantum numbers of, 95, 95*t*, 96, 97, 98 shared, 190–191, 191*f*, 194, 198, 200 unshared pairs, 200, 210, 210*f*, 211 wave nature of, 91

electron shielding, 133, 135–136, 137, 138, 139

electron transfer, 604-605

electroplating, 630-631, 630f

elements, 22-23, 22f, 22t, 23f. See also atomic mass; periodic table atomic numbers of, 84, 84f Dalton's atomic theory and, 77-78 defined, 22 electron configurations of, 96-99, 158-160 heat capacities of, 343, 343t in human body, 123 Lewis structures of, 199-200, 200t main-group, 124–128, 124f molar mass of, 101, 230, 237 origins of, 142-144, 142f, 143f, 144f oxidation numbers of, 606 properties of, 116, 116f specific heats of, 60t standard enthalpies of formation, 354 standard entropies, 360 symbols for, 87-89, 87f, 88t, 237 synthetic, 145-147, 146f

### elimination reactions, 700, 701f

empirical formula, 242–245, 242*f*, 244*t* emulsion, 484 endothermic process, 40–41, 40*f*, 41*f*, 42, 43*f* activation energy of, 591

enthalpy change in, 347, 351, 352 equilibrium position of, 514–515, 515*f* 

### end point, of a titration, 554

energy, 38-41. See also enthalpy; heat; kinetic energy; potential energy of activation, 592-594, 593f, 594f, 596, 596f change of state and, 393-397, 393f, 394f, 395t, 396f chemical reactions and, 8, 9f, 42, 262, 262f conservation of, 40-41, 41f covalent bonds and, 192-193, 192f, 193t, 196, 196t of crystal lattice, 168-169, 169f defined, 38 equivalence to mass, 62, 143, 146, 644, 656 forms of, 41 in living systems, 732-736, 732f, 733f, 734f, 735f of nuclear binding, 644-645, 645f, 656 transfer between system and surroundings, 41, 41f units of, 338 energy levels, 91, 93-94, 94f, 95 filling of, 96–99, 97f engineer, 368, 625

enthalpy, 340. See also heat change of state and, 393–397, 393f, 394f, 395t, 396f chemical reactions and, 348, 349, 350–357, 351f, 353f defined, 340 Gibbs energy and, 362, 363–364, 363f, 366, 366t Hess's law and, 353–354, 353f, 355 molar change in, 345–347, 345f, 349 solubility and, 472, 473 spontaneity and, 364, 366, 366t

enthalpy of formation, standard, 354–357, 355t

**enthalpy of fusion,** 393–394, 393*f*, 394*f*, 395, 395*t* 

enthalpy of vaporization, 393, 394, 394*f*, 395*t* 

**entropy, 358–361,** 358*f*, 359*t*, 360*f*, 360*t* chemical reactions and, 358, 359–361, 359*t* defined, 358 diffusion and, 436 Gibbs energy and, 362, 363–364, 363*f*, 366, 366*t* Hess's law and, 360–361 pressure dependence of, 398 solubility and, 473 standard, 360, 360*t*, 361 units of, 358

entropy of fusion, 393, 395, 395t

entropy of vaporization, 393, 394, 395t

**enzymes,** 595, 595*f*, 722–724, 722*f* 

equations, chemical, 263–266, 264*f.* See also balancing chemical equations

symbols in, 265–266, 265t

equations, nuclear, 652–653

equilibrium. See also chemical equilibrium defined, 400 Gibbs energy and, 362, 395 solubility equilibrium, 476, 476f

equilibrium constant ( $K_{ea}$ ), 502–506. See also chemical equilibrium calculation of, 503-504 calculation of concentrations from, 506 defined, 503 for dissolution of salts, 507-511, 508t, 517 of favorable reaction, 505, 505f for ionization of acid, 559-560, 559t, 562 for self-ionization of water, 540-541, 540t table of values, 505t temperature dependence of, 515 units and, 503 equilibrium expression, 503

equivalence point, 550, 551, 551*f*, 554, 555 esters, 683*f*, 684*t* ethene, 204, 204*f*, 681

### ethers, 684t, 685t

evaporation, 381, 381f, 382, 382f for separating mixtures, 457, 457f

exact values, 58

excess reactant, 313, 315

excited state, 94

exclusion principle, 96, 97

exothermic process, 40, 41 activation energy of, 591 enthalpy change in, 347, 349, 351, 352 equilibrium position of, 514, 514f salt formation as, 168–169, 169f

**experiments,** 47–49, 50–52, 50*f*, 51*f* calculations and, 56–59, 56*f*, 57*f* 

### extensive property, 339

Fahrenheit scale, 43

favorable reaction, 505, 505f, 557

filtration, 457, 457f

### fire extinguishers, 290

fission, nuclear, 654–655, 654f, 655f

fluids

gases, 416, 416*f*, 421 liquids, 379 supercritical, 402, 406

**fluorine** electronegativity of, 137 oxidation number of, 606

food scientist, 406

f orbitals, 95, 97f, 130

force. See also intermolecular forces of gravity, 11, 418 pressure and, 419

formula, 24. See also chemical formulas

formula equation, 263

formula unit, 238, 238t

free energy, 362. See also Gibbs energy

freeze-drying, 403, 403f

freezing, 381, 381f, 383, 383f

freezing point, 383. See also melting point

freezing-point depression, 481, 481*f*, 482, 483, 483*f* 

**frequency,** 91, 92, 92*f*, 93, 93*f* 

fructose, 713, 714

fuel-air ratio, 323–324, 323f, 325, 326

fuel cells, 368, 619, 619f, 625

fullerenes, 679, 679f

functional groups, 683, 683*t*, 684*t*, 685, 685*t* naming with, 691–692, 691*t* 

in structural formulas, 693, 694, 694f

**fusion, nuclear,** 143–144, 143*f*, 144*f*, 656, 656*f* 

**galvanic cells, 616–624.** See also **electrochemical cells** corrosion cells, 620–621, 620*f*, 621*f* Daniell cell, 616, 616*f*, 622*f* dry cells, 617, 617*f* flashlight batteries, 612–613, 612*f* fuel cells, 368, 619, 619*f*, 625 lead-acid batteries, 618, 619*f* QuickLAB construction of, 618 voltage of, 622–623, 622*f*, 624*t* 

G

gamma rays, 648t, 649, 649f in neutron activation analysis, 663–664 in nuclear medicine, 664, 665 positron emission and, 650, 650f, 652, 664

gases, 6–7, 6f, 416–441. See also changes of state; kinetic-molecular theory; pressure; volume chemical reactions of, 439, 439f, 440-442 diatomic, 23, 23f, 237 diffusion of, 436-438, 436f effusion of, 437-438, 437f energy of molecules in, 401, 401f, 422, 422f evolution of, 8, 9f ideal, 433-435, 434f, 440-442 molar volume of, 308, 431-432, 431f monatomic, 23, 23f partial pressure of, 439 properties of, 7, 380, 416-418, 416f, 417f, 418f reaction rates of, 583 real, 433, 434, 434f solubility of, 476-477, 476f stoichiometry of, 440-442, 440f temperature of, 426-431, 426f, 427f, 427t, 429f

### gas laws

Avogadro's law, 431–432, 431f, 440 Boyle's law, 423–425, 423t, 424f Charles's law, 426–428, 426f, 427f, 427t Gay-Lussac's law, 429–431, 429f ideal gas law, 434–435, 434f summary of, 433, 433t variables in, 423

Gay-Lussac's law, 429-431, 429f

Gay-Lussac's law of combining volumes, 439, 439f

genetic code, 728-729

geologic dating, 661, 662, 661*f* Gibbs energy, 362–367

defined, 362 Hess's law for, 363 spontaneity and, 362, 364–366, 366t state changes and, 395–396 temperature dependence of, 366, 366t

**Gibbs energy of formation, standard,** 363, 363*t*, 365

**glucose,** 712, 713 reactions of, 715, 716, 734, 735

glycogen, 713, 715

Graham's law of diffusion, 437–438

grams, 12 in molar mass, 230–232 graphite, 679, 679*f* gravity, 11, 418 ground state, 94 group, 119. See also periodic trends



### Haber Process, 518

half-life defined, 658, 659f in radioactive dating, 658–662, 661f table of values, 659t

half-reactions, 608–610

Hall-Héroult process, 629, 629f

halogens, 124, 126–127, 127*f. See also* hydrogen halides in organic compounds, 684*t*, 696 reactivity of, 159, 164, 164*f* 

hand warmer, 475, 475f

hard water, 485, 486

heat, 42–45. See also endothermic process; exothermic process defined, 42, 338 disorderly motion and, 344 enthalpy and, 340, 348 temperature and, 42–45, 44*f*, 339–340, 339*f*, 340*f* units of, 338

**heat capacity, 341–343,** 341*f*, 343*t*. See also **specific heat** enthalpy change and, 346–347

**helium, 64** in nuclear fusion, 143, 143*f*, 144, 144*f* stable isotopes of, 88, 88*f* 

helium nucleus, 644, 644*f*, 656. See also alpha (α) particles

hemoglobin, 721, 721f

Henry's law, 477

**Hess's law** for enthalpy, 353–354, 353*f*, 355 for entropy, 360–361 for Gibbs energy, 363

heterogeneous mixtures, 26, 26*f*, 26*t* colloids, 456, 456*f* QuickLAB separation of, 27 separation of, 457, 457*f* suspensions, 454, 454*f* 

**HIV** (human immunodeficiency virus), 738

homogeneous mixtures, 26, 26*f*, 26*t*, 454. See also solutions QuickLAB separation of, 27

### Hund's rule, 98

**hydration,** 472–473, 473f

**hydrocarbons, 680–682,** 681*f*, 682*f* branched, 689–691 combustion of, 276, 276*f*, 323–324, 323*f*, 325

hydrocarbons (continued) naming of, 687–691, 687t, 688f physical properties of, 685, 685t

**hydrochloric acid**, **535–536**, 535*f* reaction with metals, 531, 531*f* as strong electrolyte, 479*f*, 480, 531, 531*f* 

**hydrogen**, 128, 128*f*, **667** as fuel, 128*f*, 368, 619, 619*f* Lewis structure of, 199 line-emission spectrum of, 93–94, 94*f* molecular orbital of, 191, 191*f* nuclear fusion of, 143, 143*f*, 144, 656, 656*f* oxidation number of, 606

### hydrogenation, 697, 697f

**hydrogen bonds, 387–389,** 387*t*, 388*f*, 389*f* in DNA, 388, 388*f*, 726*f*, 727, 728

in proteins, 719, 719*f*, 720 solubility and, 469

### hydrogen carbonate ion, 534, 538

hydrogen chloride gas, 531, 536, 536f

hydrogen electrode, standard, 622

**hydrogen fluoride,** 195, 195*f*, 196, 196*t* 

### hydrogen halides

boiling points of, 387, 387*t* polar bonds of, 195–196, 196*t* 

### hydrolysis, 716

# **hydronium ions**, 480, 480*f*, **531–532**, 531*f*, 532*f* amphoteric species and, 538

in aqueous solutions, 539–541, 539*f*, 540*f*, 540*t* in neutralization reactions, 548–549, 549*f* pH and, 542–545, 542*t* 

**hydroxide ions, 534,** 534*f*, 537 in aqueous solutions, 539–541, 539*f*, 540*f*, 540*t* in neutralization reactions, 548–549, 549*f* pH and, 542, 544, 545

hydroxides formation of, 280 solubility of, 511

hypothesis, 50-51, 52

ice, 39–40, 39f, 389, 389f ideal gas, defined, 433 ideal gas law, 434–435, 434f chemical reactions and, 440–442

immiscible liquids, 470, 470f

**indicators, 546–547,** 546*f. See also* **titrations** selection of, 554, 554*f*, 554*t* 

techniques with, 535, 551–553

Index

902

inert gases, 127. See also noble gases intensive property, 339

intermediate, of a reaction, 589

intermolecular forces, 385–392. See also dipole-dipole forces; hydrogen bonds; London dispersion forces compared to ionic forces, 385–386, 385t defined, 386 solubility and, 470

iodine-131, 659, 659f

ionic bonds, 166–169, 169f electronegativity and, 194, 195, 195f, 196–197 strength of, 171

ionic compounds (salts), 166-173 boiling points of, 171, 171*t*, 385*t* crystal lattice of, 168-169, 169f, 173, 174-175, 174f electrical conductivity of, 172, 172f forces between ions in, 385-386, 391-392, 391f, 392f formation of, 167-169, 169f formulas of, 177, 179-180, 236-238, 236f, 237f laboratory identification of, 173 melting points of, 171, 171t, 385-386, 385*t,* 392 molar heat capacities of, 343 molar masses of, 238-239, 238t naming of, 176, 179 neutralization reactions and, 549, 549f properties of, 173, 197t, 198 solubilities of, 472-473, 472f, 473f, 473t, 507-511, 508t

### ionic equations, 286–288, 287f

ionization energy, 133–134, 133f, 134f, 167

ions, 161–165, 161*f. See also* complex ions; electrolytes; polyatomic ions calculating the concentration of, 510 defined, 161 in a mole, 224, 224*f* names of, 176, 178–179 oxidation numbers of, 606, 607 parent atoms of, 164–165, 164*f* sizes of, 139, 139*f* without noble-gas configurations, 163, 163*f* 

### isomers, 686, 686f

isotopes, 88–89, 88t, 642 average atomic mass and, 234–235, 235f

**joule** (unit of energy), 45, 338, 340, 341

**K**<sub>a</sub> (acid-ionization constant), 559–560, 559t pH of buffer and, 562 **Kelvin scale,** 43

K

**ketones,** 683*f*, 684*t*, 685*t* naming of, 691*t*, 692

kilogram (kg), 11

kinetic energy activation energy and, 590, 592 change of state and, 381 defined, 42 diffusion and, 437 heat and, 340, 343, 344 pressure and, 429 temperature and, 43, 44, 339, 422, 422f vapor pressure and, 401, 401f

**kinetic-molecular theory,** 421, 421*f* diffusion and, 437 partial pressure and, 439 temperature and, 422, 422*f*, 426

kinetics, 576. See also reaction rates



**lactose intolerance**, 595 **lanthanides**, 130, 130*f*  **lattice energy**, 168–169, 169*f*  **law**, 52 **law of combining volumes**, 439, 439*f*  **law of conservation of energy**, 40–41, 41*f*  **law of conservation of mass**, 52, 76, 76*f*, 77 balanced equation and, 263, 267, 267*t*, 270 **law of definite proportions**, 75, 75*f*, 77

## law of multiple proportions, 77, 77t

law of partial pressures, 439

lead, 249 stable isotopes of, 88, 88t

lead-acid batteries, 618, 619f

Le Châtelier's principle, 512-516

common-ion effect and, 517, 561–562 for concentration, 512, 513, 513f, 517, 561–562 practical uses of, 518, 518f for pressure, 512, 516, 516f, 518 statement of, 512 for temperature, 512, 514–515, 514f, 515f, 518

Lewis structures, 199–206, 200*f*, 200*t* defined, 199 molecular shape and, 209–211, 210*f* 

with multiple bonds, 204–206, 204*f*, 206*f* 

for polyatomic ions, 203, 203*f* resonance of, 206, 206*f* with single bonds, 200, 202 steps for drawing of, 199–201

**ligands,** 500–501 **light,** 92–94, 92*f*, 93*f*, 94*f* from chemical reactions, 8, 9*f*, 41

"like dissolves like," 470, 470f limiting reactant, **312–313**, 312*f*, 313*f*, 315, 315*f* defined, 313 yield and, 314, 316, 317

### linear shape, 209, 209f, 212

line-emission spectrum, 93–94, 94f liquids, 6–7, 6f, **379–380**, 379f, 380f, 382–383. See also changes of state;

**solutions; water** gases dissolved in, 476–477, 476*f*, 513 mixtures of, 459, 470, 470*f* properties of, 7 stoichiometry problems with, 308–309 volume of, 10, 10*f*, 12, 54, 54*f* 

### liter (L), 15

**London dispersion forces**, 386, **390–392**, 390*f*, 390*t*, 392*f* solubility and, 470

lone pairs, 200

M

magic numbers, 647

magnesium, 511, 737

magnetic quantum number, 95, 95t main-group elements, 124–128, 124f

malleability, 129

mass, 11, 11f. See also atomic mass; conservation of mass; molar mass converting from moles, 101-102, 230 converting from number of particles, 230-231 converting to moles, 230, 232 converting to number of particles, 232 converting to volume, 308, 309 for counting objects, 225, 225f defined, 11 density and, 16-17 equivalence to energy, 143, 146, 644, 656 stoichiometry problems with, 306-307 temperature increase and, 339, 339f weight and, 11

mass defect, 644, 644f

**mass number** (A), **85–86**, 85*f*, 642, 642*f* in radioactive decay, 649, 650, 651, 652, 653 in symbol for element, 87–89, 88*t* 

materials scientist, 148

### matter, 15–18. See also chemical change; physical change; states of matter

annihilation of, 650, 650*f* chemical properties of, 18, 19*f* classification of, 21–27, 21*f*, 28*f* defined, 10 physical properties of, 15–17, 16*f*, 17*f*, 17*t*, 19*f* 

measurement, 54–55, 55*f.* See also units significant figures in, 56–57, 56*f* 

mechanism, of reaction, 586, 594

melting, 381, 381f, 383

melting point, 383. See also

### freezing-point depression

bond type and, 197*t*, 198 calculation of, 396–397 of ionic compounds, 171, 171*t*, 385–386, 385*t* of molecular compounds, 385, 385*t* periodic trends in, 140–141, 140*f* pressure and, 404

Mendeleev, Dmitri, 117–118

meniscus, 10f

metallic bonds, 197, 197t

**metals**, 124, **128–131**, 128*f*. See also **alloys; complex ions; transition metals** activity series of, 280–282, 280*f*, 281*t* cation formation and, 139, 165 corrosion of, 131, 622–623, 622*f*, 623*f*, 633 ionic bonds with nonmetals, 196 molar heat capacities of, 343 properties of, 129, 130–131 reaction with acids, 281*t*, 531, 531*t* reaction with nonmetals, 277, 277*f* specific heats of, 45, 60*t* 

**meter** (m), 12

methane, 210, 210f, 681, 687

methyl group, 689

**milk,** 456, 456f

milliliters (mL), 12, 12f

millimeters of mercury (mm Hg), 420

miscible liquids, 470, 470f

mixtures, 25–27, 25*f*, 26*f*, 26*t*. See also solutions colloids, 456, 456*f* defined, 25 distinguishing from compounds, 27 QuickLAB separation of, 27 separation of, 27, 457–459, 457*f*, 458*f* suspensions, 454, 454*f* 

### mobile phase, 458

models

of atoms, 90–91, 90*f*, 91*f*, 95 balancing equations with, 282 of molecules, 24, 24*f* of organic compounds, 693–695, 693*t*, 694*f* of reaction mechanisms, 586 scientific, 53

### molality, 460t

**molar enthalpy change,** 345–347, 345*f*, 349

**molar enthalpy of fusion,** 394, 394*f*, 395–396, 395*t* 

**molar enthalpy of vaporization,** 394, 394*f*, 395*t* 

molar entropy of fusion, 393, 394, 395t molar entropy of vaporization, 393, 394, 395t

**molar heat capacity, 341–343,** 341*f,* 343*t. See also* **specific heat** enthalpy change and, 346–347

molarity, 460t, 462-467, 462f

### molar mass, 101, 230–245

chemical formula and, 236, 237–240, 238t, 244–245 of diatomic element, 237 diffusion rate and, 437–438 of ionic compound, 238–239, 238t of molecular compound, 238, 244 significant figures in, 233, 233f in stoichiometry problems, 230–232, 306–307, 308

**molar volume,** of gas, 308, 431–432, 431*f* 

**molecular compounds,** 170, 198. See also **covalent compounds** molar mass of, 238, 244

molecular formulas, 24, 244–245, 244*f*, 244*t*. See also chemical formulas

**molecular orbitals,** 191, 191*f* in benzene, 682, 682*f* 

**molecular shapes**, **208–211**, 208*f*, 209*f*, 210*f* polarity and, 212–213, 212*f* 

molecular speed, 437–438

molecule, defined, 23

**mole ratios, 303–304,** 305, 306, 311 gas volumes and, 440–442, 440*f* 

**moles, 101–103, 224–225,** 224*f* balanced equations and, 303

converting from mass, 230, 232 converting from number of particles, 226, 228–229

converting to mass, 101–102, 230 converting to number of particles, 103,

226–228 defined, 101, 224

QuickLAB exploration of, 225

monatomic gas, 23, 23f

### monomers, 698

monosaccharides, 712, 713–714. See also sugars

Moseley, Henry, 118–119

### multiple bonds

in Lewis structures, 204–206, 206*f* in organic compounds, 681, 682, 688, 688*f*, 689–691

multiple proportions, law of, 77, 77t



of covalent compounds, 206–207, 207*t* of ionic compounds, 176, 178–179 of organic compounds, 687–692, 687*t*, 688*f*, 691*t* 

nanotubes, 679

net ionic equations, 287–288, 287f

**neutralization reaction,** 548–549, 548*f*, 549*f*, 550

neutral solution, 542

neutron activation analysis, 663-664

**neutrons, 82–83,** 642, 643, 643*f*, 644 mass number and, 85–86, 85*f*, 88–89, 88*t* nuclear fission and, 654, 654*f*, 655 nuclear stability and, 83, 646–647, 646*f* properties of, 83*t*, 648*t* 

radioactive decay and, 649, 649f neutron star, 7

newton (unit of force), 11, 419

nitric acid, 532, 532f

nitrogen, 205, 443

**noble-gas electron configuration,** 98, 160

ions with, 161, 162*f*, 163, 164, 165 **noble gases**, 124, **127**, 127*f*, 159 melting and boiling points, 141, 390, 390*t* 

### nomenclature

of covalent compounds, 206–207, 207t of ionic compounds, 176, 178–179 of organic compounds, 687–692, 687t, 688f, 691t

### nonelectrolyte, 479

nonmetals

anion formation and, 165 binary compounds of, 277, 277f

**nonpolar compounds** London dispersion forces in, 390–392, 390*f*, 390*t*, 392*f* 

solubility and, 468, 469-470, 469f, 470f

nonpolar covalent bond, 194, 195f, 196

**nuclear binding energy,** 644–645, 645*f*, 656

nuclear charge, effective, 135, 136, 137, 138, 139

nuclear equations, 652–653

nuclear medicine, 664-665, 664f, 665f

### nuclear reactions

art forgeries and, 663–664, 663*f* dating objects with, 658–662, 658*f*, 661*f* defined, 143 fission, 654–655, 654*f*, 655*f* fusion, 143–144, 143*f*, 144*f*, 656, 656*f* radioactive decay, 648–653, 648*t*, 658–660, 659*f*, 659*t* smoke detectors and, 663 in stars, 143–144, 143*f*, 144*f* transmutations, 144–145, 145*f* 

nuclear reactors, 655, 655f, 657, 666

nuclear stability, 83, 645–647, 645*f*, 646*f*. See also radioactive decay

nucleic acids, 725–731. See also DNA (deoxyribonucleic acid) applications of, 729–731, 730f components of, 725, 725*f*, 726 genetic code and, 728–729 RNA, 728, 728*f*, 738

904 Index

nucleons, 642, 643, 643*f*, 644. See also neutrons; protons

nucleus, 81–83. See also neutrons; protons defined, 81

discovery of, 81, 81*f*, 90 forces in, 83, 83*f*, 642–645, 643*f* particles in, 82–83, 83*t*, 642, 643, 643*f* size of, 82, 82*f* 

### nuclides, 642, 642f

### nurse practitioner, 738

nutrients, essential, 123, 123t

**nutritionists**, calorimetry and, 351–352, 352*f* 

nylon, 699, 699f



octaves, law of, 117

octet rule, 159 Lewis structures and, 200, 201, 202, 204, 205

odd-even technique, 271

oils

hydrogenation of, 697, 697f solubility and, 468, 469, 470, 470f surfactants and, 484, 484f, 485, 485f

orbitals, 91, 91*f* filling of, 96–99, 97*f* molecular, 191, 191*f*, 682, 682*f* periodic table and, 119, 122, 124, 129 quantum numbers of, 95, 95*t*, 96, 97, 98 shapes of, 96, 96*f* 

order entropy and, 359 of reaction, 586–589

organic compounds, 680, 680*f*. See also carbohydrates; functional groups; hydrocarbons; nucleic acids; proteins isomers of, 686, 686*f* models of, 693–695, 693*t*, 694*f* 

naming of, 687–692, 687t, 688f, 691t

organic reactions, 696–701 addition, 696, 697–698, 697*f*, 698*f* condensation, 699–700, 699*f*, 700*f*, 715, 718 elimination, 700, 701*f* substitution, 696

oxidation

at anode, 614, 614f defined, 604 of metals, 620–621, 620f

oxidation numbers, 606–608, 607f

oxidation-reduction reactions, 604–611 agents in, 611 balancing of, 608–610 defined, 605 in electrochemical cells, 613–615, 613*f*, 614*f* identification of, 608, 608*f* oxidation numbers and, 606–608, 607*f* 

### oxidizing agents, 611

oxygen. See also combustion; ozone in living systems, 733, 734 oxidation numbers of, 606

**ozone**, 23, 23*f* resonance structures for, 206 smog and, 325, 326, 327 **ozone layer**, 52, 52*f*, 588



paper chromatography, 458, 458f partial charge, 195, 197

partial pressure, 439 solubility and, 477

particle accelerators, 145

### particles, number of

converting from mass, 232, 239 converting from moles, 103, 226–228 converting to mass, 230–231 converting to moles, 226, 228–229 stoichiometry problems with, 310

parts per million (ppm), 460, 460t, 461

pascal (unit of pressure), 419, 420, 420t

Pauli exclusion principle, 96, 97

Pauling, Linus, 137

**PCR** (polymerase chain reaction), 730 **peptide bond**, 719

**percentage composition**, 241, 241*f* from chemical formula, 246–248, 246*f* empirical formula from, 242–243

percentage yield, 316–318 period, 122

periodic law, 119, 122

periodic table, 119-122, 120-121f. See also **elements** electron configurations and, 119, 122, 124, 160, 160f historical development of, 117-118, 117f, 118t organization of, 119, 119f, 122 physical basis of, 118-119 representative elements in, 124-128, 124f transition metals in, 128, 129, 129f, 140-141, 140f periodic trends in atomic radius, 135–137, 135f, 136f in electron affinity, 139, 139f in electronegativity, 137-138, 137f, 138f in ionic size, 139, 139f in ionization energy, 133-134, 134f in melting and boiling points, 140-141, 140f in reactivity, 132, 132f PET (polyethylene terephthalate), 700,

700*f*, 702 **PET** (positron emission tomography), 664–665, 665*f* 

pH, 542–547. See also indicators

of buffer solution, 561-563, 562f calculation of, 543-545 defined, 542-543 of human body fluids, 561, 561t, 563, 564 measurement of, 546-547, 546f, 547f of standard solutions, 542, 542t titration curve and, 551, 551f phase diagrams, 402-405, 402f, 403f phases, 399, 399f phenolphthalein, 554, 554f, 554t **pH meters,** 547, 547f photochemical smog, 325 photoelectric effect, 92 photosynthesis, 366f, 367, 732-733, 732f, 733f physical change, 7, 7f, 39, 39f, 261. See also changes of state; states of matter physical properties, 15-17, 16f, 17f, 17t, 19f piezoelectric materials, 214 plasma, 7 plastics, 698, 698f, 700, 702 plum-pudding model, 81, 81f, 90 polar molecules, 194-196 covalent bonds in, 194, 195-196, 195f, 197 forces between, 386-389, 387t, 388f, 389f, 391 shapes of, 212–213, 212f solubility and, 468-471, 468f, 470f polyatomic ions, 178-180, 178t balancing equations with, 268, 272-273, 272f in chemical formulas, 179-180, 237, 237f Lewis structures for, 203, 203f oxidation numbers of, 606 polyester, 700, 700f polyethylene, 698, 702 polyethylene terephthalate (PET), 700, 700f, 702 polymerase chain reaction (PCR), 730 polymers, 698-700, 698f, 699f, 700f, 701f biological, 714, 717, 725 polypeptides, 719, 728 polysaccharides, 712, 712f, 714, 715-716, 715t *p* orbitals, 95, 96, 96*f*, 97–98, 97*f* periodic table and, 119, 122, 124 positron emission, 650, 650f, 652 positron emission tomography (PET), 664-665, 665f

potassium-40 dating, 661–662, 661*f* potential energy

bond length and, 192, 192f, 193 reaction progress and, 591, 591f, 594, 594f **ppm** (parts per million), 460, 460*t*, 461 **precipitate** 

common-ion effect and, 517 in double-displacement reaction, 283, 283*f* as evidence of reaction, 8, 9*f* 

precision, 55, 55f

prefixes

for naming covalent compounds, 206–207, 207t for SI units, 12, 13t

pressure, 418–420. See also vapor pressure atmospheric, 418-420, 418f, 419f changes of state and, 398, 404 defined, 419 enthalpy and, 340 gas temperature and, 429-431, 429f gas volume and, 423–425, 423t, 424f kinetic-molecular theory and, 421 Le Châtelier's principle and, 512, 516, 516f, 518 measurement of, 419-420, 419f, 420t partial, 439 reaction rate and, 583 solubility of gas and, 476f, 477 products, 8. See also chemical equations

calculating from *K<sub>eq</sub>*, 506 defined, 8, 260 energy as, 262 prediction of, 275, 275*f*, 279, 281–282, 284

proportions, 302–303, 302f

protease inhibitors, 738

proteins, 717-724

amino acids in, 717–718, 718t, 719, 720, 721 denaturing of, 723 enzymes, 595, 595f, 722–724, 722f structures of, 717f, 719–721, 719f, 720t, 721f synthesis of, 718–719, 728

proton acceptor, 536, 537, 538, 558

proton donor, 535–536, 535f, 537, 538, 557–558

**protons, 82,** 642, 643, 643*f*, 644 atomic number and, 84, 84*f*, 642, 642*f* mass number and, 85, 85*f*, 86 nuclear stability and, 83, 83*f*, 646, 646*f*, 647 properties of, 83*t*, 648*t* radioactive decay and, 649, 649*f* 

pure substances, 22–25, 22*f*, 22*t*, 23*f*, 24*f*. See also compounds; elements



**quantity,** 12 **quantum numbers,** 95, 95*t*, 96, 97, 98 **quantum of energy,** 91 **quarks,** 643, 643*f*  radioactive decay, 648-653. See also nuclear reactions balancing equations for, 652-653 defined, 648 particles and energy in, 648-651, 648t rate of, 658–660, 659f, 659t radioactivity, 648. See also radioactive decav rate, 576-577, 576f. See also reaction rates rate constant, 586 rate-determining step, 589 rate laws, 586-589, 588f reactants, 8, 260, 262, 263f, See also chemical reactions; limiting reactant reaction conditions, 265, 265t reaction mechanism, 586, 594 reaction order, 586-589 reaction rates, 576-581, 578f activation energy and, 590-592, 591f, 592f, 594, 594f calculation of, 581 catalysis and, 593-595, 593f, 594f, 595f defined, 578 at equilibrium, 497-498, 498f, 499, 503, 512 factors affecting, 582-584, 582f, 583f, 584f graphs of, 580, 580f measurement of, 579, 579t rate-determining step and, 589

R

radiation exposure, 651, 665-666,

radioactive dating, 658-662, 658f,

665t

661f

rate laws and, 586–589, 588f units of, 579 reaction types, 275–285. See also combustion

decomposition, 278–279, 278f displacement, 280–282, 280f, 281t, 287 double-displacement, 283, 283f predicting products and, 275, 275f, 279, 281–282, 284 synthesis, 277–278, 277f, 279

reactivity, chemical, 132, 132f, 158–159, 158f, 159f

real gases, 433, 434, 434f

recombinant DNA, 731

redox reactions, 605. See also oxidation-reduction reactions

reducing agents, 611 reduction at cathode, 613, 613f defined, 605

reduction potential, standard, 622 rem, 665, 665*t*, 666

representative elements, 124–128, 124f

**resonance structures,** 206, 206*f* of benzene, 680

respiration, 734–736, 734f

**reversible reactions,** 496–500, 497*f*, 498*f* 

**ring compounds,** 682, 682*f* **RNA** (ribonucleic acid), 728, 728*f*, 738

roman numerals, in ion names, 176, 177

**rounding numbers,** 57–58 **rust,** 18, 620, 621

Rutherford, Ernest, 81, 90, 90*f*, 144–145, 642

salt bridge, 614, 622

salts, 167. See also ionic compounds

saturated hydrocarbons, 688. See also alkanes

saturated solution, 474–476, 474*f*, 476*f* of gas in liquid, 477

scientific method, 46–53, 46f defined, 46 experiments in, 47–49, 50–52, 50f, 51f explanations in, 50–53, 52f

scientific notation, 62-63

**sea water,** 455, 455*f*, 511*t* distillation of, 459 electrolytes in, 480, 480*f* magnesium obtained from, 511

**self-ionization constant of water,** 540–541, 540*t* 

semiconductors, 214

**shared electrons,** 190–191, 191*f*, 194, 198, 200

SHE (standard hydrogen electrode), 622

sickle cell anemia, 721, 721f

side reactions, 316

**significant figures**, 56–59, 56*f*, 57*f* in molar mass calculations, 233, 233*f* in scientific notation, 62–63

silicon, 214

single bonds, 200, 202

**SI units,** 12, 12*t*, 13*t*, 15 for amount, 101, 230

**skeletal formulas,** 693–695, 693*t*, 695*f* 

**slightly soluble salts,** 507–511, 508*t* **slope,** 16, 580

smoke detectors, 663

**soap,** 484–485, 484*f*, 486, 486*f* 

**sodium, 181** production of, 628, 628f

**sodium chloride**, 164, 164*f*, 167, 170, 170*f* crystal structure of, 174, 174*f* formation of, 167–169, 169*f* 

906 Index

**solids, 6–7,** 6*f*, 378, 383–384. See also **changes of state; ionic compounds solid solution,** 456, 456*f* **solubility, 468–473** common-ion effect on, 517, 517*f* defined, 468 of gases, 476–477, 476*f* polarity and, 468–470, 468*f*, 469*f*, 470*f* of solid compounds, 471–473, 471*f*, 472*f*, 473*f*, 473*t* surface area and, 471, 471*f* temperature and, 472, 472*f* 

solid phase, in chromatography, 458

**solubility equilibrium,** 476, 476*f* **solubility product constant** (*K*<sub>sp</sub>), 507–511, 508*t*, 517

solubility rules, 473t

solute, 455. See also colligative properties

**solutions, 454–456.** See also **concentration** defined, 454, 455–456, 455*f* electrical conductivity of, 478–481, 480*f* preparing, with specified molarity, 462–463 saturated, 474–476, 474*f*, 476*f*, 477 separation of, 458, 458*f* standard, 550 stoichiometry in, 466–467 supersaturated, 475, 475*f* vapor pressure of, 483, 483*f* 

**solvent,** 455 vapor pressure of, 483, 483f

**soot,** 276, 500, 679 **s orbitals,** 95, 96, 96*f*, 97–98, 97*f* periodic table and, 119, 122, 124

space-filling model, 24, 24f, 693, 693t

specific heat, 45, 343. See also heat capacity calculation of, 60–61, 60t calorimetry and, 352

spectator ions, 286, 287

**spectrum** electromagnetic, 92–93, 92*f* line-emission, 93–94, 94*f* 

speed, 15, 576, 576f. See also reaction rates

molecular, 437-438

spin quantum number, 95, 96spontaneity, 362, 364, 365, 366–367, 366t

standard electrode potential, 622–623, 624t

standard enthalpy of formation, 354–357, 355t

standard entropy, 360, 360t, 361

standard Gibbs energy of formation, 363, 363t, 365 standard hydrogen electrode (SHE), 622

standard reduction potential, 622

standard solution, 550 standard temperature and pressure (STP), 420, 432 standard thermodynamic temperature, 350 starch, 712, 712f, 713, 715, 716 stars neutron star, 7 nuclear reactions in, 142-144, 142f, 143f, 144f, 656 states of matter, 6-7, 6f, 378-405, 379f, 380f. See also changes of state in chemical equations, 265, 265t intermolecular forces and, 385–392 phase diagrams and, 402-405, 402f, 403f properties of, 378-380 static equilibrium, 499 steel, 131, 131f stoichiometry, 303-311 cars and, 320-327, 321f, 323f, 325t, 326f defined, 303 of gases, 440-442, 440f mass in, 306-307 molarity in, 466-467 mole ratios in, 303-304, 305, 306, 311 number of particles in, 310 steps for solving problems, 304-305 volume in, 308-309 **STP** (standard temperature and pressure), 420, 432 stress, equilibrium and, 512 stress test, thallium, 664, 664f strong acids, 532, 532t, 559 strong bases, 533, 533t, 534, 534f, 559 strong electrolytes, 479-480, 479f strong force, 643, 643f structural formulas, 24, 24f of organic compounds, 693-695, 693t, 694f subatomic particles, 79-80, 648t. See also specific particles sublimation, 381, 381f, 383, 384f, 403 of carbon dioxide, 403f, 405 in freeze-drying, 403, 403f subscripts in balanced equation, 270, 270f in molecular formula, 24 substitution reactions, 696 sucrose, 713, 714 molecular shape, 208, 208f, 212 as nonelectrolyte, 479, 479f

sugars, 712, 713–714, 714f, 715–716,

715t. See also glucose; sucrose

sulfur dioxide, 206, 206f, 209, 209f

reactions of, 715, 716

sulfuric acid, 532

superconductors, 148

supercritical fluids, 402, 406

superheavy elements, 146f, 147

supernova, 144 supersaturated solution, 475, 475*f* surface area reaction rate and, 584, 584*f* solubility and, 471, 471*f* surface tension, 380, 380*f* surfactants, 484–486, 484*f*, 486*f* surroundings, 41 suspension, 454, 454*f* synchrotron, 146–147 synthesis reaction, 277–278, 277*f*, 279 system, 41

### **technetium-99,** 664 **Teflon,** 48, 48*f*

temperature, 43-45, 339-340 absolute zero, 43, 340, 426 chemical reaction and, 8, 9f defined, 43, 339 enthalpy change and, 345-347, 351, 352 entropy and, 359 gas pressure and, 429-431, 429f gas volume and, 426-428, 426f, 427f, 427t heat and, 42-45, 44f, 339-340, 339f, 340f heat capacity and, 341-343, 341f kinetic energy and, 43, 44, 339, 422, 422f Le Châtelier's principle and, 512, 514-515, 514f, 515f, 518 measurement of, 56, 56f reaction rate and, 583, 583f, 586 scales of, 43 solubility of gas and, 477 solubility of solid and, 472, 472f specific heat and, 45, 60-61, 343, 352 spontaneity and, 366, 366t standard thermodynamic, 350 ternary compound, synthesis of, 278 tetrahedral shape, 210, 210f, 211 thallium stress test, 664, 664f theoretical yield, 314, 316, 316t, 317, 318 theory, 52 thermodynamics, 348. See also enthalpy; entropy; Gibbs energy thermometer, 56, 56f Thomson, J. J., 79-80, 81, 91 titrant, 550 titration curve, 551, 551f titrations, 550–556. See also indicators torr (unit of pressure), 420 total ionic equation, 286, 287f, 288

transition metals, 128, 129, 129f melting and boiling points, 140–141, 140f stable ions of, 163, 163f transition range, of indicator, 554, 554t transition state, 590 transmutations, 144–145, 145f transuranium elements, 145 trigonal planar shape, 209, 209f trigonal pyramidal shape, 211 triple bonds, 205

in organic compounds, 681, 682, 688 **triple point**, 402, 402*f*, 403

## unit cell, 175

**units, 12–15,** 12*t,* 13*t* conversion factors and, 13–14, 58, 226–227, 230 for counting, 101, 225, 225*t* derived, 15, 15*f* 

unsaturated hydrocarbons, 688. See also alkenes; alkynes addition reactions of, 696, 697–698

unsaturated solution, 474, 474*f* unshared pairs, 200, 210, 210*f*, 211 uranium-235, fission of, 654, 654*f*, 655

uranium-238, decay series of, 651, 651f

**valence electrons, 160,** 160*f. See also* **Lewis structures** defined, 119, 160, 199 in ions, 161–163, 161*f*, 162*f* in metals, 197 octet rule for, 200, 201, 202, 204, 205 periodic table and, 119, 122, 124, 160, 160*f* **valence shell electron pair repulsion** 

theory (VSEPR), 209–211, 210f

**vapor pressure, 400–401,** 400*f*, 401*f*, 401*t*, 402 of solutions, 483, 483*f* 

variables, 51

vitamins, solubility of, 468f, 469–470, 469f

voltage, 613 of galvanic cell, 622–623, 622*f*, 624*t* voltmeter, 622, 622*f* 

volume, 10 density and, 16–17 gas temperature and, 426–428, 426*f*, 427*f*, 427*t* measurement of, 10, 10*f*, 12, 54, 54*f* molar, of gas, 308, 431–432, 431*f* in stoichiometry problems, 308–309 units of, 15, 15*f* VSEPR theory, 209–211, 210*f*  water. See also sea water amphoteric property of, 538 boiling-point elevation, 481, 483, 483f changes of state, 39-40, 39f, 394, 394f, 395 chlorination of, 519 discovery of formula for, 432, 439 double-displacement reaction and, 283 electrolysis of, 278, 440, 440f, 627, 627f electrolytes in, 480-481, 480f, 627 equilibrium expression and, 503 explosive formation of, 38f, 39, 40 freezing-point depression, 481, 481f, 483, 483f hard, 485, 486 hydration by, 472, 473f hydrogen bonding in, 389, 389f, 469 as ligand, 501 molecular shape of, 211, 212, 212f phase diagram for, 402-403, 402f as polar solvent, 468, 468f, 469, 470f reaction with metals, 280, 281t self-ionization of, 539-541, 539f specific heat of, 45 states of, 6, 6f, 7 as unique solvent, 455 vapor pressure of, 400-401, 401f, 401*t* 

Μ

watts, 341

**wavelength,** 92, 92*f*, 93, 93*f* in line-emission spectrum, 93, 94, 94*f* 

waves electromagnetic, 92–94, 92f, 93f, 94f electron as, 91

weak acids, 532, 532t, 557–558, 557f, 558f in buffers, 561–563 ionization constants of, 559–560,

559*t* weak bases, 533, 533*t*, 534, 534*f*, 558

weak electrolytes, 479, 480, 480f weight, 11. See also mass of gases, 418, 419

word equation, 263



X-ray diffraction crystallography, 175 X-ray images, barium sulfate and, 517, 517f



## CREDITS

Executive Editor, High School Sciences and Health Mark Grayson Managing Editor Debbie Starr

### **Editorial Development Team**

John A. Benner Molly Frohlich Michael Mazza Micah Newman Kharissia Pettus Kathy Towns

### Copyeditors

Dawn Marie Spinozza, Copyediting Manager Anne-Marie De Witt Simon Key Jane A. Kirschman Kira J. Watkins

### **Editorial Support Staff**

Mary Anderson Soojinn Choi Jeanne Graham Shannon Oehler Stephanie Sanchez Tanu'e White

### **Editorial Interns**

Kristina Bigelow Erica Garza Sarah Ray Kenneth G. Raymond Kyle Stock Audra Teinert

#### **Online Products**

Bob Tucek, Executive Editor Wesley M. Bain Catherine Gallagher Douglas P. Rutley

# STAFF CREDITS

### **Book Design**

Kay Selke, Director of Book Design

### Media Design

Richard Metzger, Design Director Chris Smith, Developmental Designer

### **Cover Design** Kay Selke, Director of Book Design

Publishing Services Carol Martin, Director Jeff Robinson, Manager, Ancillary Design

### Production

Eddie Dawson, Senior Production Manager Suzanne Brooks, Production Coordinator Teresa McQueen, Senior Production Coordinator

### **Technology Services**

Laura Likon, Director Juan Baquera, Manager JoAnn Stringer, Manager

### Senior Technology Services Analysts

Katrina Gnader Lana Kaupp

### **Production Artists**

Sara Buller Margaret Sanchez Patty Zepeda

### eMedia

Development

Melanie Baccus, eMedia Coordinator Ed Blake, Design Director Kimberly Cammerata, Design Manager Lydia Doty, Senior Project Manager Marsh Flournoy, Technology Project Manager Dakota Smith, Quality Assurance Analyst Cathy Kuhles, Technical Assistant Tara F. Ross, Senior Project Manager Ken Whiteside, Manager, Application

# **PHOTO & ART CREDITS**

### **Photo**

Abbreviated as follows: (t) top; (b) bottem; (l) left; (r) right; (c) center.

#### All photos unless otherwise noted by Holt, Rinehart, and Winston.

Cover and page i: Charlie Winters; Table of Contents: Page vi, © Russell Johnson (t); © Kraft/Explorer/Photo Researchers, Inc. (b); vii, IBM Research, Almaden Research Center (t); © Science Pictures Limited/CORBIS (b); viii, © CORBIS (t); © Adastra/Getty Images (b); ix, © Ted Mahieu/Corbis Stock Market (t); © Roland Birke/Peter Arnold (b); x, © David Nardini /Getty Images (t); Peter Van Steen/HRW (b); xi, Charles O'Rear/ CORBIS (t); Brand X (b); xii, © H. Abernathy/H. Armstrong Roberts Stock Photography (t); © Jerry Shulman/ SuperStock (b); Chapter 1: Page 2, © Russell Johnson; 4, Victoria Smith/HRW; 6, Peter Van Steen/HRW; 7, Victoria Smith/HRW; 8, Charlie Winter/HRW; 9 (all), Sergio Purtell/Foca/HRW; 10, Victoria Smith/HRW; 10 (inset), Victoria Smith/HRW; 11, Charlie Winters/HRW; 12, Andrew Brookes Creative/Corbis Stock Market; 15, Victoria Smith/HRW; 17, Denis Fagan/HRW; 19, Charlie Winter/HRW; 20, © S. Feld/H. Armstrong Roberts Stock Photography; 21, © Larry Lefever/Grant Heilman Photography; 22 (tl), © Leonard Lessin/Peter Arnold; 22 (tm), © Tom Pantages Photography; 22 (tr) © Charles D. Winters/Photo Researchers, Inc.; 23 (l), Victoria Smith/HRW; 23 (r), © Steve Vidler/SuperStock; 24, © Francisco Cruz/SuperStock; 25 (l), © Neal Mishler/FPG International/Getty Images; 25 (r), Sergio Purtell/Foca/HRW; 26 (both), Charlie Winter/HRW; 29, © A. Ramey/Photo Edit. Chapter 2: Page 36, © Kraft/Explorer/Photo Researchers, Inc.; 38, Charlie Winters/HRW; 39, Ice Sculpture by Duncan Hamilton. Photograph by Mike Venables; 40, Charlie Winters/HRW; 42, © Bettmann/CORBIS; 43, © Ana/The Image Works; 48, © Andre Jenny/South Stock/PictureQuest; 49, Photo Researchers, Inc.; 50, HRW Photo; 51, © Photo by Joe Raedle/Newsmakers/Getty Images ; 52, © Newsmakers/Getty Images; 54, © Kristen Brochmann/Fundamental Photography; 56, Charlie Winters/HRW; 57, Victoria Smith/HRW; 64, Scoones/SIPA Press. Chapter 3: Page 72, IBM Research, Almaden Research Center; 75, Peter Van Steen/HRW; 79, © Kelvin Murray/Stone/ Getty Images; 80, Charlie Winters/HRW; 82 (l), Sergio Purtell/Foca; 82 (r), © Steve Bronstein/Getty Images; 100, Sam Dudgeon/HRW; 104, John Macfie/ImageState; 105 (t), E.R. Degginger/ Color-Pic, Inc.; 105 (b), © Carl Frank/ Photo Researchers, Inc. Chapter 4: Page 114, © Phil Schermeister/CORBIS; 116 (all), Charlie Winters/HRW; 123, © Linda S. Nye/Phototake; 125, 126, Charlie Winters/HRW; 127 (t), Charlie Winters/ HRW; 127 (b), © Bob Burch/Index Stock

Imagery; 128, © Tom Pantages; 129, © Leonard Lessin/Peter Arnold; 130, © Roger Ressmeyer/CORBIS; 131, © Fritz Henle/Photo Researchers, Inc.; 132 (all), Charlie Winters; 142, NASA; 143, © Roger Russmeyer/ CORBIS; 148 (1), NASA; 148 (r), © Gabe Palmer/Corbis Stock Market. Chapter 5: Page 156, © Science Pictures Limited/CORBIS; 158 (both), 159, 164 (both), Charlie Winters/ HRW; 166, © Eric Simmons/Stock Boston/PictureQuest; 170, © David Young-Wolff/Photo Edit; 172 (all), Charlie Winters/HRW:174 (l), © Edward R. Degginger/ Bruce Coleman Inc./ PictureQuest; 174 (r), © Anthony Mercieca/ SuperStock; 181, Rick Lance/ Phototake; 181 (inset), Sam Dudgeon/HRW. Chapter 6: Page 188, Peter Van Steen/HRW: 190, © T. McCarthy/Custom Medical Stock Photo; 191, 193 (both), 195, Victoria Smith/HRW; 197 (all), Charlie Winters/HRW; 199, Courtesy of Edgar Fahs Smith Collection/University of Pennsylvania Library; 200, Sam Dudgeon/HRW; 203, 204 (both), Sergio Purtell/Foca; 206, © IFA/Peter Arnold, Inc.; 208, Victoria Smith/ HRW; 214, © Jim Karageorge/FPG International/ Getty Images. Chapter 7: Page 222. © CORBIS; 224, Charlie Winters/HRW; 225, Victoria Smith/HRW; 234, 236 (all), 241 (both), Charlie Winters/HRW; 244, Sam Dudgeon/HRW; 249, © Jim Karageorge/ FPG International/Getty Images. Chapter 8: Page 258, © Adastra/Getty Images; 260, © Phil Schermeister/CORBIS; 261 (both), ©1988 Richard Megna Fundamental Photographs; 262 (l), Sam Dudgeon/HRW; 262 (r), Charlie Winters/HRW; 263, 264 (both), Sam Dudgeon/HRW; 272 (both), 275, Charlie Winters/HRW; 276, © Charles D. Winters/Photo Researchers Inc.: 277, 278 (both), Charlie Winters/HRW; 280 (both), © 1986 Peticolas/Megna Fundamental Photographs; 283 (both), Charles D. Winters/ HRW; 284 (tl), Charles D. Winters/HRW; 284 (tr), © 1986 Peticolas/ Megna Fundamental Photographs; 284 (ml), Sam Dudgeon/HRW; 284 (bl), © Charles D. Winters/Photo Researchers, Inc.; 284 (br), Charles D. Winters/HRW; 287 (both), Charles D. Winters/HRW: 290 (all), Sergio Purtell/Foca/Walter Kidde, The Fire Extinguisher Co.; 295 (t), Charlie Winters/ HRW; 295 (b), Sam Dudgeon/HRW. Chapter 9: Page 300, Peter Van Steen/HRW; 302, © G. Biss/Masterfile; 306, © Scott T. Smith/COR-BIS; 312, 313, Sam Dudgeon/ HRW; 315 (both), Charlie Winters/HRW; 326 (1), Courtesy of General Motors Corporation; 326 (r), Peter Van Steen/HRW. Chapter 10: Page 336, © Ted Mahieu/Corbis Stock Market; 338, © Lester Lefkowitz/Getty Images; 339 (both), Charlie Winters/HRW; 340, © Ffoto Fictions/Getty Images; 341, Charlie Winters/HRW; 345 (both), © John Lund/Getty Images; 348, Charlie Winters/HRW; 350, © R. Dias/H. Armstrong Roberts Stock Photography; 352, Victoria Smith/HRW; 353, © Mark C. Burnett/Photo Researchers, Inc.; 358 (both), 360, Charlie Winters/HRW; 362, © Keith Gunnar/FPG

International/Getty Images; 363, Charlie Winters; 366, © Japack Company/CORBIS; 368 (both), AP/Wide World Photos. Chapter 11: Page 376, © Roland Birke/Peter Arnold; 378 (1), © Gaetano/CORBIS; 378 (r), © Kevin Summers /Getty Images; 379 (tl), © Russ Lappa/Photo Researchers, Inc.; 379 (tm), © Charlie Winters/Photo Researchers, Inc.; 379 (tr), © Rich Treptow/Visuals Unlimited; 379 (b), Charlie Winters/HRW; 380, © Darrell Gulin /Getty Images; 382 (both), © Gail Shumway/Getty Images ; 383, © Reuters NewMedia Inc./CORBIS: 384. Peter Van Steen/HRW; 389, © Allen & Larimer/Brand X Pictures/PictureQuest ; 390, David Young-Wolff/Photo Edit; 391 (both), Charlie Winters/HRW; 393, © Daryl Benson/Masterfile: 396 (1), © Ed Reschke/Peter Arnold; 396 (r), © Barbara Gerlach/Visuals Unlimited; 399 (1), © Steve Allen/Brand X Pictures/PictureQuest ; 399 (r), © SuperStock; 400, © Charles D. Winters/Photo Researchers, Inc.: 403, NASA: 406, Bob Daemmrich/Stone/ Getty Images. Chapter 12: Page 414, © Ron Dahlquist/SuperStock; 416, © 1992 Richard Megna/Fundamental Photographs; 417 (tl), © 1992 Richard Megna/Fundamental Photographs; 417 (tm), Charlie Winters/ HRW; 417 (tr), © Pictor International/Pictor International, Ltd./PictureQuest; 417 (bl, br), Victoria Smith/HRW; 421, Peter Van Steen/ HRW; 426 (all), Charlie Winters; 431 (all), Sergio Purtell/Foca/HRW; 436, E.R. Degginger/Color-Pic, Inc. 437, Peter Van Steen/HRW; 440 (both), Charlie Winters/ HRW. Chapter 13: Page 452, © David Nardini /Getty Images; 454 (all), 455 (all), Peter Van Steen/HRW; 456 (t), © Jack Hollingsworth/CORBIS; 456 (bl), Courtesy Dr. C.W. Dill/Texas A&M University: 456 (br), © R. Kord/H. Armstrong Roberts Stock Photography; 457 (tl), Peter Van Steen/HRW; 457 (tr), © Bassignac Gilles/Gamma Press; 457 (bl), Sergio Purtell/Foca/HRW; 457 (br), © Francesco Ruggeri /Getty Images; 458 (both), Charlie Winters/HRW; 462, Sam Dudgeon/HRW; 463 (all), 468-471, 474, Charlie Winters/ HRW; 475 (all), Sergio Purtell/Foca/Prism Technologies, Inc.; 476 (all), Charlie Winters/HRW: 478. © Bob Daemmrich/ Stock, Boston Inc./PictureQuest ; 479 (all), Charlie Winters/HRW; 480, © William Koplitz/Index Stock Imagery/PictureQuest ; 481, © Richard Hutchings/Photo Edit; 482 (all), Charlie Winters/HRW; 484, Charlie Fonville/HRW; 485, Sergio Purtell/Foca. Chapter 14: Page 494, © Rommel/ Masterfile; 496, ©1994 Richard Megna/ Fundamental Photographs; 497, Charlie

Fundamental Photographs; 497, Charlie Winters/HRW; 499, © Kim Karpeles/Life Through the Len; 502, Wen Bo China Tourism Press.Wang/Getty Images; 507, Sam Dudgeon/HRW; 512, Courtesy of Chemical Heritage Foundation; 513 (both), Charlie Winters/HRW; 514 (all), Sergio Purtell/Foca; 515 (both), 516 (all), Charlie Winters; 517, CNRI/Science Photo Library/ Photo Researchers, Inc.; 518, © Rob Crandall/ Stock, Boston Inc./PictureQuest ; 519, © Bob

## **CREDITS**

Daemmrich/Stock, Boston Inc./ PictureQuest. Chapter 15: Page 528, Peter Van Steen/HRW; 530, Victoria Smith/HRW; 531 (both), 533, 534, Charlie Winters/HRW; 536, © Charlie Winters/ Photo Researchers, Inc.; 543 (t), Bob Thomason/Stone/Getty Images; 543 (b), Randall Alhadeff/HRW; 546 (all), 547, Charlie Winters/HRW; 548 (c), Charlie Winters/HRW; 548 (tl, mr,bl), Sergio Purtell/Foca/HRW; 549 (both), 550 (both), 552-554 (all) Charlie Winters/HRW; 557, © Philip Chapman/Getty Images; 557 (inset), Charlie Winters/HRW; 558, Randall Alhadeff/HRW; 562 (both), Charlie Winters/HRW; 564 (t), © Linda S. Nye/ Phototake; 564 (b), Randall Alhadeff/HRW. Chapter 16: Page 574, © Charles O'Rear /CORBIS; 576, © David Madison/Getty Images; 578 (both), 582 (both), 583, Charlie Winters/HRW; 584, © Kevin Schafer/COR-BIS; 585 (t), Tim Hauf/ Visuals Unlimited; 585 (cl, cm, cr), John Langford/HRW; 593 (l, r), Charlie Winters/ HRW; 593 (m), Sam Dudgeon/HRW; 595, © Thomas Eisner. Chapter 17: Page 602, Brand X; 605, 607, Charlie Winters/HRW; 608, © Charles Winters/Photo Researchers, Inc.; 619, Peter Van Steen/HRW: 621, Photo Courtesv of Arctic Power.; 622, Victoria Smith/HRW; 625 (l), Sergio Purtell/Foca /Alco-sensor IV manufactured by Intoximeters, Inc.; 625 (r), AP/Wide World Photos; 627, Charlie Winters/HRW. Chapter 18: Page 640, Phototake; 649, © Tom Ives/Corbis Stock Market; 656, V.C.L./Getty Images; 658, © Davis Factor/CORBIS; 661, © Francis G. Mayer/CORBIS; 663, Hermitage Museum, St. Petersburg, Russia/SuperStock; 664, Collection CNRI/Phototake; 665, © Volker Stegar/Science Photo Library/Photo Researchers, Inc.; 667, © AFP/CORBIS. Chapter 19: Page 676, © H. Abernathy/H. Armstrong Roberts Stock Photography; 678, © Myrleen Ferguson Cate/Photo Edit/PictureQuest ; 679 (tl), © Simon Battensby/Getty Images; 679 (tm), © Jack K. Clark/The Image Works; 679 (tl), K. Hirahara, K. Suenaga, S. Bandow, H. Kato, T. Okazaki, H. Shinohara, and S. Iijima, "One-Dimensional Metallofullerene Crystal Generated Inside Single-Walled Carbon Nanotubes" Physical Review Letters, December 18, 2000, Volume 85. Issue 25, pp. 5384-5387. Copyright ©2000 by the American Physical Society; 680, Victoria Smith/HRW; 681, © Kevin Anderson/Stone/ Getty Images; 683, Victoria Smith/HRW; 694, © S. Feld/H. Armstrong Roberts Stock Photography; 697, © Michael Newman/ Photo Edit; 698, © P. Degginger/ H. Armstrong Roberts Stock Photography; 699, Charlie Winters; 700, © Steve Allen/ Getty Images; 701 (all), Charlie Winters; 702, Michelle Bridwell/HRW. Chapter 20: Page 710, © Jerry Shulman/SuperStock; 712, © Alan & Linda Detrick/Photo Researchers, Inc.; 713, © USDA/Science Source/Photo Researchers, Inc.; 714, © Matthew Klein/CORBIS; 717, © Jason Burns/Dr. Rver/ Phototake; 721 (tl), © Microworks/ Phototake; 721 (tr), Kenneth Eward/ BioGrafx; 721 (bl), © Gopal Murti/ Phototake; 721 (br), Kenneth Eward/ BioGrafx; 727, W. Schonert, GSI Biophysik, Darmstadt, Germany; 730, © David Parker/Science Photo Library/Photo

Researchers, Inc.; 731 (t), © Gerald Davis/Phototake; 731 (bl), © Charles Fitch; 731 (br), Photo by Texas A&M University/ Getty Images; 733, Jeff Greenberg/Visuals Unlimited; 735 (t), © James Bell/Photo Researchers, Inc.; 735 (b), © Michael Newman/Photo Edit; 736, © Pete Saloutos/ Corbis Stock Market; 739, E.R. Degginger/ Color-Pic, Inc.

Laboratory Program: Page 746, © Harry Giflio Photographer, Inc.; 747, Sam Dudgeon/HRW Photo; 748, © Pat Crowe/ Courtesy of Rohm & Haas Research Laboratories; 749, Victoria Smith/HRW Photo; 751, Sergio Purtell/Foca; 752 (l), Sam Dudgeon/HRW Photo; 752 (r), 753 (t), Sergio Purtell/Foca; 753 (b), Sam Dudgeon /HRW Photo; 755, Sergio Purtell/Foca; 756-769, 762, Sam Dudgeon/HRW Photo; 764 (both), 766, Charlie Winters/HRW Photo; 772, Sam Dudgeon/HRW Photo; 774, Victoria Smith/HRW Photo, 775, © Yoav Levy/Phototake; 778, 780, Sam Dudgeon/ HRW Photo; 782 (1), Charlie Winters/HRW Photo; 782 (r), Sergio Purtell/Foca; 786, Sam Dudgeon/HRW Photo; 788, Peter Van Steen/HRW Photo; 792, 795, Sam Dudgeon/HRW Photo; 796, Charlie Winters/ HRW Photo; 800, 802 (both), 804, 806, 808, Sam Dudgeon/HRW Photo; 810 (all), Charlie Winters/HRW Photo; 814, Sam Dudgeon/HRW Photo; 816 (both), Charlie Winters/HRW Photo; 818, Sam Dudgeon/ HRW Photo; 820 (both), 821, Charlie Winters/HRW Photo; 824, Sam Dudgeon/ HRW Photo; 826 (all), Sergio Purtell/ Foca. Study Skills for Chemistry: Page 843, 844, 845, Digital Image copyright © 2002 PhotoDisc/Getty Images; 847, Sam Dudgeon/HRW Photo; 853, Corbis Images; 855, Digital Image copyright © 2002 EveWire/Getty Images; 856, 857, Sam Dudgeon/HRW Photo.